

# THE SADC HAS CHANGED HOW THE PUBLIC PARTICIPATES IN OUR MONTHLY MEETING

IF A MEMBER OF THE PUBLIC, WHO ATTENDS THE MEETING
BY USING TEAMS OR THE URL LINK, WOULD LIKE TO ADDRESS
THE COMMITTEE DURING THE PUBLIC PORTION OF THE
MEETING, THEY CAN DO SO BY "RAISING YOUR HAND"





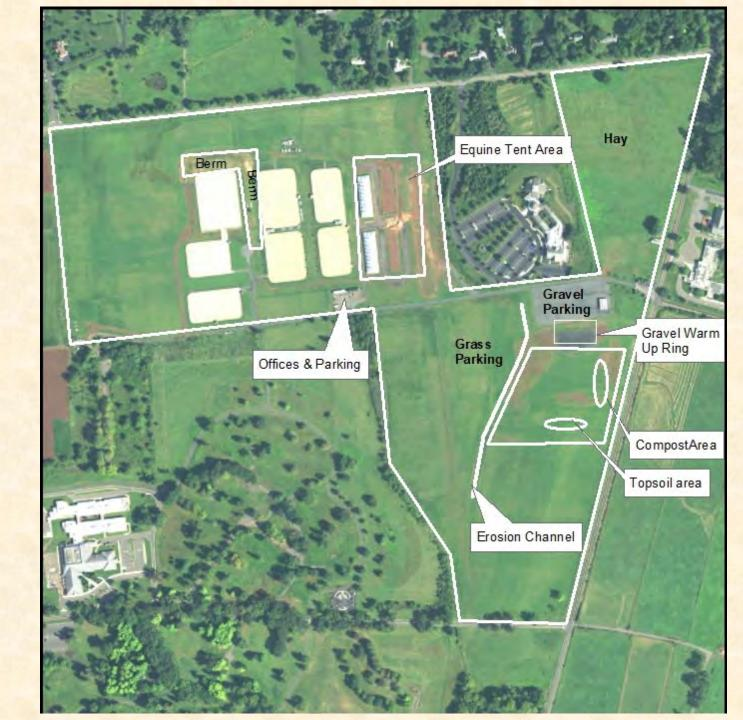
SIMPLY CLICK ON THE HAND AND FACE ICON AT THE TOP OF YOUR SCREEN WHILE IN THE MEETING AND THEN CLICK THE RAISE HAND. <a href="https://youtu.be/xRi0hxL4yHo">https://youtu.be/xRi0hxL4yHo</a>

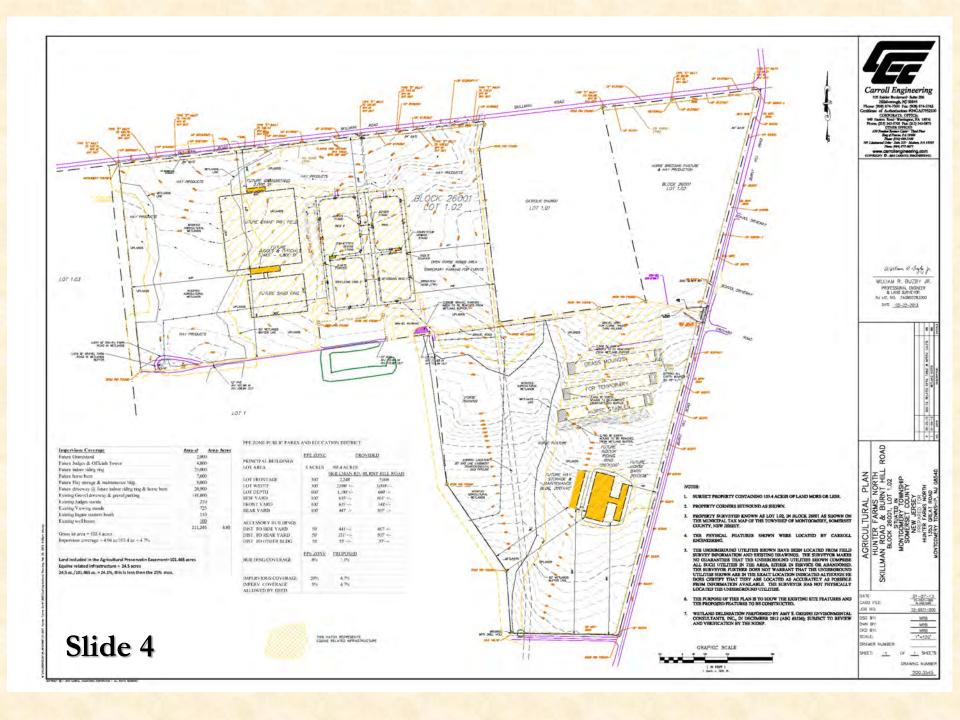
# PLEASE WAIT FOR YOUR NAME TO BE CALLED BEFORE YOU BEGIN SPEAKING.

IF A MEMBER OF THE PUBLIC, WHO ATTENDS THE MEETING BY USING THE CALL-IN FEATURE, WOULD LIKE TO ADDRESS THE COMMITTEE DURING THE PUBLIC PORTION OF THE MEETING, THEY WILL BE GIVEN AN OPPORTUNITY AFTER ALL THE "RAISED HANDS" HAVE SPOKEN.

Please email Jessica Uttal, Jessica.uttal@ag.nj.gov, if you need further instructions.

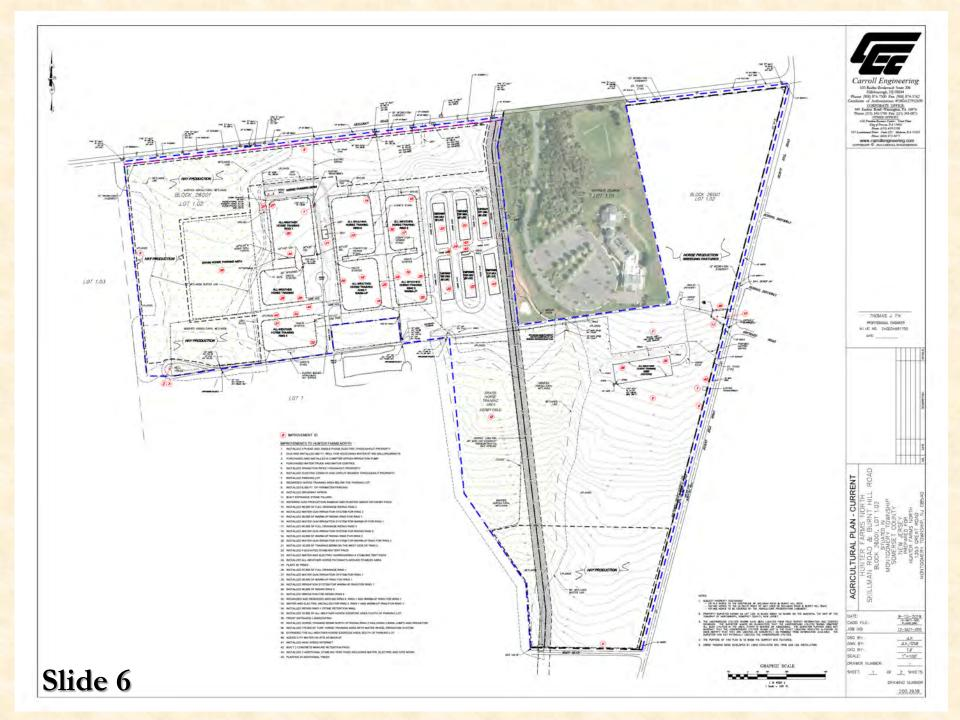
### Hunter Farms





Hunter Farms 2013





Hunter Farms 2019





Slide 8









The project is a fill operation with shallow tillage. A mark-out is optional. Under no circumstances shall equipment be stored or operated within 100 feet of the gas pipeline.

Area of Disturbance
1.8 acres maximum
Work limit as shown

MATERIAL QUANTITY

Compost North 135 CY
Compost South 25 CY (if needed)

Topsoil South 450 CY

Start Phase I upon SADC plan approval.

Each Phase to be accepted by the SADC prior to starting the next Phase.

SEQUENCE OF CONSTRUCTION

Phase I: 30 calendar days following plan approval.

Pre-construction meeting & layout
 Form horse waste into windrows

Submit to psoil sample to Rutgers

4. Get RU test certified by Eng & accepted by SADC

. Get topsoil certified clean

Stockpile topsoil

Install Sediment Barriers

Phase II: 60 calendar days following Phase I

1. Turn compost windrows on a regular basis

Get compost quality approval from SADC

J. INCHIOVE SCUMPER DAMES

4. Spread compost on North Area

5. Conduct color test on North Area

6. Spread topsoil on South Area

7. Get South Area approval from SADC

Phase III: 10 working days following Phase II

1. Lime & Fertilize South Area

2. Seed North & South Areas

3. Mulch if required

### LANDOWNER RESPONSIBILITIES:

Obtain all local permits and comply with all permit conditions. Review and approval is required from:

. Montgomery Twp Planning Board to import topsoil.

· State Agriculture Development Committee

The Somerset-Union Soil Conservation District has determined that certification is not applicable as the activity is for agricultural sustainability. The activity is not regulated by NJ DEP.

Act as general contractor to obtain the services of all subcontractors required to perform the work.

Protect all private utilities within the work area such as irrigation pipelines.

Attend (or be represented) the following with the Engineer and SADC:

- Pre-construction meeting. The North and South areas will be staked out by the SADC soils expert.
- Inspection of compost quality prior to spreading.
- Munsell color tests of the North Area after compost spreading.

inspection in the South Area.

Ensure that all tests are conducted as per the Sequence of Construction, and that all results are certified by the Engineer and submitted to SADC in a timely manner. The Topsoil Evaluation Test is to be certified & accepted prior to stockpiling topsoil on site.



#### LOCATION MAP SCALE: None

PROJECT LOCATION: OWNER:

Hunter Farms North Andrew Philbrick
246 Bumt Hill Rd 1353 Great Road
Skillman, NJ 08558 Princeton, NJ 08540

#### SEED ING & MULCHING REQUIREMENTS:

The Sargeantsville Pasture Mix is pre-approved. Any other mix is to be submitted to SADC for approval. Seed rate for new pasture is 40 pounds per acre. Seed tags and invoice to be retained to ensure the application rate was adequate.

South Area to be limed and fertilized as per the Rutgers Soil Lab recommendations.

If drought conditions exist after seeding, irrigate to supply 1-inch of water per week in 0.5-inch applications.

If seeded within the Seeding Dates, assess vegetative cover after 30 days. If less than 40% cover, mulch at the recommended rate and re-seed at the full rate in the spring. If less than 70% cover, mulch bare areas. Over-seeding at a half the rate may be required in the spring. If greater than 70%, no action required.

If seeded after September 30, add Oats at a rate of 1 bushel per acre and apply mulch at the rate below immediately after seeding.

Straw Mulch Rate: 1-1/2 to 2 tons/acre

Mar 15 to May 31

Aug 1 to Sept 30

Seeding Dates:

COVER SHEET
SOIL REMEDIATION
PROJECTPLAN VIEW
SCALE: As Shown
Had 8. Peterson, PE
SCALE: As Shown
Had 8. Peterson, PE
Had 8. Bown
Had 8. Peterson, PE
Had 8. Beterson, PE
Had 9. Beterson,

Add Sequence of Construction. Edit seeding notes.

HUNTER FARMS
NORTH
246 Burnt Hill Rd
Montgegggtzötten Serges

Client

