Optimization of Hook Size in the N.J. Summer Flounder, Paralichthys dentatus, hook and line fishery

James Salierno¹ & Carl Benson²

¹Department of Biology and Allied Health Sciences Fairleigh Dickinson University ²New Jersey Resident Commercial Hook and Line Fishermen









Background

- The recreational live discard rate in 2010 (94%) was the highest in the past 25 years Recreational summer flounder discards have continued to increase since 2006
- There are no current actions to directly reduce the number of discards
- 40% of the summer flounder TAL are assigned to the recreational sector, which are caught primarily by hook and line:
 - One of the most common species caught and released in the Atlantic Coastal region, which results in discard mortality
 - Recreational fishers pay a 2,000,000 lb. reduction in landings for discarded summer flounder
 - One method to increase the survival of younger year classes is to reduce the live discard rates currently seen in the hook and line fishery.





Randowski (2002), Terceiro (2012)

VIMS.edu

Background

- A 10% mean mortality rate has been estimated for summer flounder discards.
- It is believed that discard mortality estimates are low due to the exclusion of surface predation upon release.
- In response to discard mortality in the commercial sector, trawl gear was required to increase mesh size, which resulted in a significant reduction in discarded fish.

Regulations to decrease discard mortality in the recreational fishery have not been implemented.





NOAA Bartholomew & Bohnsack (2005), Carmichael et al. (2008), Terceiro (2011)

www.messersmith.name

Gear size regulation for the summer flounder recreational fishery?

- It has been demonstrated in several species that increased hook size lands larger fish while reducing the number of smaller fish caught.
- As a result, this increased size selection will increase the catch per unit effort (CPUE).
- One method to reduce discards, and potential mortality, is to ID hook sizes selective for legal sized fish, reducing the chance of potential discards ever reaching the boat.
- The current challenge is to determine appropriate hook size(s) for minimizing live discards, injury, and mortality of flounder while maximizing the capture efficiency.

Project Objectives & Goals

- To quantitatively determine the optimal hook size(s) to land legal summer flounder while reducing the number of live discards;
- To reduce the incidence of deep hooking associated with catch and release:
- To reduce post-release mortality in recreational and commercial fisheries; and
- To facilitate development and implementation of innovative gear practices to agency managers

Collaboration between FDU and the New Jersey commercial hook and line

fisherman.



Methods

- Sampling trips conducted from May through September 2014.
- All fishing lines were outfitted with identical J-hooks (Eagle Claw), size classes 2/0-9/0.
- Hooks were paired for each trip as follows: 2/0-6/0; 3/0-7/0; 4/0-8/0; and 5/0-9/0.
- Vessels fished 1 of the 4 pairs of hooks on a given trip.

 Lines were randomly assigned to locations within the boat and fished side by side.

Methods

- Measured (TL) of all fish caught
- Hook set location: Lip, Mouth, Eye, Gill, Gut, Foul Vital, & Foul Other
- Non-fluke species recorded: Non-Target bycatch

Analyzed the following as a function of hook size:

Total length

Number of NJ legal fish (≥18 in.)

Number of NJ discards (<18 in.)

NJ Legal: Discard ratio

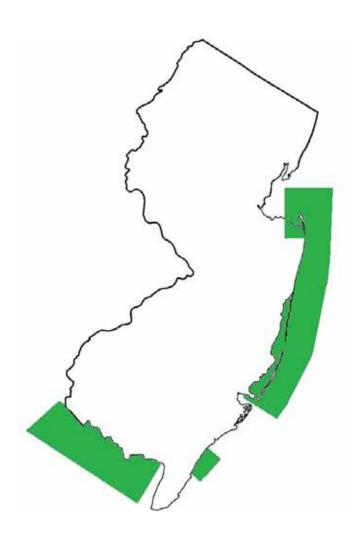
Mortality estimate Hook set location





Results

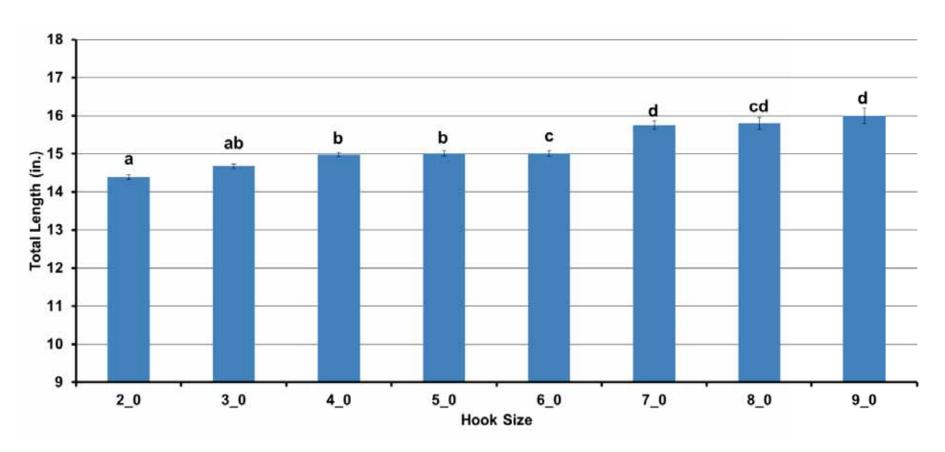
- Commercial hook and line fisherman completed 160 collection trips from May through September
- 7764 summer flounder and 280 non target species caught





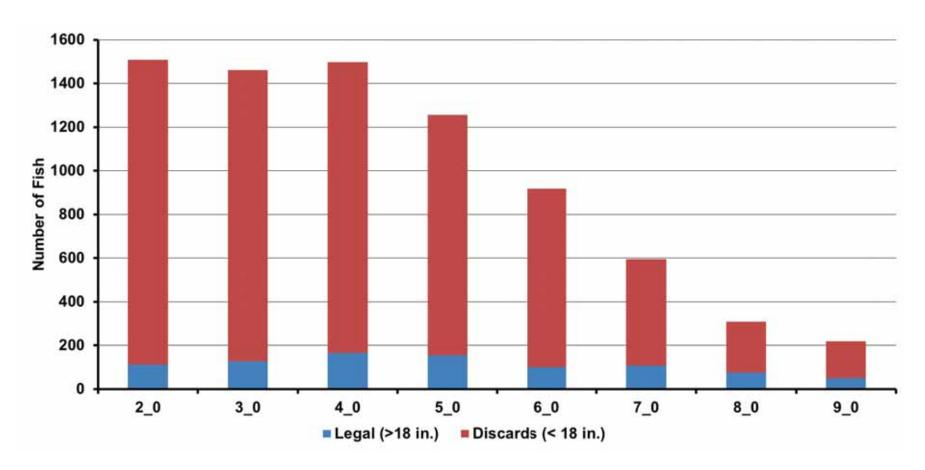
Results

As hook size increases, mean length of flounder landed increases



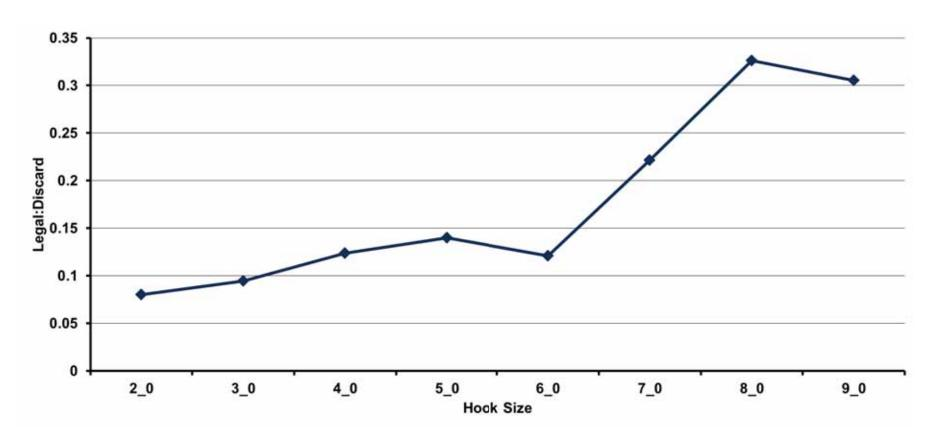
Mean total flounder length (TL, inches) caught by hook size. Error bars represent standard error of the mean (±S.E.). Means with different letters are significantly different (ANOVA, p<0.05)

As hook size increases, number of total flounder caught decreases

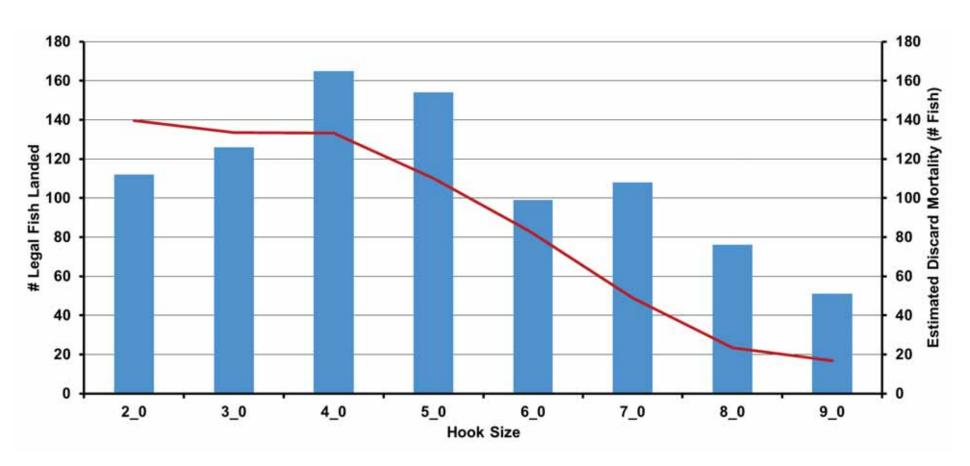


The total number of NJ recreational legal flounder (blue, \geq 18 in) and discards (red, < 18 in) as a function of hook size. $X^2 > 90$, p<0.005

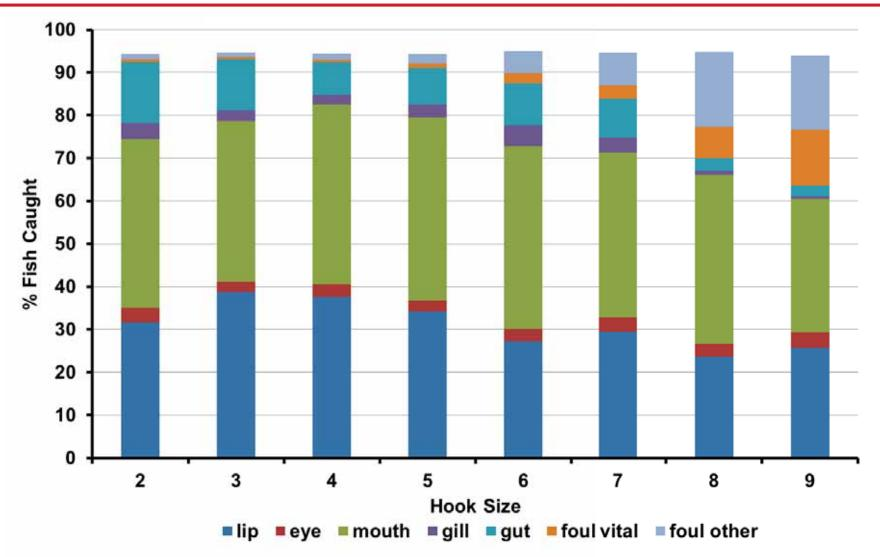
As hook size increases, ratio of legally landed fish increases



The ratio of recreational landed (≥18in) to discarded flounder (<18in) by each hook size, X² =36, p<0.005



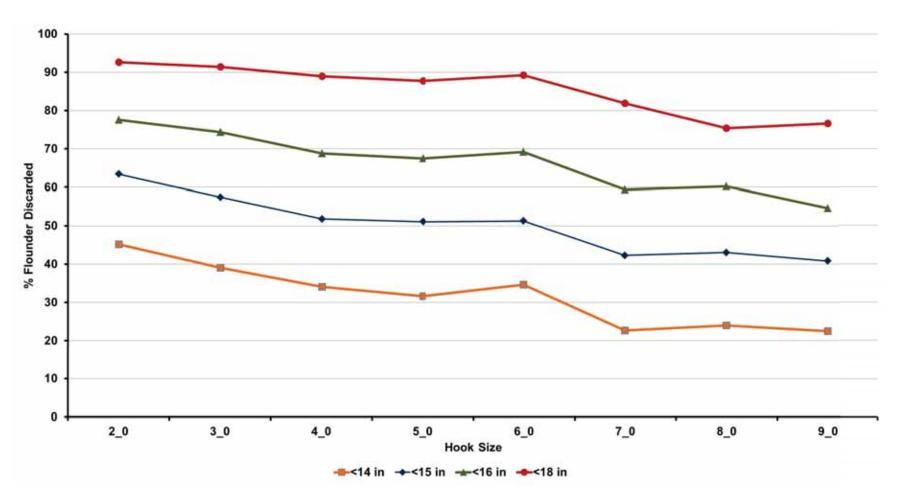
The total number of recreationally legal harvested fish compared (blue bars) with the estimated discard mortality (red line # of fish) by hook size. Estimated discard mortality is calculated as 10% mortality rate of discarded fish (Terceiro, 2011).



Proportion of discarded flounder hooked at certain body locations by each hook size. Larger hooks significantly increased foul hooking ($X^2>30$, p<0.005) and small hooks marginally increased gut hooking ($X^2=13.8$, p<0.1), but had no effect on other locations ($X^2<6.8$, p>0.05).

Results

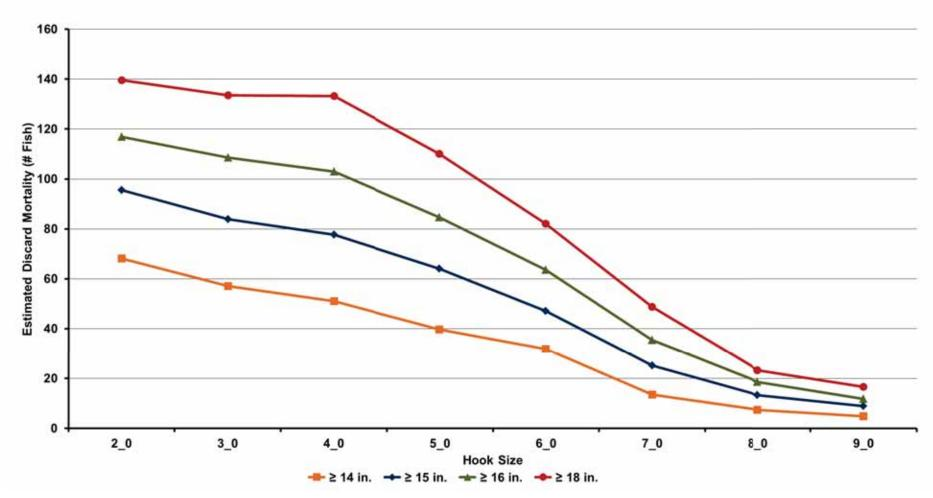
As hook size increases, % discard decreases



Percent discarded flounder (≥14 in., orange, ≥15 in., blue, ≥16 in., green , ≥ 18 in., red) by each hook size.

Results

As hook size increases, estimated discard mortality decreases



Estimated discard mortality (≥14 in., orange, ≥15 in., blue, ≥16 in., green & ≥ 18 in., red) by each hook size. Estimated discard mortality is calculated as 10% mortality rate of discarded fish (Terceiro, 2011).

Conclusions

- Data concludes that 7/0 9/0 size hooks significantly outperform smaller gauges:
 - Catch significantly larger fish
 - Increases the ratio of legal fish landed to live discards
 - Significantly reduces estimated discard mortality

Example of hook size impact on summer flounder catch

Switch hook from:	# of Discard fish	Legal:Discard	Est. Mortality
2/0-5/0	21% Reduction	74% Increase	21% Reduction
2/0-7/0	65% Reduction	175% Increase	65% Reduction

Conclusions & Recommendations

- Increased hook sizes lands larger fish while reducing overall discards and decreasing potential discard mortality.
- NJ recreational fishery; <u>Recommend 7/0 hook with a 5/0 minimum</u>.
- Great potential exists to increase recruitment and spawning stock biomass (SSB) simply through hook size guidelines.
- Future work to include Kahle (wide gap) hooks.
- With hook regulations in place:
 - Lower the NJ state minimum size while maintaining the same length of season and creel limit.
 - Discards become keepers, less discards, less discard mortality.



Acknowledgements

- NOAA/NMFS Bycatch Reduction and Engineering Program; Award #NA13NMF4720283
- New Jersey Resident Commercial Hook and Line Fishermen
 - Carl Benson, Carmen Conti, Alan Cook, William Dickinson, Mike Rich, & Bob Veres
- FDU; Becton College, Grants and Sponsored Projects, Biology and Allied Health Department









Literature Cited

- Bartholomew, A. & J. Bohnsack. 2005. A review of catch-and-release angling mortality with implications for no-take reserves. Reviews in Fish Biology and Fisheries, 15: 129-154.
- Carmichael, J., M. Armstrong, K. Stokes, & Y. Jiao 2008. Summary Report, 47th Northeast Regional Stock Assessment Review Committee (SARC 47). NE Region Stock Assessment Workshop, National Marine Fisheries Service, and The National Oceanic and Atmospheric Administration June 16-20, 2008 Woods Hole, Massachusetts. 146 pp.
- Cooke S.J. & C.D. Suski. 2005a. Do we need species-specific guidelines for catch-and-release recreational angling to effectively conserve diverse fisheries resources? Biodiversity and Conservation, 14: 1195-1209.
- Cooke, S.J., Barthel, B.L., Suski, C., Siepker, M.J., & D.P. Phillip. 2005b. Influence of circle hook size on hooking efficiency, injury, and size selectivity of bluegill with comments on circle hook conservation benefits in recreational fisheries. North American Journal of Fisheries Management, 25: 211-219.
- Otway, N.M. & J.R. Craig. 1993. Effects of hook size on the catches of undersized snapper Pagrus auratus. Marine Ecology Progress Series, 93:9-15.
- Ralston, S.T. 1990. Size selection of snappers (*Lutjanidae*) by hook and line gear. Canadian Journal of Fisheries and Aquatic Sciences, 47: 696-700.
- Randowski, G.C. 2002. History and application of catch and release fishing: The good, the bad, and the ugly. In: J.A.Lucy and A.L. Studholme, eds. Catch and release in marine recreational fisheries. American Fisheries Society, Symposium 30, Bethesda MD, pp. 3-10.
- Terceiro, M. 2011. Stock Assessment of Summer Flounder for 2011. US Dept of Commer, Northeast Fish Sci Cent Ref Doc, 10-20, 141 pp.
- Terceiro, M. 2012. Stock Assessment of Summer Flounder for 2012. US Dept of Commer, Northeast Fish Sci Cent Ref Doc, 12-21, 148 pp.







Greater Atlantic Region Bulletin

Updated 2014 summer flounder quotas

 Recreational Catch Limit * 	9.07
--	------

Recreational Harvest Limit * 7.01

2015 Specifications

 Recreational Catch Limit * 9. 	44
--	----

Recreational Harvest Limit *^ 7.16

Fisher's Knowledge With Respect To Hook Size

- History: Family, friends and experience, ancient history; No minimum size, 13" Min., 14" Min., 15"...18" Min.
- Literature: Fishing magazine and newspapers fishing columnists
- Agency Research: RSA and BREP Reports
- Internet Sales: Manufacturers and Sellers

Number of Products Labeled as Fluke or Fluke/Flounder

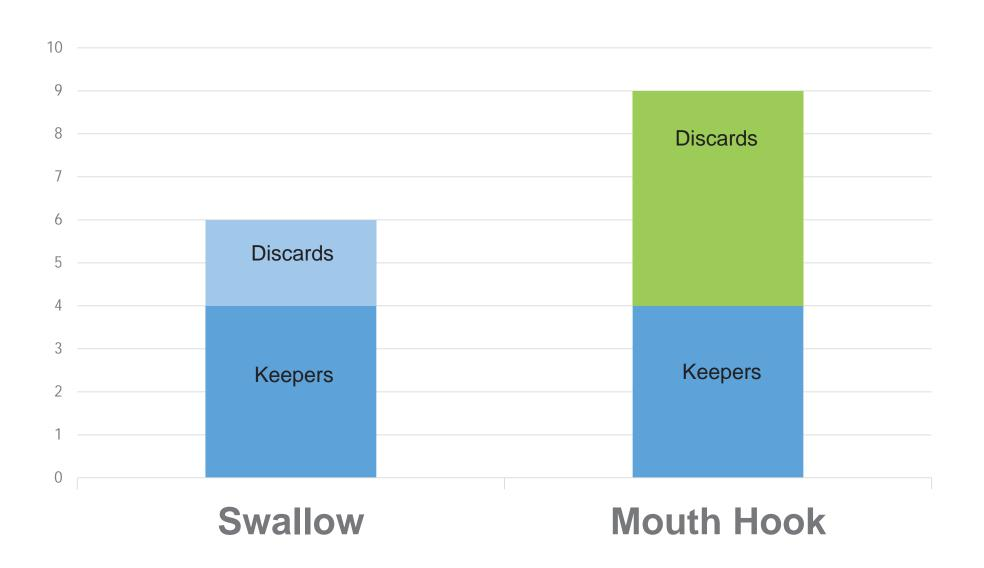
Hook Size	8	5	4	2	1	1/0	2/0	3/0	4/0
"J"	1	1	1	1	1	3	4	1	2
Wide gap			1	1	3	11	18	5	2
Circle								1	

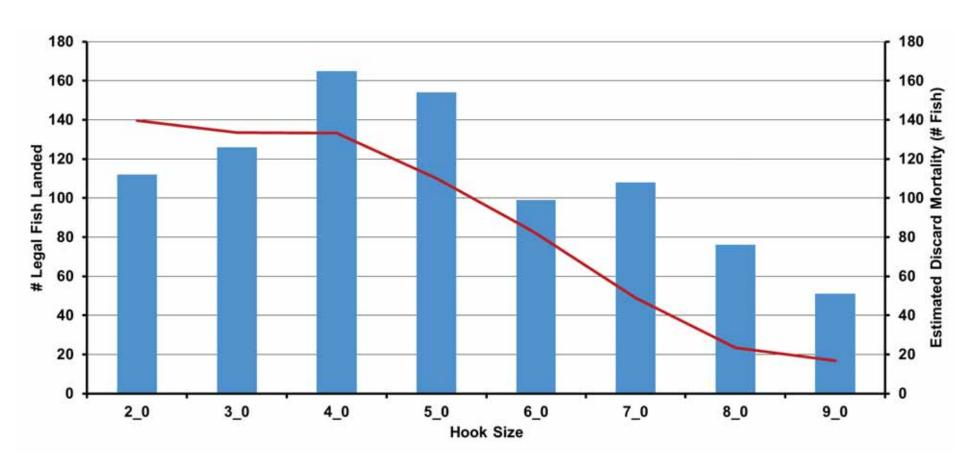
- Manufacturers: Basstar, Betts, Boone, Creme, Eagle Claw, Fin Strike, Gamakatsu, Hurricane, Jeros, Marathon, Matsou, Mustad, Owner, Partridge of Redditch, Sea Striker, Shakespeare, South Bend, Rapala / VMC, Sohumi, Spro Jigs, Tide Rite, Tiemco / TMC and Tyrant.
- Sellers: Dicks, Wal-Mart, Sports Authority, Bass Pro, Cabela's, K-Mart, Ebay, Amazon, Gander Mountain and Folsom Corp.

Questions

- What hook sizes do Fisher's currently use?
- What is the value of each component of discard mortality (stress, handling, wounding)?

Swallow Hook vs. Mouth Hook





The total number of recreationally legal harvested fish compared (blue bars) with the estimated discard mortality (red line # of fish) by hook size. Estimated discard mortality is calculated as 10% mortality rate of discarded fish (Terceiro, 2011).

Ratio of Discards to Keepers

18"	12.5	10.6	8.1	7.2	8.3	4.5	3.1	3.3
17"	6.3	5.4	4.4	3.5	4.3	2.5	2.2	1.9
16"	3.5	2.9	2.2	2.1	2.3	1.5	1.5	1.2
15"	1.7	1.4	1.1	1.0	1.1	0.7	8.0	0.7
14"	0.8	0.6	0.5	0.5	0.5	0.3	0.3	0.3
look Size	2/0	3/0	4/0	5/0	6/0	7/0	8/0	9/0

Keeper's by Length and Hook Size

18"	112	126	165	154	99	108	76	51
10	112	120	105	134	33	100	70	<u> </u>
17"	206	228	278	279	173	170	97	75
16"	339	375	468	408	283	242	123	99
15"	552	622	722	614	448	344	176	129
14"	827	890	988	858	601	461	235	169
Hook								
Size	2/0	3/0	4/0	5/0	6/0	7/0	8/0	9/0

RECOMMENDATIONS

Have MAFMC advisors propose changes to the process in order to lower discard mortality.

Improve discard mortality from estimates to hard numbers. Pareto principles can then be applied.

Indicate approval of Kahle wide gap study to compliment "J" hook study