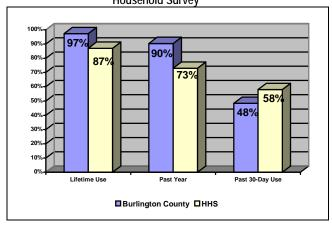
There were 1172 Burlington County residents who went through the IDRC Education and Evaluation program in 2004. The following tables and graphs give demographic information about these clients. Clients' reported alcohol and other drug use characteristics are also described. Information was gathered from a mandatory self-administered questionnaire given during the IDRC classes and the counselors' screening/evaluation scoring forms.

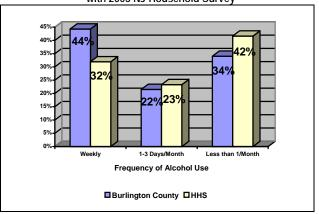
Burlington County IDRC Client Demographics

Burlington County IDRC Client Demographics			
	N	%	
Gender			
Male	936	79.9	
Female	235	20.1	
Age			
<21 (16-20)	135	11.5	
21-24	201	17.2	
25-34	277	23.7	
35-49	398	34.0	
50 and Over	159	13.6	
Race/Ethnicity			
White (non-Hispanic)	891	77.9	
Black (non-Hispanic)	126	11.0	
Hispanic	76	6.6	
Other	51	4.5	
Education			
Less than High School	156	13.8	
High School Graduate	494	43.6	
Some College	279	24.6	
College Graduate or Higher	204	18.0	
Marital Status			
Single	601	52.4	
Married	281	24.5	
Divorced/Separated/Other	264	23.0	
Household Income			
Under \$24,999	329	29.4	
\$25,000-34,999	152	13.6	
\$35,000-49,999	192	17.2	
Over \$50,000	446	39.9	
Employment Status			
Full-Time	797	70.3	
Part-Time	90	7.9	
Unemployed/Other	246	21.7	

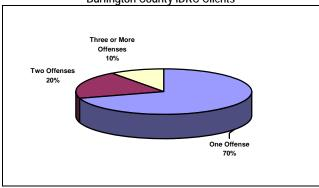
Alcohol Use by Burlington County IDRC Clients Compared with 2004 NJ Household Survey



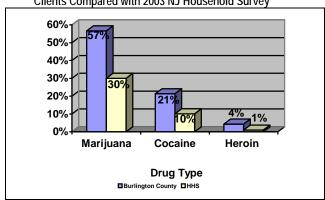
Frequency of Alcohol Use by Burlington County Clients Compared with 2003 NJ Household Survey



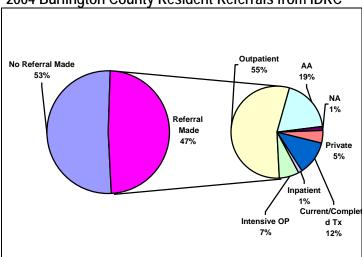
Number of Alcohol-Related Offenses on DMV Records of Burlington County IDRC Clients



Lifetime Marijuana, Cocaine and Heroin Use by Burlington County IDRC
Clients Compared with 2003 NJ Household Survey



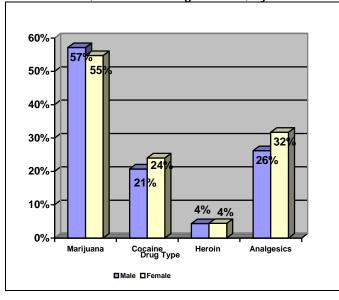
2004 Burlington County Resident Referrals from IDRC



Clients' Treatment/Self-Help History by Screening Score and Referral Status

Treatment/Self-Help History	N	% Clients with Treatment History who Scored 9 or more*	% Clients with Treatment History who had Referral Made
AA in Lifetime	348	69.8	85.6
Currently in AA	147	72.1	94.6
NA Lifetime	130	81.5	89.2
Currently in NA	37	81.1	97.3
Treatment in Lifetime	239	72.4	94.1
Currently in Treatment	92	73.9	92.4

Burlington County IDRC Clients' Lifetime Marijuana, Cocaine, Heroin & Analgesic Use, by Gender



^{*} RIASI Screening Score (Research Institute on Addictions Self Inventory): A DUI offender screening instrument created for and used by the State of New York in its Stop DWI Programs. Included are 41 True/False questions and 8 multiple response questions, each worth 1 point each. The questions cover several factors of substance dependence: classic symptoms, family history, risk-taking behavior, psychological factors, interpersonal competence, health, and alcohol beliefs. It was considered a positive screen if the client scores a 9 or above.

Alcohol & Drug Abuse/Dependence by Demographics

Alconol & Drug Abuse/Dependence by Demographics				
	% Alcohol Abuse	% Alcohol Dependence	% Drug Abuse	% Drug Dependence
GENDER Male	62.9	21.8	10.0	3.9
Female	60.4	30.2	5.1	5.1
AGE <21	71.1	24.4	25.2	11.9
21-24	61.7	27.9	11.9	4.5
25-34	61.0	20.9	4.7	4.0
35-49	62.8	20.1	5.8	3.0
50 and Over	57.2	30.2	6.9	0.0
EDUCATION Less than high school	55.1	22.4	17.3	4.5
High school graduate	63.4	23.3	9.7	5.3
Some college	58.8	28.0	8.6	3.6
College graduate or higher	71.6	19.6	1.5	1.0
RACE/ETHNICITY White	63.4	23.5	9.7	4.3
Black	61.1	21.4	7.1	4.0
Hispanic	60.5	26.3	6.6	5.3
Other	43.1	31.4	3.9	2.0
EMPLOYMENT STATUS Employed Full-time	63.9	21.0	8.0	3.3
Employed part-time	67.8	26.7	12.2	6.7
Unemployed/other	55.3	31.3	11.8	6.1
INCOME Under \$10,000	61.9	27.8	16.5	6.2
\$10,000-24,999	54.7	26.3	8.6	4.7
\$25,000-34,999	62.5	19.7	7.9	4.0
\$35,000-49,999	63.5	23.4	8.3	7.3
\$50,000 +	65.9	22.4	8.1	1.8
OFFENSES 1 Lifetime Alcohol Offense on DMV Record	65.8	23.8	9.5	4.7
2 Lifetime Alcohol Offenses on DMV Record	55.9	22.7	7.9	2.6
3 or More Lifetime Alcohol Offenses on DMV Record	49.6	23.9	7.7	3.4

Burlington County IDRC Clients' Self-Reported Illicit Drug Use

	Lifetime	Past Year	Past 30 days
Marijuana	56.6	19.2	4.8
Cocaine	21.4	5.5	0.5
Heroin	4.4	1.1	0.1
Analgesic	27.3	16.3	7.2
Hallucinogen	9.6	1.6	0.2
Club Drugs	7.9	1.7	0.1
Tranquilizer	8.0	3.6	1.5
Sedative	13.7	7.1	3.5
Stimulant	7.3	2.0	0.8
Inhalant	6.3	1.6	0.5
Methamphetamine	8.9	1.3	0.4
Anabolic Steroids	2.3	1.2	0.5