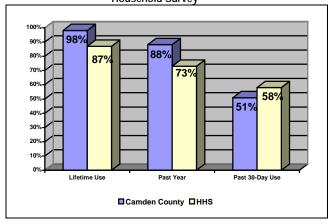
There were 1705 Camden County residents who went through the IDRC Education and Evaluation program in 2004. The following tables and graphs give demographic information about these clients. Clients' reported alcohol and other drug use characteristics are also described. Information was gathered from a mandatory self-administered questionnaire given during the IDRC classes and the counselors' screening/evaluation scoring forms.

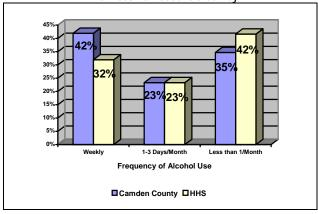
Camden County IDRC Client Demographics

Camden County IDRC Client De	N N	%
Condon	IV	70
Gender	1400	02.0
Male	1420	83.8
Female	275	16.2
Age		
<21 (16-20)	127	7.5
21-24	247	14.6
25-34	440	26.0
35-49	636	37.6
50 and Over	243	14.4
Race/Ethnicity		
White (non-Hispanic)	1244	73.7
Black (non-Hispanic)	201	11.9
Hispanic	179	10.6
Other	64	3.8
Education		
Less than High School	281	17.1
High School Graduate	722	44.0
Some College	397	24.2
College Graduate or Higher	242	14.7
Marital Status		
Single	871	51.7
Married	391	23.2
Divorced/Separated/Other	424	25.2
Household Income		
Under \$24,999	639	38.0
\$25,000-34,999	247	14.7
\$35,000-49,999	296	17.6
Over \$50,000	501	29.8
Employment Status		
Full-Time	1149	68.0
Part-Time	162	9.6
Unemployed/Other	379	22.4

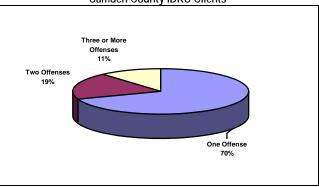
Alcohol Use by Camden County IDRC Clients Compared with 2004 NJ Household Survey



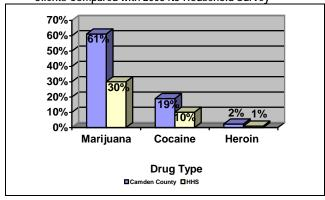
Frequency of Alcohol Use by Camden County Clients Compared with 2003 NJ Household Survey



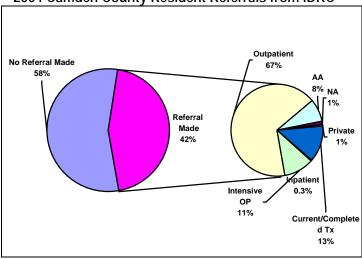
Number of Alcohol-Related Offenses on DMV Records of Camden County IDRC Clients



Lifetime Marijuana, Cocaine and Heroin Use by Camden County IDRC Clients Compared with 2003 NJ Household Survey



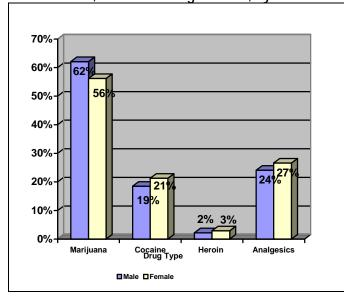
2004 Camden County Resident Referrals from IDRC



Clients' Treatment/Self-Help History by Screening Score and Referral Status

Treatment/Self-Help History	N	% Clients with Treatment History who Scored 9 or more*	% Clients with Treatment History who had Referral Made
AA in Lifetime	403	65.5	74.7
Currently in AA	172	69.8	82.6
NA Lifetime	190	76.8	74.2
Currently in NA	67	80.6	80.6
Treatment in Lifetime	302	72.9	80.8
Currently in Treatment	100	70.0	77.0

Camden County IDRC Clients' Lifetime Marijuana, Cocaine, Heroin & Analgesic Use, by Gender



^{*} RIASI Screening Score (Research Institute on Addictions Self Inventory): A DUI offender screening instrument created for and used by the State of New York in its Stop DWI Programs. Included are 41 True/False questions and 8 multiple response questions, each worth 1 point each. The questions cover several factors of substance dependence: classic symptoms, family history, risk-taking behavior, psychological factors, interpersonal competence, health, and alcohol beliefs. It was considered a positive screen if the client scores a 9 or above.

Alcohol & Drug Abuse/Dependence by Demographics

Alcohol & Drug	conol & Drug Abuse/Dependence by Demographics			
	% Alcohol Abuse	% Alcohol Dependence	% Drug Abuse	% Drug Dependence
GENDER Male	74.9	13.9	11.3	1.8
Female	74.6	17.8	11.6	1.8
AGE <21	81.1	15.0	16.5	4.7
21-24	75.3	18.2	18.6	2.4
25-34	78.2	12.5	9.8	2.5
35-49	73.1	14.0	9.4	0.8
50 and Over	69.1	16.1	9.5	0.8
EDUCATION Less than high school	66.9	15.0	13.5	3.2
High school graduate	74.1	15.5	11.6	1.5
Some college	78.3	13.4	11.8	1.8
College graduate or higher	80.6	11.2	7.0	0.8
RACE/ETHNICITY White	76.1	14.1	12.1	1.7
Black	77.6	14.9	8.0	2.5
Hispanic	67.0	15.6	9.5	1.7
Other	64.1	18.8	10.9	0.0
EMPLOYMENT STATUS Employed Full-time	77.7	12.6	9.3	0.9
Employed part-time	72.8	18.5	16.1	2.5
Unemployed/other	67.6	17.9	15.3	3.7
INCOME Under \$10,000	66.2	19.5	17.1	1.0
\$10,000-24,999	73.4	14.9	14.0	2.8
\$25,000-34,999	76.1	13.8	8.9	0.8
\$35,000-49,999	70.6	15.2	8.8	2.4
\$50,000 +	82.6	11.4	8.8	1.2
OFFENSES 1 Lifetime Alcohol Offense on DMV Record	82.2	14.6	12.2	1.8
2 Lifetime Alcohol Offenses on DMV Record	61.4	12.0	9.2	1.2
3 or More Lifetime Alcohol Offenses on DMV Record	51.3	19.4	10.0	2.1

Camden County IDRC Clients' Self-Reported Illicit Drug Use

	Lifetime	Past Year	Past 30 days
Marijuana	61.1	15.3	3.7
Cocaine	19.0	5.0	0.7
Heroin	2.4	0.5	0.0
Analgesic	24.5	17.2	7.6
Hallucinogen	7.8	0.9	0.1
Club Drugs	4.5	1.5	0.0
Tranquilizer	6.1	2.7	0.9
Sedative	10.5	8.3	2.5
Stimulant	5.1	1.1	0.2
Inhalant	3.1	0.8	0.3
Methamphetamine	7.3	0.3	0.0
Anabolic Steroids	0.7	0.2	0.0