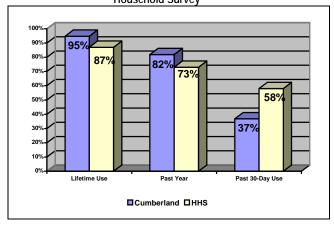
There were 436 Cumberland County residents who went through the IDRC Education and Evaluation program in 2004. The following tables and graphs give demographic information about these clients. Clients' reported alcohol and other drug use characteristics are also described. Information was gathered from a mandatory self-administered questionnaire given during the IDRC classes and the counselors' screening/evaluation scoring forms.

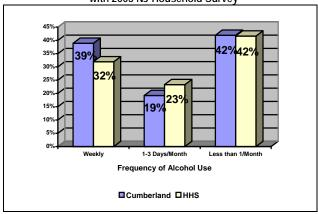
Cumberland County IDRC Client Demographics

Cumberland County IDRC Client Demographics			
	N	%	
Gender			
Male	361	83.4	
Female	72	16.6	
Age			
<21 (16-20)	22	5.1	
21-24	76	17.6	
25-34	121	28.0	
35-49	144	33.3	
50 and Over	69	16.0	
Race/Ethnicity			
White (non-Hispanic)	233	54.3	
Black (non-Hispanic)	67	15.6	
Hispanic	117	27.3	
Other	12	2.8	
Education			
Less than High School	132	31.5	
High School Graduate	196	46.8	
Some College	65	15.5	
College Graduate or Higher	26	6.2	
Marital Status			
Single	199	46.7	
Married	100	23.5	
Divorced/Separated/Other	127	29.8	
Household Income			
Under \$24,999	197	46.9	
\$25,000-34,999	66	15.7	
\$35,000-49,999	70	16.7	
Over \$50,000	87	20.7	
Employment Status			
Full-Time	307	71.2	
Part-Time	22	5.1	
Unemployed/Other	102	23.7	

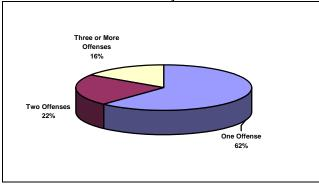
Alcohol Use by Cumberland County IDRC Clients Compared with 2004 NJ Household Survey



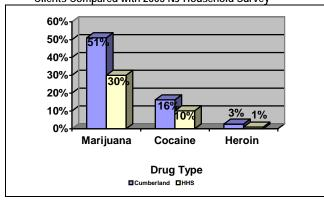
Frequency of Alcohol Use by Cumberland County Clients Compared with 2003 NJ Household Survey



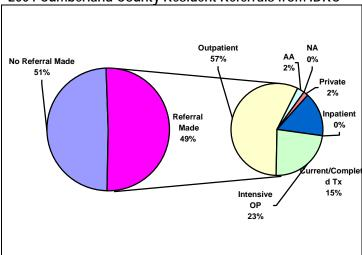
Number of Alcohol-Related Offenses on DMV Records of Cumberland County IDRC Clients



Lifetime Marijuana, Cocaine and Heroin Use by Cumberland County IDRC Clients Compared with 2003 NJ Household Survey



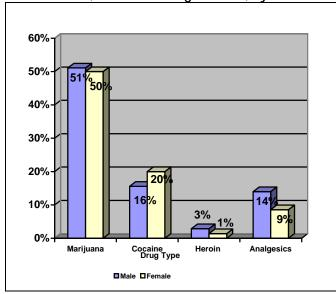
2004 Cumberland County Resident Referrals from IDRC



Clients' Treatment/Self-Help History by Screening Score and Referral Status

Treatment/Self-Help History	N	% Clients with Treatment History who Scored 9 or more*	% Clients with Treatment History who had Referral Made
AA in Lifetime	115	73.9	85.2
Currently in AA	46	87.0	93.5
NA Lifetime	50	82.0	82.0
Currently in NA	19	89.5	89.5
Treatment in Lifetime	83	74.7	90.4
Currently in Treatment	28	85.7	89.3

Cumberland County IDRC Clients' Lifetime Marijuana, Cocaine, Heroin & Analgesic Use, by Gender



^{*} RIASI Screening Score (Research Institute on Addictions Self Inventory): A DUI offender screening instrument created for and used by the State of New York in its Stop DWI Programs. Included are 41 True/False questions and 8 multiple response questions, each worth 1 point each. The questions cover several factors of substance dependence: classic symptoms, family history, risk-taking behavior, psychological factors, interpersonal competence, health, and alcohol beliefs. It was considered a positive screen if the client scores a 9 or above.

Alcohol & Drug Abuse/Dependence by Demographics

Alconol & Drug	iol & Drug Abuse/Dependence by Demographics			
	% Alcohol Abuse	% Alcohol Dependence	% Drug Abuse	% Drug Dependence
GENDER Male	60.7	14.1	11.6	1.1
Female	61.1	19.4	6.9	2.8
AGE <21	77.3	13.6	27.3	4.6
21-24	67.1	18.4	15.8	1.3
25-34	57.9	16.5	10.7	1.7
35-49	61.8	13.9	8.3	1.4
50 and Over	52.2	11.6	5.8	0.0
EDUCATION Less than high school	61.4	12.1	15.2	2.3
High school graduate	60.2	17.9	10.2	1.5
Some college	60.0	16.9	7.7	0.0
College graduate or higher	73.1	3.9	7.7	0.0
RACE/ETHNICITY White	61.8	16.7	9.4	1.7
Black	56.7	11.9	17.9	0.0
Hispanic	60.7	13.7	10.3	0.9
Other	66.7	16.7	0.0	8.3
EMPLOYMENT STATUS Employed Full-time	62.2	15.6	9.1	1.3
Employed part-time	63.6	13.6	9.1	0.0
Unemployed/other	55.9	13.7	15.7	2.0
INCOME Under \$10,000	53.5	22.4	13.8	3.5
\$10,000-24,999	57.6	13.7	13.0	2.2
\$25,000-34,999	45.5	24.2	10.6	0.0
\$35,000-49,999	70.0	10.0	7.1	1.4
\$50,000 +	74.7	9.2	8.1	0.0
OFFENSES 1 Lifetime Alcohol Offense on DMV Record	73.4	12.7	11.2	1.5
2 Lifetime Alcohol Offenses on DMV Record	48.5	13.4	15.5	1.0
3 or More Lifetime Alcohol Offenses on DMV Record	29.9	23.9	3.0	1.5

Cumberland County IDRC Clients' Self-Reported Illicit Drug Use

	Lifetime	Past Year	Past 30 days
Marijuana	51.1	12.5	2.6
Cocaine	16.2	1.9	0.5
Heroin	2.6	1.0	0.3
Analgesic	13.0	5.1	2.7
Hallucinogen	5.3	1.0	0.5
Club Drugs	4.0	0.9	0.2
Tranquilizer	4.3	1.4	0.2
Sedative	6.4	2.4	0.5
Stimulant	5.0	1.5	0.7
Inhalant	3.5	0.9	0.2
Methamphetamine	6.3	1.0	0.3
Anabolic Steroids	1.6	1.2	0.2