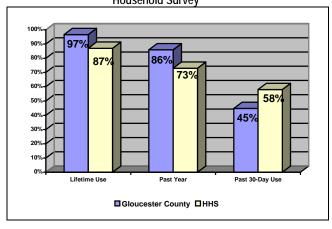
There were 915 Gloucester County residents who went through the IDRC Education and Evaluation program in 2004. The following tables and graphs give demographic information about these clients. Clients' reported alcohol and other drug use characteristics are also described. Information was gathered from a mandatory self-administered questionnaire given during the IDRC classes and the counselors' screening/evaluation scoring forms.

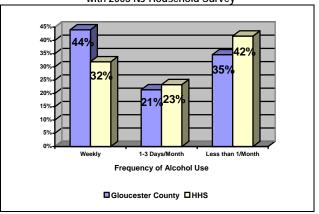
Gloucester County IDRC Client Demographics

Cloudester County IDIC Client	Gloucester County IDRC Client Demographics			
	N	%		
Gender				
Male	709	77.6		
Female	205	22.4		
Age				
<21 (16-20)	97	10.6		
21-24	163	17.9		
25-34	228	25.0		
35-49	315	34.5		
50 and Over	110	12.1		
Race/Ethnicity				
White (non-Hispanic)	756	84.1		
Black (non-Hispanic)	66	7.3		
Hispanic	56	6.2		
Other	21	2.3		
Education				
Less than High School	108	12.2		
High School Graduate	432	48.7		
Some College	227	25.6		
College Graduate or Higher	121	13.6		
Marital Status				
Single	446	49.9		
Married	207	23.2		
Divorced/Separated/Other	240	26.9		
Household Income				
Under \$24,999	265	30.9		
\$25,000-34,999	127	14.8		
\$35,000-49,999	148	17.3		
Over \$50,000	318	37.1		
Employment Status				
Full-Time	595	67.0		
Part-Time	92	10.4		
Unemployed/Other	201	22.6		

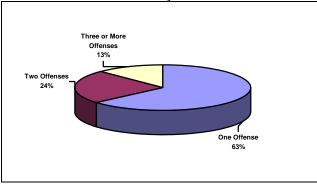
Alcohol Use by Gloucester County IDRC Clients Compared with 2004 NJ Household Survey



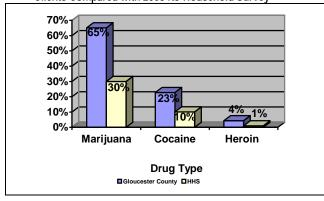
Frequency of Alcohol Use by Gloucester County Clients Compared with 2003 NJ Household Survey



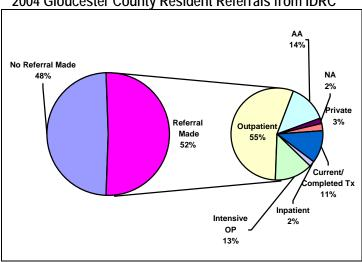
Number of Alcohol-Related Offenses on DMV Records of Gloucester County IDRC Clients



Lifetime Marijuana, Cocaine and Heroin Use by Gloucester County IDRC Clients Compared with 2003 NJ Household Survey



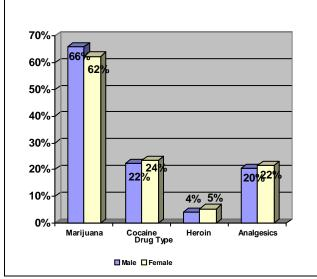
2004 Gloucester County Resident Referrals from IDRC



Clients' Treatment/Self-Help History by Screening Score and Referral Status

Treatment/Self-Help History	N	% Clients with Treatment History who Scored 9 or more*	% Clients with Treatment History who had Referral Made
AA in Lifetime	258	71.7	90.3
Currently in AA	105	75.2	89.5
NA Lifetime	126	84.9	90.5
Currently in NA	38	84.2	89.5
Treatment in Lifetime	199	74.4	94.0
Currently in Treatment	68	73.5	79.4

Gloucester County IDRC Clients' Lifetime Marijuana, Cocaine, Heroin & Analgesic Use, by Gender



^{*} RIASI Screening Score (Research Institute on Addictions Self Inventory): A DUI offender screening instrument created for and used by the State of New York in its Stop DWI Programs. Included are 41 True/False questions and 8 multiple response questions, each worth 1 point each. The questions cover several factors of substance dependence: classic symptoms, family history, risk-taking behavior, psychological factors, interpersonal competence, health, and alcohol beliefs. It was considered a positive screen if the client scores a 9 or above.

Alcohol & Drug Abuse/Dependence by Demographics

Alconol & Drug	Alcohol & Drug Abuse/Dependence by Demographics				
	% Alcohol Abuse	% Alcohol Dependence	% Drug Abuse	% Drug Dependence	
GENDER Male	57.8	19.3	11.6	3.8	
Female	62.4	23.4	8.3	5.9	
AGE <21	69.1	24.7	13.4	10.3	
21-24	59.5	23.9	11.7	8.0	
25-34	58.8	16.7	11.8	2.2	
35-49	53.7	20.6	8.9	2.2	
50 and Over	64.6	16.4	10.9	3.6	
EDUCATION Less than high school	42.6	25.9	18.5	11.1	
High school graduate	60.4	19.2	12.7	3.5	
Some college	57.7	19.8	7.9	3.1	
College graduate or higher	70.3	19.0	2.5	4.1	
RACE/ETHNICITY White	59.9	19.7	10.3	4.0	
Black	47.0	25.8	16.7	4.6	
Hispanic	64.3	14.3	7.1	1.8	
Other	42.9	38.1	23.8	19.1	
EMPLOYMENT STATUS Employed Full-time	60.2	18.7	10.1	2.9	
Employed part-time	62.0	23.9	10.9	8.7	
Unemployed/other	52.7	22.9	11.0	6.5	
INCOME Under \$10,000	46.9	23.5	11.1	8.6	
\$10,000-24,999	47.8	25.5	14.7	4.9	
\$25,000-34,999	51.2	23.6	10.2	6.3	
\$35,000-49,999	63.5	15.5	12.8	1.4	
\$50,000 +	69.5	16.7	7.2	3.5	
OFFENSES 1 Lifetime Alcohol Offense on DMV Record	67.8	22.6	10.1	5.1	
2 Lifetime Alcohol Offenses on DMV Record	50.0	13.4	11.1	3.2	
3 or More Lifetime Alcohol Offenses on DMV Record	33.6	15.9	13.3	2.7	

Gloucester County IDRC Clients' Self-Reported Illicit Drug Use

	Lifetime	Past Year	Past 30 days
Marijuana	65.1	15.5	3.3
Cocaine	22.7	4.3	0.6
Heroin	4.4	1.3	0.0
Analgesic	20.6	8.9	2.6
Hallucinogen	11.4	0.8	0.0
Club Drugs	9.2	1.5	0.1
Tranquilizer	8.0	2.0	0.7
Sedative	11.1	4.7	2.1
Stimulant	6.7	0.5	0.3
Inhalant	6.6	0.6	0.2
Methamphetamine	9.4	0.5	0.1
Anabolic Steroids	1.2	0.1	0.0