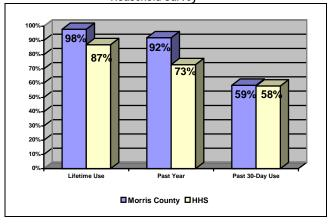
There were 1193 Morris County residents who went through the IDRC Education and Evaluation program in 2004. The following tables and graphs give demographic information about these clients. Clients' reported alcohol and other drug use characteristics are also described. Information was gathered from a mandatory self-administered questionnaire given during the IDRC classes and the counselors' screening/evaluation scoring forms.

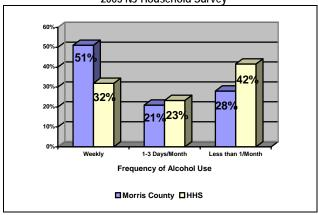
Morris County IDRC Client Demographics

Morris County IDAC Cheft L	N	%
Gender		70
Male	942	79.1
Female	249	20.9
Age	217	20.7
<21 (16-20)	120	10.1
21-24	180	15.2
25-34	291	24.5
35-49	421	35.4
50 and Over	176	14.8
Race/Ethnicity		
White (non-Hispanic)	910	78.5
Black (non-Hispanic)	26	2.2
Hispanic	158	13.6
Other	66	5.7
Education		
Less than High School	132	11.4
High School Graduate	399	34.4
Some College	305	26.3
College Graduate or Higher	324	27.9
Marital Status		
Single	577	50.8
Married	309	27.2
Divorced/Separated/Other	250	22.0
Household Income		
Under \$24,999	300	26.6
\$25,000-34,999	127	11.3
\$35,000-49,999	168	14.9
Over \$50,000	533	47.3
Employment Status		
Full-Time	797	68.9
Part-Time	120	10.4
Unemployed/Other	240	20.7

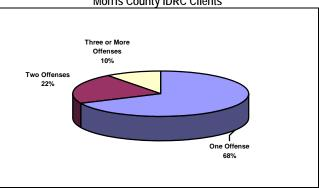
Alcohol Use by Morris County IDRC Clients Compared with 2004 NJ Household Survey



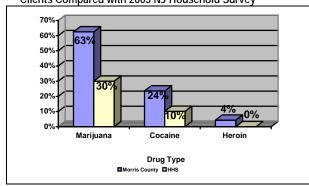
Frequency of Alcohol Use by Morris County Clients Compared with 2003 NJ Household Survey



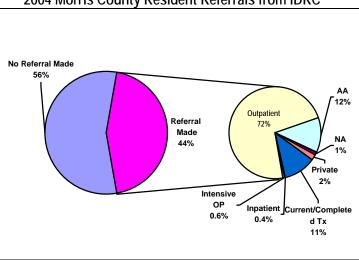
Number of Alcohol-Related Offenses on DMV Records of Morris County IDRC Clients



Lifetime Marijuana, Cocaine and Heroin Use by Morris County IDRC Clients Compared with 2003 NJ Household Survey



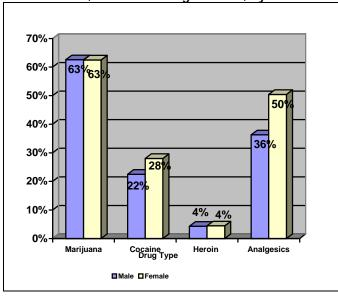
2004 Morris County Resident Referrals from IDRC



Clients' Treatment/Self-Help History by Screening Score and Referral Status

Treatment/Self-Help History	N	% Clients with Treatment History who Scored 9 or more*	% Clients with Treatment History who had Referral Made
AA in Lifetime	328	74.4	79.3
Currently in AA	164	75.0	92.7
NA Lifetime	134	88.1	77.6
Currently in NA	30	86.7	90.0
Treatment in Lifetime	246	76.8	85.0
Currently in Treatment	89	77.5	82.0

Morris County IDRC Clients' Lifetime Marijuana, Cocaine, Heroin & Analgesic Use, by Gender



^{*} RIASI Screening Score (Research Institute on Addictions Self Inventory): A DUI offender screening instrument created for and used by the State of New York in its Stop DWI Programs. Included are 41 True/False questions and 8 multiple response questions, each worth 1 point each. The questions cover several factors of substance dependence: classic symptoms, family history, risk-taking behavior, psychological factors, interpersonal competence, health, and alcohol beliefs. It was considered a positive screen if the client scores a 9 or above.

Alcohol & Drug Abuse/Dependence by Demographics

Alcohol & Diag	Alcohol & Drug Abuse/Dependence by Demographics				
	% Alcohol Abuse	% Alcohol Dependence	% Drug Abuse	% Drug Dependence	
GENDER Male	60.4	24.1	9.7	5.0	
Female	61.5	27.3	9.6	4.8	
AGE <21	60.0	28.3	19.2	16.7	
21-24	60.6	30.0	10.6	7.2	
25-34	60.1	22.7	12.4	3.8	
35-49	60.8	24.9	6.4	2.9	
50 and Over	61.9	19.3	5.1	1.7	
EDUCATION Less than high school	47.0	26.5	15.2	9.1	
High school graduate	58.7	24.6	11.8	7.3	
Some college	61.3	27.9	6.9	4.3	
College graduate or higher	67.6	21.6	6.8	1.5	
RACE/ETHNICITY White	62.4	24.5	9.3	5.9	
Black	57.7	19.2	15.4	0.0	
Hispanic	55.7	25.3	13.3	1.3	
Other	54.6	27.3	6.1	4.6	
EMPLOYMENT STATUS Employed Full-time	62.5	23.0	8.2	3.9	
Employed part-time	56.7	27.5	12.5	8.3	
Unemployed/other	57.9	28.8	12.5	7.5	
INCOME Under \$10,000	50.8	28.8	15.2	12.9	
\$10,000-24,999	52.4	27.4	10.1	4.8	
\$25,000-34,999	65.4	17.3	8.7	3.2	
\$35,000-49,999	57.1	25.6	10.7	6.0	
\$50,000 +	66.4	24.2	7.9	3.6	
OFFENSES 1 Lifetime Alcohol Offense on DMV Record	64.9	24.1	10.5	5.4	
2 Lifetime Alcohol Offenses on DMV Record	54.1	26.5	9.3	3.5	
3 or More Lifetime Alcohol Offenses on DMV Record	45.1	27.1	4.9	4.9	

Morris County IDRC Clients' Self-Reported Illicit Drug Use

	Lifetime	Past Year	Past 30 days
	Lifetiffie	rasi reai	rasi su uays
Marijuana	62.6	18.9	4.6
Cocaine	23.6	4.4	0.5
Heroin	4.3	1.5	0.4
Analgesic	39.2	22.7	7.8
Hallucinogen	12.4	1.3	0.1
Club Drugs	9.7	1.5	0.2
Tranquilizer	10.8	4.8	2.0
Sedative	17.0	10.5	4.3
Stimulant	8.5	2.5	0.8
Inhalant	5.4	0.7	0.2
Methamphetamine	6.1	0.8	0.2
Anabolic Steroids	1.4	0.3	0.1