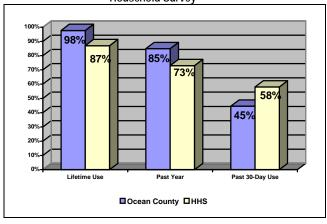
There were 1383 Ocean County residents who went through the IDRC Education and Evaluation program in 2004. The following tables and graphs give demographic information about these clients. Clients' reported alcohol and other drug use characteristics are also described. Information was gathered from a mandatory self-administered questionnaire given during the IDRC classes and the counselors' screening/evaluation scoring forms.

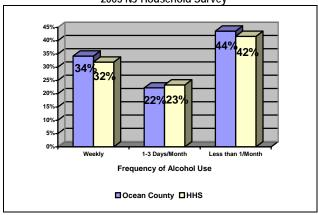
Ocean County IDRC Client Demographics

	N	%
Gender	14	70
Male	1071	78.0
Female	302	22.0
	302	22.0
Ag e <21 (16-20)	124	9.1
21-24	188	13.7
25-34	310	22.6
35-49	552 195	40.3 14.2
50 and Over	195	14.2
Race/Ethnicity	11/5	05.5
White (non-Hispanic)	1165	85.5
Black (non-Hispanic)	23	1.7
Hispanic	126	9.3
Other	48	3.5
Education		
Less than High School	218	16.4
High School Graduate	628	47.3
Some College	290	21.8
College Graduate or Higher	193	14.5
Marital Status		
Single	611	45.5
Married	323	24.1
Divorced/Separated/Other	408	30.4
Household Income		
Under \$24,999	512	38.1
\$25,000-34,999	207	15.4
\$35,000-49,999	230	17.1
Over \$50,000	396	29.4
Employment Status		
Full-Time	927	68.5
Part-Time	130	9.6
Unemployed/Other	297	21.9

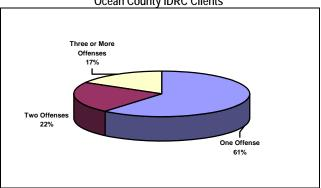
Alcohol Use by Ocean County IDRC Clients Compared with 2004 NJ Household Survey



Frequency of Alcohol Use by Ocean County Clients Compared with 2003 NJ Household Survey

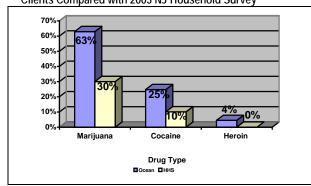


Number of Alcohol-Related Offenses on DMV Records of Ocean County IDRC Clients

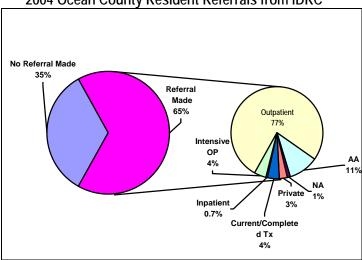


Lifetime Marijuana, Cocaine and Heroin Use by Ocean County IDRC

Clients Compared with 2003 NJ Household Survey



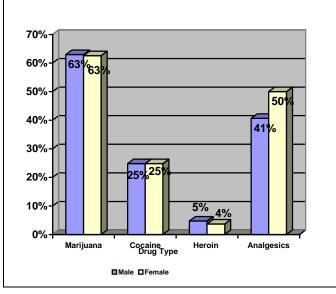
2004 Ocean County Resident Referrals from IDRC



Clients' Treatment/Self-Help History by Screening Score and Referral Status

Treatment/Self-Help History	N	% Clients with Treatment History who Scored 9 or more*	% Clients with Treatment History who had Referral Made
AA in Lifetime	488	70.5	89.8
Currently in AA	207	73.4	92.8
NA Lifetime	198	79.8	90.9
Currently in NA	58	84.5	93.1
Treatment in Lifetime	368	72.0	90.2
Currently in Treatment	104	84.6	91.4

Ocean County IDRC Clients' Lifetime Marijuana, Cocaine, Heroin & Analgesic Use, by Gender



^{*} RIASI Screening Score (Research Institute on Addictions Self Inventory): A DUI offender screening instrument created for and used by the State of New York in its Stop DWI Programs. Included are 41 True/False questions and 8 multiple response questions, each worth 1 point each. The questions cover several factors of substance dependence: classic symptoms, family history, risk-taking behavior, psychological factors, interpersonal competence, health, and alcohol beliefs. It was considered a positive screen if the client scores a 9 or above.

Alcohol & Drug Abuse/Dependence by Demographics

	% Alcohol	% Alcohol	% Drug	% Drug
GENDER Male	Abuse 55.7	Dependence 17.8	Abuse 10.6	Dependence 2.9
Female				
	58.9	19.5	10.9	2.7
AGE <21	61.3	20.2	17.7	4.8
21-24	63.3	17.0	12.2	4.3
25-34	53.9	17.1	13.6	3.6
35-49	55.6	17.2	8.3	2.2
50 and Over	53.3	22.6	6.7	1.0
EDUCATION Less than high school	54.1	14.2	13.3	1.4
High school graduate	56.2	18.5	11.9	3.3
Some college	60.3	20.0	10.7	2.4
College graduate or higher	54.9	19.7	4.7	3.1
RACE/ETHNICITY White	57.7	17.8	10.0	2.8
Black	39.1	13.0	8.7	0.0
Hispanic	48.4	19.1	12.7	2.4
Other	56.3	18.8	18.8	4.2
EMPLOYMENT STATUS Employed Full-time	59.3	15.9	10.1	2.2
Employed part-time	53.9	18.5	11.5	6.2
Unemployed/other	50.2	23.9	12.1	3.0
INCOME Under \$10,000	49.4	19.8	16.7	4.9
\$10,000-24,999	50.0	18.9	10.9	2.9
\$25,000-34,999	60.4	19.8	11.6	2.9
\$35,000-49,999	61.7	16.5	9.1	1.7
\$50,000 +	60.6	16.4	7.6	2.3
OFFENSES 1 Lifetime Alcohol Offense on DMV Record	59.1	18.2	11.4	3.2
2 Lifetime Alcohol Offenses on DMV Record	56.6	15.1	11.2	2.0
3 or More Lifetime Alcohol Offenses on DMV Record	46.3	21.6	7.9	2.6

Ocean County IDRC Clients' Self-Reported Illicit Drug Use

	Lifetime	Past Year	Past 30 days
Marijuana	62.9	13.1	3.0
Cocaine	24.8	2.9	0.2
Heroin	4.5	1.0	0.0
Analgesic	42.6	23.9	10.6
Hallucinogen	12.9	0.6	0.0
Club Drugs	7.7	1.4	0.1
Tranquilizer	12.8	4.2	2.4
Sedative	18.5	9.6	4.6
Stimulant	9.3	1.2	0.4
Inhalant	5.3	0.7	0.6
Methamphetamine	8.3	0.4	0.0
Anabolic Steroids	3.0	1.3	0.6