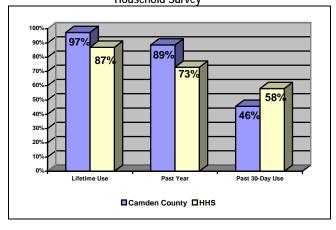
There were 1745 Camden County residents who went through the IDRC Education and Evaluation program in 2005. The following tables and graphs give demographic information about these clients. Clients' reported alcohol and other drug use characteristics are also described. Information was gathered from a mandatory self-administered questionnaire given during the IDRC classes and the counselors' screening/evaluation scoring forms.

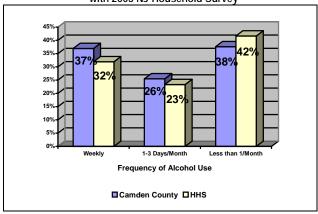
Camden County IDRC Client Demographics

Camden County IDRC Client De		
	N	%
Gender		
Male	1391	79.9
Female	351	20.2
Age		
<21 (16-20)	142	8.2
21-24	250	14.4
25-34	507	29.1
35-49	586	33.7
50 and Over	256	14.7
Race/Ethnicity		
White (non-Hispanic)	1277	74.9
Black (non-Hispanic)	217	12.7
Hispanic	138	8.1
Other	73	4.3
Education		
Less than High School	244	14.8
High School Graduate	731	44.3
Some College	384	23.3
College Graduate or Higher	292	17.7
Marital Status		
Single	919	54.2
Married	382	22.5
Divorced/Separated/Other	396	23.3
Household Income		
Under \$24,999	575	34.1
\$25,000-34,999	233	13.8
\$35,000-49,999	319	18.9
Over \$50,000	559	33.2
Employment Status		
Full-Time	1174	69.3
Part-Time	182	10.7
Unemployed/Other	339	20.0

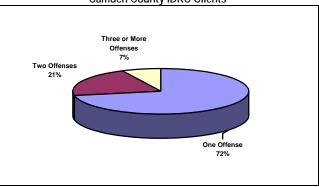
Alcohol Use by Camden County IDRC Clients Compared with 2003 NJ Household Survey



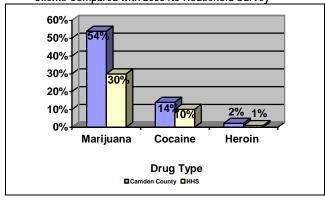
Frequency of Alcohol Use by Camden County Clients Compared with 2003 NJ Household Survey



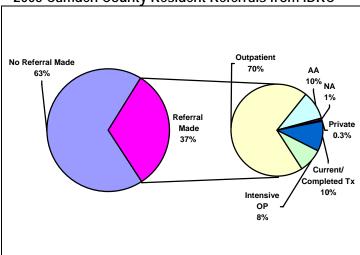
Number of Alcohol-Related Offenses on DMV Records of Camden County IDRC Clients



Lifetime Marijuana, Cocaine and Heroin Use by Camden County IDRC Clients Compared with 2003 NJ Household Survey



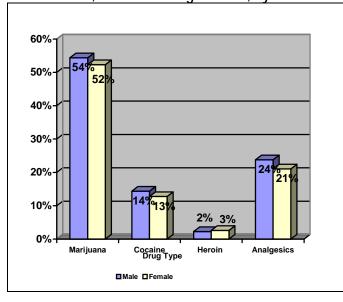
2005 Camden County Resident Referrals from IDRC



Clients' Treatment/Self-Help History by Screening Score and Referral Status

Treatment/Self-Help History	N	% Clients with Treatment History who Scored 9 or more*	% Clients with Treatment History who had Referral Made
AA in Lifetime	357	61.1	73.7
Currently in AA	137	62.8	80.3
NA Lifetime	159	69.2	70.4
Currently in NA	43	76.7	83.7
Treatment in Lifetime	249	61.5	76.7
Currently in Treatment	75	58.7	70.7

Camden County IDRC Clients' Lifetime Marijuana, Cocaine, Heroin & Analgesic Use, by Gender



^{*} RIASI Screening Score (Research Institute on Addictions Self Inventory): A DUI offender screening instrument created for and used by the State of New York in its Stop DWI Programs. Included are 41 True/False questions and 8 multiple response questions, each worth 1 point each. The questions cover several factors of substance dependence: classic symptoms, family history, risk-taking behavior, psychological factors, interpersonal competence, health, and alcohol beliefs. It was considered a positive screen if the client scores a 9 or above.

Alcohol & Drug Abuse/Dependence by Demographics

Alconol & Drug	Icohol & Drug Abuse/Dependence by Demographics			
	% Alcohol Abuse	% Alcohol Dependence	% Drug Abuse	% Drug Dependence
GENDER Male	78.4	12.6	8.2	2.1
Female	74.6	14.5	6.6	1.7
AGE <21	77.5	19.0	16.9	5.6
21-24	84.0	10.8	8.4	2.0
25-34	79.7	11.1	7.1	2.6
35-49	73.4	15.0	7.2	1.2
50 and Over	77.7	10.6	5.5	0.8
EDUCATION Less than high school	72.5	13.9	12.7	3.7
High school graduate	77.0	13.4	8.3	1.8
Some college	79.2	12.5	6.8	2.3
College graduate or higher	81.5	13.0	3.4	1.4
RACE/ETHNICITY White	77.8	12.6	7.2	2.1
Black	80.7	13.4	11.5	0.9
Hispanic	74.6	14.5	5.8	2.2
Other	68.5	19.2	11.0	4.1
EMPLOYMENT STATUS Employed Full-time	78.1	12.3	6.6	1.3
Employed part-time	77.5	13.2	10.4	2.2
Unemployed/other	76.1	15.9	10.0	4.4
INCOME Under \$10,000	73.6	15.2	14.6	4.5
\$10,000-24,999	72.3	16.9	8.6	3.3
\$25,000-34,999	75.1	14.6	9.4	1.7
\$35,000-49,999	81.2	11.9	6.0	0.6
\$50,000 +	82.1	9.8	4.3	1.4
OFFENSES 1 Lifetime Alcohol Offense on DMV Record	84.3	12.6	8.3	1.9
2 Lifetime Alcohol Offenses on DMV Record	61.3	12.4	5.5	2.5
3 or More Lifetime Alcohol Offenses on DMV Record	59.1	18.9	10.2	1.6

Camden County IDRC Clients' Self-Reported Illicit Drug Use

	Lifetime	Past Year	Past 30 days
Marijuana	53.9	11.1	1.9
Cocaine	14.1	2.0	0.2
Heroin	2.3	0.5	0.1
Analgesic	23.2	11.1	4.7
Hallucinogen	6.8	1.0	0.1
Club Drugs	4.9	1.1	0.0
Tranquilizer	5.0	2.4	0.8
Sedative	11.5	5.9	2.8
Stimulant	4.7	0.9	0.4
Inhalant	2.9	0.5	0.1
Methamphetamine	5.4	0.7	0.1
Anabolic Steroids	1.5	1.1	0.5