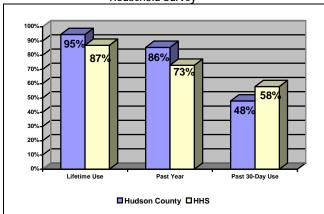
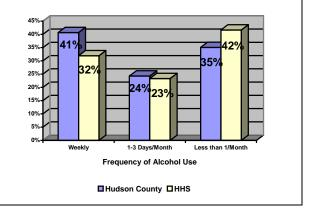
There were 703 Hudson County residents who went through the IDRC Education and Evaluation program in 2005. The following tables and graphs give demographic information about these clients. Clients' reported alcohol and other drug use characteristics are also described. Information was gathered from a mandatory self-administered questionnaire given during the IDRC classes and the counselors' screening/evaluation scoring forms.

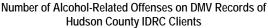
	N	%			
Gender		-			
Male	620	88.2			
Female	83	11.8			
Age					
<21 (16-20)	23	3.3			
21-24	95	13.6			
25-34	229	32.7			
35-49	269	38.4			
50 and Over	85	12.1			
Race/Ethnicity					
White (non-Hispanic)	284	41.2			
Black (non-Hispanic)	41	5.9			
Hispanic	325	47.1			
Other	40	5.8			
Education					
Less than High School	145	21.8			
High School Graduate	229	34.4			
Some College	157	23.6			
College Graduate or Higher	135	20.3			
Marital Status	Marital Status				
Single	316	46.3			
Married	208	30.5			
Divorced/Separated/Other	158	23.2			
Household Income					
Under \$24,999	244	36.6			
\$25,000-34,999	101	15.1			
\$35,000-49,999	124	18.6			
Over \$50,000	198	29.7			
Employment Status					
Full-Time	486	71.0			
Part-Time	64	9.3			
Unemployed/Other	135	19.7			

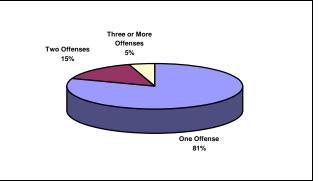
Alcohol Use by Hudson County IDRC Clients Compared with 2003 NJ Household Survey



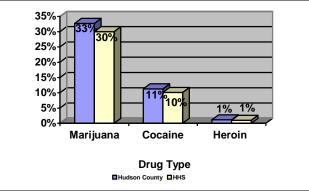
Frequency of Alcohol Use by Hudson County Clients Compared with 2003 NJ Household Survey



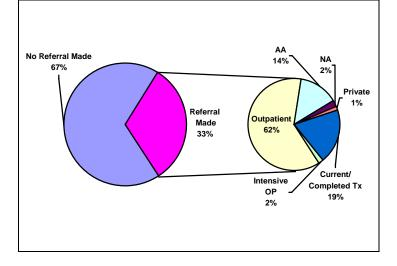




Lifetime Marijuana, Cocaine and Heroin Use by Hudson County IDRC Clients Compared with 2003 NJ Household Survey



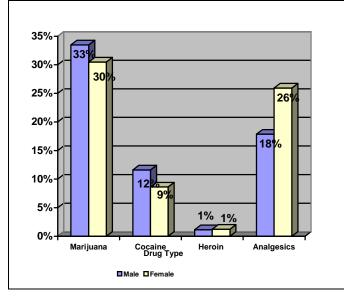
2005 Hudson County Resident Referrals from IDRC



Clients' Treatment/Self-Help History by Screening Score and Referral Status

Treatment/Self-Help History	N	% Clients with Treatment History who Scored 9 or more*	% Clients with Treatment History who had Referral Made
AA in Lifetime	108	67.6	70.4
Currently in AA	43	81.4	86.1
NA Lifetime	30	70.0	73.3
Currently in NA	12	91.7	83.3
Treatment in Lifetime	69	71.0	76.8
Currently in Treatment	29	73.3	69.0

Hudson County IDRC Clients' Lifetime Marijuana, Cocaine, Heroin & Analgesic Use, by Gender



* RIASI Screening Score (Research Institute on Addictions Self Inventory): A DUI offender screening instrument created for and used by the State of New York in its Stop DWI Programs. Included are 41 True/False questions and 8 multiple response questions, each worth 1 point each. The questions cover several factors of substance dependence: classic symptoms, family history, risk-taking behavior, psychological factors, interpersonal competence, health, and alcohol beliefs. It was considered a positive screen if the client scores a 9 or above.

Alcohol & Drug Abuse/Dependence by Demographics

Alcohol & Drug Abuse/Dependence by Demographics				
	% Alcohol Abuse	% Alcohol Dependence	% Drug Abuse	% Drug Dependence
GENDER Male	55.5	20.0	8.4	1.8
Female	65.1	14.5	6.0	1.2
AGE <21	69.6	17.4	17.4	4.4
21-24	63.2	16.8	13.7	1.1
25-34	60.7	18.3	5.2	2.6
35-49	50.2	21.9	8.2	1.5
50 and Over	55.3	17.7	7.1	0.0
EDUCATION Less than high school	51.0	20.0	9.0	2.1
High school graduate	58.1	20.5	9.2	1.3
Some college	59.2	15.3	10.8	2.6
College graduate or higher	60.0	22.2	2.2	0.7
RACE/ETHNICITY White	59.5	18.7	7.0	1.4
Black	56.1	12.2	22.0	2.4
Hispanic	55.4	20.6	7.4	1.9
Other	55.0	25.0	7.5	2.5
EMPLOYMENT STATUS Employed Full-time	60.3	17.1	6.4	1.0
Employed part-time	60.9	23.4	9.4	1.6
Unemployed/other	43.7	26.7	13.3	4.4
INCOME Under \$10,000	50.7	19.5	11.7	3.9
\$10,000-24,999	51.5	23.4	8.4	3.0
\$25,000-34,999	59.4	15.8	9.9	0.0
\$35,000-49,999	57.3	20.2	4.0	0.0
\$50,000 +	63.1	18.2	8.1	2.0
OFFENSES 1 Lifetime Alcohol Offense on DMV Record	59.2	18.7	7.8	1.6
2 Lifetime Alcohol Offenses on DMV Record	48.0	20.6	6.9	2.0
3 or More Lifetime Alcohol Offenses on DMV Record	45.5	24.2	12.1	3.0

Hudson County IDRC Clients' Self-Reported Illicit Drug Use

	Lifetime	Past Year	Past 30 days
Marijuana	32.7	7.8	1.9
Cocaine	11.3	2.0	0.2
Heroin	1.2	0.1	0.0
Analgesic	18.8	10.7	4.0
Hallucinogen	4.2	0.2	0.0
Club Drugs	4.5	0.7	0.3
Tranquilizer	3.9	2.3	0.9
Sedative	8.5	4.2	1.0
Stimulant	3.2	0.7	0.4
Inhalant	2.2	0.1	0.0
Methamphetamine	1.6	0.4	0.0
Anabolic Steroids	1.0	0.3	0.0