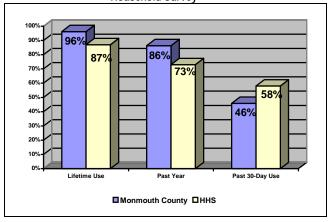
There were 1695 Monmouth County residents who went through the IDRC Education and Evaluation program in 2005. The following tables and graphs give demographic information about these clients. Clients' reported alcohol and other drug use characteristics are also described. Information was gathered from a mandatory self-administered questionnaire given during the IDRC classes and the counselors' screening/evaluation scoring forms.

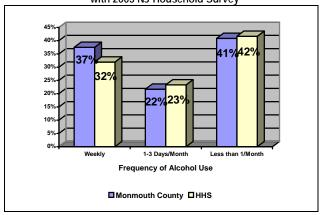
Monmouth County IDRC Client Demographics

Monmouth County IDRC Client Demographics			
	N	%	
Gender			
Male	1304	77.1	
Female	387	22.9	
Age			
<21 (16-20)	137	8.1	
21-24	265	15.7	
25-34	413	24.5	
35-49	578	34.3	
50 and Over	293	17.4	
Race/Ethnicity			
White (non-Hispanic)	1344	82.1	
Black (non-Hispanic)	92	5.6	
Hispanic	151	9.2	
Other	51	3.1	
Education			
Less than High School	172	10.8	
High School Graduate	643	40.3	
Some College	402	25.2	
College Graduate or Higher	380	23.8	
Marital Status			
Single	850	52.6	
Married	395	24.4	
Divorced/Separated/Other	372	23.0	
Household Income			
Under \$24,999	516	32.2	
\$25,000-34,999	186	11.6	
\$35,000-49,999	264	16.5	
Over \$50,000	638	39.8	
Employment Status			
Full-Time	1079	66.2	
Part-Time	173	10.6	
Unemployed/Other	379	23.2	

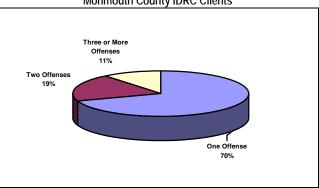
Alcohol Use by Monmouth County IDRC Clients Compared with 2003 NJ Household Survey



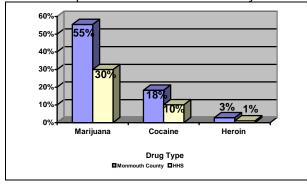
Frequency of Alcohol Use by Monmouth County Clients Compared with 2003 NJ Household Survey



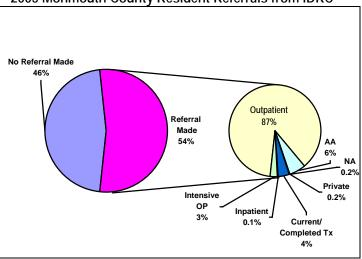
Number of Alcohol-Related Offenses on DMV Records of Monmouth County IDRC Clients



Lifetime Marijuana, Cocaine and Heroin Use by Monmouth County IDRC
Clients Compared with 2003 NJ Household Survey



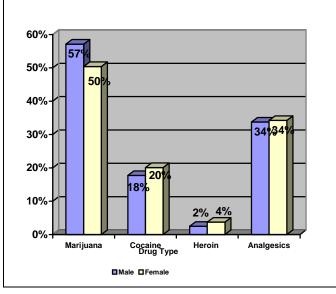
2005 Monmouth County Resident Referrals from IDRC



Clients' Treatment/Self-Help History by Screening Score and Referral Status

Treatment/Self-Help History	N	% Clients with Treatment History who Scored 9 or more*	% Clients with Treatment History who had Referral Made
AA in Lifetime	523	68.1	77.8
Currently in AA	261	77.0	78.2
NA Lifetime	201	82.6	75.6
Currently in NA	72	83.3	70.8
Treatment in Lifetime	354	76.0	78.5
Currently in Treatment	156	69.9	76.9

## Monmouth County IDRC Clients' Lifetime Marijuana, Cocaine, Heroin & Analgesic Use, by Gender



<sup>\*</sup> RIASI Screening Score (Research Institute on Addictions Self Inventory): A DUI offender screening instrument created for and used by the State of New York in its Stop DWI Programs. Included are 41 True/False questions and 8 multiple response questions, each worth 1 point each. The questions cover several factors of substance dependence: classic symptoms, family history, risk-taking behavior, psychological factors, interpersonal competence, health, and alcohol beliefs. It was considered a positive screen if the client scores a 9 or above.

Alcohol & Drug Abuse/Dependence by Demographics

Alcohol & Drug	Alcohol & Drug Abuse/Dependence by Demographics				
	% Alcohol Abuse	% Alcohol Dependence	% Drug Abuse	% Drug Dependence	
GENDER Male	62.9	15.1	10.7	3.1	
Female	62.8	20.2	9.8	3.9	
AGE <21	75.2	15.3	19.0	5.8	
21-24	68.7	18.1	12.1	4.2	
25-34	60.3	15.0	10.4	3.9	
35-49	59.7	15.7	9.3	2.8	
50 and Over	61.4	18.1	7.5	1.7	
EDUCATION Less than high school	47.1	16.9	14.0	5.2	
High school graduate	65.2	14.9	10.9	3.3	
Some college	64.2	18.9	11.9	3.7	
College graduate or higher	72.4	17.1	7.6	1.8	
RACE/ETHNICITY White	66.3	16.2	10.9	3.4	
Black	56.5	20.7	15.2	6.5	
Hispanic	55.6	15.9	9.3	2.7	
Other	64.7	15.7	3.9	0.0	
EMPLOYMENT STATUS Employed Full-time	65.8	15.6	10.5	2.4	
Employed part-time	72.8	13.9	7.5	2.9	
Unemployed/other	58.6	19.8	12.9	6.3	
INCOME Under \$10,000	56.0	20.2	13.0	5.7	
\$10,000-24,999	62.5	15.5	13.3	4.6	
\$25,000-34,999	66.7	17.2	12.4	2.2	
\$35,000-49,999	59.9	17.1	9.5	3.4	
\$50,000 +	70.5	15.7	8.6	2.2	
OFFENSES 1 Lifetime Alcohol Offense on DMV Record	68.2	14.7	11.2	3.6	
2 Lifetime Alcohol Offenses on DMV Record	52.9	19.2	9.1	3.0	
3 or More Lifetime Alcohol Offenses on DMV Record	47.0	21.3	8.7	2.2	

Monmouth County IDRC Clients' Self-Reported Illicit Drug Use

	Lifetime	Past Year	Past 30 days
Marijuana	55.5	13.6	3.0
Cocaine	18.3	2.8	0.3
Heroin	2.8	0.6	0.0
Analgesic	33.8	16.0	6.7
Hallucinogen	9.0	0.4	0.1
Club Drugs	6.6	0.8	0.1
Tranquilizer	8.7	2.9	1.1
Sedative	15.0	8.1	3.9
Stimulant	5.7	0.7	0.3
Inhalant	3.3	0.4	0.4
Methamphetamine	4.3	0.2	0.1
Anabolic Steroids	1.2	0.4	0.3