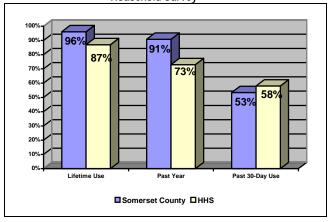
There were 784 Somerset County residents who went through the IDRC Education and Evaluation program in 2005. The following tables and graphs give demographic information about these clients. Clients' reported alcohol and other drug use characteristics are also described. Information was gathered from a mandatory self-administered questionnaire given during the IDRC classes and the counselors' screening/evaluation scoring forms.

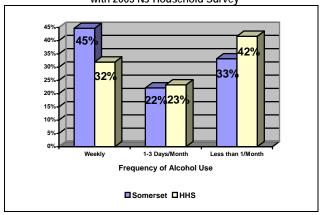
Somerset County IDRC Client Demographics

Somerset County IDAC Cheft I	N	%
Gender		70
Male	613	78.4
Female	169	21.6
Age	,	2
<21 (16-20)	76	9.7
21-24	114	14.6
25-34	210	26.9
35-49	264	33.8
50 and Over	118	15.1
Race/Ethnicity		
White (non-Hispanic)	544	71.3
Black (non-Hispanic)	54	7.1
Hispanic	136	17.8
Other	29	3.8
Education		
Less than High School	79	10.5
High School Graduate	269	35.7
Some College	188	24.9
College Graduate or Higher	218	28.9
Marital Status		
Single	372	49.0
Married	189	24.9
Divorced/Separated/Other	199	26.2
Household Income		
Under \$24,999	216	29.2
\$25,000-34,999	82	11.1
\$35,000-49,999	131	17.7
Over \$50,000	311	42.0
Employment Status		
Full-Time	548	72.3
Part-Time	75	9.9
Unemployed/Other	135	17.8

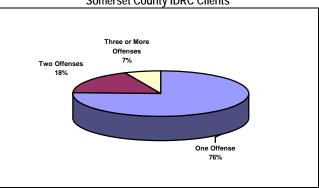
Alcohol Use by Somerset County IDRC Clients Compared with 2003 NJ Household Survey



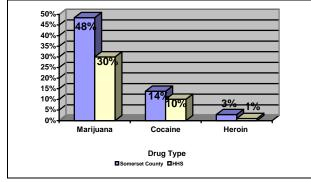
Frequency of Alcohol Use by Somerset County Clients Compared with 2003 NJ Household Survey



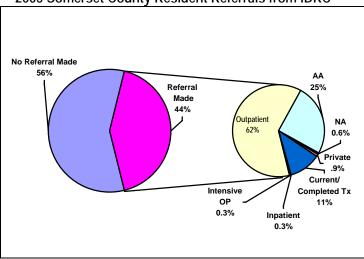
Number of Alcohol-Related Offenses on DMV Records of Somerset County IDRC Clients



Lifetime Marijuana, Cocaine and Heroin Use by Somerset County IDRC Clients Compared with 2003 NJ Household Survey



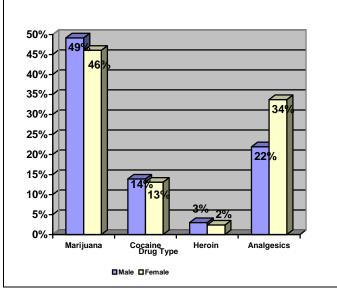
2005 Somerset County Resident Referrals from IDRC



Clients' Treatment/Self-Help History by Screening Score and Referral Status

Treatment/Self-Help History	N	% Clients with Treatment History who Scored 9 or more*	% Clients with Treatment History who had Referral Made
AA in Lifetime	174	64.4	75.3
Currently in AA	79	70.9	78.5
NA Lifetime	64	76.6	82.8
Currently in NA	27	74.1	81.5
Treatment in Lifetime	125	68.8	84.8
Currently in Treatment	57	79.0	79.0

Somerset County IDRC Clients' Lifetime Marijuana, Cocaine, Heroin & Analgesic Use, by Gender



<sup>\*</sup> RIASI Screening Score (Research Institute on Addictions Self Inventory): A DUI offender screening instrument created for and used by the State of New York in its Stop DWI Programs. Included are 41 True/False questions and 8 multiple response questions, each worth 1 point each. The questions cover several factors of substance dependence: classic symptoms, family history, risk-taking behavior, psychological factors, interpersonal competence, health, and alcohol beliefs. It was considered a positive screen if the client scores a 9 or above.

Alcohol & Drug Abuse/Dependence by Demographics

	% Alcohol Abuse	% Alcohol Dependence	% Drug Abuse	% Drug Dependence
GENDER Male	67.2	16.3	10.9	3.1
Female	69.2	15.4	5.9	2.4
AGE <21	71.1	17.1	23.7	7.9
21-24	64.0	21.9	15.8	6.1
25-34	67.6	14.3	9.1	2.9
35-49	68.1	15.2	7.2	0.8
50 and Over	67.8	15.3	2.5	1.7
EDUCATION Less than high school	55.7	17.7	7.6	6.3
High school graduate	65.4	17.8	10.8	2.6
Some college	68.6	16.5	14.9	3.7
College graduate or higher	77.1	11.5	3.7	1.4
RACE/ETHNICITY White	71.7	16.4	8.6	2.4
Black	63.0	16.7	5.6	9.3
Hispanic	55.9	16.2	15.4	2.2
Other	72.4	13.8	17.2	6.9
EMPLOYMENT STATUS Employed Full-time	71.0	13.3	9.9	2.6
Employed part-time	65.3	25.3	10.7	1.3
Unemployed/other	57.0	21.5	10.4	5.9
INCOME Under \$10,000	54.9	24.4	17.1	2.4
\$10,000-24,999	57.5	15.7	16.4	3.7
\$25,000-34,999	72.0	15.9	12.2	2.4
\$35,000-49,999	68.7	13.0	6.1	2.3
\$50,000 +	75.2	15.1	6.1	2.6
OFFENSES 1 Lifetime Alcohol Offense on DMV Record	69.6	14.8	10.4	3.4
2 Lifetime Alcohol Offenses on DMV Record	65.5	19.4	7.9	2.2
3 or More Lifetime Alcohol Offenses on DMV Record	48.1	23.1	9.6	0.0

Somerset County IDRC Clients' Self-Reported Illicit Drug Use

	Lifetime	Past Year	Past 30 days
Marijuana	48.5	12.4	2.8
Cocaine	13.8	2.9	0.1
Heroin	2.9	0.5	0.1
Analgesic	24.4	11.8	4.3
Hallucinogen	6.0	2.5	0.8
Club Drugs	6.1	1.6	0.3
Tranquilizer	5.0	2.4	0.7
Sedative	9.7	6.2	2.8
Stimulant	3.5	1.0	0.1
Inhalant	2.6	0.9	0.1
Methamphetamine	3.2	0.9	0.4
Anabolic Steroids	1.4	0.9	0.4