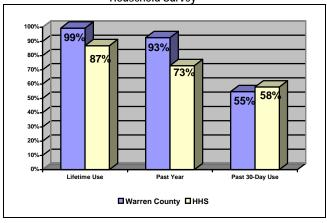
There were 465 Warren County residents who went through the IDRC Education and Evaluation program in 2005. The following tables and graphs give demographic information about these clients. Clients' reported alcohol and other drug use characteristics are also described. Information was gathered from a mandatory self-administered questionnaire given during the IDRC classes and the counselors' screening/evaluation scoring forms.

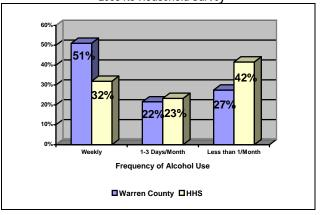
Warren County IDRC Client Demographics

	warren County iDRC Client Demographics			
	N	%		
Gender				
Male	369	79.4		
Female	96	20.7		
Age				
<21 (16-20)	54	11.6		
21-24	70	15.1		
25-34	114	24.6		
35-49	169	36.4		
50 and Over	57	12.3		
Race/Ethnicity				
White (non-Hispanic)	400	86.8		
Black (non-Hispanic)	14	3.0		
Hispanic	31	6.7		
Other	16	3.5		
Education				
Less than High School	67	14.9		
High School Graduate	199	44.1		
Some College	110	24.4		
College Graduate or Higher	75	16.6		
Marital Status				
Single	205	44.6		
Married	139	30.2		
Divorced/Separated/Other	116	25.2		
Household Income				
Under \$24,999	125	27.9		
\$25,000-34,999	49	10.9		
\$35,000-49,999	80	17.9		
Over \$50,000	194	43.3		
Employment Status				
Full-Time	331	72.0		
Part-Time	40	8.7		
Unemployed/Other	89	19.4		

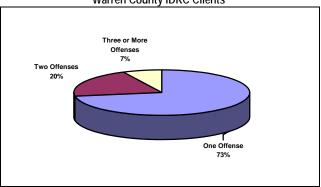
Alcohol Use by Warren County IDRC Clients Compared with 2003 NJ Household Survey



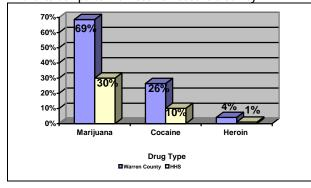
Frequency of Alcohol Use by Warren County Clients Compared with 2003 NJ Household Survey



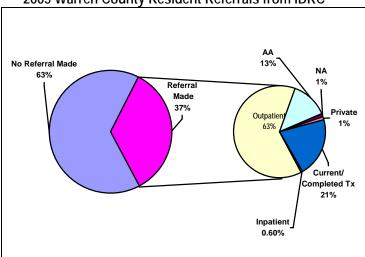
Number of Alcohol-Related Offenses on DMV Records of Warren County IDRC Clients



Lifetime Marijuana, Cocaine and Heroin Use by Warren County IDRC Clients Compared with 2003 NJ Household Survey



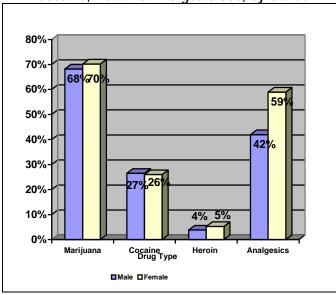
2005 Warren County Resident Referrals from IDRC



Clients' Treatment/Self-Help History by Screening Score and Referral Status

Treatment/Self-Help History	N	% Clients with Treatment History who Scored 9 or more*	% Clients with Treatment History who had Referral Made
AA in Lifetime	139	80.6	71.2
Currently in AA	64	81.3	87.5
NA Lifetime	46	91.3	76.1
Currently in NA	14	85.7	92.9
Treatment in Lifetime	107	80.4	77.6
Currently in Treatment	35	71.4	74.3

Warren County IDRC Clients' Lifetime Marijuana, Cocaine, Heroin & Analgesic Use, by Gender



^{*} RIASI Screening Score (Research Institute on Addictions Self Inventory): A DUI offender screening instrument created for and used by the State of New York in its Stop DWI Programs. Included are 41 True/False questions and 8 multiple response questions, each worth 1 point each. The questions cover several factors of substance dependence: classic symptoms, family history, risk-taking behavior, psychological factors, interpersonal competence, health, and alcohol beliefs. It was considered a positive screen if the client scores a 9 or above.

Alcohol & Drug Abuse/Dependence by Demographics

	% Alcohol	% Alcohol	% Drug	% Drug
GENDER Male	Abuse 64.2	Dependence 21.4	Abuse 13.8	Dependence 2.4
Female	63.5	22.9	10.4	4.2
AGE <21	79.6	14.8	18.5	7.4
21-24	62.9	25.7	17.1	2.9
25-34	71.1	12.3	13.2	2.6
35-49	57.4	26.0	10.7	2.4
50 and Over	56.1	29.8	10.5	0.0
EDUCATION Less than high school	55.2	29.9	16.4	9.0
High school graduate	69.9	15.1	13.6	2.0
Some college	60.0	28.2	11.8	0.0
College graduate or higher	68.0	18.7	9.3	4.0
RACE/ETHNICITY White	65.5	21.5	14.0	2.3
Black	50.0	35.7	0.0	14.3
Hispanic	58.1	22.6	6.5	6.5
Other	56.3	18.8	6.3	0.0
EMPLOYMENT STATUS Employed Full-time	67.7	18.4	13.6	2.1
Employed part-time	55.0	27.5	10.0	2.5
Unemployed/other	56.2	31.5	12.4	5.6
INCOME Under \$10,000	55.8	25.6	16.3	7.0
\$10,000-24,999	63.4	26.8	11.0	4.9
\$25,000-34,999	57.1	24.5	12.2	0.0
\$35,000-49,999	67.5	22.5	7.5	2.5
\$50,000 +	67.0	19.1	15.5	2.1
OFFENSES 1 Lifetime Alcohol Offense on DMV Record	68.3	18.7	13.7	3.6
2 Lifetime Alcohol Offenses on DMV Record	60.2	24.7	15.1	0.0
3 or More Lifetime Alcohol Offenses on DMV Record	32.4	44.1	2.9	2.9

Warren County IDRC Clients' Self-Reported Illicit Drug Use

	Lifetime	Past Year	Past 30 days
Marijuana	68.6	16.0	2.3
Cocaine	26.4	3.8	0.2
Heroin	4.1	0.9	0.0
Analgesic	45.5	20.5	7.6
Hallucinogen	14.1	0.9	0.0
Club Drugs	10.0	0.7	0.0
Tranquilizer	10.2	3.0	1.7
Sedative	19.2	9.5	4.0
Stimulant	10.4	2.8	1.3
Inhalant	5.4	1.3	0.2
Methamphetamine	9.6	0.9	0.0
Anabolic Steroids	2.0	0.4	0.2