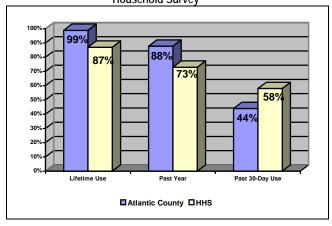
There were 737 Atlantic County residents who went through the IDRC Education and Evaluation program in 2006. The following tables and graphs give demographic information about these clients. Clients' reported alcohol and other drug use characteristics are also described. Information was gathered from a mandatory self-administered questionnaire given during the IDRC classes and the counselors' screening/evaluation scoring forms.

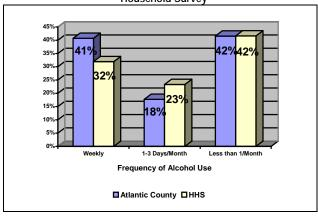
Atlantic County IDRC Client Demographics

Atlantic County IDRC Client	Demogra	
	N	%
Gender		
Male	552	75.2
Female	182	24.8
Age		
<21 (16-20)	54	7.3
21-24	109	14.8
25-34	171	23.2
35-49	274	37.2
50 and Over	129	17.5
Race/Ethnicity		
White (non-Hispanic)	508	69.7
Black (non-Hispanic)	69	9.5
Hispanic	118	16.2
Other	34	4.7
Education		
Less than High School	123	17.0
High School Graduate	337	46.6
Some College	160	22.1
College Graduate or Higher	104	14.4
Marital Status		
Single	340	47.0
Married	185	25.6
Divorced/Separated/Other	198	27.4
Household Income		
Under \$25,000	295	40.9
\$25,000-34,999	103	14.3
\$35,000-49,999	111	15.4
Over \$50,000	213	29.5
Employment Status		
Full-Time	471	65.0
Part-Time	80	11.0
Unemployed/Other	174	24.0

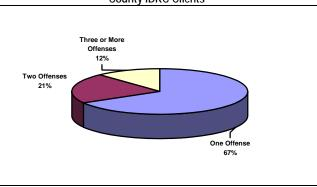
Alcohol Use by Atlantic County IDRC Clients Compared with 2003 NJ Household Survey



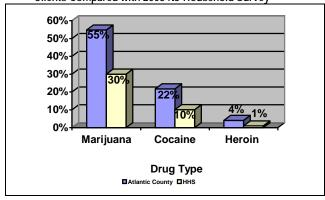
Frequency of Alcohol Use by IDP Clients Compared with 2003 NJ Household Survey



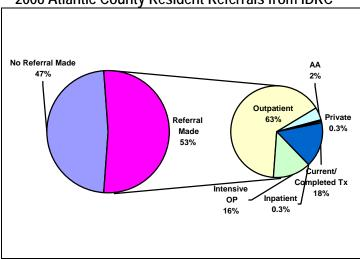
Number of Alcohol-Related Offenses on DMV Records of Atlantic County IDRC Clients



Lifetime Marijuana, Cocaine and Heroin Use by Atlantic County IDRC Clients Compared with 2003 NJ Household Survey



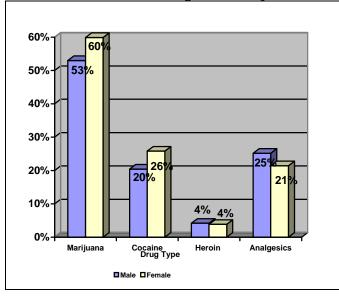
2006 Atlantic County Resident Referrals from IDRC



Clients' Treatment/Self-Help History by Screening Score and Referral Status

Treatment/Self-Help History	N	% Clients with Treatment History who Scored 9 or more*	% Clients with Treatment History who had Referral Made
AA in Lifetime	203	68.5	84.2
Currently in AA	95	75.8	92.6
NA Lifetime	91	80.2	76.9
Currently in NA	37	81.1	91.9
Treatment in Lifetime	155	71.0	91.0
Currently in Treatment	61	67.2	83.6

Atlantic County IDRC Clients' Lifetime Marijuana, Cocaine, Heroin & Analgesic Use, by Gender



^{*} RIASI Screening Score (Research Institute on Addictions Self Inventory): A DUI offender screening instrument created for and used by the State of New York in its Stop DWI Programs. Included are 41 True/False questions and 8 multiple response questions, each worth 1 point each. The questions cover several factors of substance dependence: classic symptoms, family history, risk-taking behavior, psychological factors, interpersonal competence, health, and alcohol beliefs. It was considered a positive screen if the client scores a 9 or above.

Alcohol & Drug Abuse/Dependence by Demographics

Alcohol & Drug Abuse/Dependence by Demographics				
	% Alcohol Abuse	% Alcohol Dependence	% Drug Abuse	% Drug Dependence
GENDER Male	61.1	20.5	10.5	3.4
Female	58.2	22.5	7.7	5.5
AGE <21	70.4	20.4	24.1	9.3
21-24	66.1	21.1	7.3	5.5
25-34	64.9	19.3	15.2	1.8
35-49	53.3	21.2	4.7	3.7
50 and Over	58.9	22.5	9.3	3.9
EDUCATION Less than high school	56.1	22.8	13.0	1.6
High school graduate	57.0	21.4	9.5	5.0
Some college	66.9	18.8	10.0	4.4
College graduate or higher	65.4	21.2	4.8	2.9
RACE/ETHNICITY White	59.8	22.4	9.3	4.3
Black	50.7	29.0	8.7	4.4
Hispanic	67.0	11.0	12.7	3.4
Other	64.7	20.6	11.8	0.0
EMPLOYMENT STATUS Employed Full-time	62.0	18.3	10.2	2.8
Employed part-time	60.0	27.5	8.8	6.3
Unemployed/other	55.2	25.9	8.6	6.3
INCOME Under \$10,000	57.3	23.2	11.0	8.5
\$10,000-24,999	54.9	22.5	14.6	2.8
\$25,000-34,999	66.0	19.4	10.7	0.0
\$35,000-49,999	64.0	18.0	6.3	3.6
\$50,000 +	61.5	21.1	6.1	5.2
OFFENSES 1 Lifetime Alcohol Offense on DMV Record	67.9	19.3	10.7	4.3
2 Lifetime Alcohol Offenses on DMV Record	48.4	22.6	7.1	3.2
3 or More Lifetime Alcohol Offenses on DMV Record	38.6	26.1	10.2	2.3

Atlantic County IDRC Clients' Self-Reported Illicit Drug Use

	Lifetime	Past Year	Past 30 days
Marijuana	54.8	12.6	2.9
Cocaine	21.7	3.4	0.4
Heroin	4.1	1.2	0.3
Analgesic	24.2	13.0	5.9
Hallucinogen	8.2	0.7	0.3
Club Drugs	5.3	1.2	0.1
Tranquilizer	7.5	2.4	0.7
Sedative	11.8	4.5	1.4
Stimulant	5.5	0.4	0.1
Inhalant	3.4	0.9	0.3
Methamphetamine	6.3	0.6	0.2
Anabolic Steroids	1.9	0.7	0.3