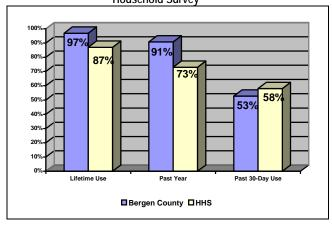
There were 1793 Bergen County residents who went through the IDRC Education and Evaluation program in 2006. The following tables and graphs give demographic information about these clients. Clients' reported alcohol and other drug use characteristics are also described. Information was gathered from a mandatory self-administered questionnaire given during the IDRC classes and the counselors' screening/evaluation scoring forms.

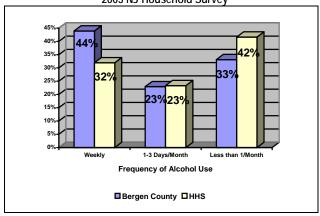
Bergen County IDRC Client Demographics

Bergen County IDRC Client Demographics			
	N	%	
Gender			
Male	1433	79.9	
Female	360	20.1	
Age			
<21 (16-20)	170	9.5	
21-24	274	15.3	
25-34	446	24.9	
35-49	630	35.1	
50 and Over	273	15.2	
Race/Ethnicity			
White (non-Hispanic)	1157	66.2	
Black (non-Hispanic)	60	3.4	
Hispanic	309	17.7	
Other	223	12.8	
Education			
Less than High School	157	9.2	
High School Graduate	581	34.0	
Some College	443	25.9	
College Graduate or Higher	527	30.9	
Marital Status			
Single	879	50.2	
Married	491	28.1	
Divorced/Separated/Other	380	21.7	
Household Income			
Under \$25,000	443	25.7	
\$25,000-34,999	220	12.8	
\$35,000-49,999	291	16.9	
Over \$50,000	769	44.6	
Employment Status			
Full-Time	1194	67.8	
Part-Time	192	10.9	
Unemployed/Other	375	21.3	

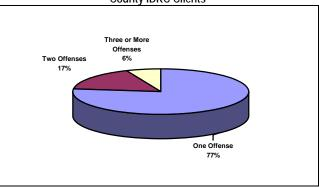
Alcohol Use by Bergen County IDRC Clients Compared with 2003 NJ Household Survey



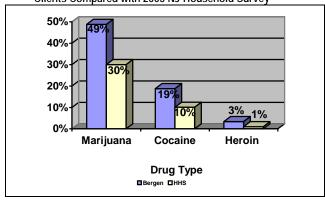
Frequency of Alcohol Use by Bergen County Clients Compared with 2003 NJ Household Survey



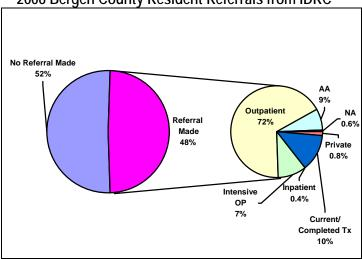
Number of Alcohol-Related Offenses on DMV Records of Bergen County IDRC Clients



Lifetime Marijuana, Cocaine and Heroin Use by Bergen County IDRC Clients Compared with 2003 NJ Household Survey



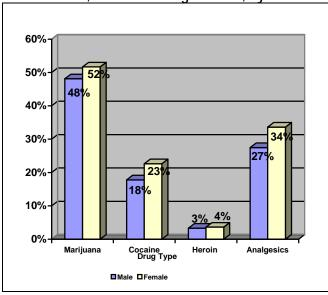
2006 Bergen County Resident Referrals from IDRC



Clients' Treatment/Self-Help History by Screening Score and Referral Status

Treatment/Self-Help History	N	% Clients with Treatment History who Scored 9 or more*	% Clients with Treatment History who had Referral Made
AA in Lifetime	373	72.4	89.8
Currently in AA	179	73.2	93.9
NA Lifetime	186	78.0	89.8
Currently in NA	57	79.0	93.0
Treatment in Lifetime	276	75.7	93.1
Currently in Treatment	98	69.4	84.7

Bergen County IDRC Clients' Lifetime Marijuana, Cocaine, Heroin & Analgesic Use, by Gender



^{*} RIASI Screening Score (Research Institute on Addictions Self Inventory): A DUI offender screening instrument created for and used by the State of New York in its Stop DWI Programs. Included are 41 True/False questions and 8 multiple response questions, each worth 1 point each. The questions cover several factors of substance dependence: classic symptoms, family history, risk-taking behavior, psychological factors, interpersonal competence, health, and alcohol beliefs. It was considered a positive screen if the client scores a 9 or above.

Alcohol & Drug Abuse/Dependence by Demographics

Alcohol & Drug Abuse/Dependence by Demographics				
	% Alcohol Abuse	% Alcohol Dependence	% Drug Abuse	% Drug Dependence
GENDER Male	65.7	18.4	10.5	3.8
Female	61.4	25.0	9.7	2.2
AGE <21	68.8	21.2	21.2	7.7
21-24	69.3	19.7	12.4	4.4
25-34	69.7	17.9	11.2	2.9
35-49	60.5	19.5	7.3	3.0
50 and Over	60.1	22.3	7.3	1.8
EDUCATION Less than high school	63.7	22.3	12.7	1.9
High school graduate	64.2	19.6	13.4	4.8
Some college	64.6	21.0	12.2	3.6
College graduate or higher	69.1	18.2	4.7	2.1
RACE/ETHNICITY White	65.6	20.3	12.3	4.1
Black	66.7	21.7	10.0	5.0
Hispanic	64.1	22.0	8.4	2.9
Other	69.1	13.5	3.1	0.9
EMPLOYMENT STATUS Employed Full-time	67.5	17.1	8.4	2.4
Employed part-time	68.2	23.4	16.7	3.1
Unemployed/other	57.9	27.2	13.6	7.2
INCOME Under \$10,000	61.0	20.7	13.4	8.5
\$10,000-24,999	62.7	19.4	14.0	3.6
\$25,000-34,999	66.4	20.0	9.1	0.9
\$35,000-49,999	65.0	20.3	11.3	3.8
\$50,000 +	67.4	19.4	7.9	2.6
OFFENSES 1 Lifetime Alcohol Offense on DMV Record	68.0	18.1	10.3	3.6
2 Lifetime Alcohol Offenses on DMV Record	59.6	24.9	12.5	2.4
3 or More Lifetime Alcohol Offenses on DMV Record	41.7	26.1	7.0	5.2

Bergen County IDRC Clients' Self-Reported Illicit Drug Use

	Lifetime	Past Year	Past 30 days
Marijuana	48.8	15.8	3.8
Cocaine	18.8	4.1	0.5
Heroin	3.4	0.7	0.1
Analgesic	28.7	17.7	7.4
Hallucinogen	9.0	0.9	0.2
Club Drugs	7.4	0.8	0.0
Tranquilizer	7.6	3.3	1.4
Sedative	11.9	7.2	3.3
Stimulant	5.6	1.3	0.4
Inhalant	2.7	0.6	0.1
Methamphetamine	3.2	0.3	0.0
Anabolic Steroids	1.7	0.5	0.1