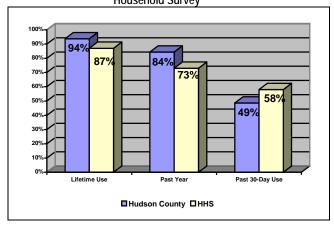
There were 757 Hudson County residents who went through the IDRC Education and Evaluation program in 2006. The following tables and graphs give demographic information about these clients. Clients' reported alcohol and other drug use characteristics are also described. Information was gathered from a mandatory self-administered questionnaire given during the IDRC classes and the counselors' screening/evaluation scoring forms.

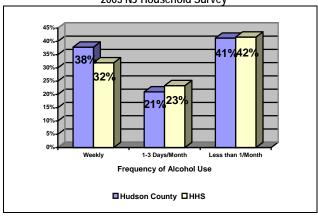
Hudson County IDRC Client Demographics

Hudson County IDRC Client Demographics			
	N	%	
Gender			
Male	652	86.1	
Female	105	13.9	
Age			
<21 (16-20)	26	3.4	
21-24	90	11.9	
25-34	255	33.7	
35-49	269	35.5	
50 and Over	117	15.5	
Race/Ethnicity			
White (non-Hispanic)	258	35.1	
Black (non-Hispanic)	54	7.4	
Hispanic	388	52.8	
Other	35	4.8	
Education			
Less than High School	164	22.9	
High School Graduate	242	33.8	
Some College	154	21.5	
College Graduate or Higher	156	21.8	
Marital Status			
Single	306	41.8	
Married	216	29.5	
Divorced/Separated/Other	210	28.7	
Household Income			
Under \$25,000	269	37.1	
\$25,000-34,999	115	15.9	
\$35,000-49,999	134	18.5	
Over \$50,000	207	28.6	
Employment Status			
Full-Time	535	72.5	
Part-Time	54	7.3	
Unemployed/Other	149	20.2	

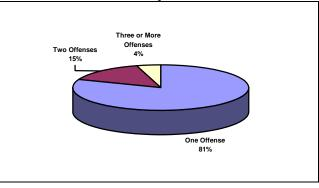
Alcohol Use by Hudson County IDRC Clients Compared with 2003 NJ Household Survey



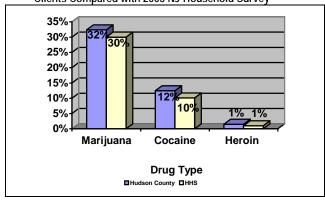
Frequency of Alcohol Use by Hudson County Clients Compared with 2003 NJ Household Survey



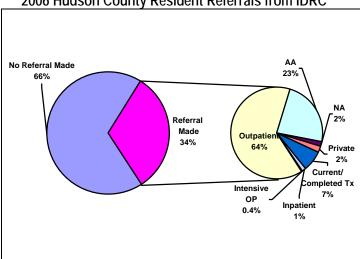
Number of Alcohol-Related Offenses on DMV Records of Hudson County IDRC Clients



Lifetime Marijuana, Cocaine and Heroin Use by Hudson County IDRC Clients Compared with 2003 NJ Household Survey



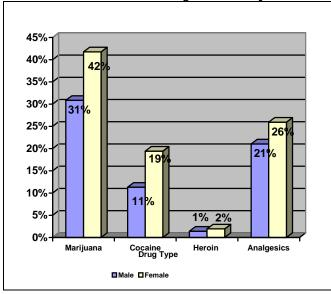
2006 Hudson County Resident Referrals from IDRC



Clients' Treatment/Self-Help History by Screening Score and Referral Status

Treatment/Self-Help History	N	% Clients with Treatment History who Scored 9 or more*	% Clients with Treatment History who had Referral Made
AA in Lifetime	123	74.8	87.0
Currently in AA	54	83.3	88.9
NA Lifetime	46	78.3	78.3
Currently in NA	10	90.0	60.0
Treatment in Lifetime	80	77.5	77.5
Currently in Treatment	20	90.0	85.0

Hudson County IDRC Clients' Lifetime Marijuana, Cocaine, Heroin & Analgesic Use, by Gender



^{*} RIASI Screening Score (Research Institute on Addictions Self Inventory): A DUI offender screening instrument created for and used by the State of New York in its Stop DWI Programs. Included are 41 True/False questions and 8 multiple response questions, each worth 1 point each. The questions cover several factors of substance dependence: classic symptoms, family history, risk-taking behavior, psychological factors, interpersonal competence, health, and alcohol beliefs. It was considered a positive screen if the client scores a 9 or above.

Alcohol & Drug Abuse/Dependence by Demographics

Alcohol & Drug				
	% Alcohol Abuse	% Alcohol Dependence	% Drug Abuse	% Drug Dependence
GENDER Male	55.1	18.9	7.8	1.7
Female	65.7	18.1	7.6	2.9
AGE <21	84.6	11.5	0.0	0.0
21-24	58.9	26.7	17.8	4.4
25-34	61.2	18.0	9.4	1.6
35-49	47.6	20.1	4.8	1.9
50 and Over	59.0	12.8	5.1	0.9
EDUCATION Less than high school	50.0	20.7	6.7	1.8
High school graduate	64.5	16.5	10.3	0.8
Some college	50.7	23.4	6.5	3.9
College graduate or higher	64.7	16.7	5.8	0.6
RACE/ETHNICITY White	55.4	22.5	6.2	1.9
Black	53.7	22.2	11.1	3.7
Hispanic	58.8	18.0	8.8	1.8
Other	68.6	2.9	8.6	0.0
EMPLOYMENT STATUS Employed Full-time	57.9	18.1	7.9	1.9
Employed part-time	48.2	25.9	3.7	0.0
Unemployed/other	59.7	20.1	10.1	2.7
INCOME Under \$10,000	50.0	21.4	9.5	4.8
\$10,000-24,999	52.4	21.6	9.7	1.6
\$25,000-34,999	60.0	20.0	8.7	2.6
\$35,000-49,999	59.0	13.4	9.0	1.5
\$50,000 +	62.3	19.8	4.8	1.0
OFFENSES 1 Lifetime Alcohol Offense on DMV Record	58.8	18.2	7.7	1.6
2 Lifetime Alcohol Offenses on DMV Record	46.0	22.5	8.1	3.6
3 or More Lifetime Alcohol Offenses on DMV Record	51.5	18.2	9.1	0.0

Hudson County IDRC Clients' Self-Reported Illicit Drug Use

			J
	Lifetime	Past Year	Past 30 days
Marijuana	32.4	7.3	2.5
Cocaine	12.5	2.2	0.3
Heroin	1.5	0.3	0.0
Analgesic	21.7	15.5	7.2
Hallucinogen	4.4	0.0	0.0
Club Drugs	5.7	0.7	0.2
Tranquilizer	4.6	2.4	1.2
Sedative	9.9	6.2	3.1
Stimulant	2.2	0.7	0.4
Inhalant	1.0	0.2	0.2
Methamphetamine	1.1	0.0	0.0
Anabolic Steroids	0.3	0.0	0.0