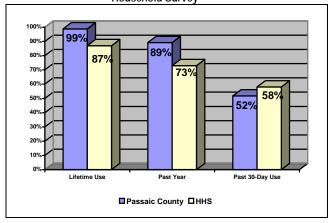
There were 997 Passaic County residents who went through the IDRC Education and Evaluation program in 2006. The following tables and graphs give demographic information about these clients. Clients' reported alcohol and other drug use characteristics are also described. Information was gathered from a mandatory self-administered questionnaire given during the IDRC classes and the counselors' screening/evaluation scoring forms.

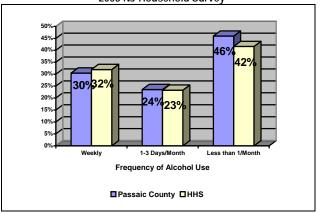
Passaic County IDRC Client Demographics

Passaic County iDRC Client Demographics			
	N	%	
Gender			
Male	787	78.9	
Female	210	21.1	
Age			
<21 (16-20)	80	8.0	
21-24	156	15.7	
25-34	281	28.2	
35-49	323	32.5	
50 and Over	155	15.6	
Race/Ethnicity			
White (non-Hispanic)	545	56.2	
Black (non-Hispanic)	60	6.2	
Hispanic	339	35.0	
Other	25	2.6	
Education			
Less than High School	160	17.0	
High School Graduate	362	38.6	
Some College	241	25.7	
College Graduate or Higher	176	18.7	
Marital Status			
Single	484	50.3	
Married	246	25.6	
Divorced/Separated/Other	232	24.1	
Household Income			
Under \$25,000	364	38.2	
\$25,000-34,999	124	13.0	
\$35,000-49,999	148	15.6	
Over \$50,000	316	33.2	
Employment Status			
Full-Time	645	66.6	
Part-Time	105	10.9	
Unemployed/Other	218	22.5	

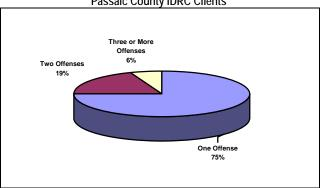
Alcohol Use by Passaic County IDRC Clients Compared with 2003 NJ Household Survey



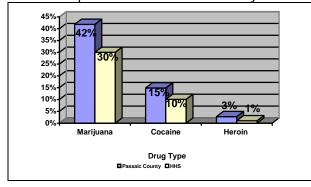
Frequency of Alcohol Use by Passaic County Clients Compared with 2003 NJ Household Survey



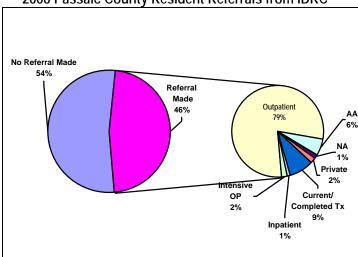
Number of Alcohol-Related Offenses on DMV Records of Passaic County IDRC Clients



Lifetime Marijuana, Cocaine and Heroin Use by Passaic County IDRC Clients Compared with 2003 NJ Household Survey



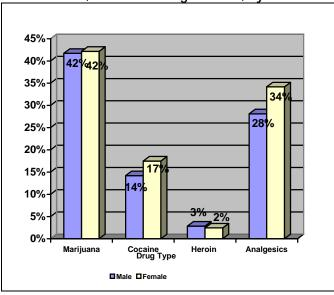
2006 Passaic County Resident Referrals from IDRC



## Clients' Treatment/Self-Help History by Screening Score and Referral Status

Treatment/Self-Help History	N	% Clients with Treatment History who Scored 9 or more*	% Clients with Treatment History who had Referral Made
AA in Lifetime	179	64.8	87.7
Currently in AA	77	66.2	92.2
NA Lifetime	83	77.1	86.8
Currently in NA	25	68.0	92.0
Treatment in Lifetime	124	73.4	91.1
Currently in Treatment	48	79.2	95.8

## Passaic County IDRC Clients' Lifetime Marijuana, Cocaine, Heroin & Analgesic Use, by Gender



<sup>\*</sup> RIASI Screening Score (Research Institute on Addictions Self Inventory): A DUI offender screening instrument created for and used by the State of New York in its Stop DWI Programs. Included are 41 True/False questions and 8 multiple response questions, each worth 1 point each. The questions cover several factors of substance dependence: classic symptoms, family history, risk-taking behavior, psychological factors, interpersonal competence, health, and alcohol beliefs. It was considered a positive screen if the client scores a 9 or above.

Alcohol & Drug Abuse/Dependence by Demographics

	% Alcohol	% Alcohol	% Drug	% Drug Dependence
GENDER Male	Abuse 61.3	Dependence 15.0	Abuse 11.2	3.4
Female	63.8	18.1	8.1	2.9
AGE <21	71.3	16.3	21.3	7.5
21-24	62.8	16.7	14.1	3.9
25-34	59.4	16.7	9.6	2.5
35-49	63.8	14.2	6.5	3.1
50 and Over	55.5	15.5	11.6	2.6
EDUCATION Less than high school	56.9	15.0	11.9	4.4
High school graduate	59.4	19.1	10.2	3.6
Some college	62.7	15.4	10.8	4.6
College graduate or higher	71.0	11.9	9.1	1.1
RACE/ETHNICITY White	65.1	16.0	10.6	4.4
Black	53.3	16.7	13.3	1.7
Hispanic	61.7	14.8	9.7	2.1
Other	36.0	32.0	8.0	4.0
EMPLOYMENT STATUS Employed Full-time	64.5	12.7	11.3	2.2
Employed part-time	60.0	21.0	9.5	5.7
Unemployed/other	57.8	22.0	9.6	5.5
INCOME Under \$10,000	54.1	17.2	13.1	7.4
\$10,000-24,999	59.9	18.2	16.1	5.0
\$25,000-34,999	61.3	11.3	10.5	1.6
\$35,000-49,999	56.8	18.9	6.8	2.0
\$50,000 +	71.5	13.9	7.9	1.9
OFFENSES 1 Lifetime Alcohol Offense on DMV Record	66.4	13.8	10.2	3.2
2 Lifetime Alcohol Offenses on DMV Record	49.7	20.9	12.0	2.1
3 or More Lifetime Alcohol Offenses on DMV Record	41.4	22.4	8.6	6.9

Passaic County IDRC Clients' Self-Reported Illicit Drug Use

	Lifetime	Past Year	Past 30 days
Marijuana	41.8	11.8	2.5
Cocaine	14.9	4.1	0.3
Heroin	2.8	0.8	0.1
Analgesic	29.4	18.4	7.5
Hallucinogen	5.7	1.0	0.1
Club Drugs	6.2	1.1	0.0
Tranquilizer	6.1	3.1	1.6
Sedative	11.4	7.1	4.1
Stimulant	3.0	1.1	0.3
Inhalant	1.9	0.4	0.2
Methamphetamine	1.9	0.1	0.0
Anabolic Steroids	1.7	0.2	0.1