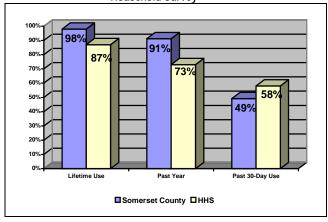
There were 645 Somerset County residents who went through the IDRC Education and Evaluation program in 2006. The following tables and graphs give demographic information about these clients. Clients' reported alcohol and other drug use characteristics are also described. Information was gathered from a mandatory self-administered questionnaire given during the IDRC classes and the counselors' screening/evaluation scoring forms.

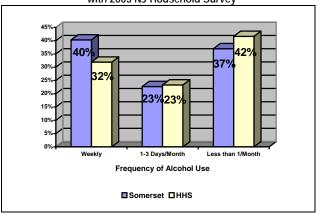
Somerset County IDRC Client Demographics

Somerset County IDAC Cheft I	N	%
Gender		
Male	503	78.0
Female	142	22.0
Age		
<21 (16-20)	70	10.9
21-24	114	17.7
25-34	179	27.8
35-49	205	31.8
50 and Over	77	11.9
Race/Ethnicity		
White (non-Hispanic)	427	68.2
Black (non-Hispanic)	50	8.0
Hispanic	117	18.7
Other	32	5.1
Education		
Less than High School	71	11.5
High School Graduate	217	35.2
Some College	159	25.8
College Graduate or Higher	169	27.4
Marital Status		
Single	327	52.5
Married	170	27.3
Divorced/Separated/Other	126	20.2
Household Income		
Under \$25,000	191	31.2
\$25,000-34,999	85	13.9
\$35,000-49,999	86	14.1
Over \$50,000	250	40.9
Employment Status		
Full-Time	418	67.1
Part-Time	80	12.8
Unemployed/Other	125	20.1

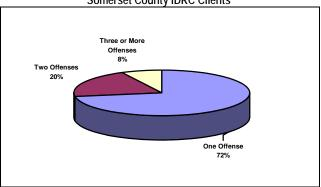
Alcohol Use by Somerset County IDRC Clients Compared with 2003 NJ Household Survey



Frequency of Alcohol Use by Somerset County Clients Compared with 2003 NJ Household Survey

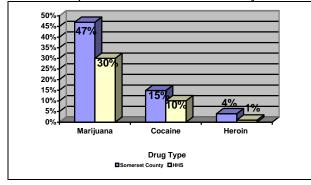


Number of Alcohol-Related Offenses on DMV Records of Somerset County IDRC Clients

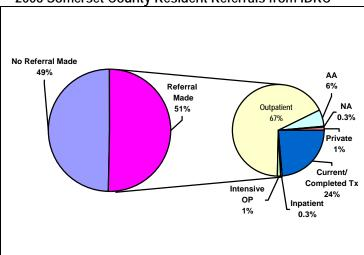


Lifetime Marijuana, Cocaine and Heroin Use by Somerset County IDRC

Clients Compared with 2003 NJ Household Survey



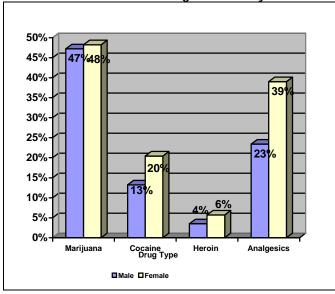
2006 Somerset County Resident Referrals from IDRC



Clients' Treatment/Self-Help History by Screening Score and Referral Status

Treatment/Self-Help History	N	% Clients with Treatment History who Scored 9 or more*	% Clients with Treatment History who had Referral Made
AA in Lifetime	158	60.1	84.8
Currently in AA	80	68.8	91.3
NA Lifetime	68	73.5	89.7
Currently in NA	22	72.8	90.9
Treatment in Lifetime	131	65.7	88.6
Currently in Treatment	61	68.9	90.2

Somerset County IDRC Clients' Lifetime Marijuana, Cocaine, Heroin & Analgesic Use, by Gender



^{*} RIASI Screening Score (Research Institute on Addictions Self Inventory): A DUI offender screening instrument created for and used by the State of New York in its Stop DWI Programs. Included are 41 True/False questions and 8 multiple response questions, each worth 1 point each. The questions cover several factors of substance dependence: classic symptoms, family history, risk-taking behavior, psychological factors, interpersonal competence, health, and alcohol beliefs. It was considered a positive screen if the client scores a 9 or above.

Alcohol & Drug Abuse/Dependence by Demographics

	% Alcohol	% Alcohol	% Drug	% Drug
GENDER Male	Abuse 66.0	Dependence 14.5	Abuse 8.4	Dependence 2.4
Female				
	72.5	16.9	8.5	1.4
AGE <21	67.1	15.7	22.9	5.7
21-24	75.4	14.0	13.2	0.0
25-34	67.6	12.9	7.3	1.7
35-49	62.9	14.6	4.4	2.0
50 and Over	67.5	22.1	1.3	3.9
EDUCATION Less than high school	64.8	11.3	8.5	2.8
High school graduate	62.2	18.4	9.2	1.8
Some college	74.8	13.8	13.2	2.5
College graduate or higher	73.4	14.2	3.0	1.8
RACE/ETHNICITY White	72.8	14.5	9.4	1.9
Black	58.0	16.0	8.0	2.0
Hispanic	62.4	17.1	6.8	2.6
Other	56.3	15.6	0.0	6.3
EMPLOYMENT STATUS Employed Full-time	71.3	12.9	6.9	1.9
Employed part-time	62.5	16.3	11.3	3.8
Unemployed/other	64.0	21.6	11.2	2.4
INCOME Under \$10,000	58.8	20.0	17.5	2.5
\$10,000-24,999	60.4	18.9	9.0	2.7
\$25,000-34,999	72.9	9.4	8.2	1.2
\$35,000-49,999	66.3	18.6	11.6	3.5
\$50,000 +	74.8	12.4	4.0	2.0
OFFENSES 1 Lifetime Alcohol Offense on DMV Record	71.1	12.2	9.2	1.7
2 Lifetime Alcohol Offenses on DMV Record	61.2	20.9	7.0	3.1
3 or More Lifetime Alcohol Offenses on DMV Record	49.0	26.5	4.1	4.1

Somerset County IDRC Clients' Self-Reported Illicit Drug Use

	Lifetime	Past Year	Past 30 days
Marijuana	47.4	20.8	2.4
Cocaine	14.9	5.6	0.0
Heroin	4.0	2.5	0.9
Analgesic	26.9	27.7	9.8
Hallucinogen	7.2	2.4	0.0
Club Drugs	6.1	2.2	0.4
Tranquilizer	6.2	6.3	2.5
Sedative	10.4	14.0	5.0
Stimulant	4.3	2.5	2.6
Inhalant	2.1	0.4	0.4
Methamphetamine	2.9	0.0	0.0
Anabolic Steroids	1.6	1.2	0.0