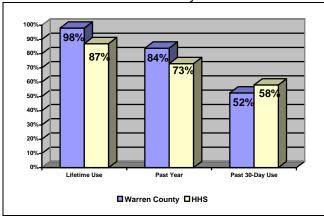
There were 299 Warren County residents who went through the IDRC Education and Evaluation program in 2006. The following tables and graphs give demographic information about these clients. Clients' reported alcohol and other drug use characteristics are also described. Information was gathered from a mandatory self-administered questionnaire given during the IDRC classes and the counselors' screening/evaluation scoring forms.

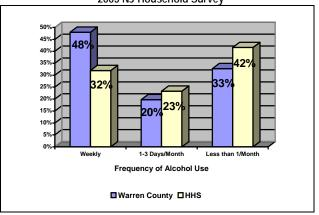
Warren County IDRC Client Demographics

warren County iDRC Client Demographics			
	N	%	
Gender			
Male	239	79.9	
Female	60	20.1	
Age			
<21 (16-20)	24	8.0	
21-24	51	17.1	
25-34	72	24.1	
35-49	116	38.8	
50 and Over	36	12.0	
Race/Ethnicity			
White (non-Hispanic)	249	87.1	
Black (non-Hispanic)	14	4.9	
Hispanic	17	5.9	
Other	6	2.1	
Education			
Less than High School	25	8.9	
High School Graduate	129	46.1	
Some College	81	28.9	
College Graduate or Higher	45	16.1	
Marital Status			
Single	136	48.2	
Married	72	25.5	
Divorced/Separated/Other	74	26.2	
Household Income			
Under \$24,999	84	29.8	
\$25,000-34,999	34	12.1	
\$35,000-49,999	58	20.6	
Over \$50,000	106	37.6	
Employment Status			
Full-Time	211	74.0	
Part-Time	22	7.7	
Unemployed/Other	52	18.3	

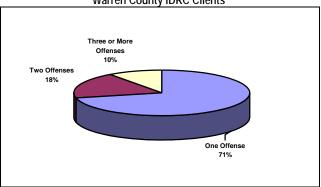
Alcohol Use by Warren County IDRC Clients Compared with 2003 NJ Household Survey



Frequency of Alcohol Use by Warren County Clients Compared with 2003 NJ Household Survey

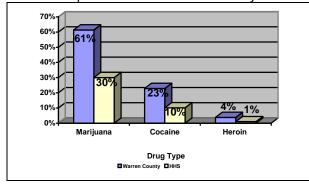


Number of Alcohol-Related Offenses on DMV Records of Warren County IDRC Clients

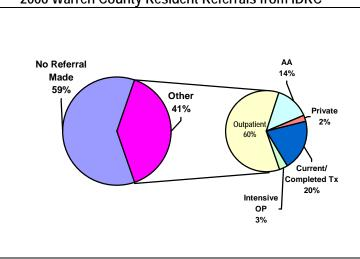


Lifetime Marijuana, Cocaine and Heroin Use by Warren County IDRC

Clients Compared with 2003 NJ Household Survey



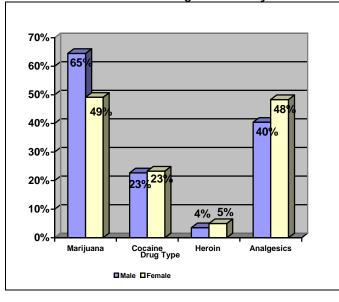
2006 Warren County Resident Referrals from IDRC



Clients' Treatment/Self-Help History by Screening Score and Referral Status

Treatment/Self-Help History	N	% Clients with Treatment History who Scored 9 or more*	% Clients with Treatment History who had Referral Made
AA in Lifetime	101	74.3	72.3
Currently in AA	43	81.4	90.7
NA Lifetime	48	83.3	75.0
Currently in NA	13	84.6	84.6
Treatment in Lifetime	65	80.0	83.1
Currently in Treatment	25	88.0	76.0

Warren County IDRC Clients' Lifetime Marijuana, Cocaine, Heroin & Analgesic Use, by Gender



^{*} RIASI Screening Score (Research Institute on Addictions Self Inventory): A DUI offender screening instrument created for and used by the State of New York in its Stop DWI Programs. Included are 41 True/False questions and 8 multiple response questions, each worth 1 point each. The questions cover several factors of substance dependence: classic symptoms, family history, risk-taking behavior, psychological factors, interpersonal competence, health, and alcohol beliefs. It was considered a positive screen if the client scores a 9 or above.

Alcohol & Drug Abuse/Dependence by Demographics

	% Alcohol	% Alcohol	% Drug	% Drug
GENDER Male	Abuse 56.5	Dependence 16.3	Abuse 13.4	Dependence 1.3
Female	43.3	33.3	5.0	8.3
AGE <21	66.7	20.8	29.2	0.0
21-24	62.8	19.6	11.8	3.9
25-34	59.7	13.9	8.3	2.8
35-49	47.4	21.6	9.5	2.6
50 and Over	41.7	25.0	13.9	2.8
EDUCATION Less than high school	64.0	8.0	16.0	4.0
High school graduate	52.7	20.9	10.9	0.8
Some college	60.5	22.2	12.4	6.2
College graduate or higher	55.6	26.7	8.9	2.2
RACE/ETHNICITY White	59.0	20.5	11.7	2.8
Black	28.6	28.6	21.4	7.1
Hispanic	35.3	11.8	11.8	0.0
Other	50.0	16.7	16.7	0.0
EMPLOYMENT STATUS Employed Full-time	57.4	19.0	11.4	0.5
Employed part-time	54.6	27.3	22.7	4.6
Unemployed/other	51.9	25.0	9.6	11.5
INCOME Under \$10,000	45.2	25.8	12.9	6.5
\$10,000-24,999	45.3	24.5	11.3	3.8
\$25,000-34,999	61.8	14.7	8.8	2.9
\$35,000-49,999	50.0	25.9	13.8	1.7
\$50,000 +	66.0	17.0	12.3	1.9
OFFENSES 1 Lifetime Alcohol Offense on DMV Record	58.7	18.3	13.6	2.8
2 Lifetime Alcohol Offenses on DMV Record	49.1	25.5	7.3	1.8
3 or More Lifetime Alcohol Offenses on DMV Record	30.0	20.0	6.7	3.3

Warren County IDRC Clients' Self-Reported Illicit Drug Use

	Lifetime	Past Year	Past 30 days
Marijuana	61.4	12.7	2.5
Cocaine	22.8	3.7	0.4
Heroin	3.8	0.8	0.0
Analgesic	42.1	26.7	9.2
Hallucinogen	12.9	0.4	0.0
Club Drugs	8.7	0.8	0.0
Tranquilizer	10.1	3.0	1.3
Sedative	16.4	11.0	5.1
Stimulant	10.1	1.3	0.8
Inhalant	6.3	0.4	0.0
Methamphetamine	8.0	0.0	0.0
Anabolic Steroids	0.4	0.0	0.0