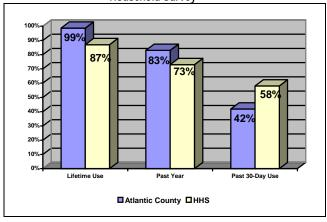
There were 743 Atlantic County residents who went through the Intoxicated Driver Resource Center program in 2007. The following tables and graphs give demographic information about these clients. Clients' reported alcohol and other drug use characteristics are also described. Information was gathered from a mandatory self-administered questionnaire given during the IDRC classes and the counselors' screening/evaluation scoring forms.

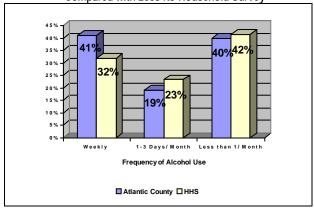
Atlantic County IDRC Client Demographics

Atlantic County IDRC Client De		
	N	%
Gender		
Male	582	78.4
Female	160	21.6
Age		
<21 (16-20)	51	6.9
21-24	98	13.2
25-34	190	25.6
35-49	284	38.2
50 and Over	120	16.2
Race/Ethnicity		
White (non-Hispanic)	482	65.4
Black (non-Hispanic)	83	11.3
Hispanic	141	19.1
Other	31	4.2
Education		
Less than High School	152	20.7
High School Graduate	344	46.8
Some College	153	20.8
College Graduate or Higher	86	11.7
Marital Status		
Single	356	48.4
Married	180	24.5
Divorced/Separated/Other	200	27.2
Household Income		
Under \$25,000	300	40.9
\$25,000-34,999	110	15.0
\$35,000-49,999	133	18.1
Over \$50,000	190	25.9
Employment Status		
Full-Time	502	68.2
Part-Time	58	7.9
Unemployed/Other	176	23.9

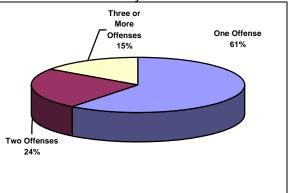
Alcohol Use by Atlantic County IDRC Clients Compared with 2003 NJ Household Survey



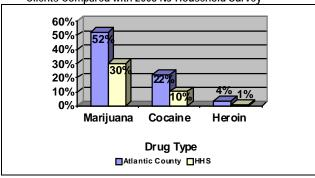
Frequency of Alcohol Use by Atlantic County IDRC Clients Compared with 2003 NJ Household Survey



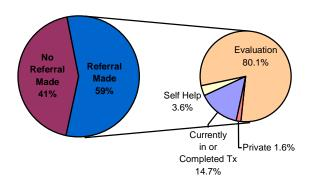
Number of Alcohol-Related Offenses on DMV Records of Atlantic County IDRC Clients



Lifetime Marijuana, Cocaine and Heroin Use by Atlantic County IDRC Clients Compared with 2003 NJ Household Survey



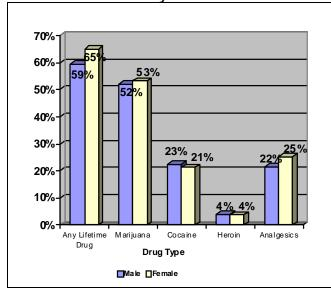
2007 Atlantic County Resident Referrals from IDRC



Clients' Treatment/Self-Help History by Screening Score and Referral Status

Treatment/Self-Help History	N	% Clients with Treatment or Self Help History who Scored 9 or more*	% Clients with Treatment or Self Help History who had Referral Made
AA in Lifetime	231	61.0	87.9
Currently in AA	97	61.9	87.6
NA Lifetime	106	70.8	86.8
Currently in NA	30	66.7	93.3
Treatment in Lifetime	169	62.1	94.7
Currently in Treatment	52	59.6	90.4

Atlantic County IDRC Clients' Lifetime Drug Use including Marijuana, Cocaine, Heroin & Analgesic Use, by Gender



Atlantic County IDRC Clients' Demographic Criteria by Referral, Lifetime Drug Use, Two or More Offenses, Tobacco Use and Screening Score Cutoff

Screening Score Cutoff					
	Referral Made	Lifetime Drug	2 or more Offenses	Use Tobacco Products	Screening Score Above Cutoff
GENDER Male	62.5	59.3	43.7	56.7	49.8
Female	48.1	65.0	24.5	60.6	36.9
AGE <21	41.2	72.6	8.0	68.6	56.9
21-24	43.9	66.3	16.5	67.4	53.1
25-34	55.8	57.9	33.0	52.1	49.0
35-49	68.3	63.0	53.5	57.8	45.8
50 and Over	65.0	49.2	49.2	53.4	38.3
EDUCATION Less than high school	66.5	47.4	47.7	56.6	49.3
High school graduate	60.2	65.7	40.9	61.6	48.6
Some college	55.6	68.0	32.7	56.9	49.7
College graduate or higher	50.0	52.3	31.8	41.9	32.6
RACE/ETHNICITY White	60.4	69.3	40.2	65.1	47.3
Black	73.5	68.7	48.2	60.2	45.8
Hispanic	46.1	31.9	30.7	32.6	46.1
Other	64.5	41.9	45.2	51.6	54.8
EMPLOYMENT STATUS Employed Full-time	57.0	59.8	37.4	58.6	46.2
Employed part-time	60.3	70.7	38.6	53.5	39.7
Unemployed/other	66.5	61.4	45.7	55.1	52.8
INCOME Under \$25,000	57.3	53.7	38.1	54.3	48.0
\$25,000-34,999	66.4	63.6	45.5	58.2	49.1
\$35,000-49,999	60.9	69.2	43.9	65.4	48.1
\$50,000 +	58.4	65.3	35.8	56.6	44.7

Atlantic County IDRC Clients' Self-Reported Illicit Drug Use

	Lifetime	Past Year	Past 30 days
Marijuana	52.4	12.1	2.8
Cocaine	22.4	3.5	0.6
Heroin	3.8	0.6	0.1
Analgesic	22.3	11.4	3.8
Hallucinogen	10.0	1.1	0.0
Club Drugs	5.9	1.1	0.3
Tranquilizer	6.1	1.8	0.6
Sedative	11.1	5.6	1.5
Stimulant	6.1	0.7	0.1
Inhalant	3.2	1.0	0.1
Methamphetamine	7.0	0.4	0.1
Anabolic Steroids	1.9	0.6	0.4