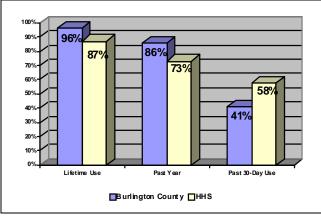
There were 1,019 Burlington County residents who went through the Intoxicated Driver Resource Center program in 2007. The following tables and graphs give demographic information about these clients. Clients' reported alcohol and other drug use characteristics are also described. Information was gathered from a mandatory self-administered questionnaire given during the IDRC classes and the counselors' screening/evaluation scoring forms.

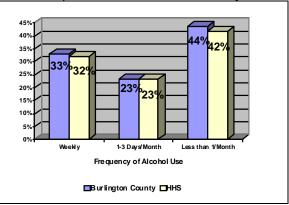
Burlington County I	IDRC Client Demographics	
---------------------	--------------------------	--

	N	%
Gender		
Male	770	75.6
Female	249	24.4
Age		
<21 (16-20)	109	10.7
21-24	184	18.1
25-34	293	28.8
35-49	307	30.1
50 and Over	126	12.4
Race/Ethnicity		
White (non-Hispanic)	727	74.1
Black (non-Hispanic)	134	13.7
Hispanic	88	9.0
Other	32	3.3
Education		
Less than High School	89	9.2
High School Graduate	439	45.5
Some College	260	26.9
College Graduate or Higher	178	18.4
Marital Status		
Single	541	55.0
Married	197	20.0
Divorced/Separated/Other	245	24.9
Household Income		
Under \$25,000	289	29.7
\$25,000-34,999	121	12.5
\$35,000-49,999	168	17.3
Over \$50,000	394	40.5
Employment Status		
Full-Time	673	68.5
Part-Time	93	9.5
Unemployed/Other	216	22.0

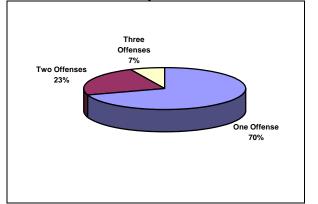
Alcohol Use by Burlington County IDRC Clients Compared with 2003 NJ Household Survey



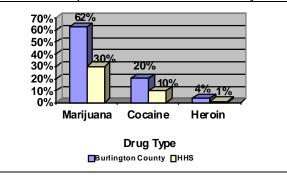
Frequency of Alcohol Use by Burlington County IDRC Clients Compared with 2003 NJ Household Survey



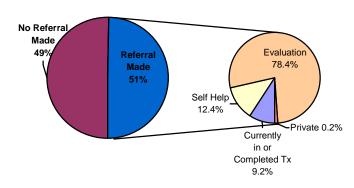
Number of Alcohol-Related Offenses on DMV Records of Burlington County IDRC Clients



Lifetime Marijuana, Cocaine and Heroin Use by Burlington County IDRC Clients Compared with 2003 NJ Household Survey



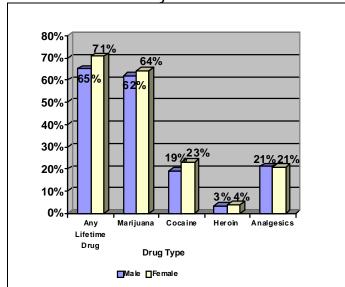
2007 Burlington County Resident Referrals from IDRC



Clients' Treatment/Self-Help History by Screening Score and Referral Status

Treatment/Self-Help History	Ν	% Clients with Treatment or Self Help History who Scored 9 or more*	% Clients with Treatment or Self Help History who had Referral Made	
AA in Lifetime	306	57.5	94.1	
Currently in AA	138	59.4	97.8	
NA Lifetime	128	71.1	96.1	
Currently in NA	49	75.5	93.9	
Treatment in Lifetime	233	62.2	94.9	
Currently in Treatment	82	67.1	95.1	

Burlington County IDRC Clients' Lifetime Drug Use including Marijuana, Cocaine, Heroin & Analgesic Use, by Gender



Burlington County IDRC Clients' Demographic Criteria by Referral, Lifetime Drug Use, Two or More Offenses, Tobacco Use and Screening Score Cutoff

Screening Score Cutoff					
	Referral Made	Lifetime Drug	2 or more Offenses	Use Tobacco Products	Screening Score Above Cutoff
GENDER Male	53.5	65.1	34.2	56.8	40.1
Female	42.6	70.7	18.2	62.0	41.8
AGE <21	38.5	74.3	5.6	54.7	52.3
21-24	40.2	66.3	19.1	60.6	41.9
25-34	47.8	67.9	26.7	61.4	41.3
35-49	62.2	68.7	42.5	59.9	37.5
50 and Over	56.4	50.8	46.0	44.3	34.1
EDUCATION Less than high school	59.6	55.1	39.3	70.2	50.6
High school graduate	57.4	70.6	32.2	62.5	45.1
Some college	46.2	71.5	28.2	55.2	41.9
College graduate or higher	38.2	61.2	23.7	44.1	24.7
RACE/ETHNICITY White	51.0	71.4	30.7	59.1	41.7
Black	54.5	59.0	33.6	53.5	42.5
Hispanic	47.7	51.1	23.9	53.1	38.6
Other	53.1	68.8	34.4	63.3	34.4
EMPLOYMENT STATUS Employed Full-time	50.4	66.7	32.1	57.6	38.0
Employed part-time	48.4	68.8	19.4	55.1	50.5
Unemployed/other	56.9	70.4	31.8	60.6	48.6
INCOME Under \$25,000	57.1	65.4	30.7	63.0	48.8
\$25,000-34,999	62.0	73.6	42.2	67.5	49.6
\$35,000-49,999	49.4	69.1	32.7	62.3	42.3
\$50,000 +	45.2	67.3	27.0	49.9	33.8

Burlington County IDRC Clients' Self-Reported Illicit Drug

Use				
	Lifetime	Past Year	Past 30 days	
Marijuana	62.5	15.1	2.9	
Cocaine	20.1	4.0	0.3	
Heroin	3.6	1.2	0.2	
Analgesic	21.1	9.8	3.8	
Hallucinogen	8.1	0.9	0.0	
Club Drugs	7.1	0.6	0.0	
Tranquilizer	6.4	1.5	0.5	
Sedative	11.8	5.4	2.0	
Stimulant	5.6	0.9	0.2	
Inhalant	4.2	0.8	0.3	
Methamphetamine	6.0	0.2	0.1	
Anabolic Steroids	0.8	0.1	0.1	