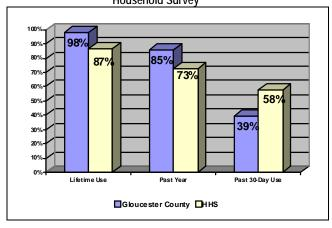
There were 660 Gloucester County residents who went through the Intoxicated Driver Resource Center program in 2007. The following tables and graphs give demographic information about these clients. Clients' reported alcohol and other drug use characteristics are also described. Information was gathered from a mandatory self-administered questionnaire given during the IDRC classes and the counselors' screening/scoring scoring forms.

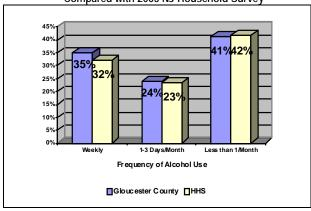
**Gloucester County IDRC Client Demographics** 

Gloucester County IDRC Client		•
	N	%
Gender		
Male	516	78.2
Female	144	21.8
Age		
<21 (16-20)	54	8.2
21-24	120	18.2
25-34	194	29.4
35-49	206	31.2
50 and Over	86	13.0
Race/Ethnicity		
White (non-Hispanic)	541	84.1
Black (non-Hispanic)	46	7.2
Hispanic	36	5.6
Other	20	3.1
Education		
Less than High School	79	12.5
High School Graduate	316	50.0
Some College	135	21.4
College Graduate or Higher	102	16.1
Marital Status		
Single	349	54.5
Married	150	23.4
Divorced/Separated/Other	141	22.0
Household Income		
Under \$25,000	208	32.8
\$25,000-34,999	79	12.4
\$35,000-49,999	108	17.0
Over \$50,000	240	37.8
Employment Status		
Full-Time	432	67.4
Part-Time	71	11.1
Unemployed/Other	138	21.5

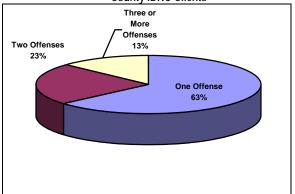
Alcohol Use by Gloucester County IDRC Clients Compared with 2003 NJ Household Survey



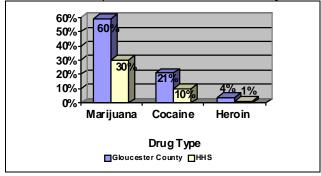
Frequency of Alcohol Use by Gloucester County IDRC Clients Compared with 2003 NJ Household Survey



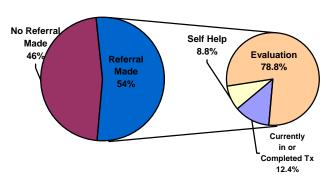
Number of Alcohol-Related Offenses on DMV Records of Gloucester County IDRC Clients



Lifetime Marijuana, Cocaine and Heroin Use by Gloucester County IDRC Clients Compared with 2003 NJ Household Survey



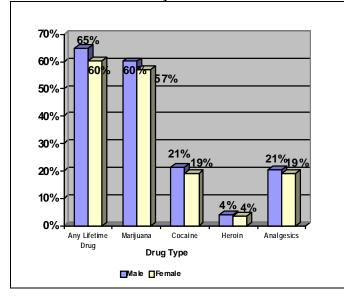
### 2007 Gloucester County Resident Referrals from IDRC



## Clients' Treatment/Self-Help History by Screening Score and Referral Status

Treatment/Self-Help History	N	% Clients with Treatment History who Scored 9 or more*	% Clients with Treatment History who had Referral Made
AA in Lifetime	193	67.9	91.7
Currently in AA	66	75.8	98.5
NA Lifetime	97	76.3	94.9
Currently in NA	35	85.7	100.0
Treatment in Lifetime	156	70.5	96.2
Currently in Treatment	36	80.6	91.7

# Gloucester County IDRC Clients' Lifetime Drug Use including Marijuana, Cocaine, Heroin & Analgesic Use, by Gender



#### Gloucester County IDRC Clients' Demographic Criteria by Referral, Lifetime Drug Use, Two or More Offenses, Tobacco Use and Screening Score Cutoff

Screening Score Cutoff					
	Referral Made	Lifetime Drug	2 or more Offenses	Use Tobacco Products	Screening Score Above Cutoff
GENDER Male	58.7	64.7	42.1	58.1	46.9
Female	35.4	60.4	18.2	58.0	34.7
AGE <21	27.8	70.4	3.8	66.7	46.3
21-24	36.7	53.3	17.5	52.5	45.8
25-34	56.7	63.9	40.1	63.7	42.3
35-49	65.5	71.4	49.0	56.4	45.2
50 and Over	58.1	55.8	46.5	51.2	43.0
EDUCATION  Less than high school	57.0	62.0	32.5	75.3	46.8
High school graduate	62.3	69.6	44.9	65.2	49.1
Some college	46.7	61.5	33.1	54.1	44.4
College graduate or higher	33.3	52.9	22.8	33.3	25.5
RACE/ETHNICITY White	55.1	66.2	38.1	61.5	45.1
Black	63.0	63.0	43.5	45.7	45.7
Hispanic	41.7	44.4	21.9	45.7	44.4
Other	25.0	40.0	25.0	35.0	30.0
EMPLOYMENT STATUS Employed Full-time	53.2	62.7	37.8	57.2	41.2
Employed part-time	36.6	62.0	22.1	59.2	38.0
Unemployed/other	63.8	67.4	43.1	62.2	58.0
INCOME Under \$25,000	58.7	62.5	41.0	60.3	52.4
\$25,000-34,999	58.2	62.0	43.0	66.7	45.6
\$35,000-49,999	54.6	63.9	46.2	59.4	36.1
\$50,000 +	47.5	65.4	28.5	55.0	40.4

### Gloucester County IDRC Clients' Self-Reported Illicit Drug Use

	Lifetime	Past Year	Past 30 days
Marijuana	59.5	13.2	2.4
Cocaine	20.9	4.4	0.0
Heroin	3.8	1.7	0.2
Analgesic	20.2	9.1	2.6
Hallucinogen	8.4	0.8	0.3
Club Drugs	7.2	0.5	0.0
Tranquilizer	6.1	1.8	0.8
Sedative	10.1	4.1	1.5
Stimulant	5.4	0.7	0.0
Inhalant	4.3	0.3	0.0
Methamphetamine	6.9	0.3	0.0
Anabolic Steroids	1.4	0.7	0.3