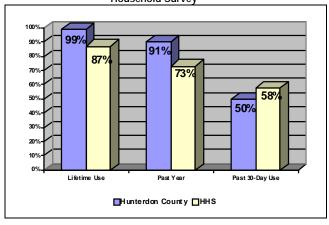
There were 284 Hunterdon County residents who went through the Intoxicated Driver Resource Center program in 2007. The following tables and graphs give demographic information about these clients. Clients' reported alcohol and other drug use characteristics are also described. Information was gathered from a mandatory self-administered questionnaire given during the IDRC classes and the counselors' screening/scoring scoring forms.

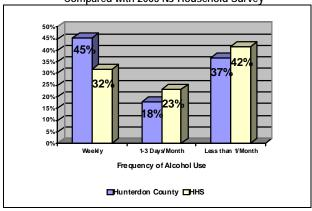
Hunterdon County IDRC Client Demographics

numeral County IDEC Chem	N	%
Gender		,,,
Male	222	78.2
Female	62	21.8
Age	- 02	2110
<21 (16-20)	30	10.6
21-24	52	18.3
25-34	53	18.7
35-49	99	34.9
50 and Over	50	17.6
Race/Ethnicity		
White (non-Hispanic)	250	89.9
Black (non-Hispanic)	6	2.2
Hispanic	15	5.4
Other	7	2.5
Education		
Less than High School	26	9.6
High School Graduate	104	38.2
Some College	67	24.6
College Graduate or Higher	75	27.6
Marital Status		
Single	140	51.5
Married	71	26.1
Divorced/Separated/Other	61	22.4
Household Income		
Under \$25,000	89	33.8
\$25,000-34,999	25	9.5
\$35,000-49,999	31	11.8
Over \$50,000	118	44.9
Employment Status		
Full-Time	191	69.0
Part-Time	25	9.0
Unemployed/Other	61	22.0

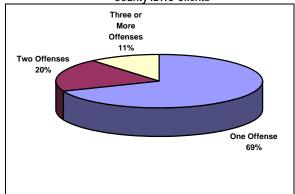
Alcohol Use by Hunterdon County IDRC Clients Compared with 2003 NJ Household Survey



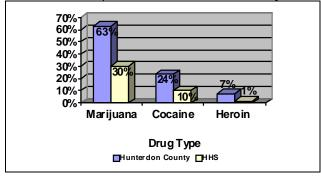
Frequency of Alcohol Use by Hunterdon County IDRC Clients Compared with 2003 NJ Household Survey



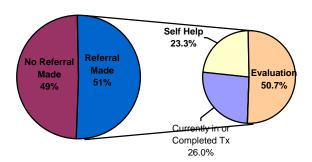
Number of Alcohol-Related Offenses on DMV Records of Hunterdon County IDRC Clients



Lifetime Marijuana, Cocaine and Heroin Use by Hunterdon County IDRC Clients Compared with 2003 NJ Household Survey



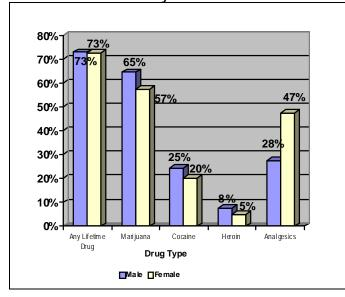
2007 Hunterdon County Resident Referrals from IDRC



Clients' Treatment/Self-Help History by Screening Score and Referral Status

Treatment/Self-Help History	N	% Clients with Treatment History who Scored 9 or more*	% Clients with Treatment History who had Referral Made
AA in Lifetime	105	69.5	81.9
Currently in AA	56	69.6	91.1
NA Lifetime	35	85.7	94.3
Currently in NA	8	75.0	100.0
Treatment in Lifetime	83	74.7	91.6
Currently in Treatment	22	68.2	90.9

Hunterdon County IDRC Clients' Lifetime Drug Use including Marijuana, Cocaine, Heroin & Analgesic Use, by Gender



Hunterdon County IDRC Clients' Demographic Criteria by Referral, Lifetime Drug Use, Two or More Offenses, Tobacco Use and Screening Score Cutoff

	Referral Made	Lifetime Drug	2 or more Offenses	Use Tobacco Products	Screening Score Above Cutoff
GENDER Male	53.6	73.0	36.5	57.2	59.5
Female	43.6	72.6	12.9	53.2	53.2
AGE <21	66.7	73.3	6.7	60.0	60.0
21-24	44.2	80.8	17.3	73.1	59.6
25-34	35.9	67.9	26.4	60.4	64.2
35-49	57.6	73.7	41.4	49.5	57.6
50 and Over	54.0	68.0	46.0	46.0	50.0
EDUCATION Less than high school	53.9	50.0	26.9	73.1	57.7
High school graduate	67.3	76.0	40.4	72.1	63.5
Some college	44.8	77.6	26.9	47.8	58.2
College graduate or higher	33.3	77.3	21.3	36.0	45.3
RACE/ETHNICITY White	52.4	76.8	31.2	56.0	55.2
Black	33.3	66.7	16.7	83.3	83.3
Hispanic	33.3	33.3	20.0	33.3	66.7
Other	71.4	42.9	71.4	71.4	85.7
EMPLOYMENT STATUS Employed Full-time	46.6	74.9	32.5	51.8	56.5
Employed part-time	76.0	80.0	32.0	68.0	56.0
Unemployed/other	57.4	67.2	27.9	62.3	59.0
INCOME Under \$25,000	58.4	69.7	29.2	70.8	64.0
\$25,000-34,999	68.0	76.0	40.0	72.0	48.0
\$35,000-49,999	51.6	71.0	38.7	61.3	58.1
\$50,000 +	41.5	82.2	28.8	40.7	55.1

Hunterdon County IDRC Clients' Self-Reported Illicit Drug Use

	Lifetime	Past Year	Past 30 days
Marijuana	63.0	19.4	5.6
Cocaine	23.6	5.6	0.5
Heroin	7.1	3.3	0.0
Analgesic	31.9	19.1	7.8
Hallucinogen	12.2	0.9	0.0
Club Drugs	8.9	1.4	0.0
Tranquilizer	7.9	5.1	1.4
Sedative	16.4	12.3	6.5
Stimulant	8.6	5.1	1.4
Inhalant	6.1	1.9	0.0
Methamphetamine	7.2	1.4	0.0
Anabolic Steroids	1.1	0.0	0.0