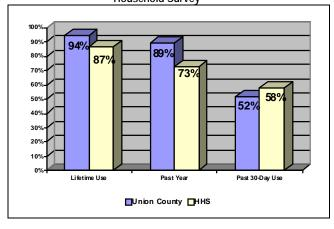
There were 698 Union County residents who went through the Intoxicated Driver Resource Center program in 2007. The following tables and graphs give demographic information about these clients. Clients' reported alcohol and other drug use characteristics are also described. Information was gathered from a mandatory self-administered questionnaire given during the IDRC classes and the counselors' screening/scoring scoring forms.

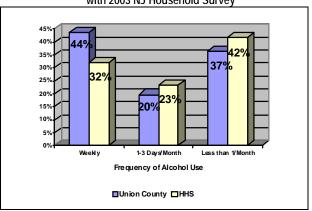
Union County IDRC Client Demographics

Official County IDIC Cheft De	N	%
Gender		
Male	585	83.8
Female	113	16.2
Age		
<21 (16-20)	61	8.7
21-24	104	14.9
25-34	220	31.5
35-49	223	32.0
50 and Over	90	12.9
Race/Ethnicity		
White (non-Hispanic)	333	50.5
Black (non-Hispanic)	73	11.1
Hispanic	226	34.3
Other	27	4.1
Education		
Less than High School	109	16.9
High School Graduate	274	42.4
Some College	138	21.3
College Graduate or Higher	126	19.5
Marital Status		
Single	328	50.1
Married	166	25.3
Divorced/Separated/Other	161	24.6
Household Income		
Under \$25,000	228	35.0
\$25,000-34,999	89	13.7
\$35,000-49,999	104	16.0
Over \$50,000	231	35.4
Employment Status		
Full-Time	438	66.1
Part-Time	81	12.2
Unemployed/Other	144	21.7

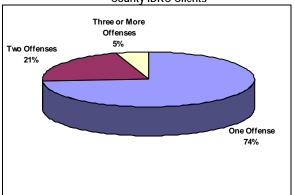
Alcohol Use by Union County IDRC Clients Compared with 2003 NJ Household Survey



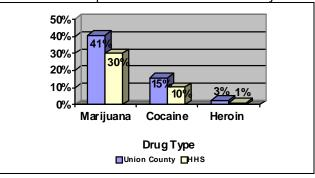
Frequency of Alcohol Use by Union County IDRC Clients Compared with 2003 NJ Household Survey



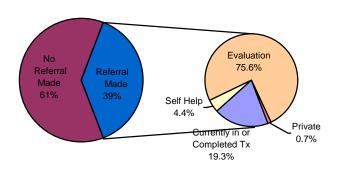
Number of Alcohol-Related Offenses on DMV Records of Union County IDRC Clients



Lifetime Marijuana, Cocaine and Heroin Use by Union County IDRC Clients Compared with 2003 NJ Household Survey



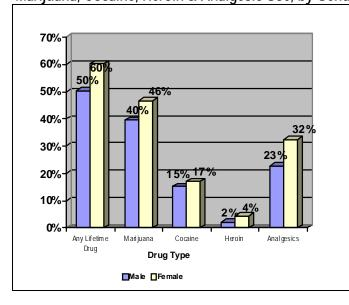
2007 Union County Resident Referrals from IDRC



Clients' Treatment/Self-Help History by Screening Score and Referral Status

Treatment/Self-Help History	N	% Clients with Treatment or Self Help History who Scored 9 or more*	% Clients with Treatment or Self Help History who had Referral Made
AA in Lifetime	152	76.3	69.7
Currently in AA	65	75.4	75.4
NA Lifetime	65	84.6	75.4
Currently in NA	19	73.7	84.2
Treatment in Lifetime	117	79.5	80.3
Currently in Treatment	38	76.3	76.3

Union County IDRC Clients' Lifetime Drug Use including Marijuana, Cocaine, Heroin & Analgesic Use, by Gender



Union County IDRC Clients' Demographic Criteria by Referral, Lifetime Drug Use, Two or More Offenses, Tobacco Use and Screening Score Cutoff

Screening Score Cutoff					
	Referral Made	Lifetime Drug	2 or more Offenses	Use Tobacco Products	Screening Score Above Cutoff
GENDER Male	41.0	50.3	28.1	54.3	56.6
Female	30.1	60.2	17.7	48.7	44.3
AGE <21	37.7	60.7	8.2	54.1	55.7
21-24	30.8	57.7	12.5	60.2	57.7
25-34	34.1	49.6	25.1	53.7	53.2
35-49	48.0	49.8	37.1	50.7	54.7
50 and Over	41.1	50.0	31.5	50.6	53.3
EDUCATION Less than high school	33.9	34.9	22.6	39.8	72.5
High school graduate	39.1	54.0	25.6	64.2	56.9
Some college	39.1	61.6	26.1	48.6	47.1
College graduate or higher	41.3	60.3	30.2	45.6	44.4
RACE/ETHNICITY White	45.4	65.8	29.4	62.5	51.7
Black	30.1	52.1	26.0	56.2	52.1
Hispanic	31.4	35.4	20.0	38.6	61.5
Other	29.6	51.9	25.9	63.0	55.6
EMPLOYMENT STATUS Employed Full-time	37.7	50.0	26.2	52.3	52.5
Employed part-time	32.1	60.5	14.8	50.6	53.1
Unemployed/other	45.8	59.7	30.8	59.6	63.9
INCOME Under \$25,000	35.1	45.6	21.1	50.9	62.7
\$25,000-34,999	41.6	52.8	29.2	70.5	52.8
\$35,000-49,999	37.5	58.7	24.3	56.7	58.7
\$50,000 +	41.6	61.0	30.6	50.0	46.8

Union County IDRC Clients' Self-Reported Illicit Drug Use

	Lifetime	Past Year	Past 30 days
Marijuana	40.7	15.0	4.8
Cocaine	15.4	4.9	0.2
Heroin	2.5	0.8	0.2
Analgesic	24.3	15.2	6.7
Hallucinogen	6.5	0.4	0.0
Club Drugs	5.9	1.2	0.0
Tranquilizer	5.7	3.1	0.6
Sedative	10.3	7.4	1.9
Stimulant	3.6	0.8	0.2
Inhalant	3.0	0.6	0.0
Methamphetamine	1.8	0.4	0.2
Anabolic Steroids	1.2	0.0	0.0