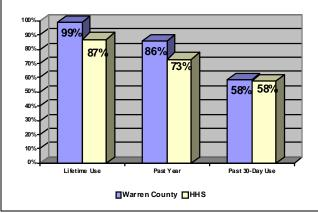
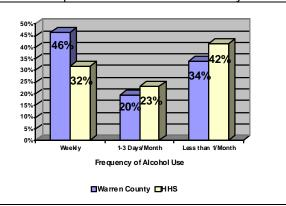
There were 286 Warren County residents who went through the Intoxicated Driver Resource Center program in 2007. The following tables and graphs give demographic information about these clients. Clients' reported alcohol and other drug use characteristics are also described. Information was gathered from a mandatory self-administered questionnaire given during the IDRC classes and the counselors' screening/scoring scoring forms.

	Ν	%
Gender		
Male	225	78.7
Female	61	21.3
Age		
<21 (16-20)	18	6.3
21-24	45	15.7
25-34	68	23.8
35-49	116	40.6
50 and Over	39	13.6
Race/Ethnicity		
White (non-Hispanic)	232	82.6
Black (non-Hispanic)	11	3.9
Hispanic	29	10.3
Other	9	3.2
Education		
Less than High School	29	10.4
High School Graduate	131	47.1
Some College	60	21.6
College Graduate or Higher	58	20.9
Marital Status		
Single	131	47.5
Married	80	29.0
Divorced/Separated/Other	65	23.6
Household Income		
Under \$25,000	75	27.2
\$25,000-34,999	32	11.6
\$35,000-49,999	52	18.8
Over \$50,000	117	42.4
Employment Status		
Full-Time	208	73.8
Part-Time	27	9.6
Unemployed/Other	47	16.7

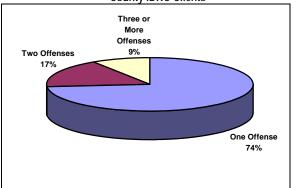
#### Alcohol Use by Warren County IDRC Clients Compared with 2003 NJ Household Survey



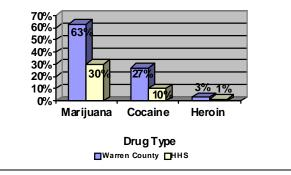
Frequency of Alcohol Use by Warren County IDRC Clients Compared with 2003 NJ Household Survey



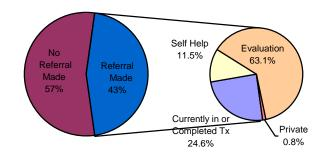
Number of Alcohol-Related Offenses on DMV Records of Warren County IDRC Clients



Lifetime Marijuana, Cocaine and Heroin Use by Warren County IDRC Clients Compared with 2003 NJ Household Survey



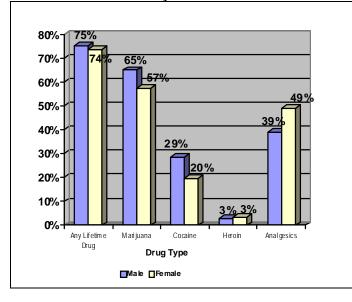
# 2007 Warren County Resident Referrals from IDRC



## Clients' Treatment/Self-Help History by Screening Score and Referral Status

Treatment/Self-Help History	N	% Clients with Treatment or Self Help History who Scored 9 or more*	% Clients with Treatment or Self Help History who had Referral Made
AA in Lifetime	88	67.1	73.9
Currently in AA	34	76.5	82.4
NA Lifetime	31	77.4	83.9
Currently in NA	9	88.9	88.9
Treatment in Lifetime	61	73.8	80.3
Currently in Treatment	21	66.7	71.4

Warren County IDRC Clients' Lifetime Drug Use including Marijuana, Cocaine, Heroin & Analgesic Use, by Gender



#### Warren County IDRC Clients' Demographic Criteria by Referral, Lifetime Drug Use, Two or More Offenses, Tobacco Use and Screening Score Cutoff

Screening Score Cutori					
	Referral Made	Lifetime Drug	2 or more Offenses	Tobacco Products	Score Above Cutoff
GENDER Male	43.1	75.1	28.9	63.8	53.3
Female	41.0	73.8	18.0	57.4	34.4
AGE <21	50.0	88.9	0.0	66.7	66.7
21-24	35.6	68.9	8.9	70.5	53.3
25-34	45.6	75.0	25.0	64.7	51.5
35-49	44.8	78.5	37.1	60.3	46.6
50 and Over	35.9	64.1	30.8	53.9	41.0
EDUCATION Less than high school	44.8	75.9	37.9	79.3	62.1
High school graduate	49.6	73.3	35.9	75.6	57.3
Some college	41.7	81.7	11.7	50.0	48.3
College graduate or higher	25.9	75.9	12.1	41.4	31.0
RACE/ETHNICITY White	43.5	79.3	25.4	64.7	51.3
Black	36.4	45.5	18.2	54.6	36.4
Hispanic	41.4	62.1	34.5	51.7	41.4
Other	22.2	44.4	33.3	66.7	55.6
EMPLOYMENT STATUS Employed Full-time	39.4	76.0	23.6	59.6	47.1
Employed part-time	48.2	81.5	29.6	63.0	59.3
Unemployed/other	55.3	70.2	36.2	74.5	57.5
INCOME Under \$25,000	52.0	74.7	34.7	70.7	62.7
\$25,000-34,999	43.8	75.0	18.8	62.5	50.0
\$35,000-49,999	44.2	73.1	30.8	71.2	50.0
\$50,000 +	35.0	76.9	20.5	53.0	42.7

### Warren County IDRC Clients' Self-Reported Illicit Drug Use

	Lifetime	Past Year	Past 30 days
Marijuana	63.4	18.8	5.3
Cocaine	26.9	4.9	0.9
Heroin	2.8	0.5	0.0
Analgesic	41.3	24.5	10.5
Hallucinogen	11.7	0.0	0.0
Club Drugs	10.4	1.4	0.5
Tranquilizer	10.3	5.4	3.2
Sedative	17.7	10.2	5.5
Stimulant	7.8	0.9	0.9
Inhalant	3.6	0.5	0.0
Methamphetamine	6.1	0.5	0.0
Anabolic Steroids	1.4	0.5	0.0