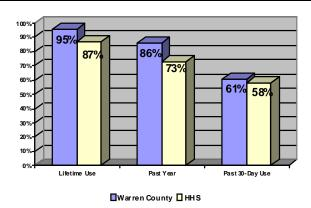
١

208 clients who went through the Intoxicated Driver Resource Center program in 2008 were reported as being Warren County residents. The following tables and graphs give demographic information about these clients. Clients' reported alcohol and other drug use characteristics are also described. Information was gathered from a mandatory self-administered questionnaire given during the IDRC classes and the counselors' screening/evaluation scoring forms.

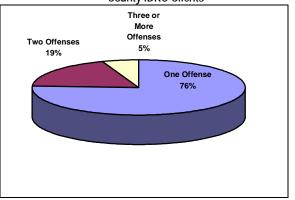
Warren County IDRC Client De	emographics
------------------------------	-------------

	N	%
Gender		
Male	152	73.1
Female	56	26.9
Age		
<21 (16-20)	21	10.2
21-24	35	17.0
25-34	51	24.8
35-49	67	32.5
50 and Over	32	15.5
Race/Ethnicity		
White (non-Hispanic)	168	85.3
Black (non-Hispanic)	5	2.5
Hispanic	19	9.6
Other	5	2.5
Education		
Less than High School	20	10.2
High School Graduate	59	30.1
Some College	68	34.7
College Graduate or Higher	49	25.0
Marital Status		
Single	99	50.0
Married	35	17.7
Divorced/Separated/Other	64	32.3
Household Income		
Under \$25,000	31	16.6
\$25,000-34,999	24	12.8
\$35,000-49,999	35	18.7
Over \$50,000	97	51.9
Employment Status		
Full-Time	108	54.3
Part-Time	23	11.6
Unemployed/Other	68	34.2

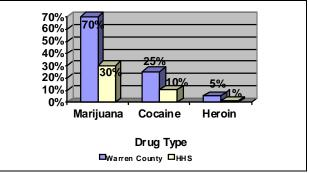
Alcohol Use by Warren County IDRC Clients Compared with 2003 NJ Household Survey



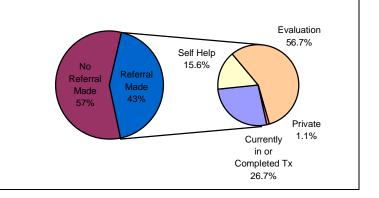
Number of Alcohol-Related Offenses on DMV Records of Warren County IDRC Clients



Lifetime Marijuana, Cocaine and Heroin Use by Warren County IDRC Clients Compared with 2003 NJ Household Survey



2008 Warren County Resident Referrals from IDRC



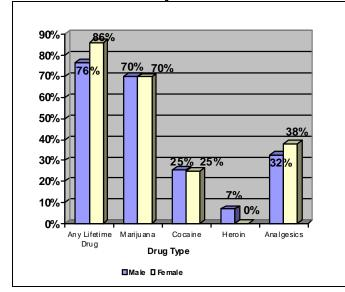
Warren County IDRC Clients' Demographic Criteria by Referral, Lifetime Drug Use, Two or More Offenses, Tobacco Use and **Screening Score Cutoff**

Clients' Treatment/Self-Help History by Screening Score and Referral Status

Treatment/Self-Help History	N	% Clients with Treatment or Self Help History who Scored 9 or more*	% Clients with Treatment or Self Help History who had Referral Made		
AA in Lifetime	63	66.7	76.2		
Currently in AA	23	65.2	95.7		
NA Lifetime	24	75.0	66.7		
Currently in NA	9	77.8	88.9		
Treatment in Lifetime	46	80.4	82.6		
Currently in Treatment	12	83.3	83.3		

	Referral Made	Lifetime Drug	2 or more Offenses	Use Tobacco Products	Screening Score Above Cutoff
GENDER Male	46.7	76.3	28.2	61.5	59.9
Female	33.9	85.7	19.2	55.4	41.1
AGE <21	47.6	71.4	15.0	76.2	61.9
21-24	48.6	82.9	9.1	65.7	54.3
25-34	41.2	76.5	27.5	62.0	54.9
35-49	43.3	85.1	32.8	53.0	53.7
50 and Over	37.5	68.8	35.5	53.3	50.0
EDUCATION Less than high school	55.0	75.0	26.3	57.9	65.0
High school graduate	54.2	83.1	32.8	69.5	72.9
Some college	41.2	79.4	25.8	69.1	47.1
College graduate or higher	32.7	79.6	21.3	40.8	40.8
RACE/ETHNICITY White	47.0	86.3	29.6	65.3	56.6
Black	*	*	*	*	*
Hispanic	31.6	47.4	0.0	27.8	52.6
Other	*	*	*	*	*
EMPLOYMENT STATUS Employed Full-time	35.2	80.6	19.8	60.8	48.2
Employed part-time	39.1	73.9	18.2	56.5	52.2
Unemployed/other	60.3	77.9	40.0	58.2	66.2
INCOME Under \$25,000	64.5	80.7	37.9	67.7	71.0
\$25,000-34,999	45.8	66.7	27.3	63.6	62.5
\$35,000-49,999	57.1	80.0	39.4	45.7	54.3
\$50,000 +	32.0	84.5	20.6	57.7	49.5

Warren County IDRC Clients' Lifetime Drug Use including Marijuana, Cocaine, Heroin & Analgesic Use, by Gender



numbers in this category are too small to be meaningful

Warren County IDRC Clients' Self-Reported Illicit Drug Use

	Lifetime	Past Year	Past 30 days
Marijuana	70.0	13.6	3.1
Cocaine	25.3	5.9	0.0
Heroin	5.0	1.4	0.0
Analgesic	34.0	18.2	5.4
Hallucinogen	18.4	2.7	0.0
Club Drugs	14.3	2.1	0.0
Tranquilizer	10.0	4.0	0.7
Sedative	21.6	16.7	6.8
Stimulant	6.0	0.7	0.0
Inhalant	5.1	0.0	0.0
Methamphetamine	7.0	0.0	0.0
Anabolic Steroids	1.5	0.7	0.0

2008 Warren County IDRC Clients' City of Residence

Municipality	Number	Percent	Number Age 18-25	Percent
Allamuchy	1	0.5	0	0
Alpha	4	1.9	4	7.1
Asbury	5	2.4	1	1.8
Bangor	3	1.4	1	1.8
Bath	1	0.5	1	1.8
Belvidere	11	5.3	1	1.8
Bethlehem	8	3.9	2	3.6
Blairstown	9	4.3	3	5.4
Blakeslee	1	0.5	0	0
Bridgewater	1	0.5	1	1.8
Budd Lake	1	0.5	0	0
Califon	1	0.5	0	0
Camp Hill	1	0.5	1	1.8
Columbia	4	1.9	2	3.6
East Stroudsburg	4	1.9	0	0
Easton	10	4.8	2	3.6
Emmaus	1	0.5	0	0
Fair Lawn	1	0.5	0	0
Glen Gardner	2	1.0	0	0
Great Meadows	5	2.4	2	3.6
Hackettstown	43	20.7	8	14.3
Hardwick	1	0.5	0	0
Hellertown	2	1.0	0	0
Норе	1	0.5	1	1.8
Jefferson	1	0.5	1	1.8
Kunkletown	3	1.4	2	3.6
Mount Bethel	2	1.0	2	3.6
Nazareth	1	0.5	1	1.8
New Brunswick	1	0.5	1	1.8
Newton	2	1.0	0	0
Northampton	1	0.5	0	0
Oxford	6	2.9	3	5.4
Phillipsburg	25	12.0	5	8.9
Phoenixville	1	0.5	0	0
Port Murray	7	3.4	1	1.8
Roseland	1	0.5	0	0
Saylorsburg	1	0.5	1	1.8
Stewartsville	3	1.4	1	1.8
Stroudsburg	2	1.4	1	1.8
Tatamy	1	0.5	0	0
Tobyhanna	1	0.5	0	0
Vienna	2	1.0	1	1.8
Washington	24	11.5	0	0
Whitehouse Station	1	0.5	6	10.7
Wind Gap	1	0.5	0	0
•				
TOTAL	208		55	