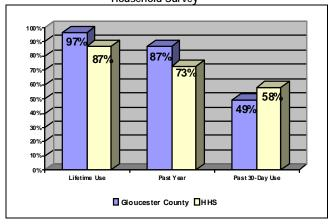
Data were collected on 1,355 clients in 2009 who went through the Gloucester County Intoxicated Driver Resource Center program or were monitored by the Gloucester County IDRC. The following tables and graphs give demographic information about these clients. Clients' reported alcohol and other drug use characteristics are also described. Information was gathered from a mandatory self-administered questionnaire given during the IDRC classes and the counselors' screening/evaluation scoring forms.

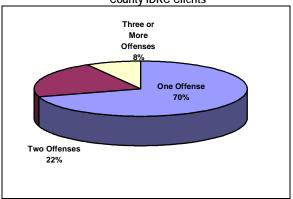
Gloucester County IDRC Client Demographics

Gloucester County IDRC Client Demographics				
	N	%		
Gender				
Male	956	70.6		
Female	399	29.5		
Age				
<21 (16-20)	66	6.6		
21-24	174	17.3		
25-34	309	30.7		
35-49	313	31.1		
50 and Over	146	14.5		
Race/Ethnicity				
White (non-Hispanic)	861	83.8		
Black (non-Hispanic)	90	8.8		
Hispanic	56	5.5		
Other	21	2.0		
Education				
Less than High School	79	7.7		
High School Graduate	354	34.3		
Some College	379	36.7		
College Graduate or Higher	221	21.4		
Marital Status				
Single	583	56.1		
Married	135	13.0		
Divorced/Separated/Other	322	31.0		
Household Income				
Under \$25,000	236	24.2		
\$25,000-34,999	89	9.1		
\$35,000-49,999	169	17.3		
Over \$50,000	482	49.4		
Employment Status				
Full-Time	586	57.0		
Part-Time	88	8.6		
Unemployed/Other	355	34.5		

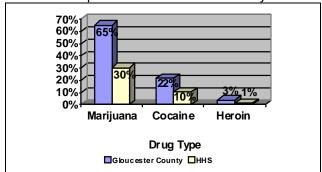
Alcohol Use by Gloucester County IDRC Clients Compared with 2003 NJ Household Survey



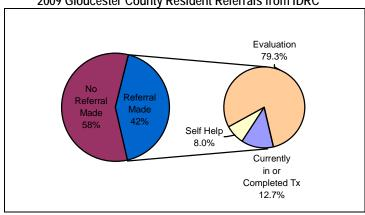
Number of Alcohol-Related Offenses on DMV Records of Gloucester County IDRC Clients



Lifetime Marijuana, Cocaine and Heroin Use by Gloucester County IDRC Clients Compared with 2003 NJ Household Survey



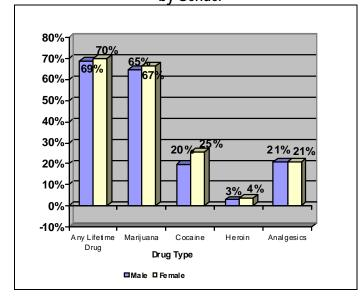
2009 Gloucester County Resident Referrals from IDRC



Clients' Treatment/Self-Help History by Screening Score and Referral Status

Treatment/Self-Help History	N	% Clients with Treatment or Self Help History who Scored 9 or more*	% Clients with Treatment or Self Help History who had Referral Made
AA in Lifetime	233	69.5	85.0
Currently in AA	90	70.0	95.2
NA Lifetime	110	81.8	85.0
Currently in NA	31	87.1	96.3
Treatment in Lifetime	159	68.2	83.4
Currently in Treatment	37	73.0	80.0

Gloucester County IDRC Clients' Lifetime Drug Use including Marijuana, Cocaine, Heroin & Analgesic Use, by Gender



Gloucester County IDRC Clients' Demographic Criteria by Referral, Lifetime Drug Use, Two or More Offenses, Tobacco Use and Screening Score Cutoff

Screening Score Cuton					
	Referral Made	Lifetime Drug	2 or more Offenses	Use Tobacco Products	Screening Score Above Cutoff
GENDER Male	44.6	69.0	33.1	56.4	40.9
Female	36.8	69.9	21.9	61.1	33.6
AGE <21	17.5	77.3	4.9	63.6	57.6
21-24	31.1	66.7	16.2	55.8	46.0
25-34	36.2	68.2	23.1	59.4	48.9
35-49	52.5	69.0	43.4	56.6	49.5
50 and Over	55.0	69.2	39.8	54.9	54.1
EDUCATION Less than high school	49.3	73.4	34.7	70.1	67.1
High school graduate	49.3	72.0	34.9	64.4	55.7
Some college	37.3	71.2	25.6	56.7	48.8
College graduate or higher	32.5	59.3	24.1	42.5	34.8
RACE/ETHNICITY White	42.1	70.3	28.6	59.0	48.8
Black	39.8	65.6	35.8	53.9	52.2
Hispanic	37.3	50.0	24.5	48.2	53.6
Other	*	*	*	*	*
EMPLOYMENT STATUS Employed Full-time	38.7	67.6	28.3	52.5	44.9
Employed part-time	36.6	72.7	20.5	68.2	52.3
Unemployed/other	48.4	71.6	34.4	63.3	57.8
INCOME Under \$25,000	50.2	72.9	35.9	68.1	58.5
\$25,000-34,999	36.9	59.6	25.0	62.9	46.1
\$35,000-49,999	44.7	71.6	28.8	61.9	51.5
\$50,000 +	33.0	67.8	21.8	49.8	43.6

^{*}Numbers for this category are too small to be meaningful

Gloucester County IDRC Clients' Self-Reported Illicit Drug Use

	Lifetime	Past Year	Past 30 days	
Marijuana	65.2	11.4	2.2	
Cocaine	21.5	2.5	0.3	
Heroin	3.1	1.2	0.1	
Analgesic	20.8	7.9	2.7	
Hallucinogen	12.2	1.0	0.1	
Club Drugs	7.6	0.6	0.1	
Tranquilizer	9.2	1.9	0.6	
Sedative	14.8	6.3	2.5	
Stimulant	7.4	1.0	0.5	
Inhalant	5.9	0.5	0.1	
Methamphetamine	8.8	0.3	0.0	
Anabolic Steroids	1.7	0.1	0.1	

2009 Gloucester County IDRC Clients' City of Residence

Municipality	Number	Percent	Number Age 18-25	Percent
Aston	1	0.1	0	0
Barnsboro	1	0.1	0	0
Barrington	1	0.1	0	0
Belle Mead	1	0.1	1	0.4
Bellmawr	1	0.1	0	0
Berlin	3	0.2	0	0
Billingsport	1	0.1	0	0
Blackwood	8	0.6	1	0.4
Boothwyn	3	0.2	1	0.4
Bridgeport	1	0.1	0	0
Brookhaven	1	0.1	0	0
Camden	1	0.1	0	0
Cecil	1	0.1	0	0
Cherry Hill	2	0.2	0	0
Chester	2	0.2	0	0
Clarksboro	4	0.3	1	0.4
Clayton	39	2.9	6	2.6
Clementon	1	0.1	0	0
Collegeville	1	0.1	0	0
Collingdale	1	0.1	0	0
Collings Lake	4	0.3	2	0.8
Delanco	1	0.1	0	0.0
Deptford	84	6.2	17	7.2
Drexel Hill	2	0.2	0	0
Dunellen	1	0.2	0	0
Elmer	2	0.1	0	0
Ewan	1	0.2	0	0
Folsom	2	0.1	0	0
Franklinville	47	3.5	11	4.7
Gibbstown	21	1.6	3	1.3
Glassboro	85	6.3	22	9.4
Glen Mills	1	0.3	0	0
Glendora	2	0.1	0	0
Gloucester City	2	0.2	0	0
Greenwich	1	0.2	0	0
Grenloch	3	0.1	2	0.9
Hammonton	2	0.2	0	0.9
Harrisonville	1	0.2	0	0
Hockessin	1	0.1	0	0
	1	0.1	0	0
Kennett Square	2	0.1	0	0
Laurel Springs	1	0.2	0	0
Lindewold	1			0
Linwood		0.1	0	
Logan	9	_	1	0.4
Malaga		0.3		0.4
Mantua	43	3.2	6	2.6
Maple Shade	4 1	0.3	0	0
Marlton	2	0.1	0	
Media		0.2	0	0
Mickleton	10	0.7	2	0.9
Monroe	1	0.1	1	0.4
Monroeville	20	1.5	3	1.3
Mount Royal	9	0.7	3	1.3
Mullica	1	0.1	1	0.4
Mullica Hill	51	3.8	11	4.7

Municipality	Number	Percent	Number Age 18-25	Percent
National Park	20	1.5	3	1.3
New York	1	0.1	0	0
Newark	1	0.7	0	0
Newfield	28	2.1	3	1.3
Newtown Square	1	0.1	0	0
Ocean Grove	1	0.1	1	0.4
Paulsboro	37	2.7	2	0.9
Philadelphia	22	1.6	3	1.3
Pilesgrove	1	0.1	0	0
Pine Hill	1	0.1	0	0
Pitman	43	3.2	11	4.7
Point Pleasant	1	0.1	0	0
Prospect Park	2	0.2	0	0
Repaupo	2	0.2	0	0
Richwood	1	0.1	1	0.4
Secane	1	0.1	0	0
Sewell	160	11.8	43	18.3
Sicklerville	5	0.4	0	0
Society Hill	1	0.1	0	0
South Harrison	1	0.1	0	0
Springfield	1	0.1	0	0
Staten Island	1	0.1	0	0
Swedesboro	37	2.7	6	2.6
Thorofare	34	2.5	4	1.7
Townsend	1	0.1	0	0
Turnersville	48	3.5	4	1.7
Upper Darby	1	0.1	0	0
Verga	1	0.1	0	0
Washington	2	0.2	0	0
Wayne	1	0.1	1	0.4
Wenonah	31	2.3	5	2.1
West Chester	1	0.1	1	0.4
West Deptford	20	1.5	2	0.9
Westmont	1	0.1	0	0
Westville	65	4.8	8	3.4
Williamstown	160	11.8	20	8.5
Wilmington	7	0.5	1	0.4
Winslow	1	0.1	0	0
Woodbury	79	5.8	12	5.1
Woodbury Heights	16	1.2	2	0.9
Woolwich	18	1.3	6	2.6
TOTAL	1254		225	
TOTAL	1354		235	