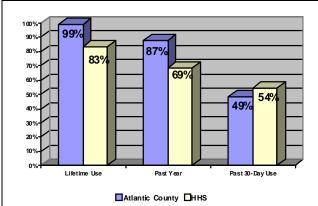
Data were collected on 874 clients in 2011 who went through the Atlantic County Intoxicated Driver Resource Center (IDRC) program or were monitored by the Atlantic County IDRC. The following tables and graphs give demographic information about these clients. Clients' reported alcohol and other drug use characteristics are also described. Information was gathered from a mandatory self-administered questionnaire given during the IDRC classes and the counselors' supplemental entries into the New Jersey Substance Abuse Monitoring System (NJSAMS).

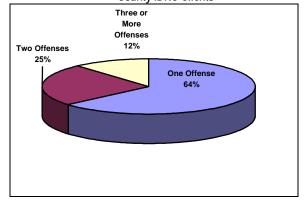
Atlantic County IDRC Client Demographics

<u> </u>	Ň	%
Gender		
Male	678	77.6
Female	196	22.4
Age		
<21 (16-20)	65	8.1
21-24	130	16.3
25-34	213	26.7
35-49	241	30.2
50 and Over	150	18.8
Race/Ethnicity		
White (non-Hispanic)	427	62.7
Black (non-Hispanic)	86	12.6
Hispanic	139	20.4
Other	29	4.3
Education		
Less than High School	94	13.9
High School Graduate	250	36.9
Some College	222	32.7
College Graduate or Higher	112	16.5
Marital Status		
Single	383	56.2
Married	99	14.5
Divorced/Separated/Other	200	29.3
Household Income		
Under \$25,000	250	36.9
\$25,000-34,999	106	15.6
\$35,000-49,999	108	15.9
Over \$50,000	214	31.6
Employment Status		
Full-Time	324	48.4
Part-Time	103	15.4
Unemployed/Other	243	36.3

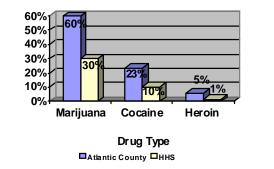
Alcohol Use by Atlantic County IDRC Clients Compared with 2009 NJ Household Survey



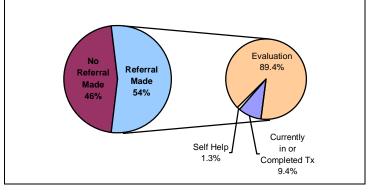




Lifetime Marijuana, Cocaine and Heroin Use by Atlantic County IDRC Clients Compared with 2009 NJ Household Survey



2011 Atlantic County Resident Referrals from IDRC



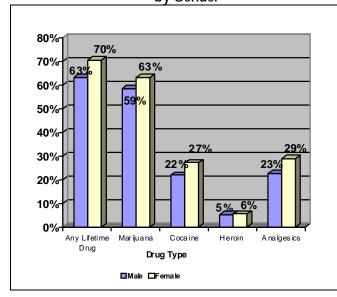
Atlantic County IDRC Clients' Demographic Criteria by Referral, Lifetime Drug Use, Two or More Offenses, Tobacco Use and Screening Score Cutoff

Clients' Treatment/Self-Help History by Screening Score and Referral Status

Treatment/Self-Help History	N	% Clients with Treatment or Self Help History who Scored 9 or more*	% Clients with Treatment or Self Help History who had Referral Made
AA in Lifetime	212	70.8	90.9
Currently in AA	91	78.0	97.8
NA Lifetime	111	81.1	91.8
Currently in NA	41	85.4	97.6
Treatment in Lifetime	166	70.5	92.1
Currently in Treatment	43	69.8	93.0

*screening score cutoff

Atlantic County IDRC Clients' Lifetime Drug Use including Marijuana, Cocaine, Heroin & Analgesic Use, by Gender



	% Referral Made	% Lifetime Drug	% 2 or more Offenses	% Use Tobacco Products	% Screening Score Above Cutoff of 9
GENDER Male	56.2	63.1	38.4	55.5	51.8
Female	47.6	70.4	29.1	59.1	41.5
AGE <21	27.7	77.1	4.8	62.5	50.0
21-24	34.9	64.1	17.3	60.8	50.5
25-34	58.0	60.7	32.6	63.8	44.4
35-49	72.2	67.3	55.6	51.0	54.8
50 and Over	74.7	62.8	57.3	48.1	47.3
EDUCATION Less than high school	56.0	46.8	35.6	53.8	50.0
High school graduate	63.8	64.4	41.8	62.8	54.0
Some college	56.6	71.2	37.4	58.1	50.5
College graduate or higher	49.6	67.9	34.2	40.2	36.6
RACE/ETHNICITY White	61.6	75.6	40.2	62.3	34.5
Black	60.0	60.5	37.7	61.6	53.5
Hispanic	46.3	36.0	31.1	37.0	52.0
Other	55.2	55.2	44.8	44.8	41.7
EMPLOYMENT STATUS Employed Full-time	53.6	60.5	39.4	47.4	42.3
Employed part-time	55.0	68.0	28.3	66.0	53.4
Unemployed/other	65.0	69.6	41.3	63.4	57.6
INCOME Under \$25,000	62.7	57.2	41.7	61.9	52.4
\$25,000-34,999	60.0	69.8	39.4	63.2	50.9
\$35,000-49,999	46.3	68.5	31.8	51.9	45.4
\$50,000 +	58.0	68.7	30.7	49.1	48.1

Atlantic County IDRC Clients' Self-Reported Illicit Drug Use

	% Lifetime	% Past Year	% Past 30 days
Marijuana	59.7	15.2	3.2
Cocaine	23.2	3.1	0.5
Heroin	5.5	1.4	0.2
Analgesic	24.2	9.5	2.7
Hallucinogen	13.5	1.0	0.0
Club Drugs	9.0	0.9	0.2
Tranquilizer	9.5	2.2	1.2
Sedative	16.6	6.9	2.4
Stimulant	6.0	0.6	0.2
Inhalant	5.4	0.2	0.2
Methamphetamine	6.5	0.3	0.2
Anabolic Steroids	2.3	0.3	0.2

Municipality	Number	Percent	Number Age 18-25	Percent
Absecon	36	4.1	5	2.6
Atlantic City	73	8.4	15	7.9
Blue Anchor	6	0.7	1	0.5
Brigantine	37	4.2	3	1.6
Bronx	1	0.1	0	0
Buena	10	1.1	2	1.1
Cologne	2	0.2	0	0
Dorothy	6	0.7	0	0
East Harbor	1	0.1	1	0.5
Eastampton	1	0.1	1	0.5
Egg Harbor City	31	3.5	10	5.2
Egg Harbor Township	151	17.3	30	15.7
Elmer	1	0.1	1	0.5
Estell Manor	3		1	0.5
Folsom	3	0.3 0.2	2	0.5
	<u> </u>			
Franklin Square		0.1 10.1	0	0 16.2
Galloway	88		31	
Hammonton	71	8.1	20	10.5
Kennett Square	1	0.1	0	0
King of Prussia	1	0.1	0	0
Landisville	9	1.0	3	1.6
Leeds Point	1	0.1	0	0
Linwood	21	2.4	3	1.6
Little Egg Harbor	1	0.1	1	0.5
Longport	3	0.3	0	0
Lower Bank	1	0.1	0	0
Margate	15	1.7	4	2.1
Mays Landing	109	12.5	18	9.4
Minotola	6	0.7	3	1.6
Mullica Township	1	0.1	0	0
Newton	1	0.1	0	0
Newtonville	6	0.7	2	1.1
Northfield	20	2.3	8	4.2
Ocean City	6	0.7	1	0.5
Ocean View	1	0.1	0	0
Pennsauken	1	0.1	0	0
Pleasantville	55	6.3	4	2.1
Pomona	3	0.3	1	0.5
Port Republic	1	0.3	0	0.5
Richland	3	0.1	0	0
Sicklerville	3 1	0.3	0	0
Smithville	3	0.1	1	0.5
	3 41	0.3 4.7	8	0.5 4.2
Somers Point	41 2			
Sweetwater	2	0.2	0	0
Trenton		0.1	0	0
Tuckerton	2	0.2	0	0
Ventnor	34	3.9	9	4.7
Weekstown	1	0.1	0	0
Wildwood	2	0.2	2	1.1

2011 Atlantic County IDRC Clients' City of Residence