

# WORK FIRST NJ

# Quarterly Progress Update September 2014


# NEW JERSEY DEPARTMENT OF HUMAN SERVICES

**Division of Family Development** 

Natasha Johnson Director



Elizabeth Connolly Acting Commissioner





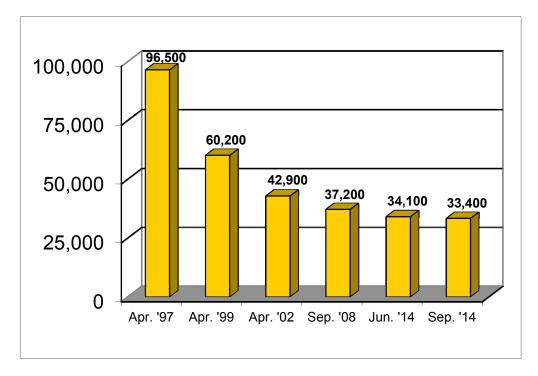
Work First New Jersey (WFNJ) Quarterly Progress Update

**Quarter Ending September 2014** 

# 1. Work First NJ Caseload

## •Temporary Assistance for Needy Families (TANF)

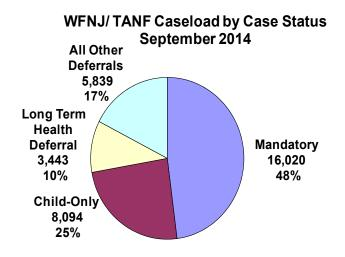
The number of families receiving WFNJ/TANF totaled approximately 33,400 as of September 2014, a slight decline from the June 2014 caseload.



# WFNJ TANF Caseload

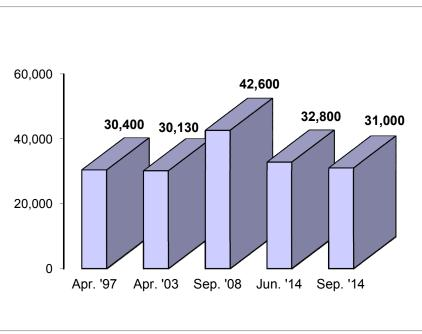
#### Client Deferrals and Exemptions

Of the total TANF caseload of 33,400, about 16,000 cases (48 percent) were those with adults in the household who must comply with WFNJ/TANF work requirements.



#### •General Assistance (GA)

As of September 2014, there were approximately 31,000 General Assistance (GA) persons aided in New Jersey.





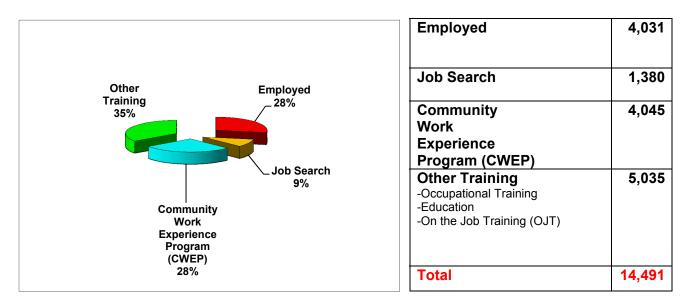
#### •Teenaged Welfare Recipients

Of the WFNJ/TANF population of 33,400 in September 2014, about 690 (2.1%) were teenaged recipients, aged 18 and 19, who were heads of their households.

## 2. Employment & Work Preparation

#### Participation of WFNJ TANF Clients in Employment-Directed Activities

For the month of September 2014, over 14,500 TANF clients were engaged in work activities. About 4,000 (28 percent) of these individuals had begun working but were still receiving a partial cash assistance payment, due to income disregards.

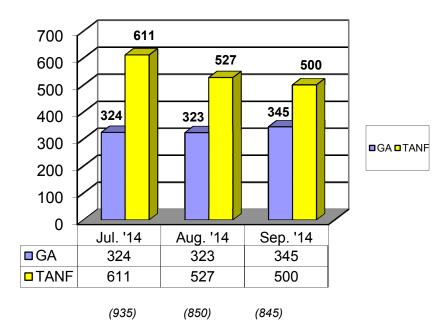


#### •Cases that met the Federal Participation Requirement

Of the people scheduled to participate in the work-directed activities, 4,694 participated at levels sufficient to satisfy federal requirements.

#### •Cases Closed Due to Employment

During the quarter, an average of about 877 WFNJ TANF and GA clients left welfare for employment each month.

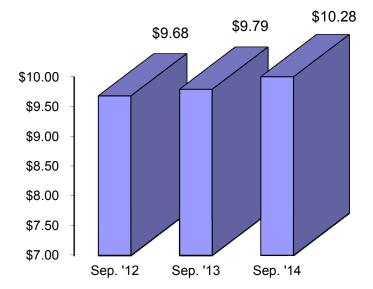


### •Major Reasons for TANF Case Closings

July to September 2014										
	Jul	Aug	Sep	Total						
Due to Employment	611	527	500	1,638						
No Eligible Children	288	211	196	695						
No Redetermination	122	70	82	274						
Moved Out of State	72	65	92	229						
All Other Closed	1,569	1,397	1,536	4,502						
(Unemployment Ins. Benefits)	55	45	39	139						
(Recipient Withdrawal)	169	153	180	502						
(Recipient Initiative)	47	22	35	104						
(Moved to Another County)	65	64	43	172						
(Unable to Verify Residence)	33	37	55	125						
(Other Closed Cases)	1,200	1,076	1,184	3,460						
Total Closed Cases	2,662	2,270	2,406	7,338						

About 28 percent of all TANF cases closed during the quarter were closed due to employment.

•Earnings of TANF Recipients During the third quarter of 2014, WFNJ TANF recipients who were working were earning an average of \$10.28 per hour.



### **Average Hourly Wages of TANF Recipients**

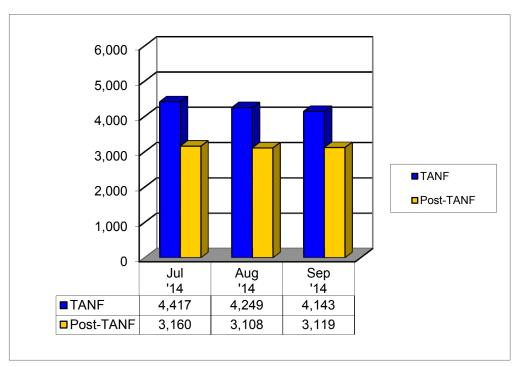
#### •Statewide Job Openings

According to the NJ Department of Labor and Workforce Development, there were 184,688 job openings statewide during the period of October 1, 2013 through September 30, 2014. The majority of positions available were in the Professional, Scientific and Technical Services category, followed by the Finance and Insurance and Administration and Support Waste Management and Remediation Services.

LWD statewide job openings					
Occupation	Openings				
Professional, Scientific	39,820				
and Technical Services					
Finance and Insurance	31,561				
Admin. & Support,	21,442				
Waste Mgt. &					
Remediation Services					
Health Care & Social	21,321				
Assistance					
Information	16,630				
Manufacturing	9,113				
Transportation and	9,063				
Warehousing					
Other Services	7,111				
Retail Trade	6,446				
Wholesale Trade	4,556				
Educational Services	3,859				
Management of	3,088				
Companies and					
Enterprises					
Accommodation and	2,864				
Food Services					
Construction	2,384				
Public Administration	1,765				
Arts, Entertainment &	1,291				
Recreation					
Real Estate and Rental	1,040				
& Leasing					
Agriculture, Forestry,	784				
Fishing & Hunting					
Utilities	483				
Mining	67				
Total	184,688				

# 3. Child Care

As of September 2014, over 4,100 WFNJ TANF clients received child care benefits. Post-TANF child care benefits were issued to nearly 3,100 families who had become employed and were no longer receiving cash assistance.



# WFNJ TANF Cases Receiving Child Care Benefits, September 2014

# 4. WFNJ Program Expenditures

The attached Appendix provides a summary of WFNJ program expenditures for the quarter.

### NOTE: ALL CHARTS AND GRAPHS HAVE BEEN DEVELOPED BY THE DIVISION OF FAMILY DEVELOPMENT.

FOR FURTHER INFORMATION REGARDING CHARTS AND GRAPHS OR PROGRAM EXPENDITURES, PLEASE CONTACT NATASHA JOHNSON, DIRECTOR, AT 609-588-2401.

THE DIVISION OF FAMILY DEVELOPMENT WORK FIRST NEW JERSEY (WFNJ) EXPENDITURES Quarter Ending September 30, 2014										
	Actual Sept. 30, 2013	Actual Dec. 31, 2013	Actual Mar. 31, 2014	Actual June 30, 2014	Estimated Sept 30, 2014	TOTAL COSTS SFY 2013 7/12 – 6/13	TOTAL COSTS CY 2013 1/13 – 12/13	TOTAL COSTS SFY 2014 7/13 – 6/14	TOTAL COSTS CY 2014 1/14 – 9/14	
(A) CASE MANAGEMENT TANF SNAP/Able Bodied Adults w/o Dependents GA	\$11,253,147 \$4,096,135 \$1,435,468	\$10,089,537 \$4,863,674 \$1,656,817	\$8,900,058 \$3,831,631 \$1,279,783	\$9,048,037 \$4,234,226 \$1,356,645	\$9,822,695 \$4,256,417 \$1,432,178	\$38,097,407 \$17,610,493 \$6,815,300	\$38,711,224 \$16,594,391 \$6,313,916	\$39,290,779 \$17,025,667 \$5,728,713	\$27,770,790 \$12,322,274 \$4,068,606	
(B) SUPPLEMENTAL SERVICE Special Initiative	\$0	\$0	\$0	\$0	\$0	\$0	\$0	\$0	\$0	
(C) CHILD CARE	\$22,360,533	\$22,559,330	\$19,298,085	\$17,989,893	\$20,551,960	\$81,757,140	\$88,024,557	\$82,207,842	\$57,839,938	
(D) TRAINING RELATED EXPENSE, PARTICIPANT ALLOW AND TRANSPORTATION BLOCK GRANT TANF SNAP GA	/ANCE \$2,837,070 \$1,298,461 \$137,807	\$2,470,762 \$1,246,050 \$113,910	\$2,427,391 \$1,059,259 \$123,990	\$2,731,138 \$1,364,320 \$115,774	\$2,616,590 \$1,242,022 \$122,870	\$10,331,195 \$4,992,566 \$569,591	\$10,408,227 \$5,172,326 \$549,673	\$10,466,362 \$4,968,089 \$491,481	\$7,775,120 \$3,665,601 \$362,634	
(E) DEPARTMENT OF LABOR AND WORK FORCE DEVEL TANF SNAP/Able Bodied Adults w/o Dependents GA	OPMENT - EMPLO \$8,793,703 \$4,295,330 \$1,363,746	YMENT AND TRAINI \$10,710,350 \$5,131,072 \$1,533,841	NG \$10,871,795 \$4,487,054 \$1,181,935	\$12,920,370 \$7,255,836 \$1,823,128	\$10,824,055 \$5,292,323 \$1,475,663	\$44,398,219 \$21,018,475 \$8,020,095	\$46,529,388 \$20,746,252 \$6,981,281	\$43,296,218 \$21,169,292 \$5,902,650	\$34,616,220 \$17,035,212 \$4,480,726	
(F) OMEGA SYSTEM	\$490,607	\$112,527	\$149,019	\$59,250	\$202,851	\$1,957,569	\$1,582,890	\$811,403	\$351,869	
TOTAL EXPENDITURES	\$58,362,008	\$60,487,871	\$53,610,000	\$58,898,617	\$57,839,624	\$235,568,050	\$241,614,125	\$231,358,496	\$170,348,241	

#### FOOTNOTES:

ACTUAL expenditures are subject to subsequent adjustment and reconciliation to be reflected on future reports.

ACTUAL expenditures for OMEGA SYSTEM have been revised to reflect actual expenditures.