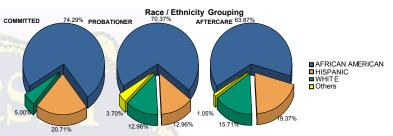


# NJ Office of the Attorney General Juvenile Justice Commission



### Juvenile Demographics and Statistics

	COMMITTED					PROBATIONER				AFTERCARE				Total	
Race/Ethnicity	N	MALE	F	EMALE		MALE		FEMALE	N	MALE	FI	EMALE		Sie	
AFRICAN AMERICAN	199	74.25%	9	75.00%	36	72.00%	2	50.009	6 115	64.61%	7	53.85%	368	70.10%	
HISPANIC	56	20.90%	2	16.67%	6	12.00%	1	25.009	6 34	19.10%	3	23.08%	102	19.43%	
WHITE	13	4.85%	1	8.33%	6	12.00%	1	25.009	6 27	15.17%	3	23.08%	51	9.71%	
Others	0	0.00%	0	0.00%	2	4.00%	0	0.00%	6 2	1.12%	0	0.00%	4	0.76%	
Total	268	100.00%	12	100.00%	50	100.00%	4	100.009	6 178	100.00%	13	100.00%	525	100.00%	

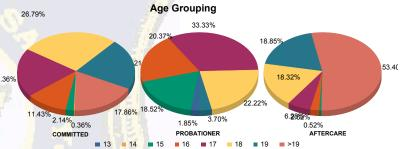


#### Age

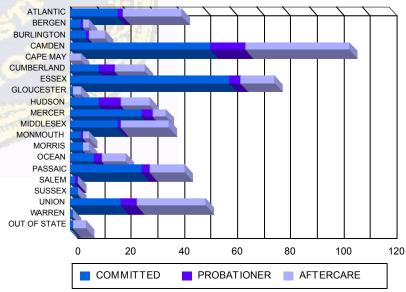
Average Age	18.24			18.08		16.60	18	17	.25	2	20.21		19.77	1	8.78
Total	268	100.00%	12	100.00%	50	100.00%	4	3	100.00%	178	100.00%	13	100.00%	525	100.00%
>19	48	17.91%	2	16.67%	0	0.00%	0	1 -	0.00%	94	52.81%	8	61.54%	152	28.95%
19	57	21.27%	2	16.67%	1	2.00%	1		25.00%	36	20.22%	0	0.00%	97	18.48%
18	71	26.49%	4	33.33%	12	24.00%	0		0.00%	33	18.54%	2	15.38%	122	23.24%
17	55	20.52%	2	16.67%	16	32.00%	2		50.00%	9	5.06%	3	23.08%	87	16.57%
16	30	11.19%	2	16.67%	10	20.00%	1		25.00%	5	2.81%	0	0.00%	48	9.14%
15	6	2.24%	0	0.00%	10	20.00%	0		0.00%	1	0.56%	0	0.00%	17	3.24%
14	1	0.37%	0	0.00%	0	0.00%	0		0.00%	0	0.00%	0	0.00%	100h	0.19%
13	0	0.00%	0	0.00%	1	2.00%	0		0.00%	0	0.00%	0	0.00%	1	0.19%

# **Sentencing County**

ATLANTIC	18	6.72%	0	0.00%	2	4.00%	0	0.00%	20	11.24%	2	15.38%	42	8.00%
BERGEN	4	1.49%	0	0.00%	1	2.00%	0	0.00%	2	1.12%	0	0.00%	7	1.33%
BURLINGTON	6	2.24%	0	0.00%	1	2.00%	0	0.00%	6	3.37%	0	0.00%	13	2.48%
CAMDEN	50	18.66%	3	25.00%	10	20.00%	3	75.00%	36	20.22%	3	23.08%	105	20.00%
CAPE MAY	0	0.00%	0	0.00%	0	0.00%	0	0.00%	3	1.69%	1	7.69%	4	0.76%
CUMBERLAND	11	4.10%	0	0.00%	6	12.00%	0	0.00%	9	5.06%	2	15.38%	28	5.33%
ESSEX	58	21.64%	2	16.67%	4	8.00%	0	0.00%	12	6.74%	1	7.69%	77	14.67%
GLOUCESTER	1	0.37%	0	0.00%	0	0.00%	0	0.00%	2	1.12%	1	7.69%	4	0.76%
HUDSON	11	4.10%	0	0.00%	8	16.00%	0	0.00%	10	5.62%	1	7.69%	30	5.71%
MERCER	24	8.96%	3	25.00%	4	8.00%	0	0.00%	5	2.81%	0	0.00%	36	6.86%
MIDDLESEX	17	6.34%	1	8.33%	1	2.00%	0	0.00%	18	10.11%	0	0.00%	37	7.05%
MONMOUTH	4	1.49%	0	0.00%	1	2.00%	0	0.00%	2	1.12%	0	0.00%	7	1.33%
MORRIS	5	1.87%	0	0.00%	0	0.00%	0	0.00%	1	0.56%	1	7.69%	7	1.33%
OCEAN	9	3.36%	0	0.00%	2	4.00%	1	25.00%	9	5.06%	0	0.00%	21	4.00%
PASSAIC	26	9.70%	1	8.33%	3	6.00%	0	0.00%	13	7.30%	0	0.00%	43	8.19%
SALEM	2	0.75%	0	0.00%	1	2.00%	0	0.00%	0	0.00%	0	0.00%	3	0.57%
SUSSEX	2	0.75%	1	8.33%	0	0.00%	0	0.00%	0	0.00%	0	0.00%	3	0.57%
UNION	18	6.72%	1	8.33%	6	12.00%	0	0.00%	25	14.04%	1	7.69%	51	9.71%
WARREN	1	0.37%	0	0.00%	0	0.00%	0	0.00%	0	0.00%	0	0.00%	1	0.19%
OUT OF STATE	1	0.37%	0	0.00%	0	0.00%	0	0.00%	5	2.81%	0	0.00%	6	1.14%
Total	268	100.00%	12	100.00%	50	100.00%	4	100.00%	178	100.00%	13	100.00%	525	100.00%



# Count of Juveniles By Sentencing County





# NJ Office of the Attorney General Juvenile Justice Commission



# Juvenile Demographics and Statistics

Current		СОММ	ITTED			PROBA	To	otal		
Grade	M	ALE	FEI	MALE	М	ALE	FE	MALE 🥒		
6	0	0.00%	0	0.00%	1	(2.00%)	0	0.00%	1	(0.30%)
8	1	(0.37%)	0	0.00%	1	(2.00%)	0	0.00%	2	(0.60%)
9	28	(10.45%)	1	(8.33%)	21	(42.00%)	0	0.00%	50	(14.97%)
10	62	(23.13%)	4	(33.33%)	14	(28.00%)	1	(25.00%)	81	(24.25%)
11	49	(18.28%)	3	(25.00%)	7	(14.00%)	2	(50.00%)	61	(18.26%)
12	39	(14.55%)	3	(25.00%)	4	(8.00%)	0	0.00%	46	(13.77%)
HSG	71	(26.49%)	0	0.00%	0	0.00%	0	0.00%	71	(21.26%)
GED	13	(4.85%)	1	(8.33%)	1	(2.00%)	0	0.00%	15	(4.49%)
Others **	5	(1.87%)	0	0.00%	1	(2.00%)	1	(25.00%)	7	(2.10%)
Total	268	(100.00%)	12	(100.00%)	50	(100.00%)	4	(100.00%)	334	(100.00%)



#### **Special Education Services**

Yes	115	(42.91%)	7	(58.33%)	20	(40.00%)	2	(50.00%)	144	(43.1 <mark>1</mark> %)
No	153	(57.09%)	5	(41.67%)	29	(58.00%)	2	(50.00%)	189	(56.59%)
Pending	0	0.00%	0	0.00%	1	(2.00%)	0	0.00%	1	(0.30%)
Total	268	(100.00%)	12	(100.00%)	50	(100.00%)	4	(100.00%)	334	(100.00%)

#### **Offense Categories**

Drug	104	(7.19%)	4	(5.71%)	9	(6.57%)	0	0.00%	117	(7.05%)	
Persons	423	(29.25%)	17	(24.29%)	40	(29.20%)	1	(16.67%)	481	(28.99%)	Р
Property	264	(18.26%)	13	(18.57%)	12	(8.76%)	0	0.00%	289	(17.42%)	Pr
Public Order	176	(12.17%)	11	(15.71%)	16	(11.68%)	1	(16.67%)	204	(12.30%)	
VOP	295	(20.40%)	17	(24.29%)	44	(32.12%)	4	(66.67%)	360	(21.70%)	
Weapons	162	(11.20%)	7	(10.00%)	15	(10.95%)	0	0.00%	184	(11.09%)	
Others Offenses	22	(1.52%)	1	(1.43%)	1	(0.73%)	0	0.00%	24	(1.45%)	We
Total *	1,446	(100.00%)	70	(100.00%)	137	(100.00%)	6	(100.00%)	1,659	(100.00%)	
											∩f

<sup>\*</sup> Juveniles may have mulitiple offenses

