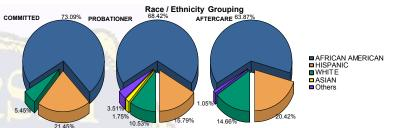


NJ Office of the Attorney General Juvenile Justice Commission



Juvenile Demographics and Statistics

		COMM	OMMITTED			PROBATIONER				AFTERCARE				Total	
Race/Ethnicity	N	IALE	F	FEMALE		MALE	FEMALE		MALE		FEMALE			i La	
AFRICAN AMERICAN	195	73.86%	6	54.55%	37	68.52%	2	66.67%	114	63.69%	8	66.67%	362	69.22%	
HISPANIC	56	21.21%	3	27.27%	8	14.81%	1	33.33%	37	20.67%	2	16.67%	107	20.46%	
WHITE	13	4.92%	2	18.18%	6	11.11%	0	0.00%	26	14.53%	2	16.67%	49	9.37%	
ASIAN	0	0.00%	0	0.00%	1	1.85%	0	0.00%	0	0.00%	0	0.00%	1	0.19%	
Others	0	0.00%	0	0.00%	2	3.70%	0	0.00%	2	1.12%	0	0.00%	4	0.76%	
Total	264	100.00%	11	100.00%	54	100.00%	3	100.00%	179	100.00%	12	100.00%	523	100.00%	



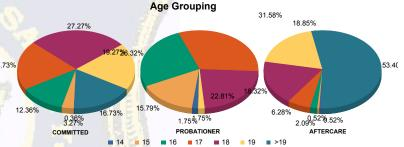
Age

14	1	0.38%	0	0.00%	1	1.85%	0	Ŋ.	0.00%	1	0.5 <mark>6%</mark>	0	0.00%	3	0.57%
15	9	3.41%	0	0.00%	9	16.67%	0		0.00%	1	0.56%	0	0.00%	19	3.63%
16	32	12.12%	2	18.18%	14	25.93%	1		33.33%	4	2.23%	0	0.00%	53	10.13%
17	54	20.45%	3	27.27%	16	29.63%	2		66.67%	10	5.59%	2	16.67%	87	16.63% ^{20.7}
18	73	27.65%	2	18.18%	13	24.07%	0		0.00%	33	18.44%	2	16.67%	123	23.52%
19	51	19.32%	2	18.18%	1	1.85%	0		0.00%	36	20.11%	0	0.00%	90	17.21%
>19	44	16.67%	2	18.18%	0	0.00%	0		0.00%	94	52.51%	8	66.67%	148	28.30%
Total	264	100.00%	11	100.00%	54	100.00%	3		100.00%	179	100.00%	12	100.00%	523	100.00%

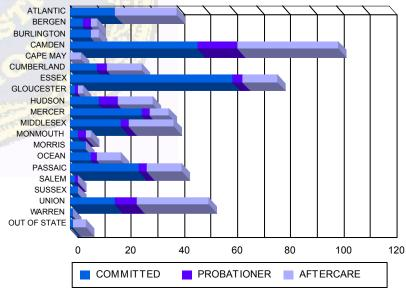
	Average Age	18.13	18.00	16.63	16.67	20.19	19.92	18.71
--	-------------	-------	-------	-------	-------	-------	-------	-------

Sentencing County

ATLANTIC BERGEN BERGEN 5 1.89% 0 0.00% 3 5.56% 0 0.00% 2 1.12% 0 0.00% 10 BURLINGTON 8 3.03% 0 0.00% 0 0.00% 0 0.00% 3 1.68% 0 0.00% 11 CAMDEN 47 17.80% 1 9.09% 13 24.07% 2 66.67% 35 19.55% 3 25.00% 10 CAPE MAY 0 0.00% 0 0.00% 0 0.00% 0 0.00% 3 1.68% 1 8.33% 4 CUMBERLAND 10 3.79% 0 0.00% 4 7.41% 0 0.00% 11 6.15% 2 16.67% 27 ESSEX 59 22.35% 2 18.18% 4 7.41% 0 0.00% 12 6.70% 1 8.33% 78 GLOUCESTER 1 0.38% 1 9.09% 1 1.85% 0 0.00% 12 6.70% 1 8.33% 37 MIDDLESEX 18 6.82% 1 9.09% 3 27.27% 3 5.56% 0 0.00% 12 6.70% 1 8.33% 37 MIDDLESEX 18 6.82% 1 9.09% 3 5.56% 0 0.00% 17 9.50% 0 0.00% 8 MONMOUTH 3 1.14% 0 0.00% 3 5.56% 0 0.00% 17 9.50% 0 0.00% 8 MORRIS 5 1.89% 1 9.09% 3 5.56% 0 0.00% 2 1.12% 0 0.00% 8 MORRIS 5 1.89% 1 9.09% 3 5.56% 0 0.00% 17 9.50% 0 0.00% 8 MORRIS 5 1.89% 1 9.09% 3 5.56% 0 0.00% 17 9.50% 0 0.00% 8 MORRIS 5 1.89% 1 9.09% 3 5.56% 0 0.00% 17 9.50% 0 0.00% 6 OCEAN 8 3.03% 0 0.00% 1 1.85% 1 33.33% 9 5.03% 0 0.00% 19 PASSAIC 25 9.47% 1 9.09% 3 5.56% 0 0.00% 13 7.26% 0 0.00% 3 SUSSEX 2 0.76% 0 0.00% 1 1.85% 0 0.00% 1 3 7.26% 0 0.00% 3 SUSSEX 2 0.76% 1 9.09% 0 0.00% 0 0.00% 0 0.00% 0 0.00% 0 0.00% 3 UNION 17 6.44% 0 0.00% 8 14.81% 0 0.00% 26 14.53% 1 8.33% 52 WARREN 1 0.38% 0 0.00% 0 0.00% 0 0.00% 0 0.00% 0 0.00% 0 0.00% 1		
BURLINGTON 8 3.03% 0 0.00% 0 0.00% 0 0.00% 3 1.68% 0 0.00% 11 CAMDEN 47 17.80% 1 9.09% 13 24.07% 2 66.67% 35 19.55% 3 25.00% 10.00% CAPE MAY 0 0.00% 0 0.00% 0 0.00% 0 0.00% 3 1.68% 1 8.33% 4 CUMBERLAND 10 3.79% 0 0.00% 4 7.41% 0 0.00% 11 6.15% 2 16.67% 27 ESSEX 59 22.35% 2 18.18% 4 7.41% 0 0.00% 12 6.70% 1 8.33% 78 GLOUCESTER 1 0.38% 1 9.09% 1 1.85% 0 0.00% 2 1.12% 0 0.00% 5 HUDSON 11 4.17% 0 0.00% 7 12.96% 0 0.00% 6 3.35% 1 8.33% 31 MERCER 24 9.09% 3 27.27% 3 5.56% 0 0.00% 6 3.35% 1 8.33% 37 MIDDLESEX 18 6.82% 1 9.09% 3 5.56% 0 0.00% 2 1.12% 0 0.00% 8 MONMOUTH 3 1.14% 0 0.00% 3 5.56% 0 0.00% 2 1.12% 0 0.00% 8 MORRIS 5 1.89% 1 9.09% 0 0.00% 0 0.00% 2 1.12% 0 0.00% 6 0.00% 0 0.0	ATLANTIC	7.65%
CAMDEN 47 17.80% 1 9.09% 13 24.07% 2 66.67% 35 19.55% 3 25.00% 10 CAPE MAY 0 0.00% 0 0.00% 0 0.00% 3 1.68% 1 8.33% 4 CUMBERLAND 10 3.79% 0 0.00% 4 7.41% 0 0.00% 11 6.15% 2 16.67% 27 ESSEX 59 22.35% 2 18.18% 4 7.41% 0 0.00% 12 6.70% 1 8.33% 78 GLOUCESTER 1 0.38% 1 9.09% 1 1.85% 0 0.00% 2 1.12% 0 0.00% 5 HUDSON 11 4.17% 0 0.00% 7 12.96% 0 0.00% 6 3.35% 1 8.33% 37 MIDDLESEX 18 6.82% 1 9.09% 3 5.56% <	BERGEN	1.91%
CAPE MAY CUMBERLAND 10 3.79% 0 0.00% 4 7.41% 0 0.00% 11 6.15% 2 16.67% 27 ESSEX 59 22.35% 2 18.18% 4 7.41% 0 0.00% 12 6.70% 1 8.33% 78 GLOUCESTER 1 0.38% 1 9.09% 1 1.85% 0 0.00% 2 1.12% 0 0.00% 5 HUDSON 11 4.17% 0 0.00% 7 12.96% 0 0.00% 12 6.70% 1 8.33% 31 MERCER 24 9.09% 3 27.27% 3 5.56% 0 0.00% 6 3.35% 1 8.33% 37 MIDDLESEX 18 6.82% 1 9.09% 3 5.56% 0 0.00% 17 9.50% 0 0.00% 8 MONMOUTH 3 1.14% 0 0.00% 3 5.56% 0 0.00% 17 9.50% 0 0.00% 8 MORRIS 5 1.89% 1 9.09% 0 0.00% 1 1.85% 1 3.33% 9 5.03% 0 0.00% 1 1.85% 1 3.33% 9 5.03% 0 0.00% 1 1 8 SALEM 2 0.76% 0 0.00% 1 1.85% 0 0.00% 0 0.00% 0 0.00% 0 0.00% 0 0.00% 0 0.00% 0 0.00% 0 0.00% 0 0.00% 0 0.00% 0 0.00% 0 0.00% 0 0.00% 1 1.85% 0 0.00% 0 0.00% 0 0.00% 0 0.00% 0 0.00% 0 0.00% 0 0.00% 1 1 8 3.33% 1 8 3.33% 9 5.03% 0 0.00% 1 1 8 3.33% 9 5.03% 0 0.00% 1 1 8 3.33% 1 8 3 3 4 4 7.41% 0 0.00% 1 1 8 3.33% 9 5.03% 0 0.00% 1 1 8 8 8 8 8 8 8 8 8 8 8	BURLINGTON	2.10%
CUMBERLAND 10 3.79% 0 0.00% 4 7.41% 0 0.00% 11 6.15% 2 16.67% 27 ESSEX 59 22.35% 2 18.18% 4 7.41% 0 0.00% 12 6.70% 1 8.33% 78 GLOUCESTER 1 0.38% 1 9.09% 1 1.85% 0 0.00% 2 1.12% 0 0.00% 5 HUDSON 11 4.17% 0 0.00% 7 12.96% 0 0.00% 12 6.70% 1 8.33% 31 MERCER 24 9.09% 3 27.27% 3 5.56% 0 0.00% 6 3.35% 1 8.33% 37 MIDDLESEX 18 6.82% 1 9.09% 3 5.56% 0 0.00% 17 9.50% 0 0.00% 39 MONMOUTH 3 1.14% 0 0.00% 3 5.56% 0 0.00% 2 1.12% 0 0.00% 8 MORRIS 5 1.89% 1 9.09% 0 0.00% 0 0.00% 0 0.00% 0 0.00% 6 OCEAN 8 3.03% 0 0.00% 1 1.85% 1 33.33% 9 5.03% 0 0.00% 6 OCEAN 8 3.03% 0 0.00% 1 1.85% 1 33.33% 9 5.03% 0 0.00% 19 PASSAIC 25 9.47% 1 9.09% 3 5.56% 0 0.00% 13 7.26% 0 0.00% 42 SALEM 2 0.76% 0 0.00% 1 1.85% 0 0.00% 1 7.26% 0 0.00% 3 SUSSEX 2 0.76% 1 9.09% 0 0.00% 0 0.00% 0 0.00% 0 0.00% 0 0.00% 3 UNION 17 6.44% 0 0.00% 8 14.81% 0 0.00% 26 14.53% 1 8.33% 552 WARREN 1 0.38% 0 0.00% 0 0.00% 0 0.00% 0 0.00% 0 0.00% 1 8.33% 52	CAMDEN	19.31%
ESSEX 59 22.35% 2 18.18% 4 7.41% 0 0.00% 12 6.70% 1 8.33% 78 GLOUCESTER 1 0.38% 1 9.09% 1 1.85% 0 0.00% 2 1.12% 0 0.00% 5 HUDSON 11 4.17% 0 0.00% 7 12.96% 0 0.00% 12 6.70% 1 8.33% 31 MERCER 24 9.09% 3 27.27% 3 5.56% 0 0.00% 6 3.35% 1 8.33% 37 MIDDLESEX 18 6.82% 1 9.09% 3 5.56% 0 0.00% 17 9.50% 0 0.00% 3 MONMOUTH 3 1.14% 0 0.00% 3 5.56% 0 0.00% 2 1.12% 0 0.00% 8 MORRIS 5 1.89% 1 9.09% 0 0.00% 0 0.00% 0 0.00% 0 0.00% 0 0.00% 6 OCEAN 8 3.03% 0 0.00% 1 1.85% 1 33.33% 9 5.03% 0 0.00% 6 OCEAN 8 3.03% 0 0.00% 1 1.85% 1 33.33% 9 5.03% 0 0.00% 19 PASSAIC 25 9.47% 1 9.09% 3 5.56% 0 0.00% 13 7.26% 0 0.00% 19 SALEM 2 0.76% 0 0.00% 1 1.85% 0 0.00% 1 7.26% 0 0.00% 3 SUSSEX 2 0.76% 1 9.09% 0 0.00% 0 0.00% 0 0.00% 0 0.00% 0 0.00% 3 UNION 17 6.44% 0 0.00% 8 14.81% 0 0.00% 26 14.53% 1 8.33% 52 WARREN 1 0.38% 0 0.00% 0 0.00% 0 0.00% 0 0.00% 0 0.00% 1	CAPE MAY	0.76%
GLOUCESTER 1 0.38% 1 9.09% 1 1.85% 0 0.00% 2 1.12% 0 0.00% 5 HUDSON 11 4.17% 0 0.00% 7 12.96% 0 0.00% 12 6.70% 1 8.33% 31 MERCER 24 9.09% 3 27.27% 3 5.56% 0 0.00% 6 3.35% 1 8.33% 37 MIDDLESEX 18 6.82% 1 9.09% 3 5.56% 0 0.00% 17 9.50% 0 0.00% 3 90 MONMOUTH 3 1.14% 0 0.00% 3 5.56% 0 0.00% 2 1.12% 0 0.00% 8 MORRIS 5 1.89% 1 9.09% 0 0.00% 0 0.00% 0 0.00% 0 0.00% 0 0.00% 6 OCEAN 8 3.03% 0 0.00% 1 1.85% 1 33.33% 9 5.03% 0 0.00% 19 PASSAIC 25 9.47% 1 9.09% 3 5.56% 0 0.00% 13 7.26% 0 0.00% 19 SALEM 2 0.76% 0 0.00% 1 1.85% 0 0.00% 1 7.26% 0 0.00% 3 SUSSEX 2 0.76% 1 9.09% 0 0.00% 0 0.00% 0 0.00% 0 0.00% 0 0.00% 3 UNION 17 6.44% 0 0.00% 8 14.81% 0 0.00% 26 14.53% 1 8.33% 52 WARREN 1 0.38% 0 0.00% 0 0.00% 0 0.00% 0 0.00% 1 8.33% 52	CUMBERLAND	5.16%
HUDSON 11 4.17% 0 0.00% 7 12.96% 0 0.00% 12 6.70% 1 8.33% 31 MERCER 24 9.09% 3 27.27% 3 5.56% 0 0.00% 6 3.35% 1 8.33% 37 MIDDLESEX 18 6.82% 1 9.09% 3 5.56% 0 0.00% 17 9.50% 0 0.00% 39 MONMOUTH 3 1.14% 0 0.00% 3 5.56% 0 0.00% 2 1.12% 0 0.00% 8 MORRIS 5 1.89% 1 9.09% 0 0.00% 0 0.00% 0 0.00% 0 0.00% 0 0.00% 0 0.00% 0 0.00% 0 0.00% 0 0.00% 0 0.00% 0 0.00% 0 0.00% 0 0.00% 0 0.00% 0 0.00% 0	ESSEX	14.91%
MERCER 24 9.09% 3 27.27% 3 5.56% 0 0.00% 6 3.35% 1 8.33% 37 MIDDLESEX 18 6.82% 1 9.09% 3 5.56% 0 0.00% 17 9.50% 0 0.00% 39 MONMOUTH 3 1.14% 0 0.00% 3 5.56% 0 0.00% 2 1.12% 0 0.00% 8 MORRIS 5 1.89% 1 9.09% 0 0.00%	GLOUCESTER	0.96%
MIDDLESEX 18 6.82% 1 9.09% 3 5.56% 0 0.00% 17 9.50% 0 0.00% 3 39 MONMOUTH 3 1.14% 0 0.00% 3 5.56% 0 0.00% 2 1.12% 0 0.00% 8 MORRIS 5 1.89% 1 9.09% 0 0.00% 0 0.00% 0 0.00% 0 0.00% 0 0.00% 0 0.00% 0 0.00% 0 0.00% 0 0.00% 0 0.00% 0 0.00% 0 0.00% 0 0.00% 0 0.00% 0 0.00% 0 0.00% 0 0.00% 0 0.00% 1 1 0 0 0 0.00% 1 1 0 0 0 0 0 0 0 0 0 0 0 0 0 0 0 0 0 0 0	HUDSON	5.93%
MONMOUTH 3 1.14% 0 0.00% 3 5.56% 0 0.00% 2 1.12% 0 0.00% 8 MORRIS 5 1.89% 1 9.09% 0 0.00% 0 0.00% 0 0.00% 0 0.00% 0 0.00% 0 0.00% 0 0.00% 6 OCEAN 8 3.03% 0 0.00% 1 1.85% 1 33.33% 9 5.03% 0 0.00% 19 PASSAIC 25 9.47% 1 9.09% 3 5.56% 0 0.00% 13 7.26% 0 0.00% 42 SALEM 2 0.76% 0 0.00% 1 1.85% 0 0.00% 0 0.00% 0 0.00% 0 0.00% 0 0.00% 0 0.00% 0 0.00% 0 0.00% 0 0.00% 0 0.00% 0 0.00% 0 0.00	MERCER	7.07%
MORRIS 5 1.89% 1 9.09% 0 0.00% 0 0.00% 0 0.00% 0 0.00% 6 0.00% 0 0.00% 0 0.00% 6 0.00% 0 0.00% 6 0.00% 1 1 33.33% 9 5.03% 0 0.00% 1 1 9.09% 3 5.56% 0 0.00% 13 7.26% 0 0.00% 42 SALEM 2 0.76% 0 0.00% 1 1.85% 0 0.00% 0	MIDDLESEX	7.46%
OCEAN 8 3.03% 0 0.00% 1 1.85% 1 33.33% 9 5.03% 0 0.00% 19 PASSAIC 25 9.47% 1 9.09% 3 5.56% 0 0.00% 13 7.26% 0 0.00% 42 SALEM 2 0.76% 0 0.00% 1 1.85% 0 0.00% 0 0.00% 0 0.00% 0 0.00% 0 0.00% 0 0.00% 0 0.00% 0 0.00% 0 0.00% 0 0.00% 3 UNION 17 6.44% 0 0.00% 0 0.00% 0 0.00% 0 0.00% 0 0.00% 0 0.00% 0 0.00% 0 0.00% 0 0.00% 0 0.00% 0 0.00% 0 0.00% 0 0.00% 0 0.00% 0 0.00% 0 0.00% 0 0.00% 0 </td <td>MONMOUTH</td> <td>1.53%</td>	MONMOUTH	1.53%
PASSAIC 25 9.47% 1 9.09% 3 5.56% 0 0.00% 13 7.26% 0 0.00% 42 SALEM 2 0.76% 0 0.00% 1 1.85% 0 0.00% 0 0.00% 0 0.00% 0 0.00% 0 0.00% 0 0.00% 0 0.00% 0 0.00% 0 0.00% 0 0.00% 3 UNION 17 6.44% 0 0.00% 8 14.81% 0 0.00% 26 14.53% 1 8.33% 52 WARREN 1 0.38% 0 0.00% 0 0.00% 0 0.00% 0 0.00% 0 0.00% 0 0.00% 0 0.00% 0 0.00% 0 0.00% 0 0.00% 0 0.00% 0 0.00% 0 0.00% 0 0.00% 0 0.00% 0 0.00% 0 0.00%	MORRIS	1.15%
SALEM 2 0.76% 0 0.00% 1 1.85% 0 0.00% 0 0.00% 0 0.00% 3 SUSSEX 2 0.76% 1 9.09% 0 0.00% 0 0.00% 0 0.00% 0 0.00% 0 0.00% 0 0.00% 3 UNION 17 6.44% 0 0.00% 8 14.81% 0 0.00% 26 14.53% 1 8.33% 52 WARREN 1 0.38% 0 0.00% 0 <td>OCEAN</td> <td>3.63%</td>	OCEAN	3.63%
SUSSEX 2 0.76% 1 9.09% 0 0.00%<	PASSAIC	8.03%
UNION 17 6.44% 0 0.00% 8 14.81% 0 0.00% 26 14.53% 1 8.33% 52 WARREN 1 0.38% 0 0.00% 0 0.00% 0 0.00% 0 0.00% 0	SALEM	0.57%
WARREN 1 0.38% 0 0.00% 0 0.00% 0 0.00% 0 0.00% 0 0.00% 1	SUSSEX	0.57%
WARKER	UNION	9.94%
	WARREN	0.19%
OUT OF STATE 1 0.38% 0 0.00% 0 0.00% 0 0.00% 5 2.79% 0 0.00% 6	OUT OF STATE	1.15%
Total 264 100.00% 11 100.00% 54 100.00% 3 100.00% 179 100.00% 12 100.00% 52	Total	100.00%



Count of Juveniles By Sentencing County



Others **

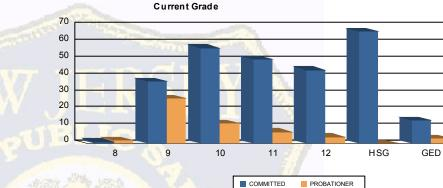


NJ Office of the Attorney General Juvenile Justice Commission



Juvenile Demographics and Statistics

Current		СОММ	ITTED			PROBA	To	Total		
Grade	MALE		FEMALE		М	ALE	FEI	MALE 🦯	The same of the sa	
8	1	(0.38%)	0	0.00%	2	(3.70%)	0	0.00%	3	(0.90%)
9	35	(13.26%)	2	(18.18%)	26	(48.15%)	1	(33.33%)	64	(19.28%)
10	55	(20.83%)	2	(18.18%)	11	(20.37%)	1	(33.33%)	69	(20.78%)
11	48	(18.18%)	2	(18.18%)	6	(11.11%)	1	(33.33%)	57	(17.17%)
12	41	(15.53%)	3	(27.27%)	4	(7.41%)	0	0.00%	48	(14.46%)
HSG	66	(25.00%)	1	(9.09%)	0	0.00%	0	0.00%	67	(20.18%)
GED	13	(4.92%)	1	(9.09%)	3	(5.56%)	0	0.00%	17	(5.12%)
Others **	5	(1.89%)	0	0.00%	2	(3.70%)	0	0.00%	7	(2.11%)
Total	264	(100.00%)	11	(100.00%)	54	(100.00%)	3	(100.00%)	332	(100.00%)



** Includes Aged Out Juveniles and Pending Records

Special Education Services

Yes	110	(41.67%)	5	(45.45%)	24	(44.44%)	2	(66.67%)	141	(42.47%)
No	152	(57.58%)	6	(54.55%)	28	(51.85%)	1	(33.33%)	187	(56.33%)
Pending	2	(0.76%)	0	0.00%	2	(3.70%)	0	0.00%	4	(1.20%)
Total	264	(100.00%)	11	(100.00%)	54	(100.00%)	3	(100.00%)	332	(100.00%)

Offense Categories

Drug	107	(7.40%)	4	(5.97%)	9	(7.20%)	0	0.00%	120	(7.30%)	
Persons	421	(29.13%)	16	(23.88%)	31	(24.80%)	1	(16.67%)	469	(28.55%)	Р
Property	259	(17.92%)	13	(19.40%)	11	(8.80%)	0	0.00%	283	(17.22%)	Pr
Public Order	182	(12.60%)	10	(14.93%)	14	(11.20%)	1	(16.67%)	207	(12.60%)	-
VOP	295	(20.42%)	16	(23.88%)	47	(37.60%)	4	(66.67%)	362	(22.03%)	
Weapons	161	(11.14%)	7	(10.45%)	13	(10.40%)	0	0.00%	181	(11.02%)	
Others Offenses	20	(1.38%)	1	(1.49%)	0	0.00%	0	0.00%	21	(1.28%)	We
Total *	1,445	(100.00%)	67	(100.00%)	125	(100.00%)	6	(100.00%)	1,643	(100.00%)	C
	-				-						_ Off



