

NJ Office of the Attorney General Juvenile Justice Commission



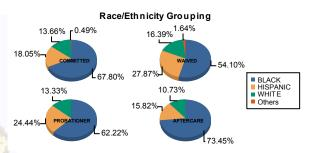
Juvenile Demographics and Statistics

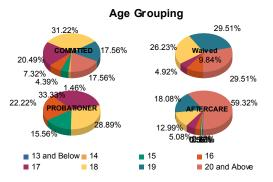
Race/	COMMITTED					WAI	/ED		PROBATIONER					AFTER	Total			
Ethnicity	MALE		F	EMALE		MALE		FEMALE		MALE	-	FEMALE	MALE		FEMALE			
BLACK	129	69.35%	10	52.63%	32	53.33%	1	100.00%	27	61.36%	1	100.00%	128	73.99%	2	50.00%	330	67.62%
HISPANIC	36	19.35%	1	5.26%	17	28.33%	0	0.00%	11	25.00%	0	0.00%	27	15.61%	1	25.00%	93	19.06%
WHITE	20	10.75%	8	42.11%	10	16.67%	0	0.00%	6	13.64%	0	0.00%	18	10.40%	1	25.00%	63	12.91%
Others	1	0.54%	0	0.00%	1	1.67%	0	0.00%	0	0.00%	0	0.00%	0	0.00%	0	0.00%	2	0.41%
Total	186	100.00%	19	100.00%	60	100.00%	1	100.00%	44	100.00%	1	100.00%	173	100.00%	4	100.00%	488	100.00%
			-			2 6	_		-		-							-

Age																		
13 and Below	0	0.00%	0	0.00%	0	0.00%	0	0.00%	0	0.00%	0	0.00%	1	0.58%	0	0.00%	1	0.20%
14	2	1.08%	1	5.26%	0	0.00%	0	0.00%	0	0.00%	0	0.00%	1	0.58%	0	0.00%	4	0.82%
15	8	4.30%	1	5.26%	0	0.00%	0	0.00%	7	15.91%	0	0.00%	1	0.58%	0	0.00%	17	3.48%
16	14	7.53%	1	5.26%	6	10.00%	0	0.00%	10	22.73%	0	0.00%	5	2.89%	0	0.00%	36	7.38%
17	36	19.35%	6	31.58%	3	5.00%	0	0.00%	14	31.82%	1	100.00%	9	5.20%	0	0.00%	69	14.14%
18	61	32.80%	3	15.79%	16	26.67%	0	0.00%	13	29.55%	0	0.00%	23	13.29%	0	0.00%	116	23.77%
19	36	19.35%	0	0.00%	17	28.33 <mark>%</mark>	1	100.00%	0	0.00%	0	0.00%	32	18.50%	0	0.00%	86	17.62%
20 and Above	29	15.59%	7	36.84%	18	30.00 <mark>%</mark>	0	0.00%	0	0.00%	0	0.00%	101	58.38%	4	100.00%	159	32.58%
Total	186	100.00%	19	100.00%	60	100.00%	1	100.00%	44	<mark>100.00%</mark>	1	100.00%	173	100.00%	4	100.00%	488	100.00%
Average Age	18	8.15		18.05		18.77		19.00		16.75	TE	17.00		20.25		23.25		18.88

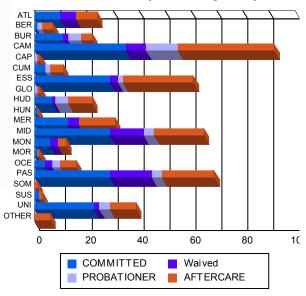
Son	tenc	ina	Cou	intv
OCH	CIIC	mg	000	iii ty

ATL	10	5.38%	0	0.00%	6	10.00%	0	0.00%	0	0.00%	0	0.00%	7	4.05%	1	25.00%	24	4.92%
BER	1	0.54%	0	0.00%	0	0.00%	0	0.00%	2	4.55%	0	0.00%	4	2.31%	0	0.00%	7	1.43%
BUR	9	4.84%	2	10.53%	2	3.33%	0	0.00%	5	11.36%	0	0.00%	4	2.31%	0	0.00%	22	4.51%
САМ	32	17.20%	3	15.79%	7	11.67%	1	100.00%	12	27.27%	0	0.00%	37	21.39%	0	0.00%	92	18.85%
САР	0	0.00%	0	0.00%	0	0.00%	0	0.00%	1	2.27%	0	0.00%	1	0.58%	0	0.00%	2	0.41%
СЛМ	3	1.61%	1	5.26%	0	0.00%	0	0.00%	2	4.55%	0	0.00%	5	2.89%	0	0.00%	11	2.25%
ESS	29	15.59%	0	0.00%	3	5.00%	0	0.00%	2	4.55%	0	0.00%	26	15.03%	1	25.00%	61	12.50%
GLO	0	0.00%	0	0.00%	0	0.00%	0	0.00%	1	2.27%	0	0.00%	1	0.58%	0	0.00%	2	0.41%
HUD	7	3.76%	0	0.00%	1	1.67%	0	0.00%	5	11.36%	0	0.00%	9	5.20%	0	0.00%	22	4.51%
HUN	1	0.54%	0	0.00%	0	0.00%	0	0.00%	0	0.00%	0	0.00%	0	0.00%	0	0.00%	1	0.20%
MER	11	5.91%	2	10.53%	4	6.67%	0	0.00%	0	0.00%	0	0.00%	14	8.09%	0	0.00%	31	6.35%
MID	25	13.44%	4	21.05%	13	21.67%	0	0.00%	3	6.82%	1	100.00%	19	10.98%	0	0.00%	65	13.32%
MON	6	3.23%	0	0.00%	3	5.00%	0	0.00%	0	0.00%	0	0.00%	3	1.73%	0	0.00%	12	2.46%
MOR	1	0.54%	0	0.00%	0	0.00%	0	0.00%	0	0.00%	0	0.00%	1	0.58%	0	0.00%	2	0.41%
OCE	4	2.15%	0	0.00%	3	5.00%	0	0.00%	3	6.82%	0	0.00%	6	3.47%	0	0.00%	16	3.28%
PAS	25	13.44%	4	21.05%	16	26.67%	0	0.00%	4	9.09%	0	0.00%	19	10.98%	1	25.00%	69	14.14%
SOM	0	0.00%	0	0.00%	0	0.00%	0	0.00%	0	0.00%	0	0.00%	1	0.58%	0	0.00%	1	0.20%
SUS	1	0.54%	1	5.26%	0	0.00%	0	0.00%	0	0.00%	0	0.00%	1	0.58%	0	0.00%	3	0.61%
UNI	21	11.29%	2	10.53%	2	3.33%	0	0.00%	4	9.09%	0	0.00%	9	5.20%	1	25.00%	39	7.99%
OTHER	0	0.00%	0	0.00%	0	0.00%	0	0.00%	0	0.00%	0	0.00%	6	3.47%	0	0.00%	6	1.23%
Total	186	100.00%	19	100.00%	60	100.00%	1	100.00%	44	100.00%	1	100.00%	173	100.00%	4	100.00%	488	100.00%
	1																	





Count of Juveniles By Sentencing County





NJ Office of the Attorney General Juvenile Justice Commission



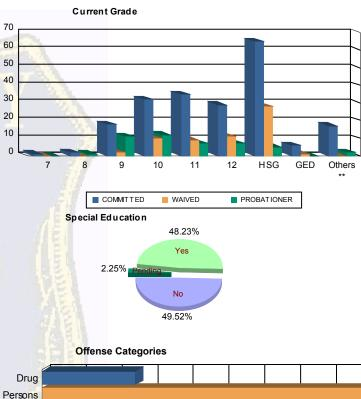
Juvenile Demographics and Statistics

Current		COMN	ITTED			WAIV	/ED			PROBAT	2	Total			
Grade	M	ALE	FE	MALE	M	ALE	FE	MALE	M	ALE	FE	MALE			7
7	0	0.00%	1	(5.26%)	0	0.00%	0	0.00%	0	0.00%	0	0.00%	1	(0.32%)	6
8	2	(1.08%)	0	0.00%	0	0.00%	0	0.00%	1	(2.27%)	0	0.00%	3	(0.96%)	E
9	13	(6.99%)	5	(26.32%)	2	(3.33%)	0	0.00%	11	(25.00%)	0	0.00%	31	(9.97%)	4
10	28	(15.05%)	4	(21.05%)	10	(16.67%)	0	0.00%	12	(27.27%)	0	0.00%	54	(17.36%)	
11	34	(18.28%)	1	(5.26%)	9	(15.00%)	0	0.00%	7	(15.91%)	0	0.00%	51	(16.40%)	3
12	28	(15.05%)	1	(5.26%)	11	(18.33%)	0	0.00%	6	(13.64%)	1	(100.00%)	47	(15.11%)	2
HSG	60	(32.26%)	5	(26.32%)	27	(45.00%)	1	(100.00%)	5	(11.36%)	0	0.00%	98	(31.51%)	1
GED	6	(3.23%)	0	0.00%	1	(1.67%)	0	0.00%	0	0.00%	0	0.00%	7	(2.25%)	
Others **	15	(8.06%)	2	(10.53%)	0	0.00%	0	0.00%	2	(4.55%)	0	0.00%	19	(6.11%)	
Total	186	(100.00%)	19	(100.00%)	60	(100.00%)	1	(100.00%)	44	(100.00%)	1	(100.00%)	311	(100.00%)	



Special Education Services

	•								and the second se		the second se				
	Yes	87	(46.77%)	6	(31.58%)	31	(51.67%)	1	(100.00%)	25	(56.82%)	0	0.00%	150) <mark>(48.23%)</mark>
	No	94	(50.54%)	13	(68.42%)	29	(48.33%)	0	0.00%	17	(38.64%)	1	(100.00%)	154	1 <mark>(49.52%)</mark>
	Pendina	5	(2.69%)	0	0.00%	0	0.00%	0	0.00%	2	(4.55%)	0	0.00%		7 (2.25%)
Ī	Total	186	(100.00%)	19	(100.00%)	60	(100.00%)	1	(100.00%)	44	(100.00%)	1	(100.00%)	31	1 (100.00%)



Offense Categories

6 3 0 5	(8.75%) (28.32%) (16.52%) (13.63%)	7 15 12 13	(10.00%) (21.43%) (17.14%) (18.57%)	58	(4.95%) (57.43%) (5.94%) (7.92%)	0 1 0 0	0.00% (100.00%) 0.00% 0.00%	12 29 17	(10.91%) (26.36%) (15.45%)	0 1 0	0.00% (50.00%) 0.00%	130 447 235	(8.70%) (29.90%) (15.72%)
D 5	(16.52%) (13.63%)	12	(17.14%)	6	(5.94%)		0.00%	17	(15.45%)	1 0	0.00%	235	(15.72%)
5	(13.63%)	. –	` 1	-						0			· · ·
	· 1	13	(18.57%)	8	(7.92%)	0	0.00%	10	(44 000()				
2						0	0.00%	13	(11.82%)	0	0.00%	199	(13.31%)
2	(19.98%)	15	(21.43%)	6	(5.94%)	0	0.00%	28	(25.45%)	1	(50.00%)	292	(19.53%
3	(11.81%)	7	(10.00%)	18	(17.82%)	0	0.00%	8	(7.27%)	0	0.00%	176	(11.77%
2	(0.99%)	1	(1.43%)	0	0.00%	0	0.00%	3	(2.73%)	0	0.00%	16	(1.07%
1 ((100.00%)	70	(100.00%)	101	(100.00%)	1	(100.00%)	110	(100.00%)	2	(100.00%)	1,495	(100.00%
	2	2 (0.99%)	2 (0.99%) 1	2 (0.99%) 1 (1.43%)	2 (0.99%) 1 (1.43%) 0	2 (0.99%) 1 (1.43%) (0 0.00%	2 (0.99%) 1 (1.43%) 0 0.00% 0	2 (0.99%) 1 (1.43%) 0 0.00% 0 0.00%	2 (0.99%) 1 (1.43%) 0 0.00% 0 0.00% 3	2 (0.99%) 1 (1.43%) 0 0.00% 0 0.00% 3 (2.73%)	2 (0.99%) 1 (1.43%) 0 0.00% 0 0.00% 3 (2.73%) 0	2 (0.99%) 1 (1.43%) 0 0.00% 0 0.00% 3 (2.73%) 0 0.00%	2 (0.99%) 1 (1.43%) 0 0.00% 0 0.00% 3 (2.73%) 0 0.00% 16

* Juveniles may have mulitiple offenses

