

NJ Office of the Attorney General Juvenile Justice Commission



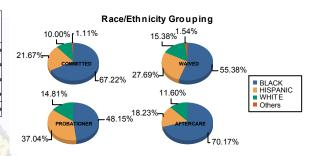
Juvenile Demographics and Statistics

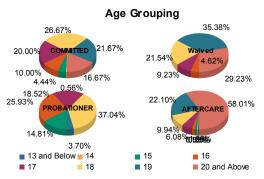
Race/		COMM	ITTED			WAI	'ED			PROBAT	ION	ER		AFTER	Total			
Ethnicity	M	IALE	F	EMALE		MALE		FEMALE		MALE	_	FEMALE	100	ALE	F	EMALE		
BLACK	114	67.46%	7	63.64%	35	54.69%	1	100.00%	12	46.15%	1	100.00%	123	71.10%	4	50.00%	297	65.56%
HISPANIC	38	22.49%	1	9.09%	18	28.13%	0	0.00%	10	38.46%	0	0.00%	32	18.50%	1	12.50%	100	22.08%
WHITE	15	8.88%	3	27.27%	10	15.63%	0	0.00%	4	15.38%	0	0.00%	18	10.40%	3	37.50%	53	11.70%
Others	2	1.18%	0	0.00%	1	1.56%	0	0.00%	0	0.00%	0	0.00%	0	0.00%	0	0.00%	3	0.66%
Total	169	100.00%	11	100.00%	64	100.00%	1	100.00%	26	100.00%	1	100.00%	173	100.00%	8	100.00%	453	100.00%
						10 E			_		1							

0	0.00%	0	0.00%	0	0.00%	0	0.00%	0	0.00%	0	0.00%	1	0.58%	0	0.00%	1	0.22%
1	0.59%	0	0.00%	0	0.00%	0	0.00%	0	0.00%	0	0.00%	0	0.00%	1	12.50%	2	0.44%
7	4.14%	1	9.09%	0	0.00%	0	0.00%	4	15.38%	0	0.00%	2	1.16%	0	0.00%	14	3.09%
18	10.65%	0	0.00%	3	4.69%	0	0.00%	7	26.92%	0	0.00%	3	1.73%	0	0.00%	31	6.84%
32	18.93%	4	36.36%	6	9.38%	0	0.00%	5	19.23%	0	0.00%	10	5.78%	1	12.50%	58	12.80%
45	26.63%	3	27.27%	14	21.88%	0	0.00%	9	34.62%	1	100.00%	17	9.83%	1	12.50%	90	19.87%
39	23.08%	0	0.00%	23	35.94 <mark>%</mark>	0	0.00%	1	3.85%	0	0.00%	40	23.12%	0	0.00%	103	22.74%
27	15.98%	3	27.27%	18	28.13 <mark>%</mark>	1	100.00%	0	0.00%	0	0.00%	100	57.80%	5	<mark>62.5</mark> 0%	154	34.00%
169	100.00%	11	100.00%	64	100.00%	1	100.00%	26	100.00%	1	100.00%	173	100.00%	8	100.00%	453	100.00%
1	8.19		17.91		18.89		20.00		16.85	1 F	18.00	2	0.27	10	20.13	- 07	19.04
	1 7 18 32 45 39 27 169	1 0.59% 7 4.14% 18 10.65% 32 18.93% 45 26.63% 39 23.08% 27 15.98%	1 0.59% 0 7 4.14% 1 18 10.65% 0 32 18.93% 4 45 26.63% 3 39 23.08% 0 27 15.98% 3 169 100.00% 11	1 0.59% 0 0.00% 7 4.14% 1 9.09% 18 10.65% 0 0.00% 32 18.93% 4 36.36% 45 26.63% 3 27.27% 39 23.08% 0 0.00% 27 15.98% 3 27.27% 169 100.00% 11 100.00%	1 0.59% 0 0.00% 0 7 4.14% 1 9.09% 0 18 10.65% 0 0.00% 3 32 18.93% 4 36.36% 6 45 26.63% 3 27.27% 14 39 23.08% 0 0.00% 23 27 15.98% 3 27.27% 18 169 100.00% 11 100.00% 64	1 0.59% 0 0.00% 0 0.00% 7 4.14% 1 9.09% 0 0.00% 18 10.65% 0 0.00% 3 4.69% 32 18.93% 4 36.36% 6 9.38% 45 26.63% 3 27.27% 14 21.88% 39 23.08% 0 0.00% 23 35.94% 27 15.98% 3 27.27% 18 28.13% 169 100.00% 11 100.00% 64 100.00%	1 0.59% 0 0.00% 0 0.00% 0 7 4.14% 1 9.09% 0 0.00% 0 18 10.65% 0 0.00% 3 4.69% 0 32 18.93% 4 36.36% 6 9.38% 0 45 26.63% 3 27.27% 14 21.88% 0 39 23.08% 0 0.00% 23 35.94% 0 27 15.98% 3 27.27% 18 28.13% 1 169 100.00% 11 100.00% 64 100.00% 1	1 0.59% 0 0.00% 0	1 0.59% 0 0.00% 0 0.00% 0 0.00% 0 7 4.14% 1 9.09% 0 0.00% 0 0.00% 4 18 10.65% 0 0.00% 3 4.89% 0 0.00% 7 32 18.93% 4 36.36% 6 9.38% 0 0.00% 5 45 26.63% 3 27.27% 14 21.88% 0 0.00% 1 39 23.08% 0 0.00% 23 35.94% 0 0.00% 1 27 15.98% 3 27.27% 18 28.13% 1 100.00% 0 169 100.00% 11 100.00% 64 100.00% 1 100.00% 26	1 0.59% 0 0.00% 0 0.00% 0 0.00% 0 0.00% 0 0.00% 0 0.00% 0 0.00% 0 0.00% 0 0.00% 0 0.00% 0 0.00% 0 0.00% 4 15.38% 18 10.65% 0 0.00% 3 4.69% 0 0.00% 7 26.92% 32 18.93% 4 36.36% 6 9.38% 0 0.00% 5 19.23% 45 26.63% 3 27.27% 14 21.88% 0 0.00% 9 34.62% 39 23.08% 0 0.00% 23 35.94% 0 0.00% 1 3.85% 27 15.98% 3 27.27% 18 28.13% 1 100.00% 0 0.00% 169 100.00% 11 100.00% 64 100.00% 1 100.00% 26 100.00%	1 0.59% 0 0.00% 7 26.92% 0 32 18.93% 4 36.36% 6 9.38% 0 0.00% 5 19.23% 0 45 26.63% 3 27.27% 14 21.88% 0 0.00% 9 34.62% 1 39 23.08% 0 0.00% 23 35.94% 0 0.00% 0 0.00% 0 0.00% 0 <td>$\begin{array}{c ccccccccccccccccccccccccccccccccccc$</td> <td>1 0.59% 0 0.00% 0 0.00% 0 0.00% 0 0.00% 0 0.00% 0 0.00% 0 0.00% 0 0.00% 0 0.00% 0 0.00% 0 0.00% 0 0.00% 0 0.00% 0 0.00% 0 0.00% 2 18 10.65% 0 0.00% 3 4.69% 0 0.00% 7 26.92% 0 0.00% 3 32 18.93% 4 36.36% 6 9.38% 0 0.00% 5 19.23% 0 0.00% 10 45 26.63% 3 27.27% 14 21.88% 0 0.00% 9 34.62% 1 100.00% 17 39 23.08% 0 0.00% 23 35.94% 0 0.00% 1 3.85% 0 0.00% 40 27 15.98% 3 27.27% 18 28.13%</td> <td>1 0.59% 0 0.00% 2 1.16% 18 10.65% 0 0.00% 3 4.69% 0 0.00% 7 26.92% 0 0.00% 3 1.73% 32 18.93% 4 36.36% 6 9.38% 0 0.00% 5 19.23% 0 0.00% 10 5.78% 45 26.63% 3 27.27% 14 21.88% 0 0.00% 9 34.62% 1 100.00% 40 23.12% 39 23.08% 0 0.000% 2 0.000%</td> <td>1 0.59% 0 0.00% 0 0.00% 0 0.00% 0 0.00% 0 0.00% 1 7 4.14% 1 9.09% 0 0.00% 0 0.00% 4 15.38% 0 0.00% 2 1.16% 0 18 10.65% 0 0.00% 3 4.69% 0 0.00% 7 26.92% 0 0.00% 3 1.73% 0 32 18.93% 4 36.36% 6 9.38% 0 0.00% 5 19.23% 0 0.00% 10 5.78% 1 45 26.63% 3 27.27% 14 21.88% 0 0.00% 9 34.62% 1 100.00% 17 9.83% 1 39 23.08% 0 0.00% 23 35.94% 0 0.00% 1 3.85% 0 0.00% 40 23.12% 0 27 15.98% 3 27.27% 18 28.13% 1 100.00% 0 0.00% 0 0.0</td> <td>1 0.59% 0 0.00% 0 0.00% 0 0.00% 0 0.00% 0 0.00% 1 12.50% 7 4.14% 1 9.09% 0 0.00% 0 0.00% 4 15.38% 0 0.00% 2 1.16% 0 0.00% 18 10.65% 0 0.00% 3 4.69% 0 0.00% 7 26.92% 0 0.00% 3 1.73% 0 0.00% 32 18.93% 4 36.36% 6 9.38% 0 0.00% 5 19.23% 0 0.00% 1 12.50% 45 26.63% 3 27.27% 14 21.88% 0 0.00% 9 34.62% 1 100.00% 17 9.83% 1 12.50% 39 23.08% 0 0.00% 2 10.00% 0 0.00% 40 23.12% 0 0.00% 27 15.98% 3 27.27% 18 28.13% 1 100.00% 0 0.00% 0</td> <td>1 0.59% 0 0.00% 0 0.00% 0 0.00% 0 0.00% 0 0.00% 1 12.50% 2 7 4.14% 1 9.09% 0 0.00% 0 0.00% 4 15.38% 0 0.00% 2 1.16% 0 0.00% 14 18 10.65% 0 0.00% 3 4.69% 0 0.00% 7 26.92% 0 0.00% 3 1.73% 0 0.00% 31 32 18.93% 4 36.36% 6 9.38% 0 0.00% 5 19.23% 0 0.00% 10 5.78% 1 12.50% 58 45 26.63% 3 27.27% 14 21.88% 0 0.00% 9 34.62% 1 100.00% 17 9.83% 1 12.50% 90 39 23.08% 0 0.00% 2 10.00% 1 3.85% 0 0.00% 40 23.12% 0 0.00% 103 27 1</td>	$ \begin{array}{c ccccccccccccccccccccccccccccccccccc$	1 0.59% 0 0.00% 0 0.00% 0 0.00% 0 0.00% 0 0.00% 0 0.00% 0 0.00% 0 0.00% 0 0.00% 0 0.00% 0 0.00% 0 0.00% 0 0.00% 0 0.00% 0 0.00% 2 18 10.65% 0 0.00% 3 4.69% 0 0.00% 7 26.92% 0 0.00% 3 32 18.93% 4 36.36% 6 9.38% 0 0.00% 5 19.23% 0 0.00% 10 45 26.63% 3 27.27% 14 21.88% 0 0.00% 9 34.62% 1 100.00% 17 39 23.08% 0 0.00% 23 35.94% 0 0.00% 1 3.85% 0 0.00% 40 27 15.98% 3 27.27% 18 28.13%	1 0.59% 0 0.00% 2 1.16% 18 10.65% 0 0.00% 3 4.69% 0 0.00% 7 26.92% 0 0.00% 3 1.73% 32 18.93% 4 36.36% 6 9.38% 0 0.00% 5 19.23% 0 0.00% 10 5.78% 45 26.63% 3 27.27% 14 21.88% 0 0.00% 9 34.62% 1 100.00% 40 23.12% 39 23.08% 0 0.000% 2 0.000%	1 0.59% 0 0.00% 0 0.00% 0 0.00% 0 0.00% 0 0.00% 1 7 4.14% 1 9.09% 0 0.00% 0 0.00% 4 15.38% 0 0.00% 2 1.16% 0 18 10.65% 0 0.00% 3 4.69% 0 0.00% 7 26.92% 0 0.00% 3 1.73% 0 32 18.93% 4 36.36% 6 9.38% 0 0.00% 5 19.23% 0 0.00% 10 5.78% 1 45 26.63% 3 27.27% 14 21.88% 0 0.00% 9 34.62% 1 100.00% 17 9.83% 1 39 23.08% 0 0.00% 23 35.94% 0 0.00% 1 3.85% 0 0.00% 40 23.12% 0 27 15.98% 3 27.27% 18 28.13% 1 100.00% 0 0.00% 0 0.0	1 0.59% 0 0.00% 0 0.00% 0 0.00% 0 0.00% 0 0.00% 1 12.50% 7 4.14% 1 9.09% 0 0.00% 0 0.00% 4 15.38% 0 0.00% 2 1.16% 0 0.00% 18 10.65% 0 0.00% 3 4.69% 0 0.00% 7 26.92% 0 0.00% 3 1.73% 0 0.00% 32 18.93% 4 36.36% 6 9.38% 0 0.00% 5 19.23% 0 0.00% 1 12.50% 45 26.63% 3 27.27% 14 21.88% 0 0.00% 9 34.62% 1 100.00% 17 9.83% 1 12.50% 39 23.08% 0 0.00% 2 10.00% 0 0.00% 40 23.12% 0 0.00% 27 15.98% 3 27.27% 18 28.13% 1 100.00% 0 0.00% 0	1 0.59% 0 0.00% 0 0.00% 0 0.00% 0 0.00% 0 0.00% 1 12.50% 2 7 4.14% 1 9.09% 0 0.00% 0 0.00% 4 15.38% 0 0.00% 2 1.16% 0 0.00% 14 18 10.65% 0 0.00% 3 4.69% 0 0.00% 7 26.92% 0 0.00% 3 1.73% 0 0.00% 31 32 18.93% 4 36.36% 6 9.38% 0 0.00% 5 19.23% 0 0.00% 10 5.78% 1 12.50% 58 45 26.63% 3 27.27% 14 21.88% 0 0.00% 9 34.62% 1 100.00% 17 9.83% 1 12.50% 90 39 23.08% 0 0.00% 2 10.00% 1 3.85% 0 0.00% 40 23.12% 0 0.00% 103 27 1

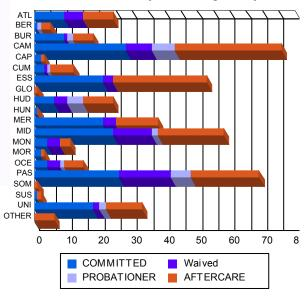
Sentencing County

		•																
ATL	9	5.33%	0	0.00%	6	9.38%	0	0.00%	0	0.00%	0	0.00%	8	4.62%	1	12.50%	24	5.30%
BER	1	0.59%	0	0.00%	0	0.00%	0	0.00%	1	3.85%	0	0.00%	3	1.73%	0	0.00%	5	1.10%
BUR	8	4.73%	1	9.09%	1	1.56%	0	0.00%	2	7.69%	0	0.00%	5	2.89%	1	12.50%	18	3.97%
CAM	27	15.98%	1	9.09%	7	10.94%	1	100.00%	7	26.92%	0	0.00%	32	18.50%	1	12.50%	76	16.78%
CAP	2	1.18%	0	0.00%	0	0.00%	0	0.00%	0	0.00%	0	0.00%	1	0.58%	0	0.00%	3	0.66%
CUM	2	1.18%	1	9.09%	1	1.56%	0	0.00%	1	3.85%	0	0.00%	7	4.05%	0	0.00%	12	2.65%
ESS	21	12.43%	0	0.00%	3	4.69%	0	0.00%	0	0.00%	0	0.00%	29	16.76%	0	0.00%	53	11.70%
GLO	0	0.00%	0	0.00%	0	0.00%	0	0.00%	0	0.00%	0	0.00%	1	0.58%	0	0.00%	1	0.22%
HUD	6	3.55%	0	0.00%	4	6.25%	0	0.00%	5	19.23%	0	0.00%	9	5.20%	0	0.00%	24	5.30%
HUN	1	0.59%	0	0.00%	0	0.00%	0	0.00%	0	0.00%	0	0.00%	0	0.00%	0	0.00%	1	0.22%
MER	19	11.24%	2	18.18%	4	6.25%	0	0.00%	0	0.00%	0	0.00%	13	7.51%	0	0.00%	38	8.39%
MID	21	12.43%	3	27.27%	12	18.75%	0	0.00%	1	3.85%	1	100.00%	20	11.56%	0	0.00%	58	12.80%
MON	4	2.37%	0	0.00%	4	6.25%	0	0.00%	0	0.00%	0	0.00%	3	1.73%	0	0.00%	11	2.43%
MOR	2	1.18%	0	0.00%	0	0.00%	0	0.00%	0	0.00%	0	0.00%	1	0.58%	0	0.00%	3	0.66%
OCE	4	2.37%	0	0.00%	4	6.25%	0	0.00%	1	3.85%	0	0.00%	6	3.47%	0	0.00%	15	3.31%
PAS	25	14.79%	1	9.09%	16	25.00%	0	0.00%	6	23.08%	0	0.00%	17	9.83%	4	50.00%	69	15.23%
SOM	0	0.00%	0	0.00%	0	0.00%	0	0.00%	0	0.00%	0	0.00%	1	0.58%	0	0.00%	1	0.22%
SUS	1	0.59%	0	0.00%	0	0.00%	0	0.00%	0	0.00%	0	0.00%	1	0.58%	0	0.00%	2	0.44%
UNI	16	9.47%	2	18.18%	2	3.13%	0	0.00%	2	7.69%	0	0.00%	10	5.78%	1	12.50%	33	7.28%
OTHER	0	0.00%	0	0.00%	0	0.00%	0	0.00%	0	0.00%	0	0.00%	6	3.47%	0	0.00%	6	1.32%
Total	169	100.00%	11	100.00%	64	100.00%	1	100.00%	26	100.00%	1	100.00%	173	100.00%	8	100.00%	453	100.00%





Count of Juveniles By Sentencing County





NJ Office of the Attorney General Juvenile Justice Commission



*Statistics are for Friday, May 8, 2020

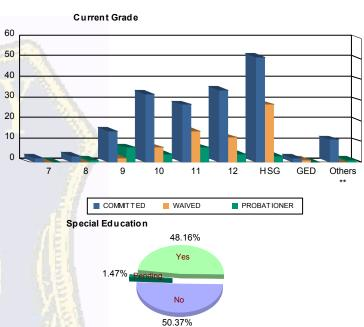
Juvenile Demographics and Statistics

Current		COMM	ITTED			WAIV	ED			PROBATI	То	tal		
Grade	M	ALE	FEMALE		MALE		FE	MALE	М	ALE	FE	MALE		
7	2	(1.18%)	0	0.00%	0	0.00%	0	0.00%	0	0.00%	0	0.00%	2	(0.74%)
8	3	(1.78%)	0	0.00%	0	0.00%	0	0.00%	1	(3.85%)	0	0.00%	4	(1.47%)
9	12	(7.10%)	3	(27.27%)	2	(3.13%)	0	0.00%	7	(26.92%)	0	0.00%	24	(8.82%)
10	32	(18.93%)	1	(9.09%)	7	(10.94%)	0	0.00%	4	(15.38%)	0	0.00%	44	(16.18%)
11	26	(15.38%)	2	(18.18%)	15	(23.44%)	0	0.00%	7	(26.92%)	0	0.00%	50	(18. <mark>38%</mark>)
12	34	(20.12%)	1	(9.09%)	12	(18.75%)	0	0.00%	4	(15.38%)	0	0.00%	51	(18.75%)
HSG	48	(28.40%)	3	(27.27%)	27	(42.19%)	1	(100.00%)	2	(7.69%)	1	(100.00%)	82	(30.15%)
GED	2	(1.18%)	0	0.00%	1	(1.56%)	0	0.00%	0	0.00%	0	0.00%	3	(1.10%)
Others **	10	(5.92%)	1	(9.09%)	0	0.00%	0	0.00%	1	(3.85%)	0	0.00%	12	(4.41%)
Total	169	(100.00%)	11	(100.00%)	64	(100.00%)	1	(100.00%)	26	(100.00%)	1	(100.00%)	272	(100.00%)

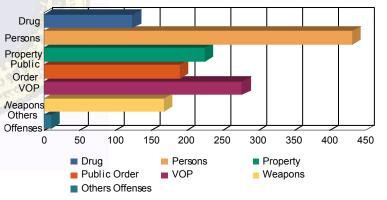
** Includes Aged Out Juveniles and Pending Records

Special Education Services

	•															
	Yes	83	(49.11%)	4	(36.36%)	32	(50.00%)	1	(100.00%)	11	(42.31%)	0	0.00%	1	31	(48.16%)
	No	83	(49.11%)	7	(63.64%)	32	(50.00%)	0	0.00%	14	(53.85%)	1	(100.00%)	1	37	<mark>(50.37%)</mark>
	Pendina	3	(1.78%)	0	0.00%	0	0.00%	0	0.00%	1	(3.85%)	0	0.00%	S RUH	4	(1.47%)
Ī	Total	169	(100.00%)	11	(100.00%)	64	(100.00%)	1	(100.00%)	26	(100.00%)	1	(100.00%)	2	272	(100.00%)



Offense Categories



Offense Categories

Drug	107	(8.98%)	6	(10.00%)	6	(5.26%)	0	0.00%	5	(8.77%)	0	0.00%	124	(8.70%
Persons	334	(28.04%)	12	(20.00%)	64	(56.14%)	1	(100.00%)	19	(33.33%)	1	(50.00%)	431	(30.25%)
Property	200	(16.79%)	11	(18.33%)	8	(7.02%)	0	0.00%	6	(10.53%)	0	0.00%	225	(15.79%)
Public Order	163	(13.69%)	12	(20.00%)	8	(7.02%)	0	0.00%	7	(12.28%)	0	0.00%	190	(13.33%)
VOP	240	(20.15%)	12	(20.00%)	9	(7.89%)	0	0.00%	15	(26.32%)	1	(50.00%)	277	(19.44%)
Weapons	138	(11.59%)	7	(11.67%)	19	(16.67%)	0	0.00%	4	(7.02%)	0	0.00%	168	(11.79%)
Others Offenses	9	(0.76%)	0	0.00%	0	0.00%	0	0.00%	1	(1.75%)	0	0.00%	10	(0.70%)
Total *	1,191	(100.00%)	60	(100.00%)	114	(100.00%)	1	(100.00%)	57	(100.00%)	2	(100.00%)	1,425	(100.00%)

* Juveniles may have mulitiple offenses