



NJ Office of the Attorney General Juvenile Justice Commission



Juvenile Demographics and Statistics

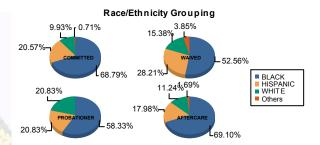
| Race/ | COMMITTED | | | | | WAIVED | | | | | PROBATIONER | | AFTER | | Total | | |
|-----------|-----------|---------|---|---------|----|---------|---|-----|---------|----|-------------|-----|---------|---|---------|-----|---------|
| Ethnicity | MALE | | F | EMALE | | MALE | | FEI | MALE | N | IALE | | MALE | | EMALE | | |
| BLACK | 92 | 69.70% | 5 | 55.56% | 40 | 51.95% | 1 | À | 100.00% | 14 | 58.33% | 118 | 69.82% | 5 | 55.56% | 275 | 65.32% |
| HISPANIC | 27 | 20.45% | 2 | 22.22% | 22 | 28.57% | 0 | | 0.00% | 5 | 20.83% | 32 | 18.93% | 0 | 0.00% | 88 | 20.90% |
| WHITE | 12 | 9.09% | 2 | 22.22% | 12 | 15.58% | 0 | | 0.00% | 5 | 20.83% | 16 | 9.47% | 4 | 44.44% | 51 | 12.11% |
| Others | 1 | 0.76% | 0 | 0.00% | 3 | 3.90% | 0 | | 0.00% | 0 | 0.00% | 3 | 1.78% | 0 | 0.00% | 7 | 1.66% |
| Total | 132 | 100.00% | 9 | 100.00% | 77 | 100.00% | 1 | | 100.00% | 24 | 100.00% | 169 | 100.00% | 9 | 100.00% | 421 | 100.00% |

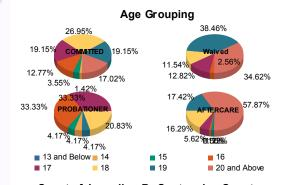
Age

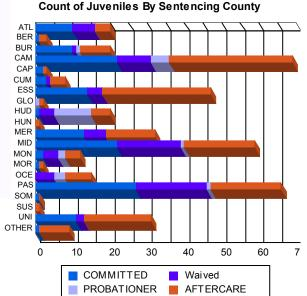
| | | | | | | N. S. 197 A. | | | | | | | | | | |
|--------------|-----|---------|---|---------|----|----------------------|----|---------|----|---------|-----|---------|---|---------|-------------------|---------|
| 13 and Below | 0 | 0.00% | 0 | 0.00% | 0 | 0.00% | 0 | 0.00% | 0 | 0.00% | 1 | 0.59% | 0 | 0.00% | 1 | 0.24% |
| 14 | 2 | 1.52% | 0 | 0.00% | 0 | 0.00% | 0 | 0.00% | 1 | 4.17% | 0 | 0.00% | 0 | 0.00% | 3 | 0.71% |
| 15 | 5 | 3.79% | 0 | 0.00% | 0 | 0.00% | 0 | 0.00% | 1 | 4.17% | 2 | 1.18% | 0 | 0.00% | 8 | 1.90% |
| 16 | 14 | 10.61% | 4 | 44.44% | 2 | 2.60% | 0 | 0.00% | 8 | 33.33% | 2 | 1.18% | 0 | 0.00% | 30 | 7.13% |
| 17 | 25 | 18.94% | 2 | 22.22% | 10 | 12.99% | 0 | 0.00% | 8 | 33.33% | 10 | 5.92% | 0 | 0.00% | 55 | 13.06% |
| 18 | 37 | 28.03% | 1 | 11.11% | 9 | 11.69% | 0 | 0.00% | 5 | 20.83% | 26 | 15.38% | 3 | 33.33% | 81 | 19.24% |
| 19 | 26 | 19.70% | 1 | 11.11% | 30 | 38.9 <mark>6%</mark> | 0 | 0.00% | 1 | 4.17% | 31 | 18.34% | 0 | 0.00% | 89 | 21.14% |
| 20 and Above | 23 | 17.42% | 1 | 11.11% | 26 | 33.77 <mark>%</mark> | 1 | 100.00% | 0 | 0.00% | 97 | 57.40% | 6 | 66.67% | 1 <mark>54</mark> | 36.58% |
| Total | 132 | 100.00% | 9 | 100.00% | 77 | 100.00% | 1 | 100.00% | 24 | 100.00% | 169 | 100.00% | 9 | 100.00% | <mark>42</mark> 1 | 100.00% |
| Average Age | 18 | 8.11 | | 17.33 | | 19.09 | Ñ. | 20.00 | | 16.75 | 2 | 20.38 | | 20.56 | 1 | 9.16 |

Sentencing County

| 10 | 7.58% | 0 | 0.00% | 6 | 7.79% | 0 | 0.00% | 0 | 0.00% | 3 | 1.78% | 1 | 11.11% | 20 | 4.75% |
|-----|---|--|--|---|---|---|--|---|---|---|--|---|--|---|--|
| 1 | 0.76% | 0 | 0.00% | 0 | 0.00% | 0 | 0.00% | 0 | 0.00% | 2 | 1.18% | 0 | 0.00% | 3 | 0.71% |
| 10 | 7.58% | 0 | 0.00% | 1 | 1.30% | 0 | 0.00% | 1 | 4.17% | 7 | 4.14% | 1 | 11.11% | 20 | 4.75% |
| 19 | 14.39% | 3 | 33.33% | 8 | 10.39% | 1 | 100.00% | 5 | 20.83% | 32 | 18.93% | 1 | 11.11% | 69 | 16.39% |
| 2 | 1.52% | 0 | 0.00% | 0 | 0.00% | 0 | 0.00% | 0 | 0.00% | 1 | 0.59% | 0 | 0.00% | 3 | 0.71% |
| 3 | 2.27% | 0 | 0.00% | 1 | 1.30% | 0 | 0.00% | 0 | 0.00% | 3 | 1.78% | 1 | 11.11% | 8 | 1.90% |
| 14 | 10.61% | 0 | 0.00% | 4 | 5.19% | 0 | 0.00% | 0 | 0.00% | 29 | 17.16% | 0 | 0.00% | 47 | 11.16% |
| 0 | 0.00% | 0 | 0.00% | 0 | 0.00% | 0 | 0.00% | 1 | 4.17% | 1 | 0.59% | 0 | 0.00% | 2 | 0.48% |
| 1 | 0.76% | 0 | 0.00% | 4 | 5.19% | 0 | 0.00% | 10 | 41.67% | 5 | 2.96% | 0 | 0.00% | 20 | 4.75% |
| 0 | 0.00% | 0 | 0.00% | 0 | 0.00% | 0 | 0.00% | 0 | 0.00% | 1 | 0.59% | 0 | 0.00% | 1 | 0.24% |
| 12 | 9.09% | 1 | 11.11% | 6 | 7.79% | 0 | 0.00% | 0 | 0.00% | 12 | 7.10% | 1 | 11.11% | 32 | 7.60% |
| 19 | 14.39% | 3 | 33.33% | 17 | 22.08% | 0 | 0.00% | 1 | 4.17% | 18 | 10.65% | 1 | 11.11% | 59 | 14.01% |
| 2 | 1.52% | 0 | 0.00% | 4 | 5.19% | 0 | 0.00% | 2 | 8.33% | 4 | 2.37% | 0 | 0.00% | 12 | 2.85% |
| 1 | 0.76% | 0 | 0.00% | 0 | 0.00% | 0 | 0.00% | 0 | 0.00% | 1 | 0.59% | 0 | 0.00% | 2 | 0.48% |
| 0 | 0.00% | 0 | 0.00% | 5 | 6.49% | 0 | 0.00% | 3 | 12.50% | 7 | 4.14% | 0 | 0.00% | 15 | 3.56% |
| 26 | 19.70% | 1 | 11.11% | 19 | 24.68% | 0 | 0.00% | 1 | 4.17% | 18 | 10.65% | 1 | 11.11% | 66 | 15.68% |
| 1 | 0.76% | 0 | 0.00% | 0 | 0.00% | 0 | 0.00% | 0 | 0.00% | 0 | 0.00% | 0 | 0.00% | 1 | 0.24% |
| 0 | 0.00% | 0 | 0.00% | 0 | 0.00% | 0 | 0.00% | 0 | 0.00% | 1 | 0.59% | 0 | 0.00% | 1 | 0.24% |
| 10 | 7.58% | 1 | 11.11% | 2 | 2.60% | 0 | 0.00% | 0 | 0.00% | 16 | 9.47% | 2 | 22.22% | 31 | 7.36% |
| 1 | 0.76% | 0 | 0.00% | 0 | 0.00% | 0 | 0.00% | 0 | 0.00% | 8 | 4.73% | 0 | 0.00% | 9 | 2.14% |
| 132 | 100.00% | 9 | 100.00% | 77 | 100.00% | 1 | 100.00% | 24 | 100.00% | 169 | 100.00% | 9 | 100.00% | 421 | 100.00% |
| | 1 10 19 2 3 14 0 1 0 12 19 2 1 0 26 1 0 10 10 | 1 0.76% 10 7.58% 19 14.39% 2 1.52% 3 2.27% 14 10.61% 0 0.00% 1 0.76% 0 0.00% 12 9.09% 19 14.39% 2 1.52% 1 0.76% 0 0.00% 26 19.70% 1 0.76% 0 0.00% 1 0.758% 1 0.76% | 1 0.76% 0 10 7.58% 0 19 14.39% 3 2 1.52% 0 3 2.27% 0 14 10.61% 0 0 0.00% 0 1 0.76% 0 0 0.00% 1 19 14.39% 3 2 1.52% 0 1 0.76% 0 0 0.00% 0 12 9.09% 1 19 14.39% 3 2 1.52% 0 1 0.76% 0 0 0.00% 0 26 19.70% 1 1 0.76% 0 0 0.00% 0 10 7.58% 1 1 0.76% 0 | 1 0.76% 0 0.00% 10 7.58% 0 0.00% 19 14.39% 3 33.33% 2 1.52% 0 0.00% 3 2.27% 0 0.00% 14 10.61% 0 0.00% 0 0.00% 0 0.00% 1 0.76% 0 0.00% 12 9.09% 1 11.11% 19 14.39% 3 33.33% 2 1.52% 0 0.00% 0 0.00% 0 0.00% 1 0.76% 0 0.00% 26 19.70% 1 11.11% 1 0.76% 0 0.00% 0 0.00% 0 0.00% 10 7.58% 1 11.11% 1 0.76% 0 0.00% | 1 0.76% 0 0.00% 0 10 7.58% 0 0.00% 1 19 14.39% 3 33.33% 8 2 1.52% 0 0.00% 0 3 2.27% 0 0.00% 1 14 10.61% 0 0.00% 0 0 0.00% 0 0.00% 0 1 0.76% 0 0.00% 0 12 9.09% 1 11.11% 6 19 14.39% 3 33.33% 17 2 1.52% 0 0.00% 4 1 0.76% 0 0.00% 5 26 19.70% 1 11.11% 19 1 0.76% 0 0.00% 0 0 0.00% 0 0.00% 0 1 1.111% 2 1 1.111% 2 1 1.76% | 1 0.76% 0 0.00% 0 0.00% 10 7.58% 0 0.00% 1 1.30% 19 14.39% 3 33.33% 8 10.39% 2 1.52% 0 0.00% 0 0.00% 3 2.27% 0 0.00% 1 1.30% 14 10.61% 0 0.00% 4 5.19% 0 0.00% 0 0.00% 4 5.19% 0 0.00% 0 0.00% 0 0.00% 1 0.76% 0 0.00% 0 0.00% 12 9.09% 1 11.11% 6 7.79% 19 14.39% 3 33.33% 17 22.08% 2 1.52% 0 0.00% 4 5.19% 1 0.76% 0 0.00% 0 0.00% 0 0.00% 0 0.00% 0 0.00% | 1 0.76% 0 0.00% 0 0.00% 0 10 7.58% 0 0.00% 1 1.30% 0 19 14.39% 3 33.33% 8 10.39% 1 2 1.52% 0 0.00% 0 0.00% 0 3 2.27% 0 0.00% 1 1.30% 0 14 10.61% 0 0.00% 4 5.19% 0 0 0.00% 0 0.00% 0 0.00% 0 1 0.76% 0 0.00% 4 5.19% 0 0 0.00% 0 0.00% 0 0.00% 0 12 9.09% 1 11.11% 6 7.79% 0 19 14.39% 3 33.33% 17 22.08% 0 2 1.52% 0 0.00% 0 0.00% 0 1 0.76% <td< td=""><td>1 0.76% 0 0.00% 0 0.00% 0 0.00% 10 7.58% 0 0.00% 1 1.30% 0 0.00% 19 14.39% 3 33.33% 8 10.39% 1 100.00% 2 1.52% 0 0.00% 0 0.00% 0 0.00% 3 2.27% 0 0.00% 1 1.30% 0 0.00% 14 10.61% 0 0.00% 4 5.19% 0 0.00% 0 0.00% 0 0.00% 0 0.00% 0 0.00% 1 0.76% 0 0.00% 0 0.00% 0 0.00% 12 9.09% 1 11.11% 6 7.79% 0 0.00% 19 14.39% 3 33.33% 17 22.08% 0 0.00% 2 1.52% 0 0.00% 4 5.19% 0</td><td>1 0.76% 0 0.00% 0 0.00% 0 0.00% 0 0.00% 0 0.00% 0 0.00% 0 0.00% 0 0.00% 0 0.00% 1 100.00% 1 100.00% 0 0.00% 0<!--</td--><td>1 0.76% 0 0.00% 0 0.00% 0 0.00% 0 0.00% 0 0.00% 1 4.17% 19 14.39% 3 33.33% 8 10.39% 1 100.00% 5 20.83% 2 1.52% 0 0.00% 0<td>1 0.76% 0 0.00% 0 0.00% 0 0.00% 0 0.00% 2 10 7.58% 0 0.00% 1 1.30% 0 0.00% 1 4.17% 7 19 14.39% 3 33.33% 8 10.39% 1 100.00% 5 20.83% 32 2 1.52% 0 0.00% 0</td><td>1 0.76% 0 0.00% 0 0.00% 0 0.00% 2 1.18% 10 7.58% 0 0.00% 1 1.30% 0 0.00% 1 4.17% 7 4.14% 19 14.39% 3 33.33% 8 10.39% 1 100.00% 5 20.83% 32 18.93% 2 1.52% 0 0.00% 0 0.00% 0 0.00% 0 0.00% 1 0.59% 3 2.27% 0 0.00% 1 1.30% 0 0.00% 0 0.00% 3 1.78% 14 10.61% 0 0.00% 4 5.19% 0 0.00% 0 0.00% 29 17.16% 0 0.00% 0 0.00% 0 0.00% 1 4.17% 1 0.59% 1 0.76% 0 0.00% 0 0.00% 0 0.00% 0 0.00%</td></td></td></td<> <td>1 0.76% 0 0.00% 0 0.00% 0 0.00% 2 1.18% 0 10 7.58% 0 0.00% 1 1.30% 0 0.00% 1 4.17% 7 4.14% 1 19 14.39% 3 33.33% 8 10.39% 1 100.00% 5 20.83% 32 18.93% 1 2 1.52% 0 0.00% 0 0.00% 0 0.00% 0 0.00% 1 0.59% 0 3 2.27% 0 0.00% 1 1.30% 0 0.00% 0 0.00% 29 17.16% 0 0 0.00% 0 0.00% 0 0.00% 0 0.00% 29 17.16% 0 0 0.00% 0 0.00% 0 0.00% 1 4.17% 1 0.59% 0 1 0.76% 0 0.00% 0 0.</td> <td>1 0.76% 0 0.00% 0 0.00% 0 0.00% 2 1.18% 0 0.00% 10 7.58% 0 0.00% 1 1.30% 0 0.00% 1 4.17% 7 4.14% 1 11.11% 19 14.39% 3 33.33% 8 10.39% 1 100.00% 5 20.83% 32 18.93% 1 11.11% 2 1.52% 0 0.00% 0 0.00% 0 0.00% 0 0.00% 1 0.59% 0 0.00% 3 2.27% 0 0.00% 1 1.30% 0 0.00% 0 0.00% 3 1.78% 1 11.11% 14 10.61% 0 0.00% 4 5.19% 0 0.00% 0 0.00% 29 17.16% 0 0.00% 0 0.00% 0 0.00% 0 0.00% 1 4.17% 1 0.59% 0 0.00% 1 0.76% 0 0.00% 0<!--</td--><td>1 0.76% 0 0.00% 0 0.00% 0 0.00% 2 1.18% 0 0.00% 3 10 7.58% 0 0.00% 1 1.30% 0 0.00% 1 4.14% 1 11.11% 20 19 14.39% 3 33.33% 8 10.39% 1 100.00% 5 20.83% 32 18.93% 1 11.11% 69 2 1.52% 0 0.00% 0 0.00% 0 0.00% 1 0.59% 0 0.00% 3 3 2.27% 0 0.00% 1 1.30% 0 0.00% 0 0.00% 3 1.78% 1 11.11% 8 14 10.61% 0 0.00% 4 5.19% 0 0.00% 29 17.16% 0 0.00% 4 7 4.14% 1 0.59% 0 0.00% 2 0 0.00% 2</td></td> | 1 0.76% 0 0.00% 0 0.00% 0 0.00% 10 7.58% 0 0.00% 1 1.30% 0 0.00% 19 14.39% 3 33.33% 8 10.39% 1 100.00% 2 1.52% 0 0.00% 0 0.00% 0 0.00% 3 2.27% 0 0.00% 1 1.30% 0 0.00% 14 10.61% 0 0.00% 4 5.19% 0 0.00% 0 0.00% 0 0.00% 0 0.00% 0 0.00% 1 0.76% 0 0.00% 0 0.00% 0 0.00% 12 9.09% 1 11.11% 6 7.79% 0 0.00% 19 14.39% 3 33.33% 17 22.08% 0 0.00% 2 1.52% 0 0.00% 4 5.19% 0 | 1 0.76% 0 0.00% 0 0.00% 0 0.00% 0 0.00% 0 0.00% 0 0.00% 0 0.00% 0 0.00% 0 0.00% 1 100.00% 1 100.00% 0 0.00% 0 </td <td>1 0.76% 0 0.00% 0 0.00% 0 0.00% 0 0.00% 0 0.00% 1 4.17% 19 14.39% 3 33.33% 8 10.39% 1 100.00% 5 20.83% 2 1.52% 0 0.00% 0<td>1 0.76% 0 0.00% 0 0.00% 0 0.00% 0 0.00% 2 10 7.58% 0 0.00% 1 1.30% 0 0.00% 1 4.17% 7 19 14.39% 3 33.33% 8 10.39% 1 100.00% 5 20.83% 32 2 1.52% 0 0.00% 0</td><td>1 0.76% 0 0.00% 0 0.00% 0 0.00% 2 1.18% 10 7.58% 0 0.00% 1 1.30% 0 0.00% 1 4.17% 7 4.14% 19 14.39% 3 33.33% 8 10.39% 1 100.00% 5 20.83% 32 18.93% 2 1.52% 0 0.00% 0 0.00% 0 0.00% 0 0.00% 1 0.59% 3 2.27% 0 0.00% 1 1.30% 0 0.00% 0 0.00% 3 1.78% 14 10.61% 0 0.00% 4 5.19% 0 0.00% 0 0.00% 29 17.16% 0 0.00% 0 0.00% 0 0.00% 1 4.17% 1 0.59% 1 0.76% 0 0.00% 0 0.00% 0 0.00% 0 0.00%</td></td> | 1 0.76% 0 0.00% 0 0.00% 0 0.00% 0 0.00% 0 0.00% 1 4.17% 19 14.39% 3 33.33% 8 10.39% 1 100.00% 5 20.83% 2 1.52% 0 0.00% 0 <td>1 0.76% 0 0.00% 0 0.00% 0 0.00% 0 0.00% 2 10 7.58% 0 0.00% 1 1.30% 0 0.00% 1 4.17% 7 19 14.39% 3 33.33% 8 10.39% 1 100.00% 5 20.83% 32 2 1.52% 0 0.00% 0</td> <td>1 0.76% 0 0.00% 0 0.00% 0 0.00% 2 1.18% 10 7.58% 0 0.00% 1 1.30% 0 0.00% 1 4.17% 7 4.14% 19 14.39% 3 33.33% 8 10.39% 1 100.00% 5 20.83% 32 18.93% 2 1.52% 0 0.00% 0 0.00% 0 0.00% 0 0.00% 1 0.59% 3 2.27% 0 0.00% 1 1.30% 0 0.00% 0 0.00% 3 1.78% 14 10.61% 0 0.00% 4 5.19% 0 0.00% 0 0.00% 29 17.16% 0 0.00% 0 0.00% 0 0.00% 1 4.17% 1 0.59% 1 0.76% 0 0.00% 0 0.00% 0 0.00% 0 0.00%</td> | 1 0.76% 0 0.00% 0 0.00% 0 0.00% 0 0.00% 2 10 7.58% 0 0.00% 1 1.30% 0 0.00% 1 4.17% 7 19 14.39% 3 33.33% 8 10.39% 1 100.00% 5 20.83% 32 2 1.52% 0 0.00% 0 | 1 0.76% 0 0.00% 0 0.00% 0 0.00% 2 1.18% 10 7.58% 0 0.00% 1 1.30% 0 0.00% 1 4.17% 7 4.14% 19 14.39% 3 33.33% 8 10.39% 1 100.00% 5 20.83% 32 18.93% 2 1.52% 0 0.00% 0 0.00% 0 0.00% 0 0.00% 1 0.59% 3 2.27% 0 0.00% 1 1.30% 0 0.00% 0 0.00% 3 1.78% 14 10.61% 0 0.00% 4 5.19% 0 0.00% 0 0.00% 29 17.16% 0 0.00% 0 0.00% 0 0.00% 1 4.17% 1 0.59% 1 0.76% 0 0.00% 0 0.00% 0 0.00% 0 0.00% | 1 0.76% 0 0.00% 0 0.00% 0 0.00% 2 1.18% 0 10 7.58% 0 0.00% 1 1.30% 0 0.00% 1 4.17% 7 4.14% 1 19 14.39% 3 33.33% 8 10.39% 1 100.00% 5 20.83% 32 18.93% 1 2 1.52% 0 0.00% 0 0.00% 0 0.00% 0 0.00% 1 0.59% 0 3 2.27% 0 0.00% 1 1.30% 0 0.00% 0 0.00% 29 17.16% 0 0 0.00% 0 0.00% 0 0.00% 0 0.00% 29 17.16% 0 0 0.00% 0 0.00% 0 0.00% 1 4.17% 1 0.59% 0 1 0.76% 0 0.00% 0 0. | 1 0.76% 0 0.00% 0 0.00% 0 0.00% 2 1.18% 0 0.00% 10 7.58% 0 0.00% 1 1.30% 0 0.00% 1 4.17% 7 4.14% 1 11.11% 19 14.39% 3 33.33% 8 10.39% 1 100.00% 5 20.83% 32 18.93% 1 11.11% 2 1.52% 0 0.00% 0 0.00% 0 0.00% 0 0.00% 1 0.59% 0 0.00% 3 2.27% 0 0.00% 1 1.30% 0 0.00% 0 0.00% 3 1.78% 1 11.11% 14 10.61% 0 0.00% 4 5.19% 0 0.00% 0 0.00% 29 17.16% 0 0.00% 0 0.00% 0 0.00% 0 0.00% 1 4.17% 1 0.59% 0 0.00% 1 0.76% 0 0.00% 0 </td <td>1 0.76% 0 0.00% 0 0.00% 0 0.00% 2 1.18% 0 0.00% 3 10 7.58% 0 0.00% 1 1.30% 0 0.00% 1 4.14% 1 11.11% 20 19 14.39% 3 33.33% 8 10.39% 1 100.00% 5 20.83% 32 18.93% 1 11.11% 69 2 1.52% 0 0.00% 0 0.00% 0 0.00% 1 0.59% 0 0.00% 3 3 2.27% 0 0.00% 1 1.30% 0 0.00% 0 0.00% 3 1.78% 1 11.11% 8 14 10.61% 0 0.00% 4 5.19% 0 0.00% 29 17.16% 0 0.00% 4 7 4.14% 1 0.59% 0 0.00% 2 0 0.00% 2</td> | 1 0.76% 0 0.00% 0 0.00% 0 0.00% 2 1.18% 0 0.00% 3 10 7.58% 0 0.00% 1 1.30% 0 0.00% 1 4.14% 1 11.11% 20 19 14.39% 3 33.33% 8 10.39% 1 100.00% 5 20.83% 32 18.93% 1 11.11% 69 2 1.52% 0 0.00% 0 0.00% 0 0.00% 1 0.59% 0 0.00% 3 3 2.27% 0 0.00% 1 1.30% 0 0.00% 0 0.00% 3 1.78% 1 11.11% 8 14 10.61% 0 0.00% 4 5.19% 0 0.00% 29 17.16% 0 0.00% 4 7 4.14% 1 0.59% 0 0.00% 2 0 0.00% 2 |









NJ Office of the Attorney General Juvenile Justice Commission



Juvenile Demographics and Statistics

| Current | | СОММ | ITTED | | | WAI | VED | | PROB | ATIONER | Total | |
|-----------|-----|-----------|-------|-----------|----|------------------------|-----|-----------|------|-----------|-------|-----------|
| Grade | М | MALE | | MALE | М | ALE | FE | MALE | М | ALE | | |
| 8 | 4 | (3.03%) | 0 | 0.00% | 0 | 0.00% | 0 | 0.00% | 1 | (4.17%) | 5 | (2.06%) |
| 9 | 12 | (9.09%) | 3 | (33.33%) | 0 | 0.00% | 0 | 0.00% | 8 | (33.33%) | 23 | (9.47%) |
| 10 | 21 | (15.91%) | 2 | (22.22%) | 6 | (7. <mark>79%</mark>) | 0 | 0.00% | 6 | (25.00%) | 35 | (14.40% |
| 11 | 31 | (23.48%) | 1 | (11.11%) | 11 | (14.29%) | 0 | 0.00% | 7 | (29.17%) | 50 | (20.58% |
| 12 | 14 | (10.61%) | 1 | (11.11%) | 19 | (24.68%) | 0 | 0.00% | 2 | (8.33%) | 36 | (14.81% |
| HSG | 47 | (35.61%) | 2 | (22.22%) | 38 | (49.35%) | 1 | (100.00%) | 0 | 0.00% | 88 | (36.21% |
| GED | 0 | 0.00% | 0 | 0.00% | 2 | (2.60%) | 0 | 0.00% | 0 | 0.00% | 2 | (0.82%) |
| Others ** | 3 | (2.27%) | 0 | 0.00% | 1 | (1.30%) | 0 | 0.00% | 0 | 0.00% | 4 | (1.65% |
| Total | 132 | (100.00%) | 9 | (100.00%) | 77 | (100.00%) | 1 | (100.00%) | 24 | (100.00%) | 243 | (100.00%) |

^{**} Includes Aged Out Juveniles and Pending Records

Special Education Services

| Yes | 60 | (45.45%) | 7 | (77.78%) | 31 | (40.26%) | 1 | (100.00%) | 12 | (50.00%) | 111 | (45.68%) |
|---------|-----|-----------|---|-----------|----|-----------|---|-----------|----|-----------|-----|-----------|
| No | 72 | (54.55%) | 2 | (22.22%) | 45 | (58.44%) | 0 | 0.00% | 12 | (50.00%) | 131 | (53.91%) |
| Pendina | 0 | 0.00% | 0 | 0.00% | 1 | (1.30%) | 0 | 0.00% | 0 | 0.00% | 1 | (0.41%) |
| Total | 132 | (100.00%) | 9 | (100.00%) | 77 | (100.00%) | 1 | (100.00%) | 24 | (100.00%) | 243 | (100.00%) |

Offense Categories

| Total * | 1,086 | (100.00%) | 61 | (100.00%) | 142 | (100.00%) | 1 | (100.00%) | 56 | (100.00%) | 1,346 | (100.00%) |
|-----------------|-------|-----------|----|-----------|-----|------------------------|---|-----------|----|-----------|-------|-----------|
| Others Offenses | 7 | (0.64%) | 0 | 0.00% | 0 | 0.00% | 0 | 0.00% | 1 | (1.79%) | 8 | (0.59%) |
| Weapons | 125 | (11.51%) | 8 | (13.11%) | 22 | (15.49%) | 0 | 0.00% | 10 | (17.86%) | 165 | (12.26%) |
| VOP | 251 | (23.11%) | 15 | (24.59%) | 14 | (9.86%) | 0 | 0.00% | 9 | (16.07%) | 289 | (21.47%) |
| Public Order | 140 | (12.89%) | 9 | (14.75%) | 11 | (7. <mark>75%</mark>) | 0 | 0.00% | 7 | (12.50%) | 167 | (12.41%) |
| Property | 179 | (16.48%) | 9 | (14.75%) | 11 | (7.75%) | 0 | 0.00% | 6 | (10.71%) | 205 | (15.23%) |
| Persons | 294 | (27.07%) | 13 | (21.31%) | 76 | (53.52%) | 1 | (100.00%) | 16 | (28.57%) | 400 | (29.72%) |
| Drug | 90 | (8.29%) | 7 | (11.48%) | 8 | (5.63%) | 0 | 0.00% | 7 | (12.50%) | 112 | (8.32%) |

^{*} Juveniles may have mulitiple offenses

