

NJ Office of the Attorney General Juvenile Justice Commission

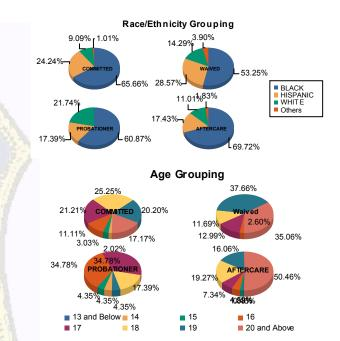
Juvenile Demographics and Statistics

Race/	COMMITTED					WAIVED				ATIONER		AFTER	Total			
Ethnicity	MALE		FEMALE		MALE		FEMALE		MALE		MALE		FEMALE			
BLACK	61	67.03%	4	50.00%	39	52.00%	2	100.00%	14	60.87%	146	70.19%	6	60.00%	272	65.23%
HISPANIC	22	24.18%	2	25.00%	22	29.33%	0	0.00%	4	17.39%	38	18.27%	0	0.00%	88	21.10%
WHITE	7	7.69%	2	25.00%	11	14.67%	0	0.00%	5	21.74%	20	9.62%	4	40.00%	49	11.75%
Others	1	1.10%	0	0.00%	3	4.00%	0	0.00%	0	0.00%	4	1.92%	0	0.00%	8	1.92%
Total	91	100.00%	8	100.00%	75	100.00%	2	100.00%	23	100.00%	208	100.00%	10	100.00%	417	100.00%
						15				1 1	1		- 4	1.0.0		

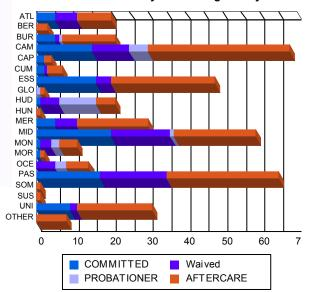
0	0.00%	0	0.00%	0	0.00%	0	0.00%	0	0.00%	1	0.48%	0	0.00%	1	0.24%
2	2.20%	0	0.00%	0	0.00%	0	0.00%	1	4.35%	0	0.00%	0	0.00%	3	0.72
3	3.30%	0	0.00%	0	0.00%	0	0.00%	1	4.35%	4	1.92%	0	0.00%	8	1.92%
6	6.59%	5	62.50%	2	2.67 <mark>%</mark>	0	0.00%	8	34.78%	10	4.81%	0	0.00%	31	7.43%
20	21.98%	1	12.50%	10	13.33 <mark>%</mark>	0	0.00%	8	<mark>34</mark> .78%	15	7.21%	1	10.00%	55	13.19%
24	26.37%	1	12.50%	9	12.00 <mark>%</mark>	0	0.00%	4	17.39%	39	18.75%	3	30.00%	80	19.189
20	21.98%	0	0.00%	29	38.67 <mark>%</mark>	0	0.00%	1	4.35%	35	16.83%	0	0.00%	<mark>85</mark>	20.38
16	17.58%	1	12.50%	25	33.33 <mark>%</mark>	2	100.00%	0	0.00%	104	50.00%	6	60.00%	1 <mark>5</mark> 4	36.93%
91	100.00%	8	100.00%	75	100.00 <mark>%</mark>	2	100.00%	23	100.00%	208	100.00%	10	100.00%	<mark>41</mark> 7	100.00%
1	8.20		17.00		19.07		20.00		16.70	1	9.91	10	20.20	1	9.16
	20 24 20 16 91	2 2.20% 3 3.30% 6 6.59% 20 21.98% 24 26.37% 20 21.98% 16 17.58%	2 2.20% 0 3 3.30% 0 6 6.59% 5 20 21.98% 1 24 26.37% 1 20 21.98% 0 16 17.58% 1 91 100.00% 8	2 2.20% 0 0.00% 3 3.30% 0 0.00% 6 6.59% 5 62.50% 20 21.98% 1 12.50% 24 26.37% 1 12.50% 20 21.98% 0 0.00% 16 17.58% 1 12.50% 91 100.00% 8 100.00%	2 2.20% 0 0.00% 0 3 3.30% 0 0.00% 0 6 6.59% 5 62.50% 2 20 21.98% 1 12.50% 9 20 21.98% 1 12.50% 9 20 21.98% 0 0.00% 29 16 17.58% 1 12.50% 25 91 100.00% 8 100.00% 75	2 2.20% 0 0.00% 0 0.00% 3 3.30% 0 0.00% 0 0.00% 6 6.59% 5 62.50% 2 2.67% 20 21.98% 1 12.50% 10 13.33% 24 26.37% 1 12.50% 9 12.00% 20 21.98% 0 0.00% 29 38.67% 16 17.58% 1 12.50% 25 33.33% 91 100.00% 8 100.00% 75 100.00%	2 2.20% 0 0.00% 0 0.00% 0 3 3.30% 0 0.00% 0 0.00% 0 6 6.59% 5 62.50% 2 2.67% 0 20 21.98% 1 12.50% 10 13.33% 0 24 26.37% 1 12.50% 9 12.00% 0 20 21.98% 0 0.00% 29 38.67% 0 20 21.98% 1 12.50% 25 33.33% 2 91 100.00% 8 100.00% 75 100.00% 2	2 2.20% 0 0.00% 0 0.00% 0 0.00% 0 0.00% 0 0.00% 0 0.00% 0 0.00% 0 0.00% 0 0.00% 0 0.00% 0 0.00% 0 0.00% 0 0.00% 0 0.00% 0 0.00% 0 0.00% 0 0.00% 0 0.00% 0 0.00% 0 0.00% 0 0.00% 0 0.00% 0 0.00% 0 0.00% 0 0.00% 0 0.00% 0 0.00% 0 0.00% 0 0.00% 0 0.00% 0 0.00% 0 0.00% 0 0.00% 0 0.00% 0 0.00% 0 0.00% 0 0.00% 0 0.00% 0 0.00% 0 0.00% 0 0.00% 0 0.00% 0 0.00% 0 0.00% 0 0.00% 0 0.00% 0 0.00% 0	2 2.20% 0 0.00% 0 0.00% 0 0.00% 1 3 3.30% 0 0.00% 0 0.00% 0 0.00% 1 6 6.59% 5 62.50% 2 2.67% 0 0.00% 8 20 21.98% 1 12.50% 10 13.33% 0 0.00% 4 20 21.98% 1 12.50% 9 12.00% 0 0.00% 4 20 21.98% 0 0.00% 29 38.67% 0 0.00% 1 16 17.58% 1 12.50% 25 33.33% 2 100.00% 0 91 100.00% 8 100.00% 75 100.00% 2 100.00% 23	2 2.20% 0 0.00% 0 0.00% 0 0.00% 1 4.35% 3 3.30% 0 0.00% 0 0.00% 0 0.00% 1 4.35% 6 6.59% 5 62.50% 2 2.67% 0 0.00% 8 34.78% 20 21.98% 1 12.50% 9 12.00% 0 0.00% 4 17.39% 20 21.98% 0 0.00% 29 38.67% 0 0.00% 1 4.35% 20 21.98% 0 0.00% 29 38.67% 0 0.00% 1 4.35% 16 17.58% 1 12.50% 25 33.33% 2 100.00% 0 0.00% 91 100.00% 8 100.00% 75 100.00% 2 100.00% 23 100.00%	2 2.20% 0 0.00% 0 0.00% 0 0.00% 1 4.35% 0 3 3.30% 0 0.00% 0 0.00% 0 0.00% 1 4.35% 4 6 6.59% 5 62.50% 2 2.67% 0 0.00% 8 34.78% 10 20 21.98% 1 12.50% 10 13.33% 0 0.00% 4 17.39% 39 20 21.98% 1 12.50% 9 12.00% 0 0.00% 4 17.39% 39 20 21.98% 0 0.00% 29 38.67% 0 0.00% 4 4.35% 35 16 17.58% 1 12.50% 25 33.33% 2 100.00% 0 0.00% 104 91 100.00% 8 100.00% 75 100.00% 2 100.00% 23 100.00% 20	2 2.20% 0 0.00% 0 0.00% 1 4.35% 0 0.00% 3 3.30% 0 0.00% 0 0.00% 1 4.35% 4 1.92% 6 6.59% 5 62.50% 2 2.67% 0 0.00% 8 34.78% 10 4.81% 20 21.98% 1 12.50% 10 13.33% 0 0.00% 8 34.78% 15 7.21% 24 26.37% 1 12.50% 9 12.00% 0 0.00% 4 17.39% 39 18.75% 20 21.98% 0 0.00% 29 38.67% 0 0.00% 4 17.39% 39 18.75% 20 21.98% 0 0.00% 29 38.67% 0 0.00% 1 4.35% 35 16.83% 16 17.58% 1 12.50% 25 33.33% 2 100.00% 0 <td>2 2.20% 0 0.00% 0 0.00% 0 0.00% 1 4.35% 0 0.00% 0 3 3.30% 0 0.00% 0 0.00% 1 4.35% 4 1.92% 0 6 6.59% 5 62.50% 2 2.67% 0 0.00% 8 34.78% 10 4.81% 0 20 21.98% 1 12.50% 10 13.33% 0 0.00% 8 34.78% 15 7.21% 1 24 26.37% 1 12.50% 9 12.00% 0 0.00% 4 17.39% 39 18.75% 3 20 21.98% 0 0.00% 29 38.67% 0 0.00% 1 4.35% 35 16.83% 0 16 17.58% 1 12.50% 25 33.33% 2 100.00% 23 100.00% 208 100.00% 10 <</td> <td>2 2.20% 0 0.00% 0 0.00% 1 4.35% 0 0.00% 0 0.00% 3 3.30% 0 0.00% 0 0.00% 1 4.35% 4 1.92% 0 0.00% 6 6.59% 5 62.50% 2 2.67% 0 0.00% 8 34.78% 10 4.81% 0 0.00% 20 21.98% 1 12.50% 10 13.33% 0 0.00% 8 34.78% 15 7.21% 1 10.00% 24 26.37% 1 12.50% 9 12.00% 0 0.00% 4 17.39% 39 18.75% 3 30.00% 20 21.98% 0 0.00% 29 38.67% 0 0.00% 1 4.35% 35 16.83% 0 0.00% 20 21.98% 0 0.00% 25 33.33% 2 100.00% 0 0.00% 104<td>2 2.20% 0 0.00% 0 0.00% 1 4.35% 0 0.00% 0 0.00% 3 3 3.30% 0 0.00% 0 0.00% 1 4.35% 4 1.92% 0 0.00% 8 6 6.59% 5 62.50% 2 2.67% 0 0.00% 8 34.78% 10 4.81% 0 0.00% 31 20 21.98% 1 12.50% 10 13.33% 0 0.00% 8 34.78% 15 7.21% 1 10.00% 55 24 26.37% 1 12.50% 9 12.00% 0 0.00% 4 17.39% 39 18.75% 3 30.00% 80 20 21.98% 0 0.00% 29 38.67% 0 0.00% 1 4.35% 35 16.83% 0 0.00% 85 16 17.58% 1 12.50% 25 33.33% 2 100.00% 23 100.0% 208 100.00% 10</td></td>	2 2.20% 0 0.00% 0 0.00% 0 0.00% 1 4.35% 0 0.00% 0 3 3.30% 0 0.00% 0 0.00% 1 4.35% 4 1.92% 0 6 6.59% 5 62.50% 2 2.67% 0 0.00% 8 34.78% 10 4.81% 0 20 21.98% 1 12.50% 10 13.33% 0 0.00% 8 34.78% 15 7.21% 1 24 26.37% 1 12.50% 9 12.00% 0 0.00% 4 17.39% 39 18.75% 3 20 21.98% 0 0.00% 29 38.67% 0 0.00% 1 4.35% 35 16.83% 0 16 17.58% 1 12.50% 25 33.33% 2 100.00% 23 100.00% 208 100.00% 10 <	2 2.20% 0 0.00% 0 0.00% 1 4.35% 0 0.00% 0 0.00% 3 3.30% 0 0.00% 0 0.00% 1 4.35% 4 1.92% 0 0.00% 6 6.59% 5 62.50% 2 2.67% 0 0.00% 8 34.78% 10 4.81% 0 0.00% 20 21.98% 1 12.50% 10 13.33% 0 0.00% 8 34.78% 15 7.21% 1 10.00% 24 26.37% 1 12.50% 9 12.00% 0 0.00% 4 17.39% 39 18.75% 3 30.00% 20 21.98% 0 0.00% 29 38.67% 0 0.00% 1 4.35% 35 16.83% 0 0.00% 20 21.98% 0 0.00% 25 33.33% 2 100.00% 0 0.00% 104 <td>2 2.20% 0 0.00% 0 0.00% 1 4.35% 0 0.00% 0 0.00% 3 3 3.30% 0 0.00% 0 0.00% 1 4.35% 4 1.92% 0 0.00% 8 6 6.59% 5 62.50% 2 2.67% 0 0.00% 8 34.78% 10 4.81% 0 0.00% 31 20 21.98% 1 12.50% 10 13.33% 0 0.00% 8 34.78% 15 7.21% 1 10.00% 55 24 26.37% 1 12.50% 9 12.00% 0 0.00% 4 17.39% 39 18.75% 3 30.00% 80 20 21.98% 0 0.00% 29 38.67% 0 0.00% 1 4.35% 35 16.83% 0 0.00% 85 16 17.58% 1 12.50% 25 33.33% 2 100.00% 23 100.0% 208 100.00% 10</td>	2 2.20% 0 0.00% 0 0.00% 1 4.35% 0 0.00% 0 0.00% 3 3 3.30% 0 0.00% 0 0.00% 1 4.35% 4 1.92% 0 0.00% 8 6 6.59% 5 62.50% 2 2.67% 0 0.00% 8 34.78% 10 4.81% 0 0.00% 31 20 21.98% 1 12.50% 10 13.33% 0 0.00% 8 34.78% 15 7.21% 1 10.00% 55 24 26.37% 1 12.50% 9 12.00% 0 0.00% 4 17.39% 39 18.75% 3 30.00% 80 20 21.98% 0 0.00% 29 38.67% 0 0.00% 1 4.35% 35 16.83% 0 0.00% 85 16 17.58% 1 12.50% 25 33.33% 2 100.00% 23 100.0% 208 100.00% 10

Sentencing County

•																
ATL	5	5.49%	0	0.00%	6	8.00%	0	0.00%	0	0.00%	8	3.85%	1	10.00%	20	4.80%
BER	0	0.00%	0	0.00%	0	0.00%	0	0.00%	0	0.00%	3	1.44%	0	0.00%	3	0.72%
BUR	5	5.49%	0	0.00%	1	1.33%	0	0.00%	1	4.35%	13	6.25%	1	10.00%	21	5.04%
CAM	13	14.29%	2	25.00%	8	10.67%	2	100.00%	5	21.74%	37	17.79%	1	10.00%	68	16.31%
CAP	2	2.20%	0	0.00%	0	0.00%	0	0.00%	0	0.00%	2	0.96%	0	0.00%	4	0.96%
CUM	2	2.20%	0	0.00%	1	1.33%	0	0.00%	0	0.00%	3	1.44%	1	10.00%	7	1.68%
ESS	16	17.58%	0	0.00%	4	5.33%	0	0.00%	0	0.00%	28	13.46%	0	0.00%	48	11.51%
GLO	0	0.00%	0	0.00%	0	0.00%	0	0.00%	1	4.35%	1	0.48%	0	0.00%	2	0.48%
HUD	1	1.10%	0	0.00%	5	6.67%	0	0.00%	10	43.48%	5	2.40%	0	0.00%	21	5.04%
HUN	0	0.00%	0	0.00%	0	0.00%	0	0.00%	0	0.00%	1	0.48%	0	0.00%	1	0.24%
MER	5	5.49%	0	0.00%	6	8.00%	0	0.00%	0	0.00%	17	8.17%	2	20.00%	30	7.19%
MID	17	18.68%	3	37.50%	16	21.33%	0	0.00%	1	4.35%	21	10.10%	1	10.00%	59	14.15%
MON	1	1.10%	0	0.00%	3	4.00%	0	0.00%	2	8.70%	5	2.40%	0	0.00%	11	2.64%
MOR	1	1.10%	0	0.00%	0	0.00%	0	0.00%	0	0.00%	1	0.48%	0	0.00%	2	0.48%
OCE	0	0.00%	0	0.00%	5	6.67%	0	0.00%	3	13.04%	6	2.88%	0	0.00%	14	3.36%
PAS	15	16.48%	2	25.00%	18	24.00%	0	0.00%	0	0.00%	29	13.94%	1	10.00%	65	15.59%
SOM	0	0.00%	0	0.00%	0	0.00%	0	0.00%	0	0.00%	1	0.48%	0	0.00%	1	0.24%
SUS	0	0.00%	0	0.00%	0	0.00%	0	0.00%	0	0.00%	1	0.48%	0	0.00%	1	0.24%
UNI	8	8.79%	1	12.50%	2	2.67%	0	0.00%	0	0.00%	18	8.65%	2	20.00%	31	7.43%
OTHER	0	0.00%	0	0.00%	0	0.00%	0	0.00%	0	0.00%	8	3.85%	0	0.00%	8	1.92%
Total	91	100.00%	8	100.00%	75	100.00%	2	100.00%	23	100.00%	208	100.00%	10	100.00%	417	100.00%
	1															



Count of Juveniles By Sentencing County



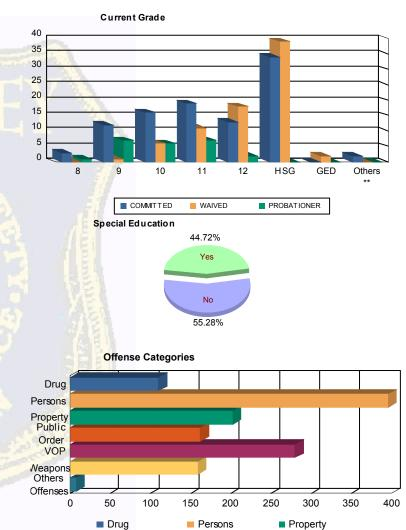


NJ Office of the Attorney General Juvenile Justice Commission



Juvenile Demographics and Statistics

Current		COMMI	TTED			WAIV	ED		PROB	ATIONER	Total		
Grade	м	ALE	FEMALE		MALE		FEI	MALE	М	ALE	COL HEL		
8	3	(3.30%)	0	0.00%	0	0.00%	0	0.00%	1	(4.35%)	4	(2.01%)	
9	9	(9.89%)	3	(37.50%)	1	(1.33%)	0	0.00%	7	(30.43%)	20	(10.05%)	
10	14	(15.38%)	2	(25.00%)	6	(8.00%)	0	0.00%	6	(26.09%)	28	(14.07%)	
11	18	(19.78%)	1	(12.50%)	11	(14.67%)	0	0.00%	7	(30.43%)	37	(18.59%)	
12	13	(14.29%)	0	0.00%	18	(24.00%)	0	0.00%	2	(8.70%)	33	(16.58%)	
HSG	32	(35.16%)	2	(25.00%)	37	(49.33%)	2	(100.00%)	0	0.00%	73	(36.68%)	
GED	0	0.00%	0	0.00%	2	(2.67%)	0	0.00%	0	0.00%	2	(1.01%)	
Others **	2	(2.20%)	0	0.00%	0	0.00%	0	0.00%	0	0.00%	2	(1.01%)	
Total	91	(100.00%)	8	(100.00%)	75	(100.00%)	2	(100.00%)	23	(100.00%)	199	(100.00%)	



VOP

Weapons

Public Order

Others Offenses

** Includes Aged Out Juveniles and Pending Records

Special Education Services

				and the second se		and the second sec
Yes	38 (41.76%)	7 (87.50%)) 31 <mark>(41.33%)</mark>	2 (100.00%)	11 (47.83%)	89 (44.72%)
No	53 (58.24%)	1 (12.50%)	44 (58.67%)	0 0.00%	12 (52.17%)	110 (55.28%)
Total	91 (100.00%)	8 (100.00%)) 75 <mark>(100.00%</mark>)	2 (100.00%)	23 (100.00%)	199 (100.00%)

Offense Categories

Drug	88	(8.26%)	7	(12.28%)	8	(5.71%)	0	0.00%	7	(12.96%)	110	(8.35%)
Persons	290	(27.23%)	12	(21.05%)	77	(55.00%)	1	(100.00%)	16	(29.63%)	396	(30.07%)
Property	176	(16.53%)	8	(14.04%)	12	(8.57%)	0	0.00%	6	(11.11%)	202	(15.34%)
Public Order	136	(12.77%)	8	(14.04%)	11	(7.86%)	0	0.00%	7	(12.96%)	162	(12.30%)
VOP	244	(22.91%)	14	(24.56%)	14	(10.00%)	0	0.00%	8	(14.81%)	280	(21.26%)
Weapons	124	(11.64%)	8	(14.04%)	18	(12.86%)	0	0.00%	9	(16.67%)	159	(12.07%)
Others Offenses	7	(0.66%)	0	0.00%	0	0.00%	0	0.00%	1	(1.85%)	8	(0.61%)
Total *	1,065	(100.00%)	57	(100.00%)	140	(100.00%)	1	(100.00%)	54	(100.00%)	1,317	(100.00%)

* Juveniles may have mulitiple offenses