



# NJ Office of the Attorney General Juvenile Justice Commission



## Juvenile Demographics and Statistics

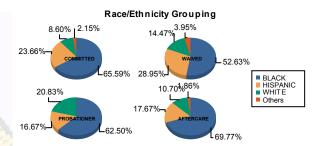
Race/		COMM	ITTEI	)		WAI	VED			PRO	BATIONER		AFTER	CARE		Total	
Ethnicity	N	MALE	ı	EMALE		MALE		FE	MALE	ı	MALE		MALE	· F	EMALE		
BLACK	57	67.06%	4	50.00%	39	52.00%	1	À	100.00%	15	62.50%	145	70.39%	5	55.56%	266	65.20%
HISPANIC	21	24.71%	1	12.50%	22	29.33%	0		0.00%	4	16.67%	37	17.96%	1	11.11%	86	21.08%
WHITE	6	7.06%	2	25.00%	11	14.67%	0		0.00%	5	20.83%	20	9.71%	3	33.33%	47	11.52%
Others	1	1.18%	1	12.50%	3	4.00%	0		0.00%	0	0.00%	4	1.94%	0	0.00%	9	2.21%
Total	85	100.00%	8	100.00%	75	100. <mark>00%</mark>	1		100.00%	24	100.00%	206	100.00%	9	100.00%	408	100.00%

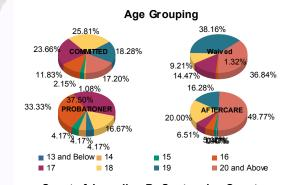
#### Age

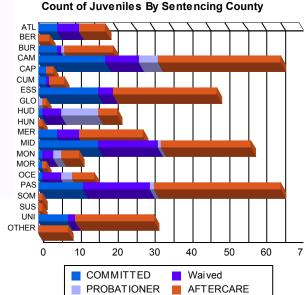
	5.88% 2	05.000/	_			100		2.1	Jr 1. 1	TARONOVIIIO		1.6		
		25.00%	7	9.33%	0	0.00%	4	16.67%	40	19.42%	3	33.33%	78	19.12%
19 17 20.	0.00% 0	0.00%	29	38.67%	0	0.00%	1	4.17%	35	16.99%	0	0.00%	82	20.10%
20 and Above 16 18.	8.82% 0	0.00%	27	36.00 <mark>%</mark>	1	100.00%	0	0.00%	102	49.51%	5	55.56%	151	37.01%
Total 85 100.	0.00% 8	100.00%	75	100.00%	1	100.00%	24	100.00%	206	100.00%	9	100.00%	408	100.00%

#### **Sentencing County**

ATL	5	5.88%	0	0.00%	6	8.00%	0	0.00%	0	0.00%	7	3.40%	0	0.00%	18	4.41%
BER	0	0.00%	0	0.00%	0	0.00%	0	0.00%	0	0.00%	3	1.46%	0	0.00%	3	0.74%
BUR	5	5.88%	0	0.00%	1	1.33%	0	0.00%	1	4.17%	13	6.31%	0	0.00%	20	4.90%
CAM	14	16.47%	4	50.00%	8	10.67%	1	100.00%	5	20.83%	32	15.53%	1	11.11%	65	15.93%
CAP	2	2.35%	0	0.00%	0	0.00%	0	0.00%	0	0.00%	2	0.97%	0	0.00%	4	0.98%
сим	2	2.35%	0	0.00%	1	1.33%	0	0.00%	0	0.00%	3	1.46%	1	11.11%	7	1.72%
ESS	16	18.82%	0	0.00%	4	5.33%	0	0.00%	0	0.00%	28	13.59%	0	0.00%	48	11.76%
GLO	0	0.00%	0	0.00%	0	0.00%	0	0.00%	1	4.17%	1	0.49%	0	0.00%	2	0.49%
HUD	1	1.18%	0	0.00%	5	6.67%	0	0.00%	10	41.67%	5	2.43%	0	0.00%	21	5.15%
HUN	0	0.00%	0	0.00%	0	0.00%	0	0.00%	0	0.00%	1	0.49%	0	0.00%	1	0.25%
MER	5	5.88%	0	0.00%	6	8.00%	0	0.00%	0	0.00%	15	7.28%	2	22.22%	28	6.86%
MID	14	16.47%	2	25.00%	16	21.33%	0	0.00%	1	4.17%	22	10.68%	2	22.22%	57	13.97%
MON	1	1.18%	0	0.00%	3	4.00%	0	0.00%	2	8.33%	5	2.43%	0	0.00%	11	2.70%
MOR	1	1.18%	0	0.00%	0	0.00%	0	0.00%	0	0.00%	1	0.49%	0	0.00%	2	0.49%
OCE	1	1.18%	0	0.00%	5	6.67%	0	0.00%	3	12.50%	6	2.91%	0	0.00%	15	3.68%
PAS	11	12.94%	1	12.50%	18	24.00%	0	0.00%	1	4.17%	33	16.02%	1	11.11%	65	15.93%
SOM	0	0.00%	0	0.00%	0	0.00%	0	0.00%	0	0.00%	1	0.49%	0	0.00%	1	0.25%
sus	0	0.00%	0	0.00%	0	0.00%	0	0.00%	0	0.00%	1	0.49%	0	0.00%	1	0.25%
UNI	7	8.24%	1	12.50%	2	2.67%	0	0.00%	0	0.00%	19	9.22%	2	22.22%	31	7.60%
OTHER	0	0.00%	0	0.00%	0	0.00%	0	0.00%	0	0.00%	8	3.88%	0	0.00%	8	1.96%
Total	85	100.00%	8	100.00%	75	100.00%	1	100.00%	24	100.00%	206	100.00%	9	100.00%	408	100.00%









# NJ Office of the Attorney General Juvenile Justice Commission



## Juvenile Demographics and Statistics

Current		СОММ	TTED			WAIV	/ED		PROB	ATIONER	Total	
Grade	М	ALE	FEI	MALE	М	ALE	FE	MALE	М	ALE		
8	3	(3.53%)	0	0.00%	0	0.00%	0	0.00%	1	(4.17%)	4	(2.07%)
9	6	(7.06%)	1	(12.50%)	1	(1.33%)	0	0.00%	6	(25.00%)	14	(7.25%
10	14	(16.47%)	3	(37.50%)	6	(8.00%)	0	0.00%	7	(29.17%)	30	(15.54%
11	18	(21.18%)	2	(25.00%)	11	(14.67%)	0	0.00%	6	(25.00%)	37	(19.17%
12	13	(15.29%)	1	(12.50%)	18	(24.00%)	0	0.00%	4	(16.67%)	36	(18.65%
HSG	28	(32.94%)	1	(12.50%)	37	(49.33%)	1	(100.00%)	0	0.00%	67	(34.72%
GED	0	0.00%	0	0.00%	2	(2.67%)	0	0.00%	0	0.00%	2	(1.04%)
Others **	3	(3.53%)	0	0.00%	0	0.00%	0	0.00%	0	0.00%	3	(1.55%
Total	85	(100.00%)	8	(100.00%)	75	(100.00%)	1	(100.00%)	24	(100.00%)	193	(100.00%)

<sup>\*\*</sup> Includes Aged Out Juveniles and Pending Records

### **Special Education Services**

Yes	37	(43.53%)	5	(62.50%)	31	(41.33%)	1	(100.00%)	13	(54.17%)	87	(45.08%)
No	47	(55.29%)	3	(37.50%)	44	(58.67%)	0	0.00%	11	(45.83%)	105	(54.40%)
Pending	1	(1.18%)	0	0.00%	0	0.00%	0	0.00%	0	0.00%	1	(0.52%)
Total	85	(100.00%)	8	(100.00%)	75	(100.00%)	1	(100.00%)	24	(100.00%)	193	(100.00%)

### **Offense Categories**

Total *	1,049	(100.00%)	52	(100.00%)	140	(100.00%)	1	(100.00%)	57	(100.00%)	1,299	(100.00%)
Others Offenses	7	(0.67%)	0	0.00%	0	0.00%	0	0.00%	1	(1.75%)	8	(0.62%)
Weapons	123	(11.73%)	7	(13.46%)	18	(12.86%)	0	0.00%	10	(17.54%)	158	(12.16%)
VOP	239	(22.78%)	13	(25.00%)	14	(10.00%)	0	0.00%	9	(15.79%)	275	(21.17%)
Public Order	134	(12.77%)	6	(11.54%)	11	(7.8 <mark>6%)</mark>	0	0.00%	7	(12.28%)	158	(12.16%)
Property	177	(16.87%)	7	(13.46%)	12	(8.57%)	0	0.00%	7	(12.28%)	203	(15.63%)
Persons	286	(27.26%)	13	(25.00%)	77	(55.00%)	1	(100.00%)	16	(28.07%)	393	(30.25%)
Drug	83	(7.91%)	6	(11.54%)	8	(5.71%)	0	0.00%	7	(12.28%)	104	(8.01%)

<sup>\*</sup> Juveniles may have mulitiple offenses

