

Thermal Stress Relief for the Upper Delaware:

It's needed. We know how to do it. It's feasible. Why not now?

Presented at RFAC Hawley, PA December 3, 2015

Peter Kolesar Columbia University Water Center

Why We Care







why not stress heller now:

A Little History

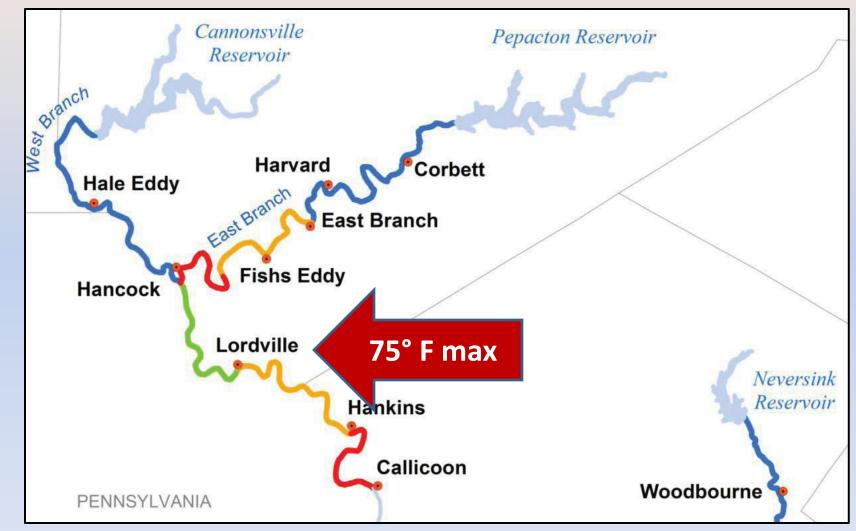
- Thermal stress relief has been a key goal of the Delaware Watershed Conservation Coalition since 2011.
- At RFAC meetings in December 2012 and again in March 2013, after a year of research, Jim Serio and I presented our analysis and proposal for an experimental relief program. Using data from 1993 to 2012 we showed that:
 - On average about 10 serious thermal stress events occur per summer, and most could be mitigated by pulsed releases of cold water from the Cannonsville reservoir.
 - The amount of water needed for relief is typically available in the reservoirs and would not put the needs of NYC or other Decree Parties at risk.
 - Thermal stress events can be forecasted, and can be avoided by preplanned action.
- Our proposal has been rejected/ignored -- without refutation. Additional data gathered since 2013 only strengthens our case. Yet, we face the summer of 2016 without a relief protocol or guidelines in place.

I. The Thermal Stress Problem, and Our Solution

Severe Thermal Stress

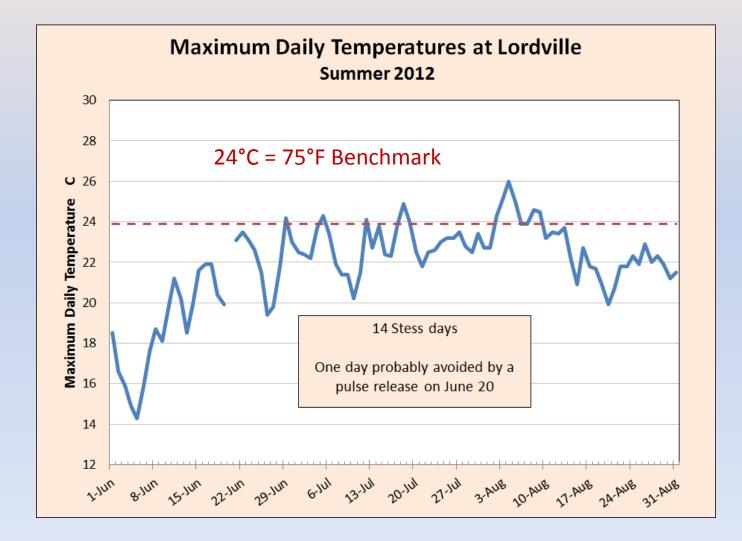
- The scientific literature shows that trout, a cold water species, are in 'severe thermal stress' whenever the daily maximum water temperature exceeds 75°F, that is, 23.9 C°.
- Use of this stress definition on the Delaware is supported by ample precedent:
 - DRBC Docket D77-20 CP Revision 1 (1977) and Revision 7, 2004, both have thermal targets of 75°F.
 - J. Douglas Sheppard, New York Reservoir Releases Monitoring and Evaluation Summary Report Sheppard Report, Technical Report 83-5, NYS-DEC, 1983
 - Mark Hartle, Preliminary Report on Trout Habitat -Water Temperature Relationships in the Upper Delaware Basin, PF&BC, SEF report the RFAC of the DRBC, August, 2010
 - John Pizzimenti, Lackawaxen River Thermal Decision Support System, Progress Report 2011

Our Focus: Mitigating Stress Down to Lordville (Keep maximum river temperature below 75° F)



Source: Joint Fisheries White Paper, January 2010

The Need: Although, through the FFMP/OST, base releases have improved since 2007, the thermal stress problem remains: For example, there were 14 avoidable stress days in 2012.



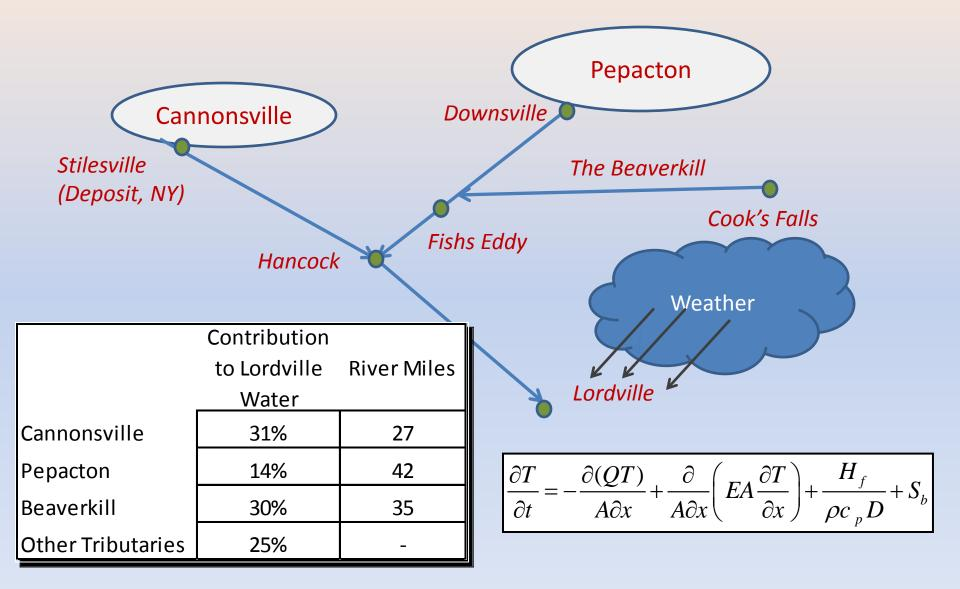
The Magnitude of the Problem: Stress Conditions at Lordville, 1993 to 2014

Year	Stress Days	Degree Days		
1993	7	4.9		
1994	17	14.2		
1995	23	19.3		
Lordville Gage Not Operating				
2007	9	4.9		
2008	18	19.3		
2009	0	0.0		
2010	18	18.6		
2011	3	2.2		
2012	14	8.1		
2013	3	1.8		
2014	0	0.0		
Average	10.2	8.5		
Minimum	0	0.0		
Maximum	23	19.3		

- In an average summer there were
 10.2 severe thermal stress days
 requiring 8.5 degree days of
 cooling to bring them down to the
 75° F benchmark.
- The worst summer, 1995, had 23 stress days requiring 19.3 degree days of cooling.

(We presented detailed analysis on the duration, severity and timing of stress events.)

Our Engineering Approach to Cooling Lordville



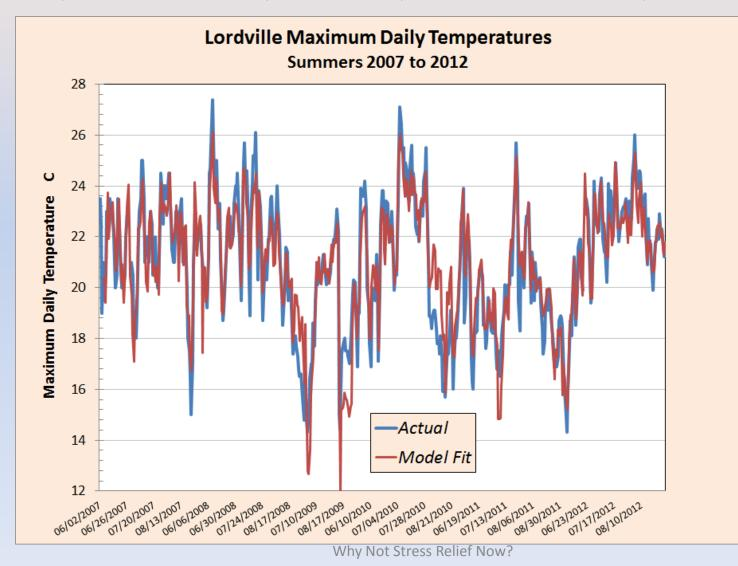
A Simple Linear Approximation: Typical Results:

A Regression Model with yesterday's Stilesville flow and yesterday's Deposit max air temperature, and today's Fishs Eddy maximum water temperature

```
The regression equation is
LordTmax = 4.72 - 0.00473 StilFloLag + 0.0995 DepTmaxLag +
0.500 FishTmax
498 cases used, 4 cases contain missing values
Predictor
                 Coef
                          SE Coef
                                       Т
                                              Ρ
                                                  VIF
Constant
                4.7235
                          0.5169
                                     9.14 0.000
                          0.00017 -27.37 0.000 1.109
StilFloLag
               -0.00473
DepTmaxLaq
                          0.00882 11.28 0.000 1.894
                0.09952
FishTmax
               0.49958 0.02154 23.20 0.000
                                                 1.891
S = 0.984521 R-Sq = 85.2% R-Sq(adj) = 85.1%
Analysis of Variance
Source
               DF
                        SS.
                               MS
            3 2759.97 919.99 949.15 0.000
Regression
Residual Error 494 478.82
                           0.97
Total
               497
                   3238.79
```

An Excellent Model Fit during Five Summers:

Model with yesterday's Stilesville flow and yesterday's Deposit max air temperature, and today's Fishs Eddy maximum water temperature



The Bottom Line:

- We estimate that:
 - It takes about 221 cfs to lower Lordville 1°C or equivalently about 118 cfs to lower it by 1°F.
 - Cooling to a 75°F maximum would require about 2,100 cfs days of water during an average summer, cooling during the worst summer about 4,000 cfs days.
- A modest amount of water: On average
 - 0.7% of NYC diversions
 - 10% of the excess release during the Cannonsville seepage event.
 - 22% of the special needs bank of the IERQ
 - One day of thermal relief equals the amount of excess water available daily per the NYC-Dep OST Summary reports.

We recommend that

- When river temperatures at Lordville are expected to exceed 75°F, additional water be released to lower the temperature to 75, per our estimates of 221 cfs per degree C – as long as this does not exhaust a 'special needs' water bank, or lower reservoir storage below 'normal' levels.
- (Procedural details can be developed in collaboration with the Decree Parties.)

The stress event of July 2013 confirmed the soundness of this proposal

- In mid July 2013 the Weather Bureau forecasted a heat wave, and we
 predicted a concomitant stress event in the river. On July 14, with the NYC
 reservoirs at 96.9 % capacity, the Coalition and the UDC called for a relief
 release from Cannonsville.
- The Decree Parties had no preplanned relief protocol in place. To make matters worse, key decision makers were unreachable during the critical days leading up to the heat wave. This led to a chaotic situation and delays in decision making.
- On July 16, after numerous petitions from the community, the Decree Parties instituted a 300 cfs pulse relief release for July 17 & 18 that essentially followed our recommendations. Severe thermal stress was largely avoided, but lack of an approved protocol resulted in avoidable anxiety, agitation and delay, less thermal protection, and a less efficient use of available water. Detailed analysis of this event confirmed the soundness of our framework, and was shared with the Decree Parties.

Consistency with Recent USGS Studies

- The USGS has been conducting extensive river temperature modeling as part of its Delaware River Basin WaterSMART Focus Area Study.
- Their research, reported in a 2014 paper in the *Journal of Hydrology*, and additional research summarized in their November 19, 2015 WaterSMART webinar, uses data and methodology paralleling our own.
- We believe that their results, although not explicitly addressing the questions we have considered, are broadly supportive of our findings.
- Moreover, the research methods used by the USGS researchers and used by us fall within generally accepted statistical methodology employed routinely by hydrologists to study River temperature problems

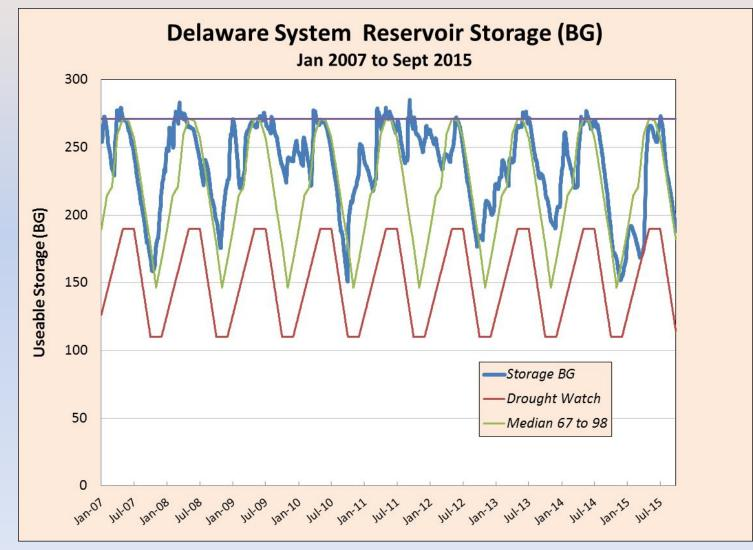
Reference: J.C. Cole et al, "Developing and Testing Temperature Models for Regulated Systems: A Case Study on the Upper Delaware River", Journal of Hydrology 519 (2014) 588 – 598

II. Water Availability for Thermal Relief

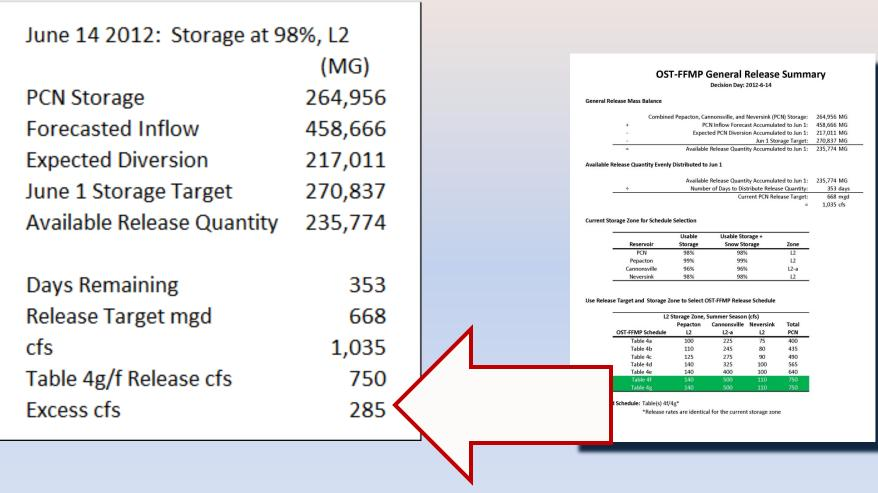
Except in all the most dire circumstances, the needed water is available.

- 1. Actual reservoir storage since 2007 (under the FFMP rules) has been well inside the normal range (L2), averaging 22 BG above the historical median. The reservoirs have spilled in every year since 2007.
- 2. According to the NYC-DEP's OST-FFMP General Release Summaries, actual releases have averaged about 250 cfs below NYC-DEP's own computation of water available.
- 3. The Croton Water Treatment Facility, restores 290 mgd of high quality water to NYC's water supply. This reduces the City's dependence on Delaware water and should be reflected in an increase of the OST-FFMP's computation of available water.
- 4. The NYC water supply system is very robust and should be able to handle the modest amounts of water needed for thermal relief.
- 5. The OST/FFMP program already has an IERQ water bank of 9,423 cfs days available to meet "special needs." In most summers significant amounts of the IERQ have not been used 7,376 cfs days unused on average since 2007.

1. There is Typically Enough Water in the Reservoirs to Support Thermal Relief



2. NYC's OST-FFMP computations show there is additional available water



These FFMP-OST Summaries are posted on the Rivermaster's website http://water.usgs.gov/osw/odrm/weekly.html

3. Croton being online adds to NYC's available water supply





The additional 290 mgd of capacity makes NYC less reliant on the Delaware system

4. And the NYC water supply system is, by NYCDEP's own claims, and by recent experience very robust.

 In July of this year seepage occurred below the Cannonsville Dam during preparations for the proposed hydro facility and FEMA ordered that the reservoir be emptied. Though the NYC- DEP was prepared to fully empty Cannonsville if necessary to deal with the seepage problem they, stated:

"Actions being taken at Cannonsville Reservoir do not pose a risk to New York City's water supply."

- During the seepage crisis the DEP was releasing 1,492 cfs into the river, about 900 cfs above 'normal'... far more than anything needed by a thermal relief program.
- And today, despite the July crisis, PCN reservoir storage is and has been above normal since October.

Today, notwithstanding the July Cannonsville seepage crisis, NYC-DEP estimates there is 290 cfs excess available water.

November 11, 2015 Storage at 67% (L2)

Combined PCN Storage (MG)	180,721
Inflow Forecast to Jun 1	290,110
Expected Diversions to Jun 1	122,246
Jun 1 Storage Target	270,870
Available Release Quantity	77,715
Days Remaning to Jun 1	202
Release Target MGD	385
Release Target CFS	595
Table 4g Release	305
Excess CFS Available	290



5. The IERQ is explicitly designated to meet special needs –such as thermal relief

- The Interim Excess Release Quantity (IERQ) is a complex aspect of the 1954 Supreme Court decree included in the current OST-FFMP that prevents NYC from hoarding water. It requires NYC to release water into the river over & above meeting the 1750 cfs target at Montague.
- The IERQ already includes a water bank of 9,423 cfs days available to meet "special needs." In most summers significant amounts of the IERQ have not been used – 7,376 cfs days unused on average since 2007.
- A correct proper computation of the IERQ, using the City's maximum consumption over the last five years, would increase the water available for 'special needs' by a factor of four or more. (ref. Garth Pettinger computations)

III. Forecasting and Implementation

Thermal stress events are not surprises!

Relief Action Triggers

- Thermal relief releases should be triggered by forecasts of thermal stress. The key indicators are rising river temperatures, high air temperatures and weather bureau forecasts of air temperatures and precipitation.
 - The PAF&BC has done an excellent job of forecasting thermal events over at least the last five years.
 - Our research has shown that thermal stress in the Delaware is highly correlated with temperature heat waves -- which are themselves very well forecasted by the Binghamton weather station. Since 2007 they have accurately forecasted all 8 long-duration heatwaves and the river went into thermal stress at Lordville during each of them.
- While one could wait until the river actually goes into thermal stress before making an relief release, this is damaging to the ecology and actually wasteful of water.

We Recommend a Prudent Approach

- Thermal relief releases should <u>not</u> be made if they would put reservoir storage levels below 'normal' (L2).
- Since the environment suffers most if reservoir levels drop below L2, the Coalition would be the last to recommend action that would risk such an event. If reservoir storage drops into L3, NYC and NJ suffer no reduction in diversions, the Montague target is reduced by 5%, but discharges into the Upper Delaware drop by 64%!!

Ref: Tables 1 and 3 of the 2015 FFMP agreement

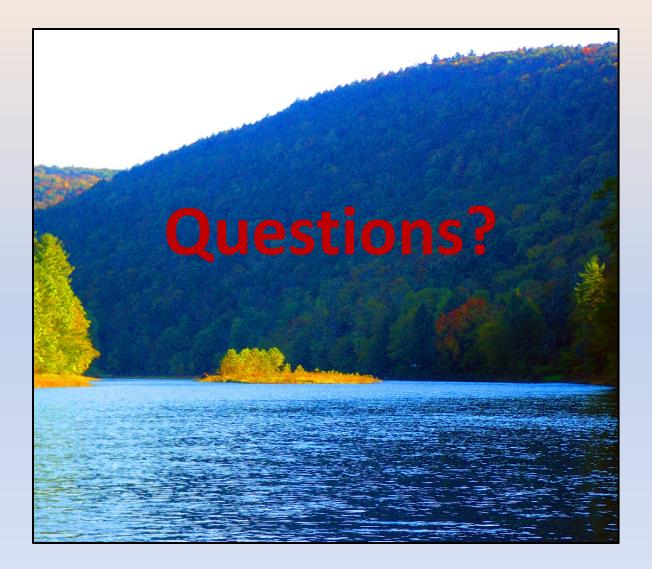
Thermal Relief Precedents

- The thermal relief framework that we are proposing is not revolutionary.
- A thermal relief bank managed by NYS-DEC was included in the predecessor to the FFMP (Rev 7).
- Similar thermal relief regimes have been used for years on the Madison River in Montana, on the Mountain Fork River in Oklahoma, on several rivers in Australia, and notably right here on the Lackawaxen, a tributary of the Delaware. (Under the supervision of the PA F&BC.)
- The concept has been researched by the USGS WaterSMART project.

IV. Closing

We Recommend

- The Decree Parties should implement an <u>experimental</u> thermal stress relief protocol <u>before</u> the summer 2016. This would protect the trout in the upper main stem from the worst stress conditions at no water availability risk to anyone, reduce the decision burden on the river's managers, and relieve the fishing community of much summertime anxiety.
- Jim Serio and I, and my colleagues at the Columbia Water Center, again volunteer to collaborate with the Delaware Watershed Conservation Coalition, the Decree Parties, the DRBC and the Office of the Delaware River Master to this end. We have worked collaboratively in the past for the benefit of all. Let's do it again.



Appendix

From Rev 1 (1977)

C. Special Thermal Stress Releases

Special releases may be made from one or more of the reservoirs in order to relieve thermal stress conditions which pose a threat to fisheries. The total volume of such releases should not exceed 6000 CFS days from all reservoirs. Thermal releases, with a one day lead time, would be made whenever the maximum water temperatures in designated downstream areas as determined from measurements at Callicoon, Harvard, Woodburn, or Hale Eddy is projected to exceed a maximum of 75°F or a 72°F daily average. If the 6000 CFS days reserve is not used by October 31 of any year it will not be used thereafter. No releases for relieving thermal stress would be required from November 1 to April 30 of any year. Releases for purposes of relieving thermal stress shall be at the direction of NY DFC

From Rev 7 (2004)

4. There is hereby established, for thermal and habitat protection in the tailwaters below the City Delaware Reservoirs, for the period beginning May 1, 2004 and ending May 31, 2007, a Habitat Protection Bank (HPB), with the following provisions:

A. A "Habitat Protection Bank (HPB)" of 20,000 cubic feet per second days (cfs-days) is established, which shall consist of: an Excess Release Quantity Bank (ERQB) of 5,700 cfs-days, provided from the Excess Release Quantity (ERQ); a Thermal Release Bank (TRB) of 9200 cfs-days; and a Supplemental Release Bank (SRB) of 5,100 cfs-days. Water from the ERQ shall be credited on June 15, and any water remaining from that quantity shall expire on March 15 of the following year. The 9,200 cfs-days TRB and 5,100 cfs-days SRB shall be credited on May 1, and any water remaining in these banks shall expire on April 30 of the following year. In any year during which the Drought Operations Plan for Lake Wallenpaupack is not in effect, the HPB shall be limited to 16,000 cfs-days, consisting of: an ERQB of 3,420 cfs-days from the ERQ; a TRB of 9,200 cfs-days; and an SRB of 3,380 cfs-days. Waters from the ERQ not contributed to the HPB shall be utilized to provide a proportionally-reduced increase in the Montague flow objective according to the current procedures, or may be banked in accordance with the procedures outlined in the Lower Basin Drought Management Plan. In addition, an Amelioration Bank (AB) of 3,000 cfs-days may be available subject to the provisions of Paragraph 6.

Continued

B. The TRB shall be used to direct releases during May 1 through October 31 so as to prevent to the maximum extent possible any instantaneous water temperature higher than 75° F or any daily average temperature higher than 72° F in the designated downstream areas as determined from measurements at the Hale Eddy, Harvard, Bridgeville, Hancock and Hankins gaging stations. Designated downstream areas shall mean the following waters:

• The West Branch Delaware River between Cannonsville Reservoir and Hancock, NY

• The East Branch Delaware River between Pepacton Reservoir and the confluence of the East Branch Delaware River and the Beaver Kill

- The Delaware River between Hancock, NY and Hankins, NY
- The Neversink River between Neversink Reservoir and Bridgeville, NY

Any quantity of water remaining in the TRB after October 31 may subsequently be used for habitat protection.

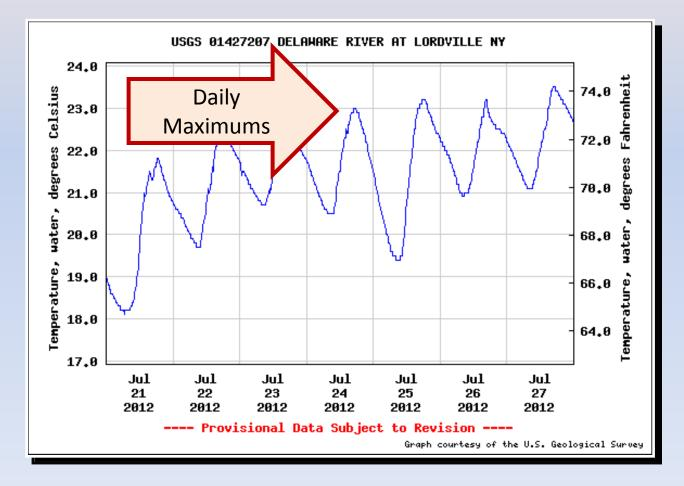
True on Oct 13 to, even given the Cannonsville seepage crisis of this summer, NYC-DEP estimates there was adequate water.

October 13,2015: storage at 6	6% <i>,</i> L2	
	(MG)	
PCN Storage	180,130	
Forecasted Inflow	302,527	OST-FFMP General Release Summary Decision Day: 17/3/2015
Expected Diversion	141,414	General Release Mass Balance Controler Psychol, Canonicalia and Memorial PCR Storage 4 COLI More Invested Accurated to 311 2 Controler Psychol Control Accurated to 311 2 Controler Psychol Control Co
June 1 Storage target	270,870	Available Release Quantity Eventy Distributed to June 1 Available Release Quantity Available Release Quantity Accumulated to Jun 1 (Viamiter of Days to Distribute Release Quarty Current VIA Release Target
Available Release Quantity	70,374	Current Storage Zone for Schedule Selection Current Storage Zone Current Storage Zo
Days Remaining	233	Visit applicable (now shraps is included in the forecast) Use Release Target and Storage Zone to Select OST-FHP Release Schedule Lister Release Target and Storage Zone to Select OST-FHP Release Schedule Cost-Hit Schedule Cost-Hit Schedule Lister Lister Lister Lister
Release target (MGD	302	Turche 40 50 75 35 Tartiel 40 55 48 40 Tartiel 40 60 90 45 Tartiel 40 70 70 50 Tartiel 40 70 70 50 Tartiel 40 80 72 50 Tartiel 40 80 75 50
(CFS)	467	Selected Scheduler Tablets diffet "Release rates are divertical for the current storage zone Comments
Table 4f/4g rlease (CFS)	305	
Excess CFS Available	162	

180,721 MG 290,110 MG 22,246 MG 70,870 MG 77,714 MG

Defining Severe Thermal Stress

• The Upper Delaware River Tailwaters Coalition has agreed that trout are in 'severe thermal stress' whenever the daily maximum water temperature exceeds 75°F, that is, 23.9 C°.



The influence of weather and weather forecasts on river temperatures is well understood.

- Local air temperatures, particularly during heat waves, have a strong influence on Upper Delaware water temperatures and on the occurrence of potential severe stress events.
- The Binghamton weather bureau office has done a good job of forecasting high daily maximum air temperatures. It identifies in advance individual days with very high temperatures and more importantly sequences of consecutive hot days – 'heat waves'. Since 2007 they have accurately forecasted all 8 long-duration heatwaves and the river went into thermal stress at Lordville during each of them.
- Relying in part on such air temperature forecasts, the PA F&BC has in recent years done an excellent job of forecasting thermal stress events.

