Maximizing Co-Teaching Utilizing the 6 Models & More!!



Presented By:
Betzi Beck & Maureen Bernstein
North Brunswick Township Public Schools
Ebeck@nbtschools.org

Ice breaker How Are You Feeling right now?

- 1. Grab your phone
- 2. Go to www.menti.com
- **3.** Put in the code **76 97 44**
- 4. Choose as many as you want



Jot Down any ideas/activities that stick with you!!!



Always be thinking...

- -How could this help with my current job?
- -What might I need to **adjust** w/this strategy/activity to meet my needs?

Who Am I? What's My Why?

Betzi Beck

- -Wife of 22 years
- -Mother of 2
- -4 siblings
- -teacher since 1995
- -Co-teacher
- -Special Education Coach
- -Business owner

Let Me Introduce Myself?

Maureen Bernstein


- -Wife of 22 years
- -Mother of 2
- -2 siblings
- -General Education teacher since 1995
- -Co-teacher

Who Are We?

















What Is Your Why?

 Using Emojis printed out, find your "same" partner & tell them your why



Course Objectives

- Identify the essential components of co-teaching
- Define the "We Mentality"
- Integrate the 6 models of co-teaching with the curriculum
- Identify instructional strategies for the classroom (based on differentiation and active engagement) that you can implement immediately
- -Choose preferred Co-planning checklists in order to implement 6 models



Essential Question



- How can you utilize best practices to maximize the presence of two adults in the classroom to...
- -differentiate instruction?
- -support all student needs?
- -maximize achievement for all students?

Ask yourself: Could I have taught this lesson alone the same way? If yes... then you are not maximizing both teachers in the classroom.

How would I use these strategies within my own classroom?

Let's Set Some Expectations









- Today's Positive Behavior Plan (Classwide) Using straws
- Show adult prizes to be earned today
 Top 3 "Straws" Earners of today ger rewards.

**Hand out Individualized plans

Pre-Assessment of Co-Teaching

• 4 Corners Activity Using Detergent

4 Corners Activity



l know
barely
anything
about Coteaching.



I understand some parts of Coteaching.



I am able to completely **Implement All** parts of Co-teaching.



I could do a **Training** on

Coteaching. **4**

Setting the Tone of **Your** Classroom

- Band-Aid Lesson (we model)
- Suggested Read Alouds
- Select a mantra "Everybody Doesn't Get the Same, Everybody Gets What They Need"
- Display Poster

Read Aloud Suggestions for Co-Taught Classes

*So students begin to understand from day 1 that everyone is **different**. This promotes the saying:


Everybody doesn't get the same. Everybody gets what they need!!

Possible books to go along with your lesson:

- The Crayon Box That Talked by Shane DeRolf
- Spaghetti in a Hot Dog Bun by Maria Dismondy

Giraffe's Can't Dance -Book being read aloud Giraffe's Can't Dance Video

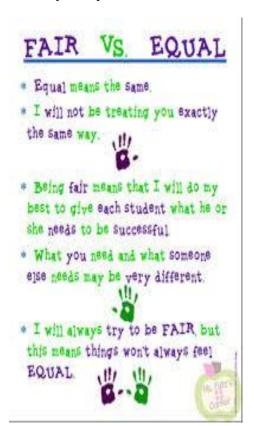


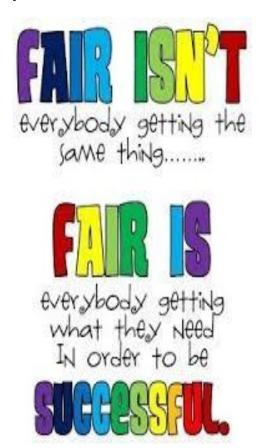


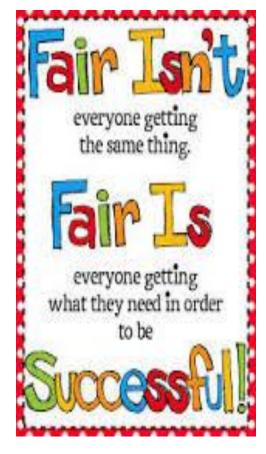
Set the *tone* of your classroom:)

Fair vs. Equal

Try and pick a poster that you both like and print it out to display somewhere in your classroom.







Developing the "we" Mentality

- -Present as equals in the classroom (from the start)
- -Two names on everything!
- -Together at conferences, to admin, Back to School Night,
- -Parity during instruction, gives a message
- -Sharing discipline (no good guy/bad guy)
- -Model good communication & respect w/ each other
- -"Ours"! Not mine and yours.
- -Share the successes and share the blame
- -United Front- Think of a marriage- how should we present in front of the kids (and parents); can disagree later

Here is a good test: If a stranger asked the student, "Who is your teacher?" what would they say?



Co-Teaching "Apple Sweater Video"

Getting To Know Your Partner #1

- Biggest Pet Peeve(school related)
- 2. How do you prefer to communicate?
- 3. Early riser or Night Owl?
- 4. When do you come into work? Early On Time At the bell
- 5. When do you leave school?
- 6. When is the **best time** for you to **co-plan**?



Getting To Know Your Partner #2

7. What **areas** do you feel your greatest **strengths** are in the classroom?

Classroom management content Behavior/plans other

- 8. What are the areas that you do not feel as comfortable in?
- 9. Are you a **procrastinator**? Do you prefer things done earlier? Or just on time?
- 10. What things do you **love**?

 Bulletin boards grading creating visuals integrating technology
- 11. What is your **comfort level** w/technology for creating materials? Grading? Implementing w/students?

Things I feel are important for you to know about me:

Midpoint Check In

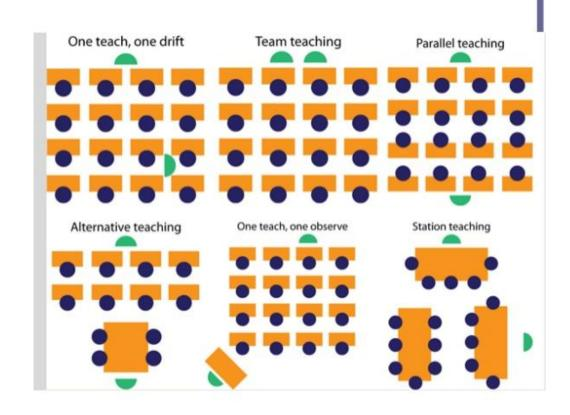
- Look at your colored popsicle stick
- Form a "Rainbow Group"
- Each color needs to show or tell only 1 thing that have learned so far



6 Models of Co-Teaching

- Lead/Assist
- -Teach/Observe
- -Station Teaching
- -Parallel Teaching
- -Alternative Teaching
- -Team Teaching

CO-TEACHING MODELS



Mix-Group-Freeze Activity

"Mix-Group-Freeze" Activity w/6 models cards


Videos of Co-Teaching

<u>Descriptions of the 6 Models</u>
(written Explanations link above)

Maryland Learning Co-Teaching Videos with Visuals (Great for Back To School Night)

More Co-Teaching Videos

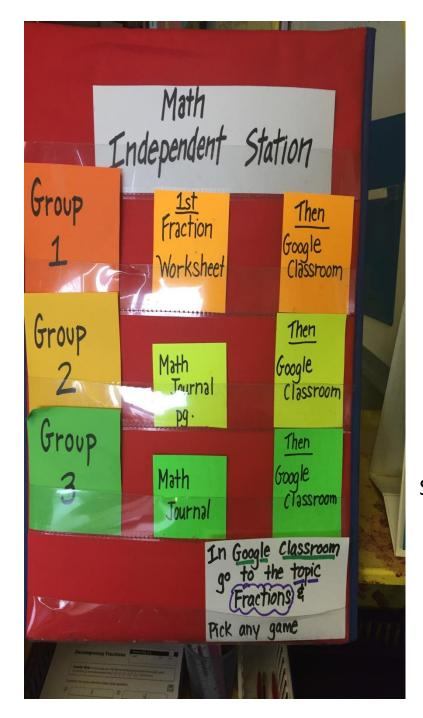
Math Station Set Up



Provide Specific directions, organized materials & a **solution station**



Flexible Grouping



Station





Make sure to have:

- -All materialsneeded-Can be differ
- -Can be different activities for diff. groups

Differentiation Means What?

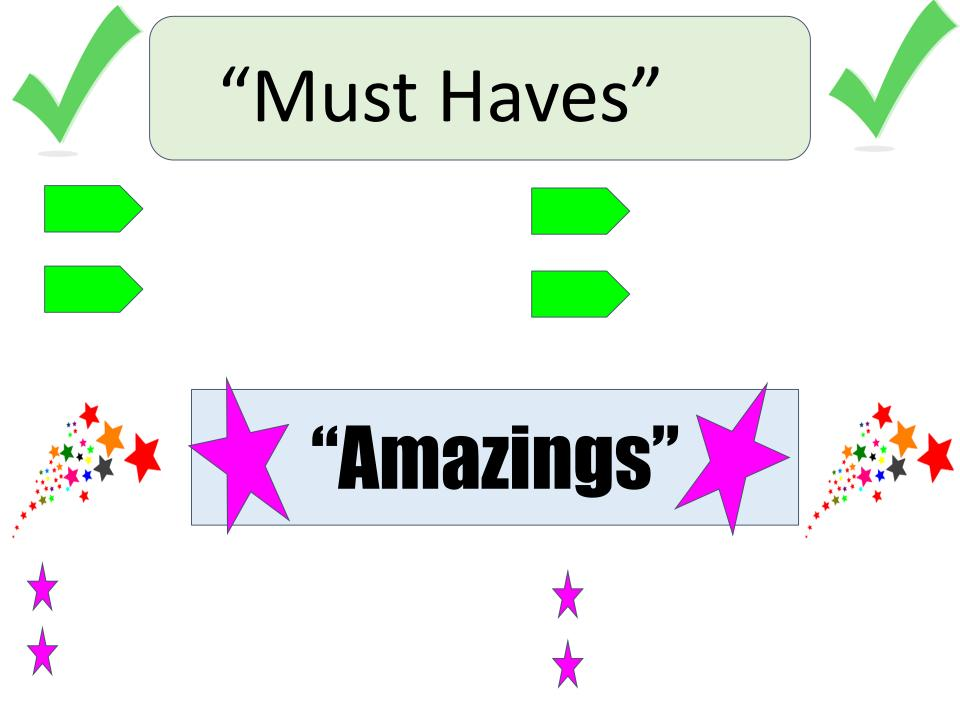
Differentiated instruction is a method of designing and delivering instruction to best reach each student.

Differentiation Article

Ways To Differentiate

Teachers can differentiate instruction through four ways:

1) content 2) process 3) product 4) learning environment






Must Haves





Each sentence starts w/a capital



Use complete sentences



Use at least 2 vocabulary words



Have at least 2 external character traits



"Amazings"





Circle the 2 vocab words used & add 2 more



Write a reflection on your progress




Insert dialogue



Write a question to a classmate about yesterday's lesson.

Post-Assessment : Envelope Activity

- Question = What is the definition of Co-Teaching?
- All red popsicle stick people form a group
- Together formulate your definition using the pictures & words inside of the envelope
- Be ready to present
- You will have 4 minutes... begin!



Find Your "Sole" mate

- Refer to your "Ideas/Activities/Strategies that stuck with you"
- Find someone who is wearing the same kind of shoe(color, style, brand, etc.)
- This person is your partner
- You "must" tell them at least 1 thing that you loved
 & want to try in your classroom







Top 2 Straw Earners

