

Camden Community Charter School, Inc.

Comprehensive Annual Financial Report For the Fiscal Year Ended June 30, 2015

CAMDEN COMMUNITY CHARTER SCHOOL, INC. Table of Contents

	INTRODUCTORY SECTION	<u>Page</u>
	INTRODUCTORY SECTION	
	Letter of Transmittal Organizational Chart Roster of Officials Consultants and Advisors	2 6 7 8
	FINANCIAL SECTION	
	Independent Auditor's Report	10
	Required Supplementary Information – Part I Management's Discussion and Analysis	16
	Basic Financial Statements	
A.	Government-Wide Financial Statements:	
	A-1 Statement of Net Position A-2 Statement of Activities	26 27
B.	Fund Financial Statements:	
	Governmental Funds: B-1 Balance Sheet B-2 Statement of Revenues, Expenditures and Changes in Fund Balances B-3 Reconciliation of the Statement of Revenues, Expenditures and Changes in Fund Balances of Governmental Funds to the Statement of Activities	29 30 31
	Proprietary Funds: B-4 Statement of Net Position B-5 Statement of Revenues, Expenses and Changes in Fund Net Position B-6 Statement of Cash Flows	N/A N/A N/A
	Fiduciary Funds: B-7 Statement of Fiduciary Net Position B-8 Statement of Changes in Fiduciary Net Position	32 33
	Notes to the Financial Statements	34
	Required Supplementary Information - Part II	
C.	Budgetary Comparison Schedules	
	C-1 Budgetary Comparison Schedule – General Fund C-1a Combining Schedule of Revenues, Expenditures and Changes In Fund Balance – Budget and Actual C-1b Community Development Block Grant – Budget and Actual C-2 Budgetary Comparison Schedule – Special Revenue Fund	55 N/A N/A 58
	C-3 Budgetary Comparison Schedule – Note to RSI	59

CAMDEN COMMUNITY CHARTER SCHOOL, INC. Table of Contents (Cont'd)


			Page
	Requ	ired Supplementary Information – Part III	
L.	Sched	lules Related to Accounting and Reporting for Pensions (GASB 68)	
	L-1 L-2 L-3 L-4 L-5	Schedule of the School District's Proportionate Share of the Net Pension Liability – PERS Schedule of School District's Contributions – PERS Schedule of the School District's Proportionate Share of the Net Pension Liability – TPAF Schedule of School District Contributions – TPAF Notes to the Required Supplementary Information – Part III GASB 68 Pension Changes	N/A N/A N/A N/A N/A
	Requ	ired Supplementary Information – Part IV	
	L-6 L-7	Schedule of Funding Progress for Health Benefits Plan Notes to the Required Supplementary Information – Part IV	N/A N/A
	Othe	r Supplementary Information	
D.	Scho	ol Based Budget Schedules:	
		Combining Balance Sheet Blended Resource Fund – Schedule of Expenditures Allocated by Resource Type – Actual Blended Resource Fund – Schedule of Blended Expenditures – Budget and Actual	N/A N/A N/A
E.	Spec	ial Revenue Fund:	
	E-1 E-2	Combining Schedule of Program Revenues and Expenditures – Budgetary Basis Preschool Education Aid Schedule(s) of Expenditures – Budgetary Basis	62 N/A
F.	Capit	al Projects Fund:	
		Summary Schedule of Project Expenditures Summary Statement of Project Revenues, Expenditures, and Changes in Fund Balances – Budgetary Basis Statement of Project Revenues, Expenditures, Project Balance and Project Status - Budgetary Basis Statement of Project Revenues, Expenditures, Project Balance and Project Status -	N/A N/A N/A
		Budgetary Basis	N/A

CAMDEN COMMUNITY CHARTER SCHOOL, INC. Table of Contents (Cont'd)

Ot	ther S	upplementary Information (Cont'd)	Page
G.	Propi	rietary Funds:	
	G-1	prise Fund: Combining Statement of Net Position Combining Statement of Revenues, Expenses and Changes in Fund Net Position	N/A N/A
	G-3	Combining Statement of Cash Flows	N/A
	G-4	nal Service Fund: Combining Statement of Net Position Combining Statement of Revenues, Expenses and Changes in Fund Net Position	N/A N/A
	G-6	<u> </u>	N/A
Н.	Fiduc	ciary Funds:	
	H-1	Statement of Fiduciary Net Position	64
	H-2 H-3		65
	11-5	Disbursements	N/A
	H-4	Payroll Agency Fund Schedule of Receipts and Disbursements	66
l.	Long	-Term Debt:	
	I-1 I-2 I-3	Schedule of Serial Bonds Schedule of Obligations under Capital Leases Debt Service Fund Budgetary Comparison Schedule	N/A N/A N/A
		STATISTICAL SECTION (Unaudited)	
Inti	roduc	tion to the Statistical Section	
Fin		I Trends	
	J-1 J-2	Net Position by Component	69 70
	J-2 J-3	Changes in Net Position Fund Balances—Governmental Funds	70
	J-4	Changes in Fund Balances—Governmental Funds	72
	J-5	General Fund Other Local Revenue by Source	73
Re		Capacity	
	J-6 J-7	Assessed Value and Actual Value of Taxable Property	N/A
	J-7 J-8	Direct and Overlapping Property Tax Rates Principal Property Taxpayers	N/A N/A
	J-9	Property Tax Levies and Collections	N/A
De	bt Cap	pacity	
		Ratios of Outstanding Debt by Type	75
		Ratios of General Bonded Debt Outstanding Direct and Overlanding Covernmental Activities Debt	N/A
		Direct and Overlapping Governmental Activities Debt Legal Debt Margin Information	N/A N/A

CAMDEN COMMUNITY CHARTER SCHOOL, INC. Table of Contents (Cont'd)

		Page
Statistica	al Section (Cont'd)	
Demogra	aphic and Economic Information	
_	Demographic and Economic Statistics	77
	Principal Employers	78
	g Information	
	Full-time Equivalent Charter School Employees by Function/Program	80
	Operating Statistics	81
	School Building Information	82
	Schedule of Required Maintenance Expenditures by School Facility	N/A
5 – 5	Insurance Schedule	83
	School Performance Framework – Financial Indicators Financial Indicators – Fiscal Ratios	00
J-2 I	Financial indicators – Fiscal Ratios	86
	SINGLE AUDIT SECTION	
K-1	Report on Internal Control Over Financial Reporting and on Compliance	
	And Other Matters Based on an Audit of Financial Statements	
	Performed in Accordance with Government Auditing Standards	13
K-2	Report on Compliance for Each Major Program and Report on Internal Control	
	Over Compliance Required By OMB Circular A-133 and State of	
	New Jersey Circular 15-08-OMB	88
K-3		90
K-4	Schedule of Expenditures of State Financial Assistance, Schedule B	92
K-5	Notes to the Schedules of Expenditures of Federal Awards and	
	State Financial Assistance	94
K-6		96
K-7	Summary Schedule of Prior Audit Findings and Questioned Costs as	404
	Prepared by Management	101





415 North Ninth Street Camden, NJ 08102 Phone: 856.635.0310 Fax: 856.635.0308

CamdenCharter.com

December 16, 2015

The Honorable President and Members of the Board of Trustees Camden Community Charter School Camden, New Jersey 08102

Dear Board Members:

We are pleased to present to you the Comprehensive Annual Financial Report (the "CAFR") of the Camden Community Charter School (the "Charter School") for the fiscal year ended June 30, 2015. This CAFR includes the Charter School's Basic Financial Statement prepared in accordance with Governmental Accounting Standards Board Statement 34. Responsibility for both the accuracy of the data and completeness and fairness of the presentation, including all disclosures, rests with the management of the Board of Trustees (the "Board").

To the best of our knowledge and belief, the data presented in this report is accurate in all material respects and is reported in a manner designed to present fairly the financial position and results of operations of the various funds of the Charter School. All disclosures necessary to enable the reader to gain an understanding of the Charter School's financial activities have been included.

The Comprehensive Annual Financial Report is presented in four sections as follows:

- ➤ The Introductory Section contains a table of contents, Letter of Transmittal, List of Principal Officials, and an Organizational Chart of the Charter School;
- The Financial Section begins with the Independent Auditors' Report and includes the Management's Discussion and Analysis, the Basic Financial Statements and Notes providing an overview of the Charter School's financial position and operating results, and other schedules providing detailed budgetary information;
- The Single Audit Section -The Charter School is required to undergo an annual single audit in conformity with the provisions of the Single Audit Act Amendments of 1996, the U.S. Office of Management and Budget (OMB) Circular A-133, "Audits of States, Local Governments and Non-Profit Organizations", and the New Jersey State Office of Management and Budget (OMB) Circular 15-08, "Single Audit Policy for Recipients of Federal Grants, State Grants and State Aid". Information related to this single audit, including the independent auditor's report on the internal control and compliance

with applicable laws, regulations, contracts and grants, along with findings and questioned costs, are included in the single audit section of this report.

Charter School Organization

An appointed five member Board serves as the policy maker for the Charter School. The Board adopts an annual budget and directly approves all expenditures which serve as the basis for control over and authorization for all expenditures of the Charter School's tax money.

The Chief Academic Officer is the Chief Executive Officer of the Charter School, responsible to the Board for total educational and support operations. The Business Administrator is the Chief Financial Officer of the Charter School, responsible to the Board for maintaining all financial records, issuing warrants in payment of liabilities incurred by the Charter School, acting as custodian of all Charter School funds, and investing idle funds as permitted by New Jersey law.

1. REPORTING ENTITY AND ITS SERVICES

The Charter School is an independent reporting entity within the criteria adopted by the GASB as established by NCGA Statement No. 3. All funds of the Charter School are included in this report. The Charter School's Board constitutes the Charter School's reporting entity.

The Charter School provides a full range of services appropriate to grade levels Kindergarten through Sixth grade. These services include regular, as well as special education and basic skills instruction. The Charter School completed the 2014-2015 school year with an enrollment of 397 students.

2. ECONOMIC CONDITION AND OUTLOOK

The Charter School opened its doors in September 2013 with an enrollment of 150 students. The Charter School expanded to 400 students in September of 2014, and will expand to 700 students in September of 2015. Management is stable and the Charter School's finances support the anticipated growth of the student population.

3. MAJOR INITIATIVES

The Charter School has developed a comprehensive strategic plan to support its mission of academic achievement in all areas based on a foundation of strong literacy as a blueprint for the achievement of its goals. The plan includes the use of data driven instruction and decision making by teachers and administrators; formal professional development for the certified and non-certified staff; and the implementation of a technology plan in all classrooms.

4. INTERNAL ACCOUNTING CONTROLS

Management of the Charter School is responsible for establishing and maintaining an internal control structure designed to ensure that the assets of the Charter School are protected from loss, theft or misuse and to ensure that adequate accounting data are compiled to allow for the

preparation of financial statements in conformity with generally accepted accounting principles (GAAP). The internal control structure is designed to provide reasonable, but not absolute, assurance that these objectives are met. The concept of reasonable assurance recognized that:

- a. The costs of a control should not exceed the benefits likely to be derived; and
- b. The valuation of costs and benefits requires estimates and judgments by management.

As recipient of Federal and State financial aid, the Charter School also is responsible for ensuring that an adequate internal control structure is in place to ensure compliance with applicable laws and regulations related to those programs. This internal control structure is also subject to periodic evaluation by the Charter School management.

As part of the Charter School's single audit described earlier, tests are made to determine the adequacy of the internal control structure, including that portion related to Federal and State financial assistance programs, as well as to determine that the Charter School has complied with applicable laws and regulations.

5. BUDGETARY CONTROLS

In addition to internal accounting controls, the Charter School maintains budgetary controls. The objective of these budgetary controls is to ensure compliance with legal provisions embodied in the annual appropriated budget approved by the voters of the municipality. Annual appropriated budgets are adopted for the general fund and the special revenue fund. The final budget amount, as amended for the fiscal year, is reflected in the financial section.

An encumbrance accounting system is used to record outstanding purchase commitments on a line item basis. Open encumbrances at year-end are either canceled or are included as reappropriations of fund balance in the subsequent year. Those amounts to be re-appropriated are reported as assignments of fund balance at June 30, 2015.

6. ACCOUNTING SYSTEM AND REPORTS

The School's accounting records reflect generally accepted accounting principles, as promulgated by the Governmental Accounting Standards Board (GASB). The accounting system of the School is organized on the basis of funds.

7. CASH MANAGEMENT

The investment policy of the Charter School is guided in large part by State statute as detailed in "Notes to Financial Statements", Note 2. The Charter School has adopted a cash management plan which requires it to deposit public funds in public depositories protected from loss under the provisions of the Governmental Unit Deposit Protection Act ("GUDPA"). GUDPA was enacted in 1970 to protect Governmental Units from a loss of funds on deposit with failed banking institutions in New Jersey. The law requires governmental units to deposit

public funds only in public depositories located in New Jersey, where the funds are secured in accordance with the Act.

8. RISK MANAGEMENT

The Board carries various forms of insurance, including but not limited to general liability, directors and officers liability, child molestation, accident insurance, workers compensation, hazard and theft on property and contents, benefits and surety bonds.

9. OTHER INFORMATION

Independent Audit - State statutes require an annual audit by independent certified public accountants or registered municipal accountants. The accounting firm of Bowman & Company LLP was selected by the Board. In addition to meeting the requirements set forth in state statutes, the audit also was designed to meet the requirements of OMB Circular A-133, Audits of States, Local Governments and Non-Profit Organizations and State of New Jersey Circular 15-08 OMB, Single Audit Policy for Recipients of Federal Grants, State Grants and State Aid. The auditor's report on the basic financial statements and combining and individual fund statements and schedules is included in the financial section of this report. The auditor's reports related specifically to the single audit are included in the single audit section of this report.

10. ACKNOWLEDGEMENTS

We would like to express our appreciation to the members of the Board for their concern in providing fiscal accountability to the citizens and taxpayers of the Charter School and thereby contributing their full support to the development and maintenance of our financial operation. The preparation of this report could not have been accomplished without the efficient and dedicated services of our entire staff.

Respectfully submitted,

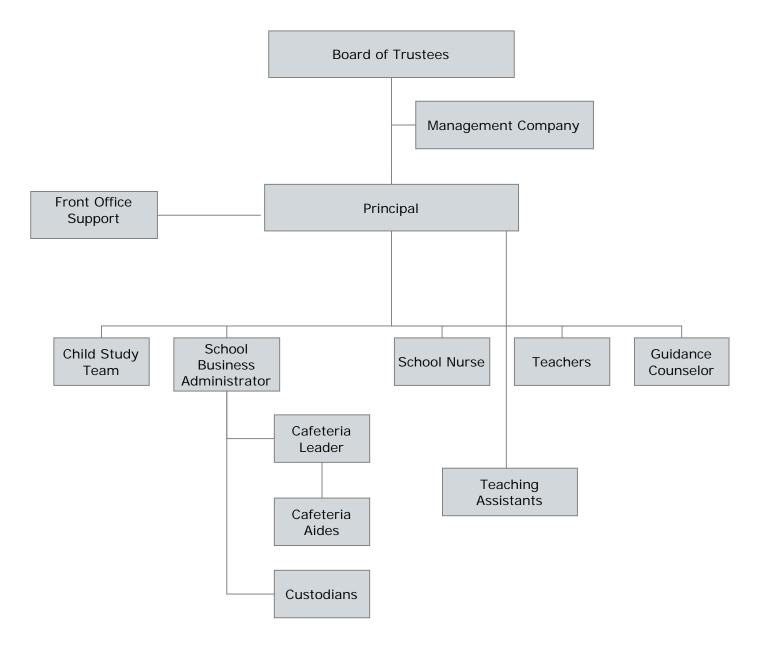
Dr. Anthony Novembre,

School Business Administrator/Board Secretary

Mr. Steven Lee

Executive Vice President/Chief Academic Officer, CSMI, LLC

Camden Community Charter School Organizational Chart



CAMDEN COMMUNITY CHARTER SCHOOL, INC. CAMDEN, NEW JERSEY

ROSTER OF OFFICIALS June 30, 2015

Members of the Board of Trustees

Officers:

Edmond M. George President
Honorable Spencer B. Seaton, Jr. Vice President

Board Members:

Peter Seltzer Marlene D. Frayne Angela Baglanzis

Staff:

Andrea Surratt Lead Person/Principal

Dr. Anthony Novembre School Business Administrator/

Board Secretary

CAMDEN COMMUNITY CHARTER SCHOOL, INC. CAMDEN, NEW JERSEY

Consultants & Advisors

Management Company:

CSMI, LLC 419 Avenue of the States Chester, PA 19013

Business Administrator and Board Secretary:

Dr. Anthony Novembre Integrated Support Solutions, LLC 802 Main Street, Suite 3A Toms River, NJ 08075

Audit Firm:

Bowman & Company LLP 601 White Horse Road Voorhees, NJ 08043-2493

Attorney:

Seth Broder Broder Law Group, P. C. 110 Marter Avenue, Suite 103 Moorestown, NJ 08057

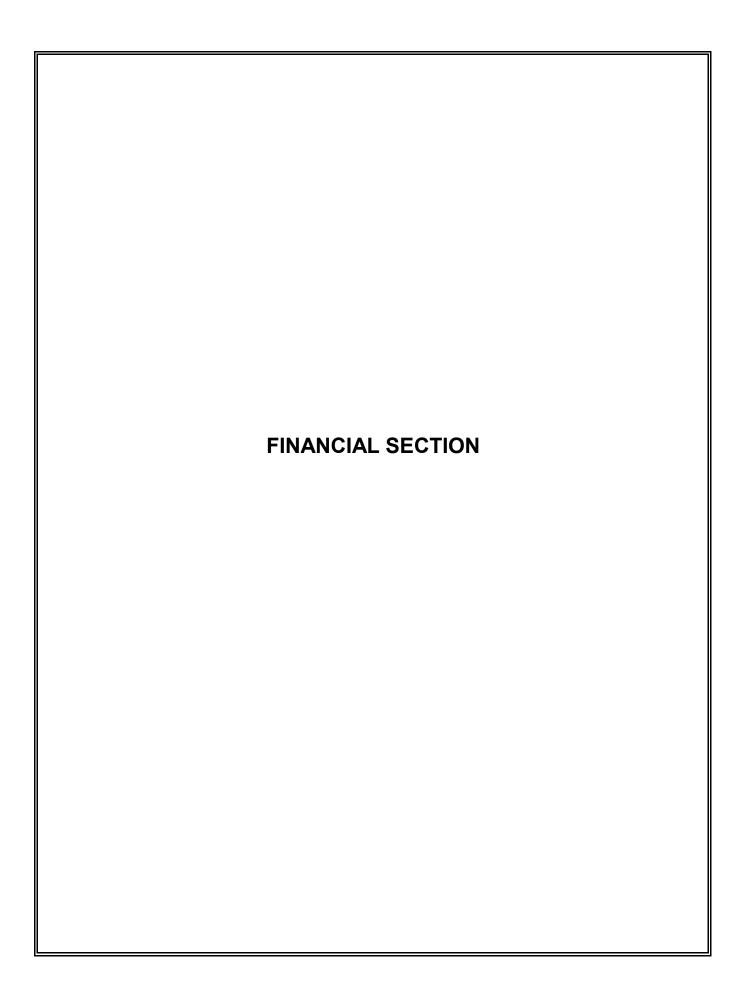
Official Depositories:

Sun National Bank 627 Haddon Ave Collingswood, NJ 08108

Insurance Broker:

Conner Strong & Buckelew (Health Ins.)
40 Lake Center Executive Park
401 Rt 73N
Marlton, NJ 08053

M&C Insurance (All other) 6825 Westfield Avenue Pennsauken, NJ 08110





INDEPENDENT AUDITOR'S REPORT

The Honorable President and Members of the Board of Trustees Camden Community Charter School, Inc. Camden, New Jersey 08102

Report on the Financial Statements

We have audited the accompanying financial statements of the governmental activities, each major fund, and the aggregate remaining fund information of the Camden Community Charter School, Inc., in the County of Camden, State of New Jersey, as of and for the fiscal year ended June 30, 2015, and the related notes to the financial statements, which collectively comprise the Charter School's basic financial statements as listed in the table of contents.

Management's Responsibility for the Financial Statements

Management is responsible for the preparation and fair presentation of these financial statements in accordance with accounting principles generally accepted in the United States of America; this includes the design, implementation, and maintenance of internal control relevant to the preparation and fair presentation of financial statements that are free from material misstatement, whether due to fraud or error.

Auditor's Responsibility

Our responsibility is to express opinions on these financial statements based on our audit. We conducted our audit in accordance with auditing standards generally accepted in the United States of America; the standards applicable to financial audits contained in *Government Auditing Standards*, issued by the Comptroller General of the United States; and in compliance with audit requirements as prescribed by the Division of Administration and Finance, Department of Education, State of New Jersey. Those standards require that we plan and perform the audit to obtain reasonable assurance about whether the financial statements are free from material misstatement.

An audit involves performing procedures to obtain audit evidence about the amounts and disclosures in the financial statements. The procedures selected depend on the auditor's judgment, including the assessment of the risks of material misstatement of the financial statements, whether due to fraud or error. In making those risk assessments, the auditor considers internal control relevant to the Charter School's preparation and fair presentation of the financial statements in order to design audit procedures that are appropriate in the circumstances, but not for the purpose of expressing an opinion on the effectiveness of the Charter School's internal control. Accordingly, we express no such opinion. An audit also includes evaluating the appropriateness of accounting principles used and the reasonableness of significant accounting estimates made by management, as well as evaluating the overall presentation of the financial statements.

We believe that the audit evidence we have obtained is sufficient and appropriate to provide a basis for our audit opinions.

Opinions

In our opinion, the financial statements referred to above present fairly, in all material respects, the respective financial position of the governmental activities, each major fund, and the aggregate remaining fund information of the Camden Community Charter School, Inc. in the County of Camden, State of New Jersey, as of June 30, 2015, and the respective changes in financial position thereof for the fiscal year then ended in accordance with accounting principles generally accepted in the United States of America.

Emphasis of Matter

Adoption of New Accounting Principles

As discussed in note 1 to the financial statements, during the fiscal year ended June 30, 2015, the Charter School adopted new accounting guidance, Governmental Accounting Standards Board (GASB) Statement No. 68, Accounting and Financial Reporting for Pensions - an amendment of GASB Statement No. 27, and GASB Statement No. 71, Pension Transition for Contributions Made Subsequent to the Measurement Date - an amendment of GASB Statement No. 68. Our opinion is not modified with respect to this matter.

Other Matters

Required Supplementary Information

Accounting principles generally accepted in the United States of America require that the management's discussion and analysis, and budgetary comparison information, as listed in the table of contents, be presented to supplement the basic financial statements. Such information, although not a part of the basic financial statements, is required by the Governmental Accounting Standards Board who considers it to be an essential part of financial reporting for placing the basic financial statements in an appropriate operational, economic, or historical context. We have applied certain limited procedures to the required supplementary information in accordance with auditing standards generally accepted in the United States of America, which consisted of inquiries of management about the methods of preparing the information and comparing the information for consistency with management's responses to our inquiries, the basic financial statements, and other knowledge we obtained during our audit of the basic financial statements. We do not express an opinion or provide any assurance on the information because the limited procedures do not provide us with sufficient evidence to express an opinion or provide any assurance.

Other Information

Our audit was conducted for the purpose of forming opinions on the financial statements that collectively comprise the Camden Community Charter School, Inc.'s basic financial statements. The introductory section, combining statements and related major fund supporting statements and schedules, statistical section and schedule of expenditures of federal awards are presented for purposes of additional analysis, as required by the Division of Administration and Finance, Department of Education, State of New Jersey, and are not a required part of the basic financial statements. The accompanying schedule of expenditures of state financial assistance, as required by U.S. Office of Management and Budget Circular A-133, *Audits of States, Local Governments, and Non-Profit Organizations,* and State of New Jersey Circular 15-08-OMB, *Single Audit Policy for Recipients of Federal Grants, State Grants and State Aid,* is also presented for purposes of additional analysis and is not a required part of the basic financial statements.

The accompanying combining statements and related major fund supporting statements and schedules and schedules of expenditures of federal awards and state financial assistance are the responsibility of management and were derived from and relate directly to the underlying accounting and other records used to prepare the basic financial statements. Such information has been subjected to the auditing procedures applied in the audit of the basic financial statements and certain additional procedures, including comparing and reconciling such information directly to the underlying accounting and other records used to prepare the basic financial statements or to the basic financial statements themselves, and other additional procedures in accordance with auditing standards generally accepted in the United States of America. In our opinion, the accompanying combining statements and related major fund supporting statements and schedules and schedules of expenditures of federal awards and state financial assistance are fairly stated, in all material respects, in relation to the basic financial statements as a whole.

The introductory section and statistical section listed in the table of contents have not been subjected to the auditing procedures applied in the audit of the basic financial statements, and accordingly, we do not express an opinion or provide any assurance on them.

29750

Other Reporting Required by Government Auditing Standards

In accordance with *Government Auditing Standards*, we have also issued our report dated December 16, 2015 on our consideration of the Camden Community Charter School, Inc.'s internal control over financial reporting and on our tests of its compliance with certain provisions of laws, regulations, contracts, and grant agreements and other matters. The purpose of that report is to describe the scope of our testing of internal control over financial reporting and compliance and the results of that testing, and not to provide an opinion on internal control over financial reporting or on compliance. That report is an integral part of an audit performed in accordance with *Government Auditing Standards* in considering the Camden Community Charter School, Inc.'s internal control over financial reporting and compliance.

Respectfully submitted,

BOWMAN & COMPANY LLP
Certified Public Accountants

& Consultants

Scott P. Barron

Certified Public Accountant

Public School Accountant No. CS 02459

Voorhees, New Jersey December 16, 2015



Exhibit K-1

REPORT ON INTERNAL CONTROL OVER FINANCIAL REPORTING AND ON COMPLIANCE AND OTHER MATTERS BASED ON AN AUDIT OF FINANCIAL STATEMENTS PERFORMED IN ACCORDANCE WITH GOVERNMENT AUDITING STANDARDS

INDEPENDENT AUDITOR'S REPORT

The Honorable President and Members of the Board of Trustees Camden Community Charter School, Inc. Camden, New Jersey 08102

We have audited, in accordance with the auditing standards generally accepted in the United States of America, the standards applicable to financial statement audits contained in *Government Auditing Standards*, issued by the Comptroller General of the United States, and in compliance with audit requirements as prescribed by the Division of Administration and Finance, Department of Education, State of New Jersey, the financial statements of the governmental activities, each major fund, and the aggregate remaining fund information of the Camden Community Charter School, Inc., in the County of Camden, State of New Jersey, as of and for the fiscal year ended June 30, 2015, and the related notes to the financial statements, which collectively comprise the Charter School's basic financial statements, and have issued our report thereon dated December 16, 2015. Our report on the financial statements included an emphasis of matter paragraph describing the adoption of new accounting principles.

Internal Control Over Financial Reporting

In planning and performing our audit of the financial statements, we considered the Camden Community Charter School, Inc.'s internal control over financial reporting (internal control) to determine the audit procedures that are appropriate in the circumstances for the purpose of expressing our opinions on the financial statements, but not for the purpose of expressing an opinion on the effectiveness of the Charter School's internal control. Accordingly, we do not express an opinion on the effectiveness of the Camden Community Charter School, Inc.'s internal control.

A deficiency in internal control exists when the design or operation of a control does not allow management or employees, in the normal course of performing their assigned functions, to prevent, or detect and correct, misstatements on a timely basis. A material weakness is a deficiency, or combination of deficiencies, in internal control, such that there is a reasonable possibility that a material misstatement of the Charter School's financial statements will not be prevented, or detected and corrected on a timely basis. A significant deficiency is a deficiency, or a combination of deficiencies, in internal control that is less severe than a material weakness, yet important enough to merit attention by those charged with governance.

Our consideration of internal control was for the limited purpose described in the first paragraph of this section and was not designed to identify all deficiencies in internal control that might be material weaknesses or significant deficiencies. Given these limitations, during our audit we did not identify any deficiencies in internal control that we consider to be material weaknesses. However, material weaknesses may exist that have not been identified.

29750 Exhibit K-1

Compliance and Other Matters

As part of obtaining reasonable assurance about whether the Camden Community Charter School, Inc.'s financial statements are free from material misstatement, we performed tests of its compliance with certain provisions of laws, regulations, contracts, and grant agreements, noncompliance with which could have a direct and material effect on the determination of financial statement amounts. However, providing an opinion on compliance with those provisions was not an objective of our audit, and accordingly, we do not express such an opinion. The results of our tests disclosed no instances of noncompliance or other matters that are required to be reported under *Government Auditing Standards*, and audit requirements as prescribed by the Division of Administration and Finance, Department of Education, State of New Jersey.

Purpose of this Report

The purpose of this report is solely to describe the scope of our testing of internal control and compliance and the results of that testing, and not to provide an opinion on the effectiveness of the Charter School's internal control or on compliance. This report is an integral part of an audit performed in accordance with *Government Auditing Standards* and audit requirements as prescribed by the Division of Administration and Finance, Department of Education, State of New Jersey, and federal and state awarding agencies and pass-through entities, in considering the Charter School's internal control and compliance. Accordingly, this communication is not suitable for any other purpose.

Respectfully submitted,

Sowmon: Company LLP
BOWMAN & COMPANY LLP
Certified Public Accountants

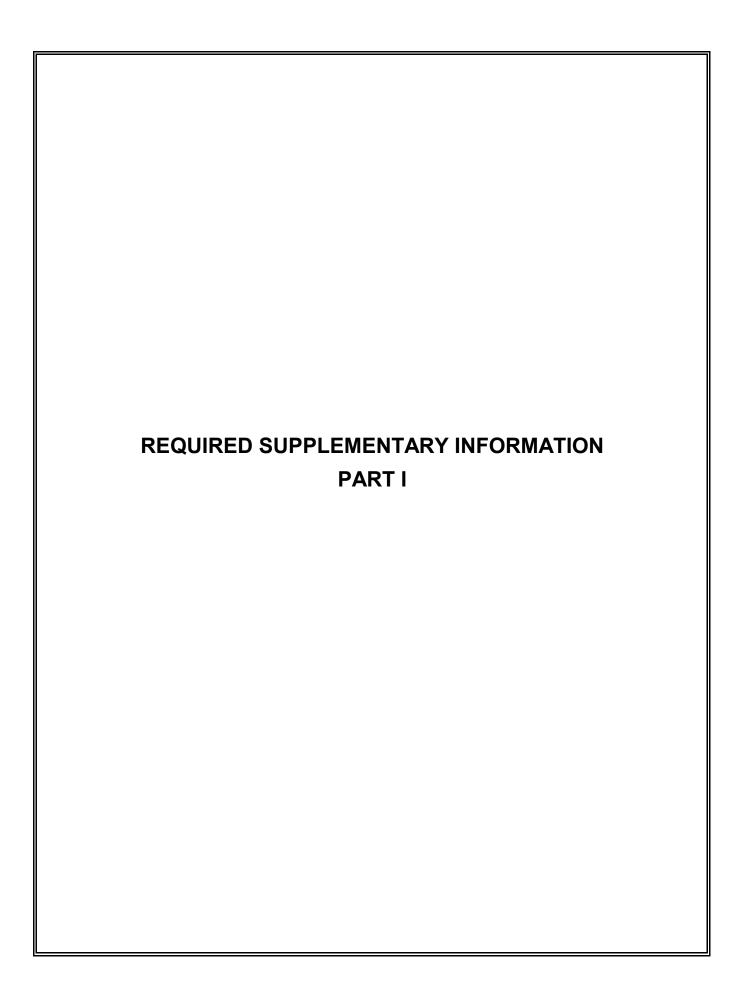
& Consultants

Scott P. Barron

Certified Public Accountant

Public School Accountant No. CS 02459

Voorhees, New Jersey December 16, 2015



CAMDEN COMMUNITY CHARTER SCHOOL, INC.

Management's Discussion and Analysis Fiscal Year Ended June 30, 2015 (Unaudited)

As management of the Camden Community Charter School, Inc. (hereafter referred to as the "Charter School"), we offer readers of the Charter School's annual financial report this narrative overview and analysis of the financial activities for the fiscal year that ended on June 30, 2015. The intent of this discussion and analysis is to look at the Charter School's financial performance as a whole; readers should also review the information furnished in our letter of transmittal, notes to the basic financial statements, and financial statements to enhance their understanding of the Charter School's financial performance.

The Management's Discussion and Analysis (MD&A) is an element of Required Supplementary Information specified in the Governmental Accounting Standard Board's (GASB) Statement No. 34- Basic Financial Statements- and Management's Discussion and Analysis – for State and Local Governments issued in June 1999. Certain comparative information between the current fiscal year (2014-15) and the prior fiscal year (2013-14) is required to be presented in the MD&A.

FINANCIAL HIGHLIGHTS

- The net position of the Charter School, which represents the difference between the summation of assets and the summation of liabilities and totaled \$101,621 at the close of the current fiscal year all of which is for governmental activities. This included \$93,655 net investment in capital assets and an unrestricted balance of \$7,966. At June 30, 2014, net position was \$98,252.
- General revenues were \$5,441,593 or 93% of all revenues. Program specific revenues in the form of operating and capital grants were \$405,220 or 7% of total revenues. Total revenues were \$5,846,813.
- There is no General Fund fund balance at June 30, 2015.

USING THIS COMPREHENSIVE ANNUAL FINANCIAL REPORT

This comprehensive annual financial report consists of a series of financial statements. The statement of net position and the statement of activities provide information about the activities of the Charter School as a whole and present a longer-term view of the Charter School's finances. Fund financial statements for the governmental activities tell how these services were financed in the short term as well as what remains for future spending. Fund financial statements also report the Charter School's operations in more detail than the government-wide statements by providing information about the Charter School's most significant funds.

Reporting the Charter School as a Whole

One of the most important questions asked about the Charter School's finances is, "Is the Charter School as a whole better off or worse off as a result of the fiscal year's activities?" The statement of net position and the statement of activities report information about the Charter School as a whole and about its activities in a way that helps answer this question.

These statements include *all* assets, deferred outflows of resources, liabilities, and deferred inflows of resources using the *accrual basis of accounting*, which is similar to the accounting used by most private-sector companies. All of the current fiscal year's revenues and expenses are taken into account regardless of when cash is received or paid.

USING THIS COMPREHENSIVE ANNUAL FINANCIAL REPORT (CONT'D)

These two statements report the Charter School's *net position* and changes in it. You can think of the Charter School's net position - which represents the difference between the summation of assets and deferred outflows of resources, and the summation of liabilities and deferred inflows of resources - as one way to measure the Charter School's financial health, or *financial position*. Over time, *increases or decreases* in the Charter School's net position is one indicator of whether its *financial health* is improving or deteriorating. You will need to consider other nonfinancial factors, however, such as changes in the Charter School's revenue base and the condition of the Charter School's capital assets, to assess the *overall health* of the Charter School.

Reporting the Charter School's Most Significant Funds

The fund financial statements provide detailed information about the most significant funds, not the Charter School as a whole. A fund is a grouping of related accounts that is used to maintain control over resources that have been segregated for specific activities or objectives. The Charter School, like other state and local governments, uses fund accounting to ensure and demonstrate compliance with finance-related legal requirements. All of the funds of the Charter School can be divided into three categories: governmental funds, proprietary funds, and fiduciary funds.

Governmental funds - governmental funds are used to account for essentially the same functions reported as governmental activities in the government-wide financial statements. However, unlike government-wide financial statements focus on near-term inflows and outflows of spendable resources, as well as on balances of spendable resources available at the end of the fiscal year. Such information may be useful in evaluating a government's near-term financing requirements.

Because the focus of governmental funds is narrower than that of the government-wide financial statements, it is useful to compare the information presented for *governmental funds* with similar information presented for *governmental activities* in the government-wide financial statements. By doing so, readers may better understand the long-term impact of the government's near-term financing decisions. Both the governmental fund balance sheet and the governmental fund statement of revenues, expenditures, and changes in fund balances provide a reconciliation to facilitate this comparison between *governmental funds* and *governmental activities*.

The Charter School maintains three individual governmental funds. Information is presented separately in the governmental fund balance sheet and in the governmental fund statement of revenues, expenditures, and changes in fund balances for the general fund, special revenue fund and capital projects fund which are all considered major funds. For the current and previous fiscal years, the Charter School did not have any activity in the capital projects fund.

The Charter School adopts an annual budget for its general fund and special revenue fund. Budgetary comparison schedules have been provided to demonstrate compliance with these budgets.

Proprietary Funds - The Charter School does not maintain a proprietary fund as its food services operation is outsourced to a New Jersey public school district.

Fiduciary Funds - fiduciary funds are used to account for resources held for the benefit of parties outside the government. Fiduciary funds are *not* reflected in the government-wide financial statements because the resources of those funds are *not* available to support the Charter School's own programs. The accounting used for fiduciary funds is much like that used for proprietary funds.

Notes to the Financial Statements - the notes provide additional information that is essential to a full understanding of the data provided in the government-wide and fund financial statements.

USING THIS COMPREHENSIVE ANNUAL FINANCIAL REPORT (CONT'D)

THE SCHOOL DISTRICT AS A WHOLE

During fiscal year 2015, the Charter School's net position increased by \$3,039, increasing from \$98,582, in fiscal year 2014 to \$101,621 in fiscal year 2015. The analysis that follows focuses on the net position (Table A-1) and changes in net position (Table A-2) of the Charter School's governmental activities. The net cost of governmental activities is shown in Table A-3.

Table A-1 STATEMENTS OF NET POSITION

Governmental Activities

ASSETS:	June 30, 2015	June 30, 2014
Cash and Cash Equivalents Receivables Internal Balances Prepaid Expenses	\$ 543,746 138,004 16,477	\$ 56,680 300,787 27,282 20,219
Capital Assets, net	93,655	80,071
Total Assets	791,882	485,039
LIABILITIES:		
Accounts Payable Payable to State Government Payable to Local Government Noncurrent Liabilities: Due within One Year	495,579 19,857 166,314	342,096 25,324 1,729
Total Liabilities	8,511 690,261	1,708 370,857
NET POSITION		
Net Investment in Capital Assets Unrestricted	93,655 7,966	80,071 18,511
Total Net Position	\$ 101,621	\$ 98,582

The largest portion, or 92%, of the Charter School's total net position at the end of the current fiscal year reflects its net investment in capital assets (i.e., equipment), which totaled \$93,655. This component represents capital assets, net of accumulated depreciation. The Charter School uses these assets to provide educational services to students; consequently, these assets are not available for future spending.

The final component of net position is unrestricted. This component represents resources and uses that do not meet the criteria of the aforementioned two components of net position. At the end of the current fiscal year, the Charter School's unrestricted net position was \$7,966, or 8%.

USING THIS COMPREHENSIVE ANNUAL FINANCIAL REPORT (CONT'D)

THE SCHOOL DISTRICT AS A WHOLE (CONT'D)

Table A-2 STATEMENTS OF ACTIVITIES

Governmenta	
Activites	

Revenues:	June 30, 2015	June 30, 2014
Program Revenues: Operating Grants and Contributions Capital Grants and Contributions General Revenues:	\$ 380,722 24,498	\$ 287,911
Local Levy Equalization Aid - State and Local Share State Aid - Not Restricted Miscellaneous Income	5,148,400 293,193	1,993,484 121,009 798,144
Total Revenues	5,846,813	3,200,548
Expenses:		
Instruction Administration Support Services	2,555,943 1,123,509 2,164,322	1,013,659 616,052 1,472,255
Total Expenses	5,843,774	3,101,966
Change in Net Position	3,039	98,582
Net Position, July 1	98,582	
Net Position, June 30	\$ 101,621	\$ 98,582

During fiscal year 2015, the Charter School's total revenues increased by \$2,646,265, increasing from \$3,200,548 in fiscal year 2014 to \$5,846,813 in fiscal year 2015. The net increase in total revenues is largely attributable to an increase in enrollment. For fiscal year 2015, average daily enrollment increased to 393.3 from 149.3 in fiscal year 2014. Nearly every revenue source of the Charter School increases when the level of enrollment increases.

The largest concentration of total revenues of the Charter School for fiscal year 2015 consisted of Local Levy Equalization Aid State and Local Share, which represented 88% of total revenues, followed by operating and capital grants at 7% and unrestricted state aid at 5%. Governmental activities rely heavily on the revenues coming from or passing through the student's district of residence which are the Local Levy State and Local Share and the unrestricted state aid, to fund general operations.

USING THIS COMPREHENSIVE ANNUAL FINANCIAL REPORT (CONT'D)

THE SCHOOL DISTRICT AS A WHOLE (CONT'D)

During fiscal year 2015, the Charter School's total expenses increased by \$2,741,808, increasing from \$3,101,966 in fiscal year 2014 to \$5,843,774 in fiscal year 2015. The net increase in total expenses is attributable to the increase in enrollment mentioned previously. Increases in instruction, administration and support services were 60%, 45% and 32%, respectively.

Table A-3
NET COST OF GOVERNMENTAL ACTIVITIES

	2015			2014					
	٦	Total Cost		Net Cost		Total Cost		Net Cost	
	<u>0</u>	of Services		of Services		of Services		of Services	
Instruction Administration	\$	2,555,943 1,123,509	\$	2,327,494 1,011,861	\$	1,013,659 616,052	\$	789,615 583,407	
Support Services		2,164,322		2,099,199		1,472,255		1,441,033	
Total Expenses	\$	5,843,774	\$	5,438,554	\$	3,101,966	\$	2,814,055	

THE SCHOOL DISTRICT'S FUNDS

Governmental Funds

As the Charter School completed the fiscal year, its governmental funds had no fund balance which is the same as the prior fiscal year.

General Fund - The general fund is the general operating fund of the Charter School and is used to account for the inflows and outflows its of financial resources. The acquisition of certain capital assets, such as equipment, is accounted for in the general fund when it is responsible for the financing of such expenditures. At the end of the current fiscal year, the Charter School has no fund balance in the general fund.

The primary factors affecting operations in the general fund were as follows:

- Total revenues (Table A-4) increased from fiscal year 2014 by \$2,607,959; the revenue sources primarily contributing to the increase were Local Levy Equalization Aid State and Local Share (increase of \$3,154,916), state sources which includes categorical aid and TPAF Social Security Reimbursed (increase of \$251,187). A decrease in revenues from a local source (decrease \$798,144) was also a factor in the net increase.
- Total expenditures (Table A-5) increased from fiscal year 2014 by \$2,607,446; the expenditures contributing to the increase were instruction which increased by \$1,466,204; administration which increased by \$409,281; support services which increased by \$652,958 and the recognition of expenditures offsetting TPAF Social Security Reimbursed increased by \$79,003.

USING THIS COMPREHENSIVE ANNUAL FINANCIAL REPORT (CONT'D)

THE SCHOOL DISTRICT'S FUNDS (CONT'D)

Governmental Funds (Cont'd)

General Fund (Cont'd)

Table A-4 SUMMARY OF GENERAL FUND REVENUE

Revenues:		June 30, 2015		June 30, 2014	
Local Sources: Local Lew Equalization Aid - State and Local Share Miscellaneous Income	\$	5,148,400	_	\$	1,993,484 798,144
Total Local Sources		5,148,400	_		2,791,628
State Sources		404,841	_		153,654
Total Revenues	\$	5,553,241		\$	2,945,282
			_		

Table A-5 SUMMARY OF GENERAL FUND EXPENDITURES

	June 30, 2015		<u>Ju</u>	ne 30, 2014
Instruction	\$	2,335,093	\$	868,889
Administration		1,012,907		603,626
Support Services		2,093,080		1,440,122
TPAF Social Security Reimbursed		111,648		32,645
Total General Fund Expenditrues	\$	5,552,728	\$	2,945,282

Special Revenue Fund - The special revenue fund is used to account for and report the proceeds of specific revenue sources, such as state or federal government grants, that are restricted or committed to expenditure for specified purposes other than debt capital projects. Fiscal year 2015 activity resulted from the Charter School administering and operating programs funded by the following federal awards: Title I, Part A; Title II, Part A, Improving Teacher Quality; I.D.E.A. Part B, Basic and a federal implementation grant, Public Charter Schools. Total revenues equal to total expenditures were \$293,572 from these programs. In the previous fiscal year, these were \$255,266.

USING THIS COMPREHENSIVE ANNUAL FINANCIAL REPORT (CONT'D)

THE SCHOOL DISTRICT'S FUNDS (CONT'D)

Governmental Funds (Cont'd)

General Fund Budgetary Highlights

The final budgetary basis revenue estimate was \$5,597,087, an increase of \$217,859 from the original budget estimate. Total budgeted revenues realized equaled \$5,553,241, which was \$174,013 in excess of the original budget estimate. This excess was directly attributable net increases in revenues from students' district of residence, no revenues required for deficits from the Educational Management Organization as budgeted and the recognition of revenues for TPAF Social Security Reimbursed which are not budgeted.

The final budgetary basis expenditure appropriation estimate was \$5,597,080, which is an increase of \$217,852.00 over the original budget estimate. Actual expenditures were \$5,553,241 and less than the final budget estimate by \$43,839. Since expenditures include the amounts recorded for T.P.A.F. social security reimbursed mention under revenue above which are not budgeted, this amount reduces the amount of the actual amount less than budget.

CAPITAL ASSET AND DEBT ADMINISTRATION

Capital Assets

The Charter School's capital asset balance for its governmental activities as of June 30, 2015 amounted to a historical cost of \$109,537, or \$93,655 net of accumulated depreciation (see Table A-6). This balance of capital assets includes equipment. Net capital assets increased by \$13,584 in fiscal year 2015 from fiscal year 2014.

Table A-6 CAPITAL ASSETS (NET OF ACCUMULATED DEPRECIATION) As of June 30, 2015 and 2014

	Governmental Activities				
	<u>2015</u>			<u>2014</u>	
Equipment Less Accumulated Depreciation	\$	109,537 (15,882)	\$	82,239 (2,168)	
Net Capital Assets	\$	93,655	\$	80,071	

The primary factors affecting the net increase in net capital assets are as follows:

- The Charter School purchased five smart boards and an IPad cart for the classrooms for \$24,498 and \$2,800; respectively.
- Capital assets with prorated depreciation expense in the Charter School's first year of operations, had a full year of depreciation for the current fiscal year.

USING THIS COMPREHENSIVE ANNUAL FINANCIAL REPORT (CONT'D)

CAPITAL ASSET AND DEBT ADMINISTRATION (CONT'D)

Long-Term Debt

The Charter School has no debt; however; at the end of the current fiscal year, the Charter School had a liability for compensated absences in the amount of \$8,511, an increase of \$6,803 from the prior fiscal year. This liability represents the Charter School's contractual obligation to compensate employees for accumulated unused paid time off.

THE FUTURE OUTLOOK

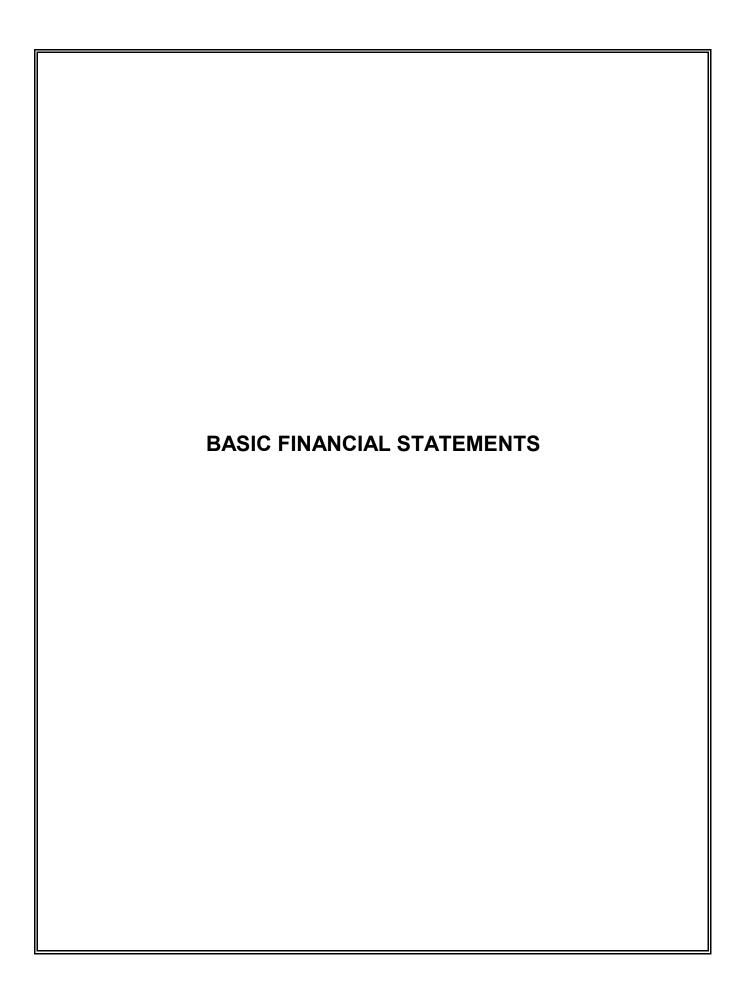
The Charter School maintained its budget through the revenues that flow through students' district of residence, and state and federal grants.

As a charter school, revenues are driven by the residency of its student population and the level of enrollment of students in those districts.

The Charter School expects to maximize its enrollment for the 2015-16 fiscal year.

CONTACTING THE CHARTER SCHOOL'S FINANCIAL MANAGEMENT

This financial report is designed to provide our parents, taxpayers, investors, and creditors with a general overview of the Charter School's finances and to show the Charter School's accountability for the money it receives. If you have any questions about this report or need additional information, contact Dr. Anthony Novembre, School Business Administrator, at Camden Community Charter School, Inc., 415 North Ninth Street, Camden NJ 08102.



GOVERNMENT-WIDE FINANCIAL STATEMENTS

29750 Exhibit A-1

CAMDEN COMMUNITY CHARTER SCHOOL, INC.

Statement of Net Position June 30, 2015

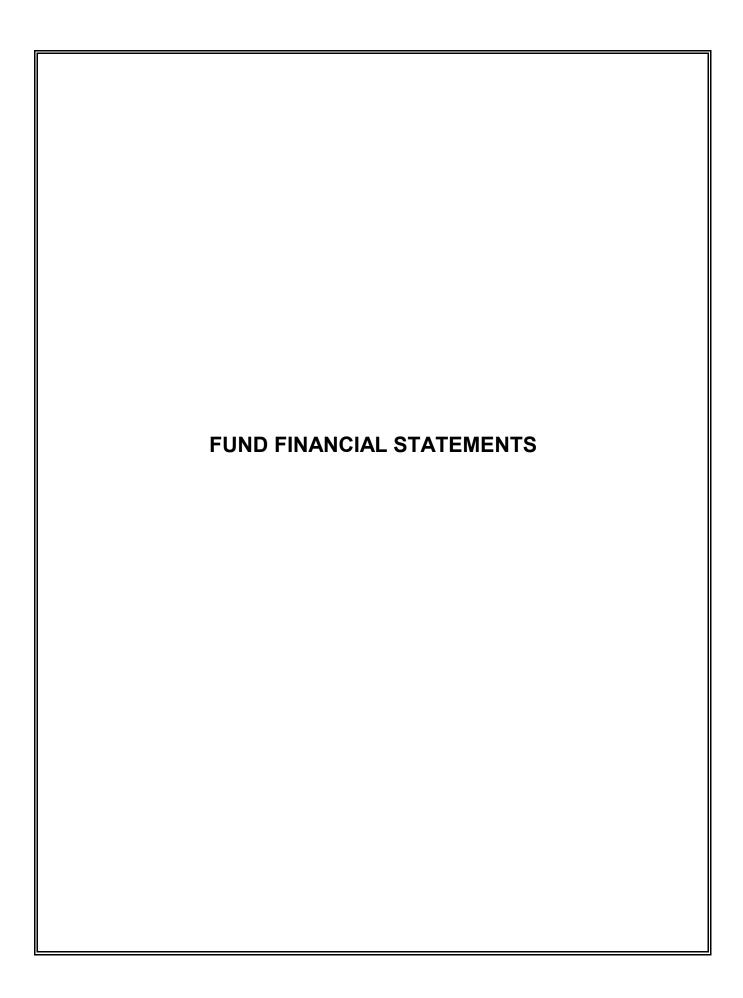
ASSETS:	Governmental Activities			
Cash and Cash Equivalents	\$ 543,746	6		
Receivables, net	138,004			
Prepaid Expenses	16,477			
Capital Assets, net (Note 5)	93,655	<u>5</u>		
Total Assets	791,882	2_		
LIABILITIES:				
Accounts Payable	515,436	6		
Payable to Local Government	166,314			
Noncurrent Liabilities (Note 6):	0.544			
Due within One Year	8,511	<u>1</u>		
Total Liabilities	690,261	1		
NET POSITION:				
Net Investment in Capital Assets	93,655	5		
Unrestricted	7,966	3		
Total Net Position	\$ 101,621	1		

29750 Exhibit A-2

CAMDEN COMMUNITY CHARTER SCHOOL, INC.

Statement of Activities
For the Fiscal Year Ended June 30, 2015

Functions / Programs		Expenses	Program Revenues Operating Capital Charges for Grants and Grants and Services Contributions Contributions		 Expense) Revenue and Changes in Net Position Governmental Activities	Total				
I difctions / Flograms		_xpenses	Services		HITIDULIONS	COI	IIIIDUIIOIIS	 Activities		Total
Governmental Activities: Instruction Administration Support Services	\$	2,555,943 1,123,509 2,164,322		\$	203,951 111,648 65,123	\$	24,498	\$ (2,327,494) (1,011,861) (2,099,199)	\$	(2,327,494) (1,011,861) (2,099,199)
Total Governmental Activities		5,843,774			380,722		24,498	 (5,438,554)		(5,438,554)
Total Primary Government	\$	5,843,774	\$ -	\$	380,722		24,498	 (5,438,554)		(5,438,554)
General Revenues: Local Levy Equalization Aid - State and Local Share Categorical Aid and Other State Aid - Not Restricted				5,148,400 293,193		5,148,400 293,193				
Total General Revenues								5,441,593		5,441,593
Change in Net Position								3,039		3,039
Net Position Beginning								98,582		98,582
Net Position June 30								\$ 101,621	\$	101,621



29750 Exhibit B-1

CAMDEN COMMUNITY CHARTER SCHOOL, INC.

Governmental Funds Balance Sheet June 30, 2015

	 General Fund	Special Revenue Fund		Total Governmental Funds	
ASSETS:					
Cash and Cash Equivalents	\$ 543,746			\$	543,746
Interfund Accounts Receivable: Special Revenue Fund	63,838				63,838
Accounts Receivable	66				66
Intergovernmental Accounts Receivable:					
State	20,579				20,579
Federal		\$	83,695		83,695
Other LEAs - State Aid	 33,664				33,664
Total Assets	\$ 661,893	\$	83,695	\$	745,588
LIABILITIES AND FUND BALANCES:					
Liabilities:		_			
Accounts Payable	\$ 216,196	\$	19,857	\$	236,053
Accrued Salaries & Benefits Interfund Accounts Payable	279,383				279,383
General Fund			63,838		63,838
Intergovernmental Accounts Payable:			,		,
Other LEAs - State Aid	 166,314				166,314
Total Liabilities	661,893		83,695		745,588
Total Liabilities and Fund Balances	\$ 661,893	\$	83,695		
Amounts reported for <i>governmental activities</i> in the statement of net position (A-1) are different because:					
Payments made to vendors for services that will benefit periods beyond fiscal year end that are recorded as expenditures at the time of payment in the governmental funds.					16,477
Capital assets used in governmental activities are not financial resources and therefore are not reported in the funds. The cost of the assets is \$109,537 and the accumulated depreciation					
is \$15,882.					93,655
Long-term liabilities, including compensated absences, are not due and payable in the current period and therefore are not reported as					
liabilities in the funds.					(8,511)
				\$	101,621

29750 Exhibit B-2

CAMDEN COMMUNITY CHARTER SCHOOL, INC.

Governmental Funds
Statement of Revenues, Expenditures, and Changes in Fund Balances
For the Fiscal Year Ended June 30, 2015

	General Fund	Special Revenue Fund	Total Governmental Funds		
REVENUES:					
Local Levy Equalization Aid: Local Share State Share State Sources Federal Sources	\$ 221,030 4,927,370 404,841	\$ 293,572	\$ 221,030 4,927,370 404,841 293,572		
Total Revenues	5,553,241	293,572	5,846,813		
EXPENDITURES:					
Instruction Administration	2,335,093 1,012,907	203,951	2,539,044 1,012,907		
Support Services TPAF Social Security Reimbursed Capital Outlay	2,093,080 111,648	65,123 24,498	2,158,203 111,648 24,498		
Total Expenditures	5,552,728	293,572	5,846,300		
Excess (Deficiency) of Revenues over Expenditures	513		513		
OTHER FINANCING SOURCES (USES):					
Correction to Prior Fiscal Year Expenditures Charged to Title IIA	(513)		(513)		
Total Other Financing Sources and Uses	(513)		(513)		
Net Change in Fund Balances					
Fund Balance July 1					
Fund Balance June 30	\$ -	\$ -	\$ -		

29750 Exhibit B-3

CAMDEN COMMUNITY CHARTER SCHOOL, INC.

Reconciliation of the Statement of Revenues, Expenditures, and Changes in Fund Balances of Governmental Funds to the Statement of Activities

For the Fiscal Year Ended June 30, 2015

Total Net Change in Fund Balances - Governmental Funds

Amounts reported for governmental activities in the statement of activities (A-2) are different because:

Capital outlays are reported in governmental funds as expenditures. However, in the statement of activities, the cost of those assets is allocated over their estimated useful lives as depreciation expense. This is the amount by which capital outlays exceeded depreciation in the period.

Depreciation Expense\$ (13,714)Expenditure Capitalized2,800Capital Outlays24,498

In the statement of activities, certain operating expenses, (e.g., compensated absences; insurance, utilities) are measured by the amounts earned during the year. In the governmental funds, however, expenditures for these items are reported in the amount of financial resources used (paid). When the earned amount exceeds the paid amount, the difference is reduction in the reconciliation (-); when the paid amount

exceeds the earned amount the difference is an addition to the reconciliation (+).

(10,545)

Change in Net Position of Governmental Activities

\$ 3,039

\$

13.584

29750 Exhibit B-7

CAMDEN COMMUNITY CHARTER SCHOOL, INC.

Fiduciary Funds
Statement of Fiduciary Net Position
June 30, 2015

		rust und		agency Fund
	Comp T	oloyment ensation rust und	F	^o ayroll
ASSETS:				
Cash and Cash Equivalents Intergovernmental Accounts Receivable - State	\$	9,262	\$	68,723 710
Total Assets	\$	9,262	\$	69,433
LIABILITIES:				
Payroll Deductions and Withholdings			\$	69,433
Total Liabilities			\$	69,433
NET POSITION:				
Held in Trust for Unemployment Claims and Other Purposes	\$	9,262		

The accompanying Notes to Financial Statements are an integral part of this statement.

29750 Exhibit B-8

CAMDEN COMMUNITY CHARTER SCHOOL, INC.

Fiduciary Funds
Statement of Changes in Fiduciary Net Position
For the Fiscal Year Ended June 30, 2015

	Com	nployment pensation Trust Fund
ADDITIONS:		
Contributions: Employee Salary Deductions	\$	9,262
Total Additions		9,262
Change in Net Position		9,262
Net Position, July 1		
Net Position, June 30	\$	9,262

The accompanying Notes to Financial Statements are an integral part of this statement.

CAMDEN COMMUNITY CHARTER SCHOOL, INC.

Notes to Financial Statements For the Fiscal Year Ended June 30, 2015

Note 1: SUMMARY OF SIGNIFICANT ACCOUNTING POLICIES

The financial statements of the Camden Community Charter School, Inc. (the "Charter School") have been prepared to conform with accounting principles generally accepted in the United States of America ("GAAP") as applied to governmental units. The Governmental Accounting Standards Board ("GASB") is the accepted standard setting body for establishing governmental accounting and financial reporting principles. The following is a summary of the more significant of these policies.

Description of the Financial Reporting Entity

The Charter School is a K-8 charter school located in the County of Camden, State of New Jersey. The original approval of its New Jersey Charter School Application by the State of New Jersey, Department of Education was on July 15, 2013. As a charter school, the Camden Community Charter School, Inc. functions independently through a Board of Trustees (the "Board"). In accordance with the bylaws of the charter school, The Board consists of not less than three but no more than nine voting members. All Board members are elected at the annual meeting of the Board held the first Tuesday of June each year and serve a term of three years. Trustees may be elected to serve for successive three year terms. The executive officers of the Charter School shall be chosen by the Board of Trustees and shall be a Chairman/President, Vice Chairman/Vice President, Secretary, Treasurer and other officers and assistant officers as needed. The Chairman/President and the Secretary shall be a natural person of full age; however the Treasurer may be a Corporation, but if a natural person, shall be of full age. Officers shall hold their offices for a term of one year and need not be trustees and any number of offices may be held by the same person. The purpose of the Charter School is to educate students in grades K through 8th grade at its one school; however enrollment for the fiscal year ended June 30, 2015 was for K through 6th grade. The Charter School has an approximate enrollment at June 30, 2015 of 400.

The primary criterion for including activities within the Charter School's reporting entity, as set forth in Section 2100 of the Governmental Accounting Standards Board Codification of Governmental Accounting and Financial Reporting Standards, is the degree of oversight responsibility maintained by the Charter School. Oversight responsibility includes financial interdependency, selection of governing authority, designation of management, ability to significantly influence operations and accountability for fiscal matters. The combined financial statements include all funds of the Charter School over which the Board exercises operating control. There were no additional entities required to be included in the reporting entity under the criteria as described above, in the current fiscal year. Furthermore, the Charter School is not includable in any other reporting entity on the basis of such criteria.

Component Units

In evaluating how to define the Charter School for financial reporting purposes, management has considered all potential component units. The decision to include any potential component units in the financial reporting entity was made by applying the criteria set forth in GASB Statements No. 14, *The Financial Reporting Entity*, as amended by GASB Statement No. 39, *Determining Whether Certain Organizations are Component Units*, and GASB Statement No. 61, *The Financial Reporting Entity: Omnibus - an amendment of GASB Statements No. 14 and No. 34*. Blended component units, although legally separate entities, are in-substance part of the government's operations. Each discretely presented component unit is reported in a separate column in the government-wide financial statements to emphasize that it is legally separate from the government.

Component Units (Cont'd)

The basic-but not the only-criterion for including a potential component unit within the reporting entity is the governing body's ability to exercise oversight responsibility. The most significant manifestation of this ability is financial interdependency. Other manifestations of the ability to exercise oversight responsibility include, but are not limited to, the selection of governing authority, the designation of management, the ability to significantly influence operations, and accountability for fiscal matters. A second criterion used in evaluating potential component units is the scope of public service. Application of this criterion involves considering whether the activity benefits the government and / or its citizens.

A third criterion used to evaluate potential component units for inclusion or exclusion from the reporting entity is the existence of special financing relationships, regardless of whether the government is able to exercise oversight responsibilities. Finally, the nature and significance of a potential component unit to the primary government could warrant its inclusion within the reporting entity.

Based upon the application of these criteria, the Charter School District has no component units, and is not a component unit of another governmental agency.

Government-wide and Fund Financial Statements

The Charter School's basic financial statements consist of government-wide statements, and fund financial statements which provide a more detailed level of financial information.

The government-wide financial statements (i.e., the statement of net position and the statement of activities) report information on all of the nonfiduciary activities of the primary government. For the most part, the effect of interfund activity has been removed from these statements. Governmental activities, which normally are supported by intergovernmental revenues, are reported separately from business-type activities, which rely to a significant extent on fees and charges for support.

The statement of activities demonstrates the degree to which the direct expenses of a given function or segment is offset by program revenues. Direct expenses are those that are specifically associated with a service, program, or department and, therefore, clearly identifiable to a particular function. It is the policy of the Charter School to not allocate indirect expenses to functions in the statement of activities. Program revenues include (1) charges to customers or applicants who purchase, use, or directly benefit from goods, services, or privileges provided by a given function or segment and (2) grants and contributions that are restricted to meeting the operational or capital requirements of a particular function or segment. Revenues from the Charter School's student's district of residence and other items not properly included among program revenues are reported instead as general revenues.

In regards to the fund financial statements, the Charter School segregates transactions related to certain functions or activities in separate funds in order to aid financial management and to demonstrate legal compliance. A fund is defined as a fiscal and accounting entity with a self-balancing set of accounts. Fund financial statements report detailed information about the Charter School. The focus of governmental fund financial statements is on major funds rather than reporting funds by type. Each major fund is presented in a single column. Fiduciary funds are reported by fund type.

Measurement Focus, Basis of Accounting and Financial Statement Presentation

The government-wide financial statements are reported using the economic resources measurement focus and the accrual basis of accounting, as are the proprietary fund and fiduciary fund financial statements. Revenues are recorded when earned and expenses are recorded when a liability is incurred, regardless of the timing of related cash flows. Grants and similar items are recognized as revenue as soon as all eligibility requirements imposed by the provider have been met. Revenues from the Charter School's student's district of residence are recognized as revenues in the year for which they are established based on enrollment. In accordance with New Jersey State Statute, the Charter School is entitled to receive moneys under an established payment schedule, and any unpaid amount is considered as an accounts receivable.

Measurement Focus, Basis of Accounting and Financial Statement Presentation (Cont'd)

Governmental fund financial statements are reported using the current financial resources measurement focus and the modified accrual basis of accounting. Revenues are recorded when they are deemed both available and measurable. Available means when revenues are collectible within the current period or soon enough thereafter to pay liabilities of the current period. For this purpose, the Charter School considers revenues to be available if they are collected within sixty (60) days of the end of the current fiscal year. Measurable means that the amount of revenue can be determined. Expenditures generally are recorded when a liability is incurred, as under accrual accounting. However, debt service expenditures, as well as expenditures related to compensated absences and claims and judgments, are recorded only when payment is due.

Revenues from the Charter School's student's district of residence, reimbursable-type grants, and interest associated with the current fiscal year are all considered to be susceptible to accrual and so have been recognized as revenues of the current fiscal year. All other revenue items are considered to be measurable and available only when cash is received by the Charter School.

The Charter School reports the following major governmental funds:

General Fund - The general fund is the primary operating fund of the Charter School. It is used to account for all financial resources except those required to be accounted for in another fund. Included are certain expenditures for vehicles and movable instructional or non-instructional equipment classified in the capital outlay sub-fund.

As required by the New Jersey State Department of Education, the Charter School includes budgeted capital outlay in this fund. Accounting principles generally accepted in the United States of America, as they pertain to governmental entities, state that general fund resources may be used to directly finance capital outlays for long-lived improvements as long as the resources in such cases are derived exclusively from unrestricted revenues.

Resources for budgeted capital outlay purposes are normally derived from revenues from the Charter School's student's district of residence, and appropriated fund balance. Expenditures are those which result in the acquisition of or additions to capital assets for land, existing buildings, improvements of grounds, construction of buildings, additions to, or remodeling of buildings, and the purchase of built-in equipment.

Charter Schools do not maintain debt service funds, therefore expenditures for principal and interest are accounted for in the general fund.

Special Revenue Fund - The special revenue fund is used to account for and report the proceeds of specific revenue sources that are restricted or committed to expenditures for specified purposes other than capital projects.

Capital Projects Fund - The capital projects fund is used to account for and report financial resources that are restricted, committed, or assigned to expenditures for capital outlays, including the acquisition or construction of capital facilities and other capital assets, other than those financed by proprietary funds. The financial resources are derived from grants, temporary notes, serial bonds, or from the general fund by way of transfers from capital outlay.

Debt Service Fund - Charter Schools do not maintain debt service funds. Expenditures for principal and interest are accounted for in the general fund.

Measurement Focus, Basis of Accounting and Financial Statement Presentation (Cont'd)

The Charter School reports the following major governmental funds (cont'd):

Permanent Fund - The permanent fund is used to account for and report resources that are restricted to the extent that only earnings, and not principal, may be used for purposes that support the Charter School's programs, that is, for the benefit of the Charter School or its students as a whole. The Charter School does not maintain a permanent fund.

Proprietary funds are used to account for the Charter School's ongoing organizations and activities, which are operated and financed in a manner similar to those found in the private sector. The measurement focus is upon the determination of net income. Proprietary funds distinguish operating revenues and expenses from nonoperating items. Operating revenues and expenses generally result from providing services and producing and delivering goods in connection with a proprietary fund's principal ongoing operations. All items not meeting this definition are reported as nonoperating revenues and expenses. The Charter School does not maintain a proprietary fund.

Additionally, the Charter School reports the following fund type:

Fiduciary funds are used to account for assets held by the Charter School on behalf of outside related organizations or on behalf of other funds within the Charter School. The fiduciary fund category is split into four classifications: pension trust funds, investment trust funds, private-purpose trust funds, and agency funds.

The Charter School maintains the following fiduciary funds:

Agency Funds - Agency funds are used to account for assets held by the Charter School in a trustee capacity or as an agent for individuals, private organizations, other governments, and / or other funds (i.e., payroll and student activities). The Charter School retains no equity interest in these funds. Agency funds are custodial in nature (assets equal liabilities) and do not involve measurement of results of operations. The Charter School maintains the following agency funds: payroll fund.

Private-Purpose Trust Funds - Private-purpose trust funds are used to account for the principal and income for all other trust arrangements that benefit individuals, private organizations, or other governments. The Charter School maintains the following private-purpose trust funds:

New Jersey Unemployment Compensation Insurance Trust Fund - Revenues consist of contributions that have been included in the annual budget of the Charter School, employee payroll withholdings, and interest income. Expenditures represent claims incurred for unemployment.

As a general rule the effect of interfund activity has been eliminated from the government-wide financial statements.

Amounts reported as program revenues include (1) charges to customers or applicants for goods, services, or privileges provided, (2) operating grants and contributions, and (3) capital grants and contributions. Internally dedicated resources are reported as general revenues rather than as program revenues. Likewise, general revenues include all revenues from the Charter School's student's district of residence.

Budgets / Budgetary Control

Annual appropriated budgets are prepared in the spring of each fiscal year for the general and special revenue funds, and are submitted to the county office of education. Budgets are prepared using the modified accrual basis of accounting. The legal level of budgetary control is established at line item accounts within each fund. Line item accounts are defined as the lowest (most specific) level of detail as established pursuant to the 108 budget line account system promulgated by the State of New Jersey Department of Education and based on the minimum chart of accounts referenced in N.J.A.C. 6A:23A 16.2(f)1. Transfers of appropriations may be made by board of trustees resolution at any time during the fiscal year.

Formal budgetary integration into the accounting system is employed as a management control device during the year. For governmental funds there are no substantial differences between the budgetary basis of accounting and generally accepted accounting principles, with the exception of the special revenue fund. Encumbrance accounting is also employed as an extension of formal budgetary integration in the governmental fund types. Unencumbered appropriations lapse at fiscal year-end.

The accounting records of the special revenue fund are maintained on the budgetary basis. The budgetary basis differs from GAAP in that the budgetary basis recognizes encumbrances as expenditures and also recognizes the related revenues, whereas the GAAP basis does not. Sufficient supplemental records are maintained to allow for the presentation of GAAP basis financial reports.

The budget, as detailed on exhibit C-1 and exhibit C-2 includes all amendments to the adopted budget, if any.

Exhibit C-3 presents a reconciliation of the general fund revenues and special revenue fund revenues and expenditures from the budgetary basis of accounting, as presented in the general fund budgetary comparison schedule and the special revenue fund budgetary comparison schedule, to the GAAP basis of accounting as presented in the statement of revenues, expenditures and changes in fund balances - governmental funds. Note that the Charter School District does not report encumbrances outstanding at fiscal year-end as expenditures in the general fund since the general fund budget follows the modified accrual basis of accounting.

Encumbrances

Encumbrance accounting, under which purchase orders, contracts, and other commitments for the expenditure of funds are recorded to assign a portion of the applicable appropriation, is utilized for budgetary control purposes. Encumbrances are a component of fund balance at fiscal year-end as they do not constitute expenditures or liabilities, but rather commitments related to unperformed contracts for goods and services. Open encumbrances in the governmental funds, other than the special revenue fund, which have not been previously restricted, committed, or assigned, should be included within committed or assigned fund balance, as appropriate.

Open encumbrances in the special revenue fund, however, for which the Charter School has received advances of grant awards, are reflected on the balance sheet as unearned revenues at fiscal year-end.

The encumbered appropriation authority carries over into the next fiscal year. An entry will be made at the beginning of the next fiscal year to increase the appropriation reflected in the certified budget by the outstanding encumbrance amount as of the current fiscal year end.

Cash, Cash Equivalents and Investments

Cash and cash equivalents, for all funds, include petty cash, change funds, cash in banks and all highly liquid investments with a maturity of three months or less at the time of purchase and are stated at cost plus accrued interest. Such is the definition of cash and cash equivalents used in the statement of cash flows for the proprietary funds. U.S. treasury and agency obligations and certificates of deposit with maturities of one year or less when purchased are stated at cost. All other investments are stated at fair value.

New Jersey charter schools are limited as to the types of investments and types of financial institutions they may invest in. N.J.S.A. 18A:20-37 provides a list of permissible investments that may be purchased by New Jersey charter schools.

N.J.S.A. 17:9-41 et seq. establishes the requirements for the security of deposits of governmental units. The statute requires that no governmental unit shall deposit public funds in a public depository unless such funds are secured in accordance with the Governmental Unit Deposit Protection Act ("GUDPA"), a multiple financial institutional collateral pool, which was enacted in 1970 to protect governmental units from a loss of funds on deposit with a failed banking institution in New Jersey. Public depositories include State or federally chartered banks, savings banks or associations located in or having a branch office in the State of New Jersey, the deposits of which are federally insured. All public depositories must pledge collateral, having a market value at least equal to five percent of the average daily balance of collected public funds, to secure the deposits of governmental units. If a public depository fails, the collateral it has pledged, plus the collateral of all other public depositories, is available to pay the amount of their deposits to the governmental units.

Inventories

Inventories are valued at cost, which approximates market. The costs are determined on a first-in, first-out method.

The cost of inventories in the governmental fund financial statements is recorded as expenditures when purchased rather than when consumed.

Inventories recorded on the government-wide financial statements and in the proprietary fund types are recorded as expenses when consumed rather than when purchased.

Tuition Receivable

The Charter School Program Act of 1995 specifically prohibits a charter school form charging tuition to students who reside in the district of residence of the Charter School or are non-resident students.

Revenues from District of Residence, Region of Residence and Non-Resident Districts - The Charter School's primary source of revenue is from the district of residence, region of residence or non-resident districts from which its students are enrolled in the Charter School. The amounts are calculated from the most recent budget data of the student's district.

Local Levy – Equalization Aid State and Local Share – The charter school's funding is pursuant to the *School Funding Reform Act of 2008*, which states the school district of residence shall pay directly to the charter school for each student enrolled in the charter school who resides in the district an amount equal to 90% of the sum of the budget year equalization aid per pupil and the pre-budget year general fund tax levy per pupil inflated by the CPI rate most recent to the calculation.

Special Education / Security Aid – The school district of residence shall pay directly to the charter school the security aid attributable to the student and a percentage of the district's special education categorical aid equal to the percentage of the district's special education students enrolled in the charter school.

Prepaid Expenses

Prepaid expenses recorded on the government-wide financial statements represent payments made to vendors for services that will benefit periods beyond June 30, 2015.

In the governmental fund financial statements, however, payments for prepaid items are fully recognized as expenditures in the fiscal year of payment. No asset for the prepayment is created, and no expenditure allocation to future accounting periods is required (*non-allocation method*). This is consistent with the basic governmental concept that only expendable financial resources are reported by a specific fund.

Short-Term Interfund Receivables / Payables

Short-term interfund receivables / payables (internal balances) represent amounts that are owed, other than charges for goods or services rendered to / from a particular fund within the Charter School, and that are due within one year. Such balances are eliminated in the statement of net position to minimize the grossing up of internal balances, thus leaving a net amount due between the governmental and business-type activities that are eliminated in the total government column. As previously stated, the Charter School did not operate any business-type activities during the fiscal year ended June 30, 2015. Balances with fiduciary activities are not considered to be internal balances; therefore, such balances appear on the statement of net position.

Capital Assets

Capital assets represent the cumulative amount of capital assets owned by the Charter School. Purchased capital assets are recorded as expenditures in the governmental fund financial statements and are capitalized at cost on the government-wide statement of net position. In the case of gifts or contributions, such capital assets are recorded at fair market value at the time received.

The Charter School's capitalization threshold is \$2,000.00. Other costs incurred for repairs and maintenance is expensed as incurred. All reported capital assets, except land and construction in progress, are depreciated. Depreciation is computed using the straight-line method over the following estimated useful lives:

Description

Estimated Lives

Equipment

5 - 10 Years

The Charter School does not possess any infrastructure assets.

<u>Unearned Revenue</u>

Unearned revenue arises when assets are recognized before revenue recognition criteria have been satisfied and is recorded as a liability until the revenue is both measurable and the Charter School is eligible to realize the revenue.

Accrued Salaries and Wages

Certain Charter School employees who provide services to the Charter School over the ten-month academic year have the option to have their salaries evenly disbursed during the entire twelve-month year. New Jersey statutes require that these earned but undisbursed amounts be retained in a separate bank account. As of June 30, 2015, the Charter Schools liability for these earned but undisbursed amounts and the associated employer tax liability was \$279,383 and have subsequently been disbursed to the individual employees' financial institution.

Compensated Absences

Compensated absences are payments to employees for accumulated time such as paid vacation, paid holidays, sick pay, and sabbatical leave. A liability for compensated absences that is attributable to services already rendered, and that are not contingent on a specific event that is outside the control of the Charter School and its employees, is accrued as the employees earn the rights to the benefits. Compensated absences that relate to future services, or that are contingent on a specific event that is outside the control of the Charter School and its employees, are accounted for in the period in which such services are rendered or in which such events take place.

The Charter School uses the vesting method to calculate the compensated absences amount. The entire compensated absence liability, including the employer's share of applicable taxes, is reported on the government-wide financial statements. The portion related to employees in the proprietary funds is recorded at the fund level. The current portion is the amount estimated to be used in the following fiscal year. Expenditures are recognized in the governmental funds as payments come due each period, for example, as a result of employee resignations and retirements. Compensated absences not recorded at the fund level represent a reconciling item between the fund level and government-wide presentations.

Accrued Liabilities and Long-Term Obligations

All payables, accrued liabilities, and long-term obligations are reported in the government-wide financial statements. In general, governmental fund payables and accrued liabilities that, once incurred, are paid in a timely manner, and in full from current financial resources, are reported as obligations of the funds. However, claims and judgments, compensated absences, special termination benefits, and contractually required pension contributions that will be paid from governmental funds, are reported as a liability in the fund financial statements only to the extent that they are normally expected to be paid with expendable available financial resources. Bonds are recognized as a liability on the governmental fund financial statements when due.

Pensions

For purposes of measuring the net pension liability, deferred outflows of resources and deferred inflows of resources related to pensions, and pension expense, information about the fiduciary net position of the Teachers' Pension and Annuity Fund ("TPAF") and Public Employees' Retirement System ("PERS") and additions to/deductions from TPAF's and PERS's fiduciary net position have been determined on the same basis as they are reported by the plans. For this purpose, benefit payments (including refunds of employee contributions) are recognized when due and payable in accordance with the benefit terms. Investments are reported at fair value.

Net Position

Net position represents the difference between the summation of assets and deferred outflows of resources, and the summation of liabilities and deferred inflows of resources. Net position is classified into the following three components:

Net Investment in Capital Assets - This component represents capital assets, net of accumulated depreciation, net of outstanding balances of borrowings used for the acquisition, construction, or improvement of those assets.

Restricted - Net position is reported as restricted when there are limitations imposed on their use either through the enabling legislation adopted by the Charter School or through external restrictions imposed by creditors, grantors or laws or regulations of other governments.

Unrestricted - Net position is reported as unrestricted when it does not meet the criteria of the other two components of net position.

The Charter School applies restricted resources when an expense is incurred for purposes for which both restricted and unrestricted net position is available.

Fund Balance

The Charter School reports fund balance in classifications that comprise a hierarchy based primarily on the extent to which the Charter School is bound to honor constraints on the specific purposes for which amounts in those funds can be spent. The Charter School's classifications, and policies for determining such classifications, are as follows:

Nonspendable - The nonspendable fund balance classification includes amounts that cannot be spent because they are either not in spendable form or are legally or contractually required to be maintained intact. The "not in spendable form" criterion includes items that are not expected to be converted to cash, such as inventories and prepaid amounts.

Restricted - The restricted fund balance classification includes amounts that are restricted to specific purposes. Such restrictions, or constraints, are placed on the use of resources either by being (1) externally imposed by creditors, grantors, contributors, or laws or regulations of other governments; or (2) imposed by law through constitutional provisions or enabling legislation.

Committed - The committed fund balance classification includes amounts that can only be used for specific purposes pursuant to constraints imposed by formal action of the Charter School's highest level of decision-making authority, which, for the Charter School, is the Board of Trustees. Such formal action consists of an affirmative vote by the Board of Trustees, memorialized by the adoption of a resolution. Once committed, amounts cannot be used for any other purpose unless the Board of Trustees removes, or changes, the specified use by taking the same type of action (resolution) it employed to previously commit those amounts.

Assigned - The assigned fund balance classification includes amounts that are constrained by the Charter School's *intent* to be used for specific purposes, but are neither restricted nor committed. *Intent* is expressed by either the Board of Trustees or by the business administrator, to which the Board of Trustees has delegated the authority to assign amounts to be used for specific purposes. Such authority of the business administrator is established by way of a formal job description for the position and standard operating procedures, approved by the Board of Trustees.

Fund Balance (Cont'd)

Unassigned - The unassigned fund balance classification is the residual classification for the general fund. This classification represents fund balance that has not been assigned to other funds and that has not been restricted, committed, or assigned to specific purposes within the general fund. The general fund is the only fund that reports a positive unassigned fund balance amount. In other governmental funds, if expenditures incurred for specific purposes exceed the amounts restricted, committed, or assigned to those purposes, it may be necessary to report a negative unassigned fund balance.

When expenditures are incurred for purposes for which both restricted and unrestricted fund balances are available, it is the policy of the Charter School to spend restricted fund balances first. Moreover, when expenditures are incurred for purposes for which amounts in any of the unrestricted fund balance classifications can be used, it is the policy of the Charter School to spend fund balances, if appropriate, in the following order: committed, assigned, and then unassigned.

Interfund Activity

Exchange transactions between funds are reported as revenues in the seller funds and as expenditures / expenses in the purchaser funds. Flows of cash or goods from one fund to another without a requirement for repayment are reported as interfund transfers. Interfund transfers are reported as other financing sources / uses in governmental funds. Reimbursements from funds responsible for particular expenditures / expenses to the funds that initially paid for them are not presented on the financial statements.

Accounting Estimates

The preparation of financial statements in conformity with accounting principles generally accepted in the United States of America requires management to make estimates and assumptions that affect the amounts reported in the financial statements and accompanying notes. Actual results may differ from those estimates.

Impact of Recently Issued Accounting Principles

Recently Issued and Adopted Accounting Pronouncements

For the fiscal year ended June 30, 2015, the Charter School adopted GASB 68, Accounting and Financial Reporting for Pensions - an amendment of GASB Statement No. 27, and GASB 71, Pension Transition for Contributions Made Subsequent to the Measurement Date - an amendment of GASB Statement No. 68. As a result of adopting such Statements, the Charter School was required to measure and recognize liabilities, deferred outflows of resources, deferred inflows of resources, and expense/expenditures related to their defined benefit pensions. The Charter School commenced operations on January 1, 2013 and the enrollment process of Charter School employees in the State of New Jersey pension systems began upon hiring of applicable personnel. As a result of the timing of this enrollment process, the Charter School did not have any pension-related contributions or liability recorded as of June 30, 2015. Such contributions and liability will exist for the Charter School in subsequent years once determined by the State of New Jersey Division of Pensions, and will be included in the financial statements.

Impact of Recently Issued Accounting Principles (Cont'd)

Recently Issued Accounting Pronouncements

The GASB has issued the following Statements which will become effective in future fiscal years as shown below:

Statement No. 72, Fair Value Measurement and Application. This Statement addresses accounting and financial reporting issues related to fair value measurements. The definition of fair value is the price that would be received to sell an asset or paid to transfer a liability in an orderly transaction between market participants at the measurement date. This Statement provides guidance for determining a fair value measurement for financial reporting purposes. This Statement also provides guidance for applying fair value to certain investments and disclosures related to all fair value measurements. The Statement will become effective for the Charter School in fiscal year 2016. Management has not yet determined the impact of this Statement on the financial statements.

Statement No. 73, Accounting and Financial Reporting for Pensions and Related Assets That Are Not within the Scope of GASB Statement 68, and Amendments to Certain Provisions of GASB Statements 67 and 68. The objective of this Statement is to improve the usefulness of information about pensions included in the general purpose external financial reports of state and local governments for making decisions and assessing accountability. The Statement will become effective for the Charter School in fiscal year 2016. Management does not expect this Statement will have an impact on the financial statements.

Statement No. 74, Financial Reporting for Postemployment Benefit Plans Other Than Pension Plans. The objective of this Statement is to improve the usefulness of information about postemployment benefits other than pensions (other postemployment benefits or OPEB) included in the general purpose external financial reports of state and local governmental OPEB plans for making decisions and assessing accountability. The Statement will become effective for the Charter School in fiscal year 2017. Management does not expect this Statement will have an impact on the financial statements.

Statement No. 75, Accounting and Financial Reporting for Postemployment Benefits Other Than Pensions. The primary objective of this Statement is to improve accounting and financial reporting by state and local governments for postemployment benefits other than pensions (other postemployment benefits or OPEB). It also improves information provided by state and local governmental employers about financial support for OPEB that is provided by other entities. The Statement will become effective for the Charter School in fiscal year 2018. Management has not yet determined the impact of this Statement on the financial statements.

Statement No. 76, *The Hierarchy of Generally Accepted Accounting Principles for State and Local Governments*. The objective of this Statement is to identify, in the context of the current governmental financial reporting environment, the hierarchy of generally accepted accounting principles (GAAP). The "GAAP hierarchy" consists of the sources of accounting principles used to prepare financial statements of state and local governmental entities in conformity with GAAP and the framework for selecting those principles. This Statement reduces the GAAP hierarchy to two categories of authoritative GAAP and addresses the use of authoritative and nonauthoritative literature in the event that the accounting treatment for a transaction or other event is not specified within a source of authoritative GAAP. The Statement will become effective for the Charter School in fiscal year 2016. Management does not expect this Statement will have an impact on the financial statements.

Statement No. 77, *Tax Abatement Disclosures*. This Statement requires governments that enter into tax abatement agreements to disclose certain information about the agreements. The Statement will become effective for the Charter School in fiscal year 2017. Management does not expect this Statement will have an impact on the notes to the financial statements.

Note 2: CASH AND CASH EQUIVALENTS

<u>Custodial Credit Risk Related to Deposits</u> - Custodial credit risk is the risk that, in the event of a bank failure, the Charter School's deposits might not be recovered. Although the Charter School does not have a formal policy regarding custodial credit risk, N.J.S.A. 17:9-41 et seq. requires that governmental units shall deposit public funds in public depositories protected from loss under the provisions of the Governmental Unit Deposit Protection Act (GUDPA). Under the Act, the first \$250,000.00 of governmental deposits in each insured depository is protected by the Federal Deposit Insurance Corporation (FDIC). Public funds owned by the Charter School in excess of FDIC insured amounts are protected by GUDPA. However, GUDPA does not protect intermingled agency funds such as salary withholdings, and student activity funds, or funds that may pass to the Charter School relative to the happening of a future condition. Such funds are classified as uncollateralized.

At June 30, 2015, the Charter School's bank balances of \$654,677 were insured or collateralized.

Note 3: ACCOUNTS RECEIVABLE

Accounts receivable at June 30, 2015 consisted of accounts (fees for services), intergovernmental awards / grants. All receivables are considered collectible in full due to the stable condition of state programs, the current fiscal year guarantee of federal funds, and the regulated budgetary control of governmental entities in New Jersey.

Accounts receivable as of fiscal year end for the Charter School District's individual major and fiduciary funds, in the aggregate, are as follows:

Gove	rnmenta	I Funds
------	---------	---------

<u>Description</u>	_	eneral Fund	Special evenue Fund	 Total ernmental ctivities	Total
Intergovernmental Accounts Receivable:					
Federal Awards			\$ 83,695	\$ 83,695	\$ 83,695
State Awards	\$	20,579		20,579	20,579
Local Awards		33,664		33,664	33,664
Accounts Receivable		66		66	66
	\$	54,309	\$ 83,695	\$ 138,004	\$ 138,004

There is no accounts receivable in the Fiduciary Funds.

Note 4: INVENTORY

As of June 30, 2015, the Charter School did not maintain any inventory.

Note 5: CAPITAL ASSETS

Capital asset activity for the fiscal year ended June 30, 2015 is as follows: **Balance** Retirements **Balance** July 01, 2014 Additions and Transfers June 30, 2015 **Governmental Activities:** Capital Assets, being Depreciated: \$ Equipment 82,239 \$ 27,298 109,537 Total Capital Assets, being Depreciated 82,239 27,298 109,537 Total Capital Assets, Cost 27,298 82,239 109,537 Less Accumulated Depreciation for: Equipment (2,168)(13,714)(15,882)(2,168)(15,882)Total Accumulated Depreciation (13,714)Total Capital Assets, being Depreciated, Net 80,071 13,584 93,655 Governmental Activities Capital Assets, Net \$ 93,655 80,071 \$ 13,584

Depreciation expense was charged to functions / programs of the School District as follows:

Governmental Activities:

Instruction	\$ 12,347
Support Services	1,367
Total Depreciation Expense - Governmental Activities	\$ 13,714

Note 6: LONG-TERM LIABILITIES

During the fiscal year ended June 30, 2015, the following changes occurred in long-term obligations for governmental activities:

	Balance July 01, 2014		Ad	ditions	Reductions		Balance June 30, 2015		Due within One Year	
Governmental Activities:										
Other Liabilities:										
Compensated Absences	\$	1,708	\$	7,326	\$	(523)	\$	8,511	\$	8,511
	\$	1,708	\$	7,326	\$	(523)	\$	8,511	\$	8,511

Refer to note 11 for a description of the Charter School's policy for compensated absences.

Note 7: OPERATING LEASES

At June 30, 2015, the Charter School had an operating lease agreement in effect for a building and its contents to be used as a school facility as well as an additional building under construction. The lease payments are based on a percentage of the landlord's contributions to build and equip the facility. In accordance with the rental agreement and the first addendum, the landlord's contributions were \$11,062,982 (Phase I); however on February 27, 2015 an amendment was signed to have the landlord construct and equip an additional building (Phase II) at a preliminary cost of \$6,900,000. The present value of the future minimum rental payments under the operating lease agreement covering Phase I and II are as follows:

Fiscal Year					
Ending June 30,	Amount				
·	·				
2016 (a)	\$	1,106,298			
2016 (b)		1,796,298			
2017 (c)		TBD			
2018-2042		TBD			
Option Periods (d)					

- (a) Prorated for July 1, 2015 through one day prior to the the date a certificate of occupancy is received for Phase II. Annual fixed rent based on 10% of the landlords total contribution for Phase I.
- (b) Prorated for the date a certificate of occupany is received for Phase II and through June 30, 2016. Annual fixed rent based on 10% of the landlords total contribution for Phase I and II.
- (c) For the 4th lease year (July 1, 2016 June 30, 2017), rent is calculated as the amount of the previous lease year plus the greater of 2% of the landlords contribution for Phase I and II or CPI but shall not exceed 4% per annum.
- (d) Option periods are five successive separate periods of five years. The term of the lease automatically extends for each successive option period. Starting on the first day of each lease year of each option period, the annual fixed rent shall be an amount equal to the sum of the annual fixed rent of the previous lease year plus 2% per annum.

Rental payments under operating leases for the fiscal year ended June 30, 2015 were \$1,078,429.

Note 8: PENSION PLANS

A substantial number of the Charter School's employees participate in one of the following defined benefit pension plans: the Teachers' Pension and Annuity Fund ("TPAF") and the Public Employees' Retirement System ("PERS"), which are administered by the New Jersey Division of Pensions and Benefits. In addition, Charter School employees may participate in the Defined Contribution Retirement Program, which is a defined contribution pension plan. This plan is administered by Prudential Financial for the New Jersey Division of Pensions and Benefits. Each plan has a Board of Trustees that is primarily responsible for its administration. The Division issues a publicly available financial report that includes financial statements and required supplementary information. That report may be obtained by writing to:

State of New Jersey
Division of Pensions and Benefits
P.O. Box 295
Trenton, New Jersey 08625-0295
http://www.state.nj.us/treasury/pensions

General Information About the Pension Plans

Plan Descriptions

Teachers' Pension and Annuity Fund - The Teachers' Pension and Annuity Fund ("TPAF") is a cost-sharing multiple-employer defined benefit pension plan, with a special funding situation, which was established as of January 1, 1955, under the provisions of N.J.S.A. 18A:66. Substantially all teachers or members of the professional staff certified by the State Board of Examiners, who have titles that are unclassified, professional and certified, are covered under TPAF.

Public Employees' Retirement System - The Public Employees' Retirement System ("PERS") is a cost-sharing multiple-employer defined benefit pension plan which was established as of January 1, 1955. Substantially all full-time employees of the Charter School, provided the employee is not required to be a member of another state-administered retirement system or other state pensions fund or local jurisdiction's pension fund, are covered under PERS.

Defined Contribution Retirement Program - The Defined Contribution Retirement Program ("DCRP") is a single-employer defined contribution pension fund which was established on July 1, 2007, under the provisions of Chapter 92, P.L. 2007 and Chapter 103, P.L. 2007 (N.J.S.A. 43:15C-1 et. seq.), and expanded under the provisions of Chapter 89, P.L. 2008 and Chapter 1, P.L. 2010. Individuals covered under DCRP are employees enrolled in TPAF or PERS on or after July 1, 2007, who earn salary in excess of established "maximum compensation" limits; employees otherwise eligible to enroll in TPAF or PERS on or after November 2, 2008, who do not earn the minimum annual salary for a certain enrollment tier but who earn salary of at least \$5,000 annually; and employees otherwise eligible to enroll in TPAF or PERS after May 21, 2010 who do not work the minimum number of hours per week required for certain enrollment tiers, but who earn salary of at least \$5,000 annually.

Note 8: PENSION PLANS (CONT'D)

General Information About the Pension Plans (Cont'd)

Benefits Provided

Teachers' Pension and Annuity Fund - The vesting and benefit provisions are set by N.J.S.A. 18A:66. TPAF provides retirement, death and disability benefits. All benefits vest after ten years of service, except for medical benefits, which vest after 25 years of service or under the disability provisions of TPAF. Members are always fully vested for their own contributions and, after three years of service credit, become vested for 2% of related interest earned on the contributions. In the case of death before retirement, members' beneficiaries are entitled to full interest credited to the members' accounts.

The following represents the membership tiers for TPAF:

<u>Tier</u>	<u>Definition</u>
1	Members who were enrolled prior to July 1, 2007
2	Members who were eligible to enroll on or after July 1, 2007 and prior to November 2, 2008
3	Members who were eligible to enroll on or after November 2, 2008 and prior to May 22, 2010
4	Members who were eligible to enroll on or after May 22, 2010 and prior to June 28, 2011
5	Members who were eligible to enroll on or after June 28, 2011

Service retirement benefits of I/55th of final average salary for each year of service credit is available to tiers I and 2 members upon reaching age 60 and to tier 3 members upon reaching age 62. Service retirement benefits of 1/60th of final average salary for each year of service credit is available to tier 4 members upon reaching age 62 and tier 5 members upon reaching age 65. Early retirement benefits are available to tiers 1 and 2 members before reaching age 60, tiers 3 and 4 before age 62, and tier 5 before age 65 with 30 or more years of service credit. Benefits are reduced by a fraction of a percent for each month that a member retires prior to the retirement age for his/her respective tier. Deferred retirement is available to members who have at least 10 years of service credit and have not reached the service retirement age for the respective tier.

Public Employees' Retirement System - The vesting and benefit provisions are set by N.J.S.A. 43:15A. PERS provides retirement, death and disability benefits. All benefits vest after ten years of service, except for medical benefits, which vest after 25 years of service or under the disability provisions of PERS.

The membership tiers for PERS are the same as noted above for TPAF.

Service retirement benefits of 1/55th of final average salary for each year of service credit is available to tiers 1 and 2 members upon reaching age 60 and to tier 3 members upon reaching age 62. Service retirement benefits of 1/60th of final average salary for each year of service credit is available to tier 4 members upon reaching age 62 and tier 5 members upon reaching age 65. Early retirement benefits are available to tiers 1 and 2 members before reaching age 60, tiers 3 and 4 before age 62 and tier 5 with 30 or more years of service credit before age 65. Benefits are reduced by a fraction of a percent for each month that a member retires prior to the retirement age of his/her respective tier. Deferred retirement is available to members who have at least 10 years of service credit and have not reached the service retirement age for the respective tier.

Defined Contribution Retirement Program - Eligible members are provided with a defined contribution retirement plan intended to qualify for favorable Federal income tax treatment under IRC Section 401(a), a noncontributory group life insurance plan and a noncontributory group disability benefit plan. A participant's interest in that portion of his or her defined contribution retirement plan account attributable to employee contributions shall immediately become and shall at all times remain fully vested and nonforfeitable. A participant's interest in that portion of his or her defined contribution retirement plan account attributable to employer contributions shall be vested and nonforfeitable on the date the participant commences the second year of employment or upon his or her attainment of age 65, while employed by an employer, whichever occurs first.

Note 8: PENSION PLANS (CONT'D)

General Information About the Pension Plans (Cont'd)

Contributions

Teachers' Pension and Annuity Fund - The contribution policy is set by N.J.S.A. 18A:66 and requires contributions by active members and contributing employers. Pursuant to the provisions of Chapter 78, P.L. 2011, the active member contribution rate increased from 5.5% of annual compensation to 6.5% plus an additional 1% phased-in over 7 years beginning in July 2012. The member contribution rate was 6.78% in State fiscal year 2014. The phase-in of the additional incremental member contribution rate takes place in July of each subsequent State fiscal year. The State of New Jersey contribution amount is based on an actuarially determined rate. The annual employer contributions include funding for basic retirement allowances and noncontributory death benefits. Under current statute, all employer contributions are made by the State of New Jersey on-behalf of the Charter School and all other related non-contributing employers. No normal or accrued liability contribution by the Charter School has been required over several preceding fiscal years. These on-behalf contributions by the State of New Jersey are considered a special funding situation, under the definition of GASB 68, *Accounting and Financial Reporting for Pensions*.

The Charter School commenced operations on January 1, 2013 and the enrollment process of Charter School employees in the Teachers' Pension and Annuity Fund began upon hiring of applicable personnel. As a result of the timing of participation in the pension plan, at June 30, 2015 there was no contractual requirement to contribute. Had the Charter School participated they would not have been required to make any contributions to the pension plan during the fiscal year ended June 30, 2015 because of the 100% special funding situation with the State of New Jersey.

Public Employees' Retirement System - The contribution policy is set by N.J.S.A. 43:15A and requires contributions by active members and contributing employers. Members contribute at a uniform rate. Pursuant to the provisions of Chapter 78, P.L. 2011, the active member contribution rate increased from 5.5% of annual compensation to 6.5% plus an additional 1% phased-in over 7 years beginning in July 2012. The member contribution rate was 6.78% in State fiscal year 2014. The phase-in of the additional incremental member contribution rate takes place in July of each subsequent State fiscal year. The rate for members who are eligible for the Prosecutors Part of PERS (Chapter 366, P.L. 2001) increased from 8.5% of base salary to 10%. Employers' contribution amounts are based on an actuarially determined rate. The annual employer contributions include funding for basic retirement allowances and noncontributory death benefits.

The Charter School commenced operations on January 1, 2013 and the enrollment process of Charter School employees in the Public Employees' Retirement System began upon hiring of applicable personnel. As a result of the timing of participation in the pension plan, at June 30, 2015 there was no contractual requirement to contribute.

Defined Contribution Retirement Program - State and local government employers contribute 3% of the employees' base salary. Active members contribute 5.5% of base salary.

At June 30, 2015, the Charter School has no employees participating in this program.

Note 9: STATE POST-RETIREMENT MEDICAL BENEFITS

P.L. 1987, c.384 of P.L. 1990, c.6 required Teachers' Pensions and Annuity Fund ("TPAF") and the Public Employees' Retirement System ("PERS"), respectively, to fund post-retirement medical benefits for those State employees who retire after accumulating 25 years of credited service or on a disability retirement. P.L. 2007, c.103 amended the law to eliminate the funding of postemployment medical benefits through the TPAF and PERS. It created separate funds outside of the pension plans for the funding and payment of postemployment medical benefits for retired State employees and retired educational employees. As of June 30, 2014, there were 103,432 retirees receiving postemployment medical benefits, and the State contributed \$1.04 billion on their behalf. The cost of these benefits is funded through contributions by the State in accordance with P.L. 1994, c.62. Funding of post-retirement medical premiums changed from a pre-funding basis to a pay-as-you-go basis beginning in fiscal year 1994.

The State is also responsible for the cost attributable to P.L. 1992 c.126, which provides free health benefits to members of PERS and the Alternate Benefit Program who retire from a board of education or county college with 25 years of service. The State paid \$165.8 million toward Chapter 126 benefits for 18,122 eligible retired members in fiscal year 2014.

Note 10: RISK MANAGEMENT

The Charter School is exposed to various risks of loss related to torts; theft of, damage to, and destruction of assets; errors and omissions; injuries to employees; and natural disasters.

<u>Property and Liability Insurance</u> - The Charter School maintains commercial insurance coverage for property, liability, student accident, and surety bonds. A complete schedule of insurance coverage can be found in the Statistical Section of this Comprehensive Annual Financial Report.

New Jersey Unemployment Compensation Insurance - The Charter School has elected to fund its New Jersey Unemployment Compensation Insurance under the "Benefit Reimbursement Method". Under this plan, the Charter School is required to reimburse the New Jersey Unemployment Trust Fund for benefits paid to its former employees and charged to its account with the State. The Charter School is billed quarterly for amounts due to the State.

The following is a summary of the activity of the Charter School's private-purpose trust fund for the unemployment claims for the current and previous fiscal year:

Fiscal Year Ended June 30,	Charter School Contributions	Employee Contributions		Interest Income	Claims Incurred			
2015 2014	None None	\$	9,262 None	None None	None None	\$	9,262	

Note 11: COMPENSATED ABSENCES

The Charter School accounts for compensated absences (e.g., unused vacation, sick leave) as directed by Governmental Accounting Standards Board Statement No. 16 (GASB 16), Accounting for Compensated Absences. A liability for compensated absences attributable to services already rendered and not contingent on a specific event that is outside the control of the employer and employee is accrued as employees earn the rights to the benefits.

Charter School employees are entitled to seven paid time off (PTO) days during the fiscal school year. A maximum of five PTO days may be carried over into the subsequent year and no more than five days may be accumulated.

Note 11: COMPENSATED ABSENCES (CONT'D)

The liability for vested compensated absences is recorded within those funds as the benefits accrue to employees. At June 30, 2015, the liability for compensated absences reported on the government-wide statement of net position was \$8,511.

Note 12: INTERFUND RECEIVABLES, PAYABLES, AND TRANSFERS

The composition of interfund balances as of June 30, 2015 is as follows:

<u>Fund</u>	Interfunds <u>Receivable</u>			terfunds Payable
General Special Revenue	\$	63,838	\$	63,838
	\$	63,838	\$	63,838

The interfund receivables and payables above predominately resulted from payments made by certain funds on behalf of other funds. During the fiscal year 2016, the Charter School expects to liquidate such interfunds, depending upon the availability of cash flow.

Note 13: CONTINGENCIES

<u>Grantor Agencies</u> - Amounts received or receivable from grantor agencies could be subject to audit and adjustment by grantor agencies. Any disallowed claims, including amounts already collected, may constitute a liability of the applicable funds. The amount, if any, of expenditures which may be disallowed by the grantor cannot be determined at this time, although the Charter School expects such amount, if any, to be immaterial.

Note 14: CONCENTRATIONS

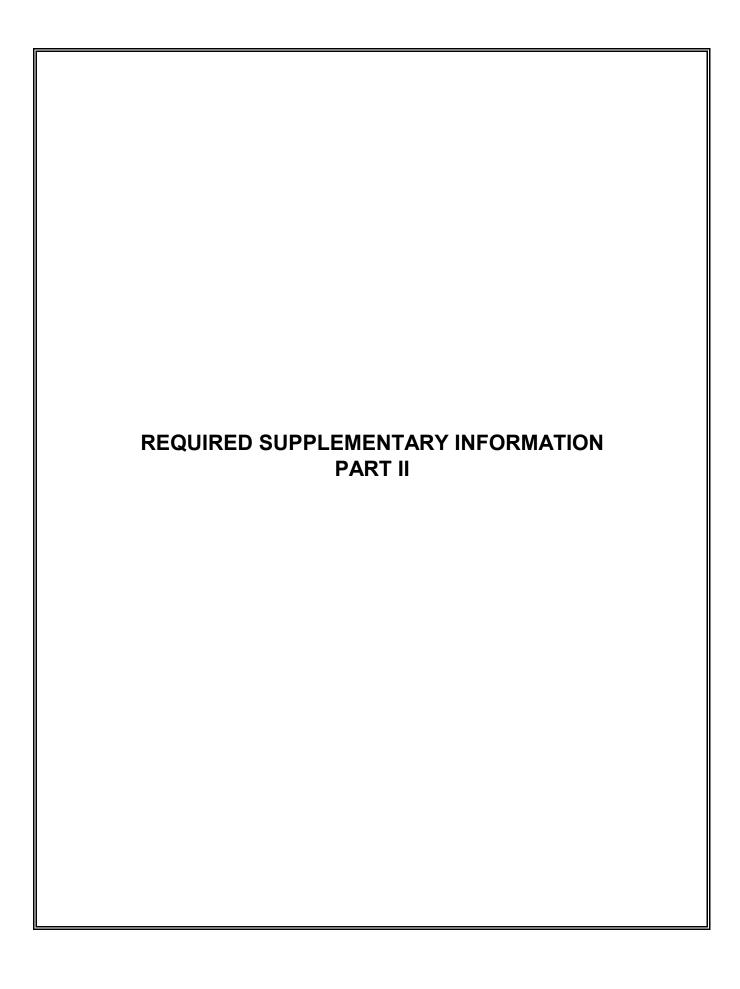
The Charter School depends on financial resources flowing from, or associated with, both the federal government and the State of New Jersey. As a result of this dependency, the Charter School is subject to changes in specific flows of intergovernmental revenues based on modifications to federal and State laws and federal and State appropriations.

For the fiscal year ended June 30, 2015, the Charter School depended on financial resources flowing from CSMI, LLC, the educational management organization engaged to provide certain management services to the Charter School. This funding is in accordance with the agreement between the Charter School and CSMI, LLC. These financial resources were:

Description	 Amount		
Cancelled Management Fees	\$ 1,838,077		

Note 15: FUND BALANCES

At June 30, 2015, the Charter School had no fund balance in any of its major governmental funds.



BUDGETARY COMPARISON SCHEDULES

CAMDEN COMMUNITY CHARTER SCHOOL, INC.

General Fund
Required Supplementary Information
Budgetary Comparison Schedule
For the Fiscal Year Ended June 30, 2015

	 Original Budget				Final Budget		Actual		/ariance ve (Negative) al to Actual
REVENUES:									
Local Levy:									
Equalizaton Aid - Local Share Equalization Aid - State Share	\$ 143,947 4,351,581	\$	(143,947) 927,669	\$	5,279,250	\$	221,030 4,927,370	\$	221,030 (351,880)
Total - Local Levy	 4,495,528		783,722		5,279,250		5,148,400		(130,850)
Categorical and Other State Aid: Special Education Aid Security Aid TPAF Social Security (Reimbursed)	 243,534 172,648		(97,452) (893)		146,082 171,755		128,110 165,083 111,648		(17,972) (6,672) 111,648
Total - Categorical and Other State Aid	 416,182		(98,345)		317,837		404,841		87,004
Revenue from Other Sources: Revenue from Educational Management Organization	 467,518		(467,518)						
Total - Revenue from Other Sources	 467,518		(467,518)					-	
Total Revenues	5,379,228		217,859		5,597,087		5,553,241		(43,846)

(Continued)

CAMDEN COMMUNITY CHARTER SCHOOL, INC.

General Fund
Required Supplementary Information
Budgetary Comparison Schedule
For the Fiscal Year Ended June 30, 2015

	Priginal Budget	Budget Modifications		Final Budget		Final Budget				Actual		Positiv	ariance e (Negative) I to Actual
EXPENDITURES:			•										
Instruction:													
Salaries of Teachers	\$ 968,100	\$	630,732	\$	1,598,832	\$	1,562,829	\$	36,003				
Other Salaries for Instruction	213,500		(208, 336)		5,164		5,164						
Purchases Professional Technical Services	33,000		401,082		434,082		434,082						
General Supplies	29,800		101,274		131,074		131,074						
Textbooks	224,667		(30,292)		194,375		194,375						
Miscellaneous	 30,000		(22,431)		7,569		7,569.00						
Total Instructional Expenses	 1,499,067		872,029		2,371,096		2,335,093		36,003				
Administration:													
Salaries-Administration	167,520		43,949		211,469		211,469						
Salaries of Secretarial and Clerical Assistants	82,000		(16,740)		65,260		65,260						
Total Benefits Costs	231,243		(43,475)		187,768		187,768						
Purchased Professional and Technical Services			158,914		158,914		158,914						
Other Purchased Services	1,828,216		(1,385,020)		443,196		323,348		119,848				
Communications/Telephone	12,000		2,229		14,229		14,229						
Supplies and Materials	 3,000		48,919		51,919		51,919						
Total Administrative Expenses	 2,323,979		(1,191,224)		1,132,755		1,012,907		119,848				
Support Services:													
Salaries			160,428		160,428		160,428						
Purchased Professional and Technical Services	86,400		160,179		246,579		246,430		149				
Other Purchased Services	261,600		37,953		299,553		299,553						
Rental of Land and Buildings	1,050,982		27,447		1,078,429		1,078,429						
Insurance for Property, Liability and Fidelity	67,200		21,589		88,789		88,789						
Supplies and Materials			65,000		65,000		65,000						
Non-mandated Transport To and from school			15,149		15,149		15,149						
Energy Costs (Heat and Electricity)	60,000		8,514		68,514		68,514						
Miscellaneous Expense	 30,000		40,788		70,788		70,788						
Total Support Services Expenses	 1,556,182		537,047		2,093,229		2,093,080		149				
	 								(Continued				

CAMDEN COMMUNITY CHARTER SCHOOL, INC.

General Fund
Required Supplementary Information
Budgetary Comparison Schedule
For the Fiscal Year Ended June 30, 2015

EXPENDITURES (CONT'D): TPAF Social Security (Reimbursed)	Original Budget	<u>M</u>	Budget odifications	 Final Budget	\$ Actual 111,648	Positi	/ariance ve (Negative) al to Actual (111,648)
Total Expenditures	\$ 5,379,228	\$	217,852	\$ 5,597,080	5,552,728		44,352
Excess (Deficiency) of Revenues Over (Under) Expenditures			7	7	513		506
Other Financing Sources (Uses): Correction to Prior Fiscal Year Expenditures Charged to Title IIA	 				 (513)		(513)
Total Other Financing Sources (Uses)				 	 (513)		(513)
Excess (Deficiency) of Revenues and Other Financing Sources Over (Under) Expenditures and Other Financing Uses			7	7			1,019
Fund Balances, July 1					 		
Fund Balances, June 30	\$ _	\$	7	\$ 7	\$ _	\$	1,019

CAMDEN COMMUNITY CHARTER SCHOOL, INC.

Special Revenue Fund Required Supplementary Information Budgetary Comparison Schedule For the Fiscal Year Ended June 30, 2015

REVENUES:	Original Budget	Budget Transfers	Final Budget	Actual	Variance Positive (Negative) Final to Actual
REVENUES.					
Federal Sources:					
Title I	\$ 252,257		\$ 252,257	\$ 152,105	\$ (100,152)
Title IIA	1,201	\$ 513	1,714	1,632	(82)
I.D.E.A. Basic	36,502		36,502	36,502	
Public Charter Schools	100,000	3,384	103,384	103,333	(51)
Total - Federal Sources	389,960	3,897	393,857	293,572	(100,285)
Total Revenues	389,960	3,897	393,857	293,572	(100,285)
EXPENDITURES:					
Instruction:					
Salaries of Teachers	196,000	(60,000)	136,000	122,658	13,342
Purchased Professional and Technical Services		3,384	3,384	548	2,836
Other Purchased Services	1,201.00	513	1,714	1,632	82
Instructional Supplies	74,257	15,902	90,159	79,113	11,046
Total Instruction	271,458	(40,201)	231,257	203,951	27,306
Support Services:					
Salaries of Other Professional Staff		60,000	60,000		60,000
Personal Services - Employee Benefits	41,600		41,600	28,621	12,979
Purchased Professional and Technical Services	38,902	(2,400)	36,502	36,502	
Total Support Services	80,502	57,600	138,102	65,123	72,979
Facilities Acquisition and Construction Services:					
Instructional Equipment	38,000	(13,502)	24,498	24,498	
Total Facilities Acquisition and Construction Services	38,000	(13,502)	24,498	24,498	
Total Expenditures	389,960	3,897	393,857	293,572	100,285
Excess (Deficiency) of Revenues Over (Under) Expenditures					

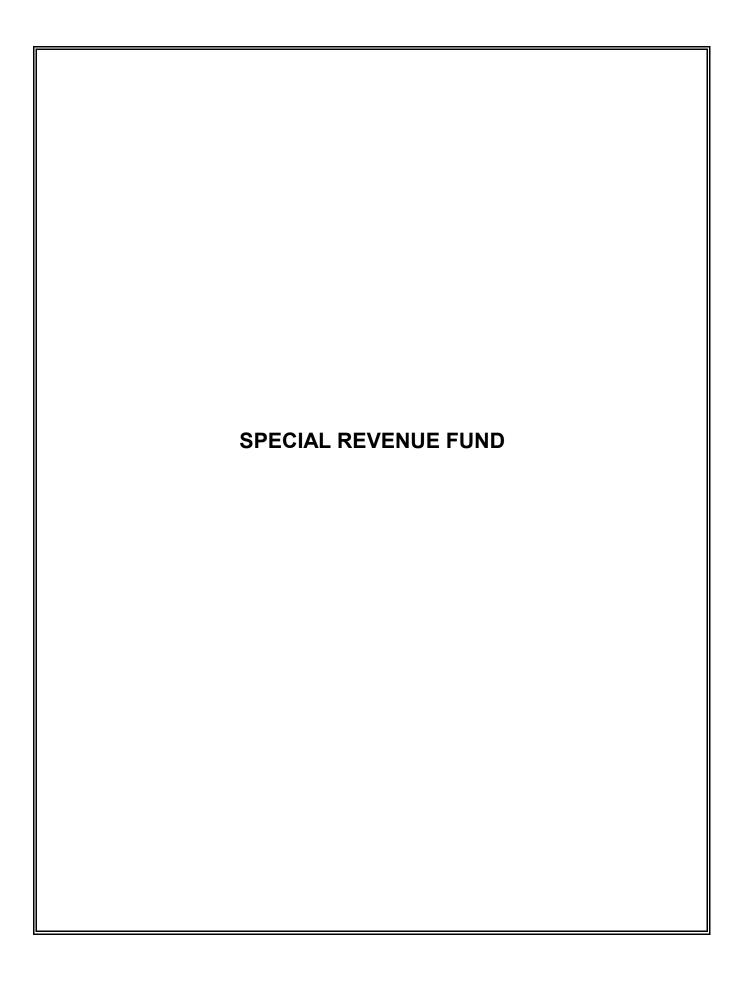
CAMDEN COMMUNITY CHARTER SCHOOL, INC.

Required Supplementary Information Budgetary Comparison Schedule Note to RSI For the Fiscal Year Ended June 30, 2015

Note A - Explanation of Differences between Budgetary Inflows and Outflows and GAAP Revenues and Expenditures.

Sources / Inflows of Resources:	 General Fund	Special Revenue Fund		
Actual amounts (budgetary basis) "revenues" from the budgetary comparison schedules	\$ 5,553,241	\$	293,572	
Total revenues as reported on the statement of revenues, expenditures, and changes in fund balances - governmental funds	\$ 5,553,241	\$	293,572	
Uses / Outflows of Resources:				
Actual amounts (budgetary basis) "total expenditures" from the budgetary comparison schedule	\$ 5,552,728	\$	293,572	
Total expenditures as reported on the statement of revenues, expenditures, and changes in fund balances - governmental funds (B-2)	\$ 5,552,728	\$	293,572	

OTHER SUPPLEMENTARY INFORMATION	




29750 Exhibit E-1

CAMDEN COMMUNITY CHARTER SCHOOL, INC.

Special Revenue Fund
Combining Schedule of Revenues and Expenditures - Budgetary Basis
For the Fiscal Year Ended June 30, 2015

	NC	CLB Title II A	I.D.E.A. Basic	Public Charter School Implementation Grant	Total
REVENUES:					
Federal Sources	\$ 152,105	\$ 1,632	\$ 36,502	\$ 103,333	\$ 293,572
Total Revenues	152,105	1,632	36,502	103,333	293,572
EXPENDITURES:					
Instruction: Salaries of Teachers Purchased Professional and Technical Services Other Purchased Services Instructional Supplies Total Instruction	122,658 548 278 123,484	1,632		78,835 78,835	122,658 548 1,632 79,113
Support Services: Personal Services - Employee Benefits Purchased Professional and Technical Services	28,621		36,502		28,621 36,502
Total Support Services	28,621		36,502		65,123
Facilities Acquisition and Equipment Services: Instructional Equipment				24,498	24,498
				24,498	24,498
Total Expenditures	152,105	1,632	36,502	103,333	293,572
Excess (Deficiency) of Revenues Over (Under) Expenditures					



29750 Exhibit H-1

CAMDEN COMMUNITY CHARTER SCHOOL, INC.

Fiduciary Funds
Statement of Fiduciary Net Position
June 30, 2015

	Trust Fund		Agency Fund			
	Unemployment Compensation Trust					
ASSETS:		Fund Payroll		Payroll	<u>Total</u>	
Cash and Cash Equivalents Intergovernmental Accounts Receivable - State	\$	9,262	\$	68,723 710	\$	77,985 710
Total Assets	\$	9,262	\$	69,433	\$	78,695
LIABILITIES:						
Payroll Deductions and Withholdings			\$	69,433	\$	69,433
Total Liabilities			\$	69,433		69,433
NET POSITION:						
Held in Trust for Unemployment Claims and Other Purposes	\$	9,262			\$	9,262

29750 Exhibit H-2

CAMDEN COMMUNITY CHARTER SCHOOL, INC.

Fiduciary Funds
Statement of Changes in Fiduciary Net Position
For the Fiscal Year Ended June 30, 2015

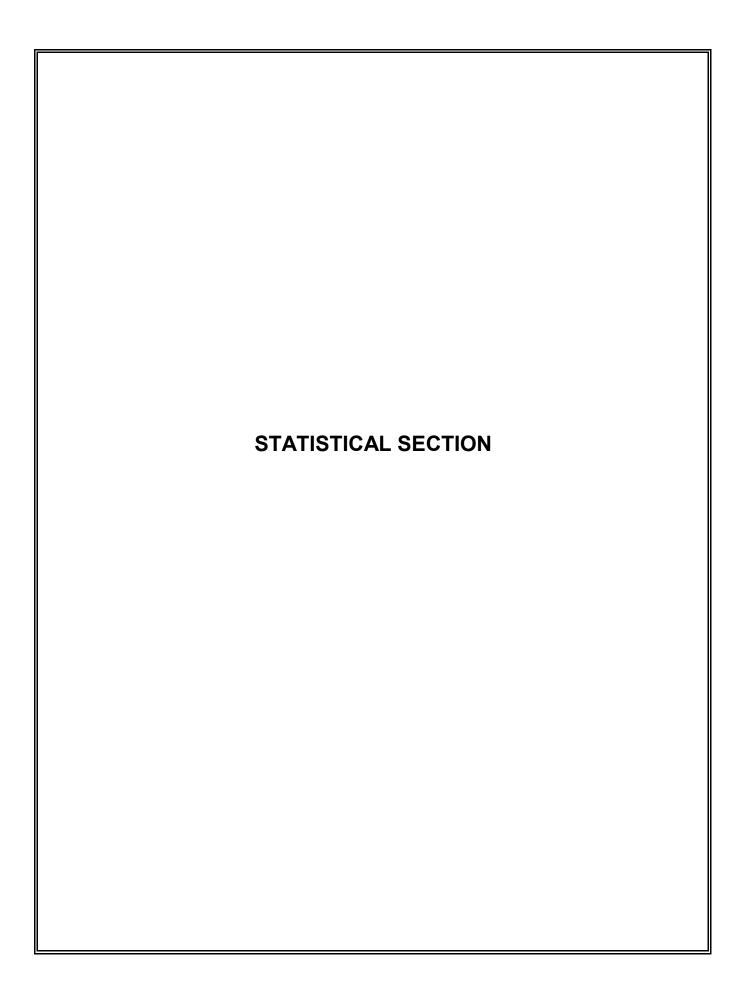
	Unemployment Compensation Trust Fund
ADDITIONS:	
Contributions: Employee Salary Deductions	\$ 9,262
Total Additions	9,262
Change in Net Position	9,262
Net Position, July 1	
Net Position, June 30	\$ 9,262

29750 Exhibit H-4

CAMDEN COMMUNITY CHARTER SCHOOL, INC.

Fiduciary Funds
Payroll Agency Fund Schedule of Receipts and Disbursements
For the Fiscal Year Ended June 30, 2015

	Balance June 30, 2014 Additions		Deletions		Balance e 30, 2015	
ASSETS:						
Cash and Cash Equivalents Intergovernmental Accounts Receivable - State Due from Employees	\$	30,484 15,560 1,785	\$ 2,116,310 710	\$	2,078,071 15,560 1,785	\$ 68,723 710
Total Assets	\$	47,829	\$ 2,117,020	\$	2,095,416	\$ 69,433
LIABILITIES:						
Payroll Deductions and Withholdings Net Payroll Interfund Accounts Payable:	\$	20,547	\$ 806,974 1,310,046	\$	758,088 1,310,046	\$ 69,433
Due to General Fund		27,282	 		27,282	
Total Liabilities	\$	47,829	\$ 2,117,020	\$	2,095,416	\$ 69,433



FINANCIAL TRENDS INFORMATION
THANGIAL TRENDO INTORNIATION
Financial trends information is intended to assist the user in understanding and assessing how the Charter School's financial position has changed over time. Please refer to the following exhibits for a historical view of the Charter School's financial performance.

CAMDEN COMMUNITY CHARTER SCHOOL, INC.

Net Position by Component Last Two Fiscal Years (accrual basis of accounting) Unaudited

	Fiscal Year Ended 2015			ne 30, 2014 (1)
Governmental Activities Net Investment in Capital Assets Unrestricted	\$	93,655 7,966	\$	80,071 18,511
Total Governmental Activities Net Position	<u>\$</u>	101,621	\$	98,582
Government-wide Net Investment in Capital Assets Unrestricted	\$	93,655 7,966	\$	80,071 18,511
Total Government-wide Net Position	\$	101,621	\$	98,582

⁽¹⁾ For 2014, the operating period is January 1, 2013 - June 30, 2014.

CAMDEN COMMUNITY CHARTER SCHOOL, INC.

Changes in Net Position
Last Two Fiscal Years (accrual basis of accounting)
Unaudited

	Fiscal Year Ended June 30,			
	 2015	2014 (1)		
Expenses				
Governmental Activities				
Instruction	\$ 2,555,943	\$	1,013,659	
Administration	1,123,509		616,052	
Support Services	 2,164,322		1,472,255	
Total Governmental Activities Expenses	 5,843,774		3,101,966	
Total Government-wide Expenses	\$ 5,843,774	\$	3,101,966	
Program Revenues				
Governmental Activities:				
Operating Grants and Contributions	\$ 380,722	\$	287,911	
Capital Grants and Contributions	 24,498			
Total Governmental Activities Program Revenues	 405,220		287,911	
Total Government-wide Program Revenues	\$ 405,220	\$	287,911	
General Revenues and Other Changes in Net Assets				
Governmental Activities:				
Local Levy Equalization Aid	\$ 5,148,400	\$	1,993,484	
Categorical Aid and Other State Aid - Not Restricted	293,193		121,009	
Miscellaneous Income	 		798,144	
Total Governmental Activities	 5,441,593		2,912,637	
Total Government-wide	\$ 5,441,593	\$	2,912,637	
Net (Expense)/Revenue				
Governmental Activities	\$ 3,039	\$	98,582	

⁽¹⁾ For 2014, the operating period is January 1, 2013 - June 30, 2014.

CAMDEN COMMUNITY CHARTER SCHOOL, INC.

Fund Balances - Governmental Funds Last Two Fiscal Years (accrual basis of accounting) Unaudited

	Fiscal Year E	nded June 30,
	2015	2014 (1)
General Fund		
Committed	None	None
Assigned	None	None
Unassigned	None	None
All Other Governmental Funds	None	None

⁽¹⁾ For 2014, the operating period is January 1, 2013 - June 30, 2014.

CAMDEN COMMUNITY CHARTER SCHOOL, INC.

Changes in Fund Balances, Governmental Funds Last Two Fiscal Years (accrual basis of accounting) Unaudited

	Fiscal Year Ended June 30,			ıne 30,
		2015		2014 (1)
Revenues				
Local Levy Equalizaton Aid - State and Local Share	\$	5,148,400	\$	1,993,484
Categorical Aid	·	293,193	•	121,009
Revenue From Other Sources		,		798,144
State Sources		111,648		35,377
Federal Sources		293,572		252,534
Total Revenue		5,846,813		3,200,548
Expenditures				
Instruction		2,539,044		1,092,933
Administration		1,012,907		603,626
Support Services		2,158,203		1,471,344
TPAF On Behalf and Social Security Reimbursed		111,648		32,645
Capital Outlay		24,498		
Total Expenditures		5,846,300		3,200,548
Excess (Deficiency) of Revenues				
Over (Under) Expenditures		513		
Other Financing Sources (Uses)				
Correction to Prior Fiscal Year Expenditures Charged to Title IIA		(513)		
Total Other Financing Sources (Uses)		(513)		
Net Change in Fund Balances	\$	_	\$	_
Debt Service as a Percentage of				
Noncapital Expenditures		N/A		N/A

⁽¹⁾ For 2014, the operating period is January 1, 2013 - June 30, 2014.

CAMDEN COMMUNITY CHARTER SCHOOL, INC.

General Fund - Other Local Revenue by Source Last Two Fiscal Years (accrual basis of accounting) Unaudited

		Fiscal Year	Ended Jur	ne 30,	
	2015			2014 (1)	
Revenues from Educational Management Organization			\$	798,144	
	\$	-	_\$	798,144	

Source: Charter School Records

(1) For 2014, the operating period is January 1, 2013 - June 30, 2014.

Debt Capacity Information	
Debt capacity information is intended to assist users in understanding and assessing the Charter School's debt burden and it's ability to issue additional debt. Please refer to the following exhibits for a historical view of the Charter School's outstanding debt and its debt capacity.	

CAMDEN COMMUNITY CHARTER SCHOOL, INC.

Ratios of Outstanding Debt by Type Last Two Fiscal Years Unaudited

		Governme	ntal Activities		Business-Type <u>Activities</u>			
Fiscal Year Ended June 30,	General Obligation Bonds	Mortages Payable	Capital Leases	Loan Payable	Capital Leases	Total Charter School	Percentage of Personal Income	Per Capita
2015 2014 (1)	N/A N/A	N/A N/A	N/A N/A	N/A N/A	N/A N/A	N/A N/A	N/A N/A	N/A N/A

Note: The Charter School does not have outstanding debt.

⁽¹⁾ For 2014, the operating period is January 1, 2013 - June 30, 2014.

Demographic and Economic Information
Demographic and economic information is intended (1) to assist users in understanding the socioeconomic environment within which the Charter School operates and (2) to provide information that facilitates comparisons of financial statement information over time and among Charter Schools. Please refer to the following exhibits for a historical view of the demographic and economic statistics and factors prevalent in the location in which the Charter School operates.

CAMDEN COMMUNITY CHARTER SCHOOL, INC.

Demographic and Economic Statistics (1)
Last Ten Fiscal Years
Unaudited

<u>Year</u>	City of Camden Population (2)	 Personal Income (3)	Pe Pe	camden County er Capita ersonal come (4)	Unemployment Rate (5)
2015	unavailable	unavailable	una	available	unavailable
2014	77,332	unavailable	una	available	12.70%
2013	76,783	\$ 3,497,004,952	\$	45,544	16.00%
2012	77,271	3,482,063,073		45,063	18.50%
2011	77,423	3,424,341,867		44,229	19.60%
2010	78,790	3,327,301,700		42,230	18.60%
2009	79,519	3,342,660,684		42,036	17.80%
2008	79,263	3,333,484,728		42,056	11.80%
2007	79,201	3,231,242,398		40,798	11.80%
2006	79,611	3,134,603,514		39,374	10.70%

Source:

- (1) Data provided for Camden County, New Jersey.
- (2) Population information for the City of Camden provided by the NJ Dept of Labor and Workforce Development.
- (3) Personal income has been estimated based upon the municipal population and per capita personal income presented.
- (4) Per Capita personal income is based upon the US Bureau of Economic Analysis CA04 data table.
- (5) Unemployment data provided by the NJ Dept of Labor and Workforce Development.

CAMDEN COMMUNITY CHARTER SCHOOL, INC.

Principal Employers
Current Year and Nine Years Ago
Unaudited

	2015		2006 (2)			
Employer (1)	Employees	Rank	Percentage of Total Labor Force(2)	Employees	Rank	Percentage of Total Labor Force
Cooper Health Care/ Cooper Health System	12,128	1				
Our Lady of Lourdes Healthcare Services, Inc	2,217	2				
The New Jersey Transit Corporation	1,734	3				
Diocese of Camden New Jersey Inc.	1,260	4				
Campbell Soup Company	1,200	5				
L-3 Communications Ilex Systems, Inc.	800	6				
Delaware River Port Authority	623	7				
Will-Son Corp	200	8				
Consolidated Rail Corporation	185	9				
Catelli Bros., Inc.	180	10				
	20,527					

⁽¹⁾ Source: D&B Regional Business Directory (2014)

⁽²⁾ Data was not available from sources contacted.

Operating Information	
Operating information is intended to provide contextual information about the Charter School's operations and resources to assist readers in using financial statement information to understand and assess the Charter School's economic condition. Please refer to the following exhibits for a historical view of the factors and statistics pertinent to the Charter School's operations.	

CAMDEN COMMUNITY CHARTER SCHOOL, INC.

Full-time Equivalent Charter School Employees by Function/Program
Last Two Fiscal Years
Unaudited

Function/Program	<u>2015</u>	<u>2014 (1)</u>
Instruction Administration Support Services	30.29 7.15 1.57	10.40 8.95 0.00
Total	39.01	19.35

Source: Charter School Personnel Records

⁽¹⁾ For 2014, the operating period is January 1, 2013 - June 30, 2014.

CAMDEN COMMUNITY CHARTER SCHOOL, INC.

Operating Statistics Last Two Fiscal Years Unaudited

Fiscal Year	Enrollment	Operating enditures (1)	Cost Per Pupil	Percentage <u>Change</u>	Teaching Staff (2)	Pupil/Teach Elementary (K-5)	er Ratio Middle (6-8)	Average Daily Enrollment (ADE) (3)	Average Daily Attendance (ADA) (3)	% Change in Average Daily Enrollment	Student Attendance Percentage
2015	400	\$ 5,821,802	\$ 14,555	-32%	30.29	18:1	13:1	393.3	365.5	163%	92.94%
2014 (4)	150	3,200,548	21,337	N/A	10.40	14:1	N/A	149.3	137.9	N/A	92.36%

Sources: Charter School Records

Note: Enrollment based on annual October enrollment count.

- (1) Operating expenditures equal total expenditures less debt service and capital outlay; Schedule J-4
- (2) Teaching staff includes only full-time equivalents of certificated staff.
- (3) Average daily enrollment and average daily attendance are obtained from the School Register Summary (SRS).
- (4) For 2014, the operating period is January 1, 2013 June 30, 2014.

CAMDEN COMMUNITY CHARTER SCHOOL, INC.

School Building Information Last Two Fiscal Years Unaudited

Not Applicable. The Charter School does not own any facilities.

CAMDEN COMMUNITY CHARTER SCHOOL, INC.

Insurance Schedule June 30, 2015 Unaudited

Policy Level Information		<u>Coverage</u>	<u>Deductible</u>	
1 Oncy Level Information				
General Liability				
Occurrence	Φ.	2 000 000		
General Aggregate	\$	3,000,000		
Products/Completed Oper. Aggr. Personal & Advertising Injury		3,000,000 1,000,000		
Each Occurance		1,000,000		
Employee Benefits (each claim)		1,000,000	\$	1,000
Employee Benefits (agg limit)		3,000,000	Ψ	1,000
Abuse/Molestration (each occurrence)		1,000,000		,
Abuse/Molestration (agg limit)		3,000,000		
Hired/Non-owned Auto Liability		1,000,000		
Electronic Data Processing				
Equipment/ Owned		250,000		1,000
Equipment/ In Transit		62,500		1,000
Media/Data		62,500		1,000
Media/Data in Transit		62,500		1,000
Extra Expense		62,500		1,000
Business Interruption		62,500		1,000
Crime and Fidelity Coverage				
Employee Theft		100,000		500
Professional Liability				
Each Act, Errors & Omissions		1,000,000		
Agregate Limit		2,000,000		
Directors & Officers/ Employment Practices Liability				
Each Claim		5,000,000		10,000
Aggregate Limit		5,000,000		
Workers Compensation		4 000 000		
Bodily Injury by Accident/ Each Accident		1,000,000		
Bodily Injury by Disease/ Policy Limit		1,000,000 1,000,000		
Bodily Injury by Disease/ Each Employee		1,000,000		
Commercial Umbrella		10 000 000		
Each Occurrence General Aggregate		10,000,000 10,000,000		
Products/Completed Ops Agg		10,000,000		
i Toudota/Completed Opa Agg		10,000,000		

(Continued)

CAMDEN COMMUNITY CHARTER SCHOOL, INC.

Insurance Schedule June 30, 2015 Unaudited

Underlying Limits	<u>(</u>	<u>Coverage</u>	<u>Deductible</u>		
General Liability General Aggregate Products/Completed Oper. Aggr. Personal & Advertising Injury Each Occurance Employee Benefits (each claim) Employee Benefits (agg limit) Abuse/Molestration (each occurrence) Abuse/Molestration (agg limit) Hired/Non-owned Auto Liability	\$	3,000,000 3,000,000 1,000,000 1,000,000 3,000,000 1,000,000 3,000,000 1,000,000	\$	1,000 1,000	
Professional Liability Each Act, Errors & Omissions Agregate Limit		1,000,000 2,000,000			
Workers Compensation Bodily Injury by Accident/ Each Accident Bodily Injury by Disease/ Policy Limit Bodily Injury by Disease/ Each Employee		1,000,000 1,000,000 1,000,000			

Char	ter School Perform	ance Framework -
	Financial Ind	
Performance Frant students with a hill Indicators set the informing both NJ sustainability. By cycle, NJDOE officevery public chart	mework to ensure that each and or gh-quality public education. The fiscal standards by which all NJ p DOE and individual school official utilizing the Performance Frame cials will expand the rigorous sta	E) developed the comprehensive every NJ charter school is serving Performance Framework – Financial public charter schools will be evaluate als about school performance and ework throughout the charter school's landards and metrics by which each an efer to the following exhibit for the ial Indicators.

CAMDEN COMMUNITY CHARTER SCHOOL, INC.

Charter School Performance Framework Financial Indicators - Fiscal Ratios Unaudited

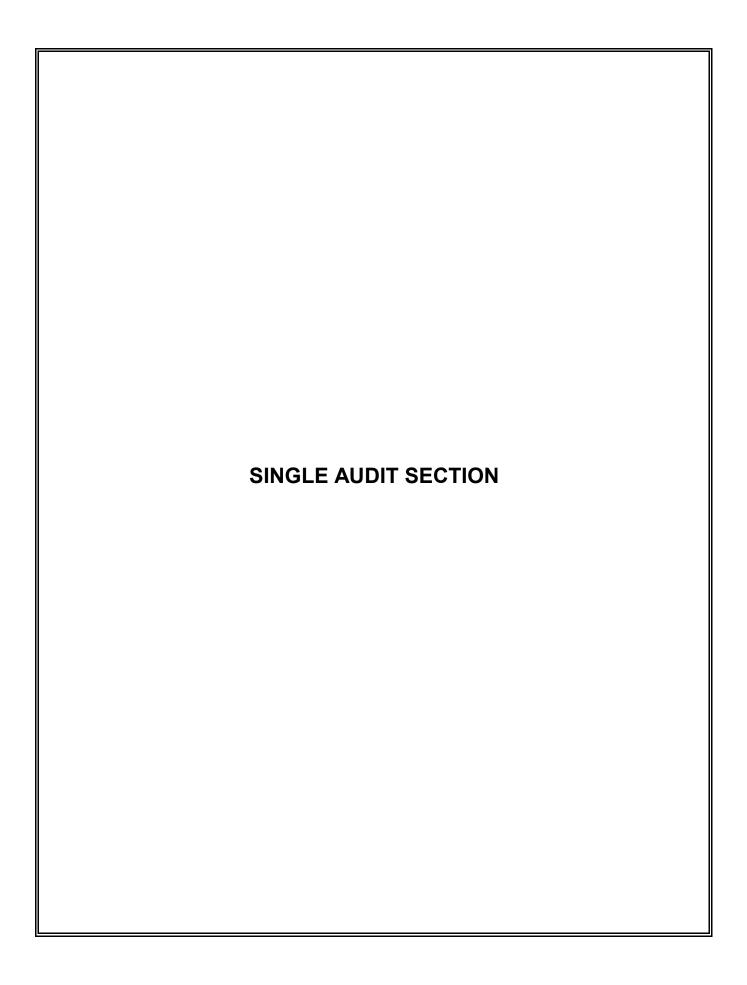
		2013 (1)	2014 (1)	2015		
		Audit	Audit	Audit	Source	-
	Cash	NA	56,680 \$	543,746	Audit: Exhibit A-1	
	Current Assets	NA	404,968	698,227	Audit: Exhibit A-1	
	Total Assets	NA	485,039	791,882	Audit: Exhibit A-1	
	Current Liabilities	NA	384,749	681,750	Audit: Exhibit A-1	
	Total Liabilities	NA	386,457	690,261	Audit: Exhibit A-1	
	Net Position	NA	98,582	101,621	Audit: Exhibit A-1	
	Total Revenue	NA	2,912,637	5,441,593	Audit: Exhibit A-2	
	Total Expenses	NA	2,814,055	5,438,554	Audit: Exhibit A-2	
	Change in Net Position	NA	98,582	3,039	Audit: Exhibit A-2	
	Depreciation Expense	NA	2,168	13,714	Financial Statements/Audit Workpapers	
	Interest Expense	NA			Financial Statements/Audit Workpapers	
	Principal Payments	NA			Financial Statements/Audit Workpapers	
	Interest Payments	NA			Financial Statements/Audit Workpapers	
	Final Average Daily Enrollment	NA	149.30	393.30	DOE Enrollment Reports	
	March 30th Budgeted Enrollment	NA	150	400	Charter School Budget	
		R A ⁻	TIOS ANALYSIS			
Near T	Ferm Indicators	2013 (1)	2014 (1)	2015	3 YR CUM (2)	Source:
1a.	Current Ratio	NA	1.05	1.02	1.04	Current Assets/Current Liabilities
1b.	Unrestricted Days Cash	NA	7.35	36.49	21.92	Cash/(Total Expenses/365)
1c.	Enrollment Variance	NA	99.5%	98.3%	99%	Average Daily Enrollment/Budgeted Enrollment
1d.*	Default	N/A	N/A	N/A	N/A	Audit
Sustaiı	nability Indicators					
2a.	Total Margin	NA	3.38%	0.06%	1.72%	Change in Net Position/Total Revenue
2b.	Debt to Asset	NA	0.80	0.87	0.83	Total Liabilities/Total Assets
2c. **	Cash Flow	NA	56,680	487,066	271,873	Net change in cash flow from prior years (Change in Net Position+Depreciation+Interest
2d.	Debt Service Coverage Ratio	N/A	N/A	N/A	N/A	Expense)/(Principal & Interest Payments)

Is school in default of loan covenant(s) and/or is deliquent with debt service payments? Yes or No

^{2015 =2015} Cash - 2014 Cash; 2014 =2014 Cash-2013 Cash; 2013 =2013 Cash-2012 Cash

⁽¹⁾ For 2014, the operating period is January 1, 2013 - June 30, 2014. The Charter School did not exist for 2013.

⁽²⁾ Calculated for the Charter School's two years. The Charter School did not exist for three years.





REPORT ON COMPLIANCE FOR EACH MAJOR PROGRAM AND REPORT ON INTERNAL CONTROL OVER COMPLIANCE REQUIRED BY OMB CIRCULAR A-133 AND STATE OF NEW JERSEY CIRCULAR 15-08-OMB

INDEPENDENT AUDITOR'S REPORT

The Honorable President and Members of the Board of Trustees Camden Community Charter School, Inc. Camden, New Jersey 08102

Report on Compliance for Each Major Federal and State Program

We have audited the Camden Community Charter School, Inc.'s, County of Camden, State of New Jersey, compliance with the types of compliance requirements described in the *OMB Circular A-133 Compliance Supplement* and the *New Jersey State Grant Compliance Supplement* that could have a direct and material effect on each of the Charter School's major state programs for the fiscal year ended June 30, 2015. The Charter School's major state programs are identified in the *Summary of Auditor's Results* section of the accompanying *Schedule of Findings and Questioned Costs*.

Management's Responsibility

Management is responsible for compliance with the requirements of laws, regulations, contracts, and grants applicable to its state programs.

Auditor's Responsibility

Our responsibility is to express an opinion on compliance for each of the Charter School's major state programs based on our audit of the types of compliance requirements referred to above. We conducted our audit of compliance in accordance with auditing standards generally accepted in the United States of America; the standards applicable to financial audits contained in *Government Auditing Standards*, issued by the Comptroller General of the United States; audit requirements as prescribed by the Division of Administration and Finance, Department of Education, State of New Jersey; OMB Circular A-133, *Audits of States, Local Governments, and Non-Profit Organizations*; and State of New Jersey Circular 15-08-OMB, *Single Audit Policy for Recipients of Federal Grants, State Grants and State Aid.* Those standards, OMB Circular A-133, and State of New Jersey Circular 15-08-OMB, require that we plan and perform the audit to obtain reasonable assurance about whether noncompliance with the types of compliance requirements referred to above that could have a direct and material effect on a major state program occurred. An audit includes examining, on a test basis, evidence about the Camden Community Charter School, Inc.'s, compliance with those requirements and performing such other procedures as we considered necessary in the circumstances.

We believe that our audit provides a reasonable basis for our opinion on compliance for each major state program. However, our audit does not provide a legal determination of the Charter School's compliance.

Opinion on Each Major State Program

In our opinion, the Camden Community Charter School, Inc. complied, in all material respects, with the types of compliance requirements referred to above that could have a direct and material effect on each of its major state programs for the fiscal year ended June 30, 2015.

Report on Internal Control Over Compliance

Management of the Camden Community Charter School Inc., County of Camden, State of New Jersey, is responsible for establishing and maintaining effective internal control over compliance with the types of compliance requirements referred to above. In planning and performing our audit of compliance, we considered the Charter School's internal control over compliance with the types of requirements that could have a direct and material effect on each major state program to determine the auditing procedures that are appropriate in the circumstances for the purpose of expressing an opinion on compliance for each major state program and to test and report on internal control over compliance in accordance with OMB Circular A-133 and State of New Jersey Circular 15-08-OMB, but not for the purpose of expressing an opinion on the effectiveness of internal control over compliance. Accordingly, we do not express an opinion on the effectiveness of the Charter School's internal control over compliance.

A deficiency in internal control over compliance exists when the design or operation of a control over compliance does not allow management or employees, in the normal course of performing their assigned functions, to prevent, or detect and correct, noncompliance with a type of compliance requirement of a state program on a timely basis. A material weakness in internal control over compliance is a deficiency, or combination of deficiencies, in internal control over compliance, such that there is a reasonable possibility that material noncompliance with a type of compliance requirement of a state program will not be prevented, or detected and corrected, on a timely basis. A significant deficiency in internal control over compliance is a deficiency, or a combination of deficiencies, in internal control over compliance with a type of compliance requirement of a state program that is less severe than a material weakness in internal control over compliance, yet important enough to merit attention by those charged with governance.

Our consideration of internal control over compliance was for the limited purpose described in the first paragraph of this section and was not designed to identify all deficiencies in internal control over compliance that might be material weaknesses or significant deficiencies. We did not identify any deficiencies in internal control over compliance that we consider to be material weaknesses. However, material weaknesses may exist that have not been identified.

The purpose of this report on internal control over compliance is solely to describe the scope of our testing of internal control over compliance and the results of that testing based on the requirements of OMB Circular A-133 and State of New Jersey Circular 15-08-OMB. Accordingly, this report is not suitable for any other purpose.

Respectfully submitted,

BOWMAN & COMPANY LLP Certified Public Accountants

& Consultants

Scott P. Barron

Certified Public Accountant

Public School Accountant No. CS 02459

Sowman; Company LLP

Voorhees, New Jersey December 16, 2015

CAMDEN COMMUNITY CHARTER SCHOOL, INC. Schedule of Expenditures of Federal Awards, Schedule A For the Fiscal Year Ended June 30, 2015

Federal Grantor/ Pass-through Grantor / Program Title	Federal CFDA <u>Number</u>	Grant or State Project <u>Number</u>	Program o Award <u>Amount</u>		ant <u>Period</u> <u>To</u>	Balance July 1, 2014	
Special Revenue Fund:							
U.S. Department of Education Passed-through State Department of Education: No Child Left Behind (NCLB):							
Title I (P.L. 103-382) Title I (P.L. 103-382)	84.010 84.010	NCLB606314 NCLB606315	\$ 56,1 252,2		6/30/2014 6/30/2015		
Total Title I, Part A							
Title II, Part A, Improving Teacher Quality Title II, Part A, Improving Teacher Quality	84.367 84.367	NCLB606315 NCLB606315	1,0 1,7		6/30/2014 6/30/2015		
Total Title II, Part A							
Total No Child Left Behind (NCLB)							
I.D.E.A. Part B Basic	84.173	IDEA606315	36,5	02 7/1/2014	6/30/2015		
Total I.D.E.A. Part B Cluster							
Public Charter School Program Planning Grant Public Charter School Program Implementation Grant	84.282 84.282	14-CA78-B07 15-CA83-B07	175,0 100,0		10/31/2014 10/31/2015		
Total Public Charter School Program							
Total U.S. Department of Education							
Total Special Revenue Fund							
Total Federal Financial Assistance						\$ -	

⁽A) See Note 5 to the Schedules of Expenditures of Federal and State Financial Assistance (if applicable)

The accompanying Notes to Financial Statements and Notes to the Schedules of Expenditures of Federal Awards and State Financial Assistance are an integral part of this schedule.

These funds were not audited in accordance with U.S. OMB Circular A-133 since the total of all grant award expenditures were less than \$500,000.

Carryover / (Walkover) <u>Amount</u>	Cash <u>Received</u>	Budgetary <u>Expenditures</u>	Adjustments (A)	Repayment of Prior Years' <u>Balances</u>	(Accounts <u>Receivable)</u>	Balance June 30, 2015 Unearned Revenue	Due to Grantor at June 30, 2015
\$ (3,308) 3,308	\$ 3,308 137,174 140,482	<u>\$ (152,105)</u> (152,105)			\$ (11,623) (11,623)		
(513) 513		(1,632)	\$ 513		(1,119)	<u> </u>	
513	140,482	(1,632)	513		(1,119)		
	36,502 36,502	(36,502)					
(3,384) 3,384	3,384 28,996 32,380	(103,333) (103,333)			(70,953) (70,953)		
513	209,364	(293,572)			(83,695)		
\$ 513	209,364 \$ 209,364	(293,572) \$ (293,572)	\$ -	\$ -	(83,695) \$ (83,695)		\$ -

CAMDEN COMMUNITY CHARTER SCHOOL, INC.

Schedule of Expenditures of State Financial Assistance, Schedule B For the Fiscal Year Ended June 30, 2015

State Grantor/ Program Title General Fund:	Grant or State Project <u>Number</u>	Program or Award <u>Amount</u>	<u>Grant</u> <u>From</u>	: <u>Period</u> <u>To</u>	Balance July 1, 2014		Carryover / (Walkover) <u>Amount</u>	
New Jersey Department of Education: Current Expense:								
State Aid - Public Cluster:								
Equalization Aid - Local Levy State and Local Share	14-495-034-5120-078	\$ 1,993,484	7/1/13	6/30/14	\$	(3,910)		
Equalization Aid - Local Levy Local Share	15-495-034-5120-078	221,030	7/1/14	6/30/15				
Equalization Aid - Local Levy State Share	15-495-034-5120-078	4,927,370	7/1/14	6/30/15				
Special Education Aid	14-495-034-5120-089	55,896	7/1/13	6/30/14		15,868		
Special Education Aid	15-495-034-5120-089	128,110	7/1/14	6/30/15				
Security Aid	14-495-034-5120-084	65,113	7/1/13	6/30/14		5,371		
Security Aid	15-495-034-5120-084	165,083	7/1/14	6/30/15				
Total State - Aid Public Cluster						17,329		
T.P.A.F. Social Security Contributions	14-495-034-5095-002	32,645	7/1/13	6/30/14		21,190		
T.P.A.F. Social Security Contributions	15-495-034-5095-002	111,648	7/1/14	6/30/15				
Total T.P.A.F. Social Security Contributions						21,190		
Total General Fund						38,519		
Total State Financial Assistance					\$	38,519	\$ -	

The accompanying Notes to Financial Statements and Notes to the Schedules of Expenditures of Federal Awards and State Financial Assistance are an integral part of this schedule.

⁽a) Amounts represent Intergovernmental Accounts Receivable or Payable to/ from the enrolled students' District of Residence.

	Cash <u>Received</u>		Budgetary Expenditures	F	epayment of Prior Years' <u>Balances</u>	Bala accounts accivable)	nce June 30, 2015 Unearned <u>Revenue</u>	Due to <u>Grantor</u>	F	Me Budgetary leceivable ne 30, 2015	c	Cumulative Total spenditures
\$	3,910 219,253 5,038,282	\$	(221,030) (4,927,370)			\$ (6,323) (26,525)		\$ 4,546 137,437	! ! ! ! \$	(6,323) (26,525)	\$	1,993,484 221,030 4,927,370
	145,574 171,134		(128,110) (165,083)	\$	(15,868) (5,371)	 (505) (311)		17,969 6,362	; ; ;	(505) (311)		55,896 128,110 65,113 165,083
	5,578,153 1,339 91,069		(5,441,593)		(21,239)	 (33,664) (a) (20,579)		166,314	(a)	(20,579)		7,556,086 32,645 111,648
_	92,408 5,670,561	_	(111,648) (5,553,241)		(22,529)	 (20,579) (54,243)		 166,314	 	(20,579)	_	144,293 7,700,379
\$	5,670,561	\$	(5,553,241)	\$	(43,768)	\$ (54,243)	\$ -	\$ 166,314) 	(54,243)	\$	7,700,379

CAMDEN COMMUNITY CHARTER SCHOOL, INC.

Notes to Schedules of Expenditures of Federal Awards and State Financial Assistance For the Fiscal Year Ended June 30, 2015

Note 1: GENERAL

The accompanying schedules of expenditures of federal awards and state financial assistance include federal and state award activity of the Camden Community Charter School, Inc. (hereafter referred to as the "Charter School"). The Charter is defined in note 1 to the Charter School's basic financial statements. All federal and state awards received directly from federal and state agencies, as well as federal awards and state financial assistance passed through other government agencies, are included on the schedules of expenditures of federal awards and state financial assistance.

Note 2: BASIS OF ACCOUNTING

The accompanying schedules of expenditures of federal awards and state financial assistance are presented using the budgetary basis of accounting. These bases of accounting are described in note 1 to the Charter School's basic financial statements. The information in these schedules is presented in accordance with the requirements of OMB Circular A-133, Audits of States, Local Governments, and Non-Profit Organizations, and New Jersey Circular 15-08-OMB, Single Audit Policy for Recipients of Federal Grants, State Grants and State Aid; therefore, some amounts presented in these schedules may differ from amounts presented in, or used in the preparation of, the basic financial statements.

Note 3: RELATIONSHIP TO BASIC FINANCIAL STATEMENTS

The basic financial statements present the general fund and special revenue fund on a GAAP basis. Budgetary comparison statements or schedules (RSI) are presented for the general fund and special revenue fund to demonstrate finance-related legal compliance in which certain revenue is permitted by law or grant agreement to be recognized in the audit year, whereas for GAAP reporting, revenue is not recognized until the subsequent year or when expenditures have been made.

The general fund is presented in the accompanying schedules on the modified accrual basis. The special revenue fund is presented in the accompanying schedules on the budgetary basis which recognizes encumbrances as expenditures and also recognizes the related revenues, whereas the GAAP basis does not.

There is no net adjustment to reconcile revenues or expenditures from the budgetary basis to the GAAP basis for the general or special revenue funds. See exhibit C-3, notes to required supplementary information, for a reconciliation of the budgetary basis to the modified accrual basis of accounting for the general and special revenue funds.

Awards and financial assistance expenditures reported in the School District's basic financial statements on a GAAP basis are presented as follows:

<u>Fund</u>	<u>Federal</u>	<u>State</u>	<u>Total</u>		
General Special Revenue	\$ 293,572	\$ 5,553,241	\$ 5,553,241 293,572		
Total Awards and Financial Assistance	\$ 293,572	\$ 5,553,241	\$ 5,846,813		

Note 4: RELATIONSHIP TO FEDERAL AND STATE FINANCIAL REPORTS

Amounts reported in the accompanying schedules agree with the amounts reported in the related federal and state financial reports.

Note 5: REIMBURSED AND ON-BEHALF PAYMENTS

During the fiscal year ended June 30, 2015, the School District was the recipient of state assistance that represented a reimbursement to the School District. TPAF Social Security Contributions represents the amount reimbursed by the State for the employer's share of social security contributions for TPAF members for the fiscal year.

Note 6: MAJOR PROGRAMS

Major programs are identified in the <u>Summary of Auditor's Results</u> section of the <u>Schedule of Findings</u> and Questioned Costs.

CAMDEN COMMUNITY CHARTER SCHOOL, INC.

Schedule of Findings and Questioned Costs For the Fiscal Year Ended June 30, 2015

Section 1- Summary of Auditor's Results

Financial Statements				
Type of auditor's report issued		l	Jnmo	odified
Internal control over financial reporting:				
Material weakness(es) identified?		yes	Χ	no
Significant deficiency(ies) identified?		yes	Χ	none reported
Noncompliance material to financial statements noted?		yes	X	no
Federal Awards Not applicable				
Internal control over major programs:				
Material weakness(es) identified?		yes		no
Significant deficiency(ies) identified?		yes		none reported
Type of auditor's report issued on compliance for major p	rograms			
Any audit findings disclosed that are required to be report accordance with Section 510(a) of OMB Circular A-13		yes		_no
Identification of major programs:				
CFDA Number(s)	Name of Federal Program or Cl	<u>uster</u>		
Dollar threshold used to determine Type A programs	\$			
Auditee qualified as low-risk auditee?		yes		no

CAMDEN COMMUNITY CHARTER SCHOOL, INC.

Schedule of Findings and Questioned Costs For the Fiscal Year Ended June 30, 2015

Section 1- Summary of Auditor's Results (Cont'd)

State Financial Assistance Internal control over major programs: Material weakness(es) identified? ___yes X no yes X none reported Significant deficiency(ies) identified? Type of auditor's report issued on compliance for major programs Unmodified Any audit findings disclosed that are required to be reported in New Jersey Circular 15-08-OMB? ___yes X no Identification of major programs: **GMIS Number(s) Name of State Program** State Aid Public: 15-495-034-5120-078 **Equalization Aid** 15-495-034-5120-089 Special Education Aid 15-495-034-5120-084 Security Aid Dollar threshold used to determine Type A programs 300,000.00 Auditee qualified as low-risk auditee? yes X no

CAMDEN COMMUNITY CHARTER SCHOOL, INC.

Schedule of Findings and Questioned Costs For the Fiscal Year Ended June 30, 2015

Section 2- Schedule of Financial Statement Findings

This section identifies the significant deficiencies, material weaknesses, and instances of noncompliance related to the financial statements that are required to be reported in accordance with <u>Government Auditing Standards</u> and with audit requirements as prescribed by the Division of Administration and Finance, Department of Education, State of New Jersey.

None.

CAMDEN COMMUNITY CHARTER SCHOOL, INC.

Schedule of Findings and Questioned Costs For the Fiscal Year Ended June 30, 2015

Section 3- Schedule of Federal Award Findings and Questioned Costs

This section identifies the significant deficiencies, material weaknesses, and instances of noncompliance, including questioned costs, related to the audit of major Federal programs, as required by OMB Circular A-133.

Not applicable.

CAMDEN COMMUNITY CHARTER SCHOOL, INC.

Schedule of Findings and Questioned Costs For the Fiscal Year Ended June 30, 2015

Section 4- Schedule of State Financial Assistance Findings and Questioned Costs

This section identifies the significant deficiencies, material weaknesses, and instances of noncompliance, including questioned costs, related to the audit of major State programs, as required by OMB Circular A-133 and State of New Jersey Circular 15-08-OMB.

None.

CAMDEN COMMUNITY CHARTER SCHOOL, INC.

Summary Schedule of Prior Year Audit Findings and Questioned Costs as Prepared by Management

This section identifies the status of prior year findings related to the financial statements and Federal Awards and State Financial Assistance that are required to be reported in accordance with Government Auditing Standards, OMB Circular A-133 and State of New Jersey Circular 15-08-OMB.

FINANCIAL STATEMENT FINDINGS

Finding No. 2014-001

Condition

Our audit of purchasing and expenditures disclosed the following conditions:

- 1. Several purchases were not in compliance with procurement laws.
- 2. Several administrative expenditures were charged to support services budget accounts.

Current Status

Condition resolved.

Finding No. 2014-002

Condition

Our audit of payroll disclosed the following conditions:

- 1. The Charter School's agreement with a third-party payroll service provider is not in compliance with N.J.A.C. 5:30-17.
- 2. The Charter School provided healthcare coverage without requiring contributions by employees.
- 3. An IRS Section 125 plan was not established.

Current Status

Condition resolved.

FEDERAL AWARDS

Not applicable.

STATE FINANCIAL ASSISTANCE PROGRAMS

Not applicable.