

Comprehensive Annual Financial Report For the Fiscal Year Ended June 30, 2015

### LEAP ACADEMY UNIVERSITY CHARTER SCHOOL, INC. Table of Contents

	INTRODUCTORY SECTION	<u>Page</u>
	Letter of Transmittal Organizational Chart Roster of Officials Consultants and Advisors	2 9 10 11
	FINANCIAL SECTION	
	Independent Auditor's Report	13
	Required Supplementary Information – Part I Management's Discussion and Analysis	19
	Basic Financial Statements	
A.	Government-Wide Financial Statements:	
	A-1 Statement of Net Position A-2 Statement of Activities	32 33
В.	Fund Financial Statements:	
	Governmental Funds:  B-1 Balance Sheet  B-2 Statement of Revenues, Expenditures and Changes in Fund Balances  B-3 Reconciliation of the Statement of Revenues, Expenditures and Changes in Fund Balances of Governmental Funds to the Statement of Activities	35 37 38
	Proprietary Funds: B-4 Statement of Net Position B-5 Statement of Revenues, Expenses and Changes in Fund Net Position B-6 Statement of Cash Flows	39 40 41
	Fiduciary Funds: B-7 Statement of Fiduciary Net Position B-8 Statement of Net Changes in Fiduciary Net Position	42 43
	Notes to the Financial Statements	44
	Required Supplementary Information - Part II	
C.	Budgetary Comparison Schedules	
	<ul> <li>C-1 Budgetary Comparison Schedule – General Fund</li> <li>C-1a Combining Schedule of Revenues, Expenditures and Changes         <ul> <li>In Fund Balance – Budget and Actual</li> </ul> </li> <li>C-1b Community Development Block Grant – Budget and Actual</li> <li>C-2 Budgetary Comparison Schedule – Special Revenue Fund</li> <li>C-3 Budgetary Comparison Schedule – Note to RSI</li> </ul>	80 N/A N/A 85 87

### LEAP ACADEMY UNIVERSITY CHARTER SCHOOL, INC. Table of Contents (Cont'd)


			Page
	Requ	ired Supplementary Information – Part III	
L.	Sched	lules Related to Accounting and Reporting for Pensions (GASB 68)	
	L-1 L-2 L-3 L-4 L-5	Schedule of the Charter School's Proportionate Share of the Net Pension Liability – PERS Schedule of the Charter School's Contributions – PERS Schedule of the Charter School's Proportionate Share of the Net Pension Liability – TPAF Schedule of Charter School's Contributions – TPAF Notes to the Required Supplementary Information – Part III GASB 68 Pension Changes	90 91 92 93
	Requ	ired Supplementary Information – Part IV	
	L-6 L-7	Schedule of Funding Progress for Health Benefits Plan Notes to the Required Supplementary Information – Part IV	N/A N/A
	Othe	r Supplementary Information	
D.	Scho	ol Based Budget Schedules:	
	D-1 D-2 D-3		N/A N/A N/A
E.	Spec	ial Revenue Fund:	
	E-1 E-2	Combining Schedule of Revenues and Expenditures – Budgetary Basis Preschool Education Aid Schedule(s) of Expenditures – Budgetary Basis	97 N/A
F.	Capit	al Projects Fund:	
		Summary Schedule of Project Expenditures Summary Schedule of Project Revenues, Expenditures, and Changes in Fund Balances – Budgetary Basis Schedule of Revenues, Expenditures, Project Balance and Project Status - Budgetary Basis Schedule of Project Revenues, Expenditures, Project Balance and Project Status -	100 101 102
		Budgetary Basis	103

### LEAP ACADEMY UNIVERSITY CHARTER SCHOOL, INC. Table of Contents (Cont'd)

0	ther S	upplementary Information (Cont'd)	Page		
G.	Propi	rietary Funds:			
Enterprise Fund:					
	105				
		Statement of Net Position Statement of Revenues, Expenses and			
	0.0	Changes in Fund Net Position	106		
	G-3	Combining Statement of Cash Flows	107		
		nal Service Fund:			
		Combining Statement of Net Position	N/A		
	G-5	Combining Statement of Revenues, Expenses and Changes in Fund Net Position	N/A		
	G-6	Combining Statement of Cash Flows	N/A		
Н.	Fiduo	siary Funds:			
	H-1	Combining Statement of Fiduciary Net Position	109		
	H-2	Statement of Changes in Fiduciary Net Position	110		
	H-3	Student Activity Agency Fund Schedule of Receipts and			
		Disbursements	111		
	H-4	Payroll Agency Fund Schedule of Receipts and Disbursements	112		
l.	Long	-Term Debt:			
	I-1	Schedule of Serial Bonds	114		
	I-2	Schedule of Obligations under Capital Leases	116		
	I-3	Debt Service Fund Budgetary Comparison Schedule	N/A		
		STATISTICAL SECTION (Unaudited)			
Int	roduc	tion to the Statistical Section			
Fir	ancia	l Trends			
	J-1	Net Position by Component	119		
	J-2	Changes in Net Position	120		
	J-3 J-4	Fund Balances—Governmental Funds Changes in Fund Balances—Governmental Funds	121 122		
	J- <del>4</del> J-5	General Fund Other Local Revenue by Source	123		
Re		Capacity	0		
	J-6	Assessed Value and Actual Value of Taxable Property	N/A		
	J-7	Direct and Overlapping Property Tax Rates	N/A		
	J-8	Principal Property Taxpayers	N/A		
De	J-9 <b>bt Ca</b> p	Property Tax Levies and Collections	N/A		
20		Ratios of Outstanding Debt by Type	125		
	J-11	Ratios of General Bonded Debt Outstanding	N/A		
		Direct and Overlapping Governmental Activities Debt	N/A		
	J-13	Legal Debt Margin Information	N/A		

### LEAP ACADEMY UNIVERSITY CHARTER SCHOOL, INC. Table of Contents (Cont'd)

		Page
Statistic	al Section (Cont'd)	
Demogra	aphic and Economic Information	
J-14	Demographic and Economic Statistics	127
	Principal Employers	128
	g Information	
	Full-time Equivalent Charter School Employees by Function/Program	130
	Operating Statistics	131
	School Building Information	132
	Schedule of Required Maintenance Expenditures by School Facility	N/A
	Insurance Schedule	133
	School Performance Framework – Financial Indicators	137
J-Z I	Financial Indicators – Fiscal Ratios	137
	SINGLE AUDIT SECTION	
K-1	Report on Internal Control Over Financial Reporting and on Compliance	
	And Other Matters Based on an Audit of Financial Statements	
	Performed in Accordance with Government Auditing Standards	16
K-2	Report on Compliance for Each Major Program and Report on Internal Control	
	Over Compliance Required By OMB Circular A-133 and State of	400
I/ 0	New Jersey Circular 15-08-OMB	139
K-3 K-4	,	141 145
K-4 K-5	Notes to the Schedules of Expenditures of Federal Awards and	143
11-5	State Financial Assistance	147
K-6		149
K-7	Summary Schedule of Prior Audit Findings and Recommendations as	. 10
-	Prepared by Management	154





#### BOARD OF TRUSTEES

#### **OFFICERS**

Gloria Bonilla-Santiago, Ph.D. Chair

John Hall Vice-Chair

Paul Whitman Treasurer

#### PUBLIC MEMBERS

Donald Borden
Phoebe Haddon, Esq.
Cal Maradonna
Heather Matuszewski-Burke
Maria Miranda
Dr. Michael Palis
Patricia Peña
Jennifer Perkins Young
Robert Ransom
Omar Samaniego
Melinda Sanchez
Horacio Sosa. Ph.D.

#### PARENT REPRESENTATIVES

Marlene Gonzalez Mathew Goodwin Hector Nieves Brenda Ortiz

LEAD PERSON

Chief of Academic Innovation

Chief Financial Officer/SBA Ken Verrill

Chief Operations Officer Manuel Delgado

BOARD LIAISON

Wanda I. Garcia, MSW

December 18, 2015

Members of the Board of Trustees Members of the LEAP Academy University Charter School Community County of Camden, New Jersey

Dear Board Members/School Community Members:

The comprehensive annual financial report of the LEAP Academy University Charter School for the fiscal year ended June 30, 2015, is hereby submitted. Responsibility for both the accuracy of the data and completeness and fairness of the presentation, including all disclosures, rests with the management of the LEAP Academy University Charter School and its governing body, the Board of Trustees. To the best of our knowledge and belief, the data presented in this report is accurate in all material respects, reported in a manner designed to present fairly the financial position and results of operations of the various funds and account groups of the Charter School. All disclosures necessary to enable the reader to gain an understanding of the Charter School's financial activities have been included.

The comprehensive annual financial report is presented in four sections: introductory, financial, statistical and single audit. The introductory section includes this transmittal letter, the Charter School's organizational chart and a list of principal officials. The financial section includes the general purpose financial statements and schedules, as well as the auditor's report thereon. The statistical section includes selected financial and demographic information generally presented on a multi-year basis. The School is required to undergo an annual single audit in conformity with the provisions of U.S. Management and Budget Circular A-133, "Audits of States Local Governments and Non Profits Organizations", and the State of New Jersey OMB Circular 15-08. Information related to this single audit, including the auditor's report on the internal control structure and compliance with applicable laws and regulations and findings and recommendations, are included in the single audit section of this report.

REPORTING ENTITY AND ITS SERVICES: As a public charter school, the LEAP Academy University Charter School, Inc. is an independent reporting entity within the criteria adopted by the GASB as established by NCGA Statement No. 3. All funds and account groups of the Charter School are included in this report. The LEAP Academy Board of Trustees and its K-12 public charter school constitutes the reporting entity.

LEAP Academy provides a full range of educational services appropriate to grade levels K-12. These include regular, as well as special education for handicapped and special needs youngsters. The Charter School completed the 2014-2015 fiscal year with 1,369 students. The following details the changes in the student enrollment of the Charter School since 1997:

Administration Headquarters Dr. Gloria Bonilla-Santiago Building STEAM High School Campus 130 North Broadway Camden, NJ 08102 Main#: 856-614-0400

Fiscal Year	Student Enrollment	Percent Change
2014-2015	1,369	4.26%
2013-2014	1,313	9.96%
2012-2013	1,194	38.8%
2011-2012	860	2.2%
2010-2011	751	-02.9%
2009-2010	774	02.2%
2008-2009	757	- 01.3%
2007-2008	767	- 0.13%
2006-2007	768	09.5%
2005-2006	701	03.0%
2004-2005	680	04.9%
2003-2004	648	09.0%
2002-2003	594	10.0%
2001-2002	540	11.1%
2000-2001	486	12.5%
1999-2000	432	14.2%
1998-1999	378	16.6%
1997-1998	324	APPENDING CONTRACTOR

During the 14-15 SY, the School drew its students from the following districts: City of Camden (88% of total enrollment), Atlantic City, Evesham Township, Maple Shade Township, Mount Laurel Township, Palmyra Borough, Willingboro Township, Bellmawr Borough, Black Horse Pike Borough, Cherry Hill Township, Chesilhurst Township, Clementon Borough, Collingswood Borough, Gloucester City, Gloucester Township, Lawnside Borough, Lindenwold Borough, Merchantville Borough, Oaklyn Borough, Pennsauken Township, Pine Hill Township, Voorhees Township, Winslow Township, Woodlynne Borough, Deptford Township, Glassboro, West Deptford Township, and Woodbury City.

OVERVIEW OF THE LEAP ACADEMY UNIVERSITY CHARTER SCHOOL: The LEAP (Leadership, Education and Partnership) Academy University Charter School ("LEAP" or the "School") is a comprehensive K-12 public charter school serving students in Camden City, NJ. The School focuses on providing a college preparatory education with an emphasis on the content areas of Science, Technology, Engineering and Mathematics ("STEM"). Founded in 1997, LEAP Academy began by serving 324 students in grades K-5 and has since grown using a grade phase-in model. In 2001, the School added a high school program, and in 2009, its charter was amended to incorporate an additional high school program with a narrower focus on STEM and approval to increase enrollment in its high school by 240 students. The School currently serves 1,320 students across the K-12 grade spectrum. LEAP has established a successful high school graduation and college placement track record, with all nine senior classes achieving 100% graduation and college placement rates since its first graduating class The School's charter has been renewed three times; its current charter covers the period of in 2005. The school just completed the renewal application process and expects a satisfactory 2010-2016. renewal to another five years. The school is classified as Tier 1 School (the highest ranking) by the New Jersey Department of Education based on academic, operations and fiscal indicators.

LEAP Academy was one of the first thirteen charter schools that opened in New Jersey in 1997 and the first charter school in Camden City. It is one of the few charter schools in New Jersey offering a comprehensive K-12 program. The School was housed in temporary modular classroom units in 1997. Since then, it has acquired five buildings along Cooper Street. The presence of LEAP Academy has added a vibrant K-12 presence to Camden's "Education Corridor," which also features campuses for Rutgers University, Rowan University, Camden County College, and the Rutgers Early Learning

Research Academy (ELRA). The location of LEAP Academy alongside three institutions of higher education allows for Camden children to start their education in infancy with ELRA, proceed to the LEAP Academy and transition to higher education all along Cooper Street. The LEAP (Leadership, Education and Partnership) Academy University Charter School is a comprehensive K-12 public charter school serving students in Camden City, NJ.

The mission of the school is to enhance opportunities for the children and families of Camden through the collaborative design, implementation, and integration of education, health, and human services programs and through community development. That mission is sustained by a commitment to providing "Camden City students with the knowledge and skills to pursue post-secondary education, while building and sustaining an environment where all members of the educational community are committed to continuous growth and development toward high academic standards and are partners in building a positive, collaborative and nurturing community and dynamic learning environment." Five core elements sustain the school's organizational and philosophical framework -- (1) Accountability for Time, People, Time, Money, and Programs; (2) Pipeline for College Access for All Students PreK - 16; (3) Teacher Development and Support; (4) Parent Engagement; and, (5) Early Learning means Later Earning. The collective focus is on closing the achievement gap and ensuring college preparation and completion among African American and Latino students who are poor and mostly first-generation college students.

Several elements have contributed to LEAP's successful track record of high school graduation and college placement. First, LEAP is using the charter school approach as a vehicle for reform and transformation by establishing an organizational structure that is entrepreneurial, effectively allocates resources, and is highly accountable. Second, LEAP has embraced the importance of placing college and career readiness at the center of its normative structure—one that encompasses high expectations for students, educators, and families. Third, the LEAP model begins at infancy to ensure that children are part of a comprehensive system that supports them into productive adulthood. A continuum of wraparound services provide the support system for all students in the pipeline with the expectation every child will succeed. This framework creates the conditions to effectively prepare children and adults to participate as full members in the civic, cultural, and economic life of the community and region.

A set of organizational elements lie at the core of the School's approach and instructional program as follows:

- Entrepreneurial Governance/ Leadership
- · Rigorous instructional program is offered through a longer school day and year
- Focus on college-preparatory learning experiences intended to raise students' college awareness, preparedness, and attendance
- School based health and human services for students and families
- Comprehensive family engagement program
- Partnerships with all the local higher education institutions that allow for our students to gain exposure to college, take advantage of dual credit courses options and for our faculty to collaborate with university faculty on teaching and learning
- Performance Based Compensation & Professional Development
- Ongoing Assessment & Evaluation
- Mission Alignment with Local Community Needs

LEAP Academy's instructional program is grounded on STEAM. At the Elementary level, the focus is on providing a strong academic foundation in math and language arts integrated with the teaching of other core content areas such as Science, Social Studies and World Languages, as well as a Dual language program (English/Spanish) for cohorts of students in grades K-3. The LEAP High School

Progam is based on the concept of academies. During the 9<sup>th</sup> and 10<sup>th</sup> grades, students take core foundation courses. By the 11<sup>th</sup> grade, they focus in a specialized track on one of the three options—STEM, Liberal Arts/Social Studies, and/or Business. A Fabrication Lab provides the space for students in all tracks to engage in multi-disciplinary, project-based learning.

The best indicator of academic success for LEAP Academy students is its graduation and college placement rate. LEAP graduates and places in college 100% of its students. This places the LEAP Academy within the top performing schools in the state. Since LEAP is a K-12 system, students are assessed by the NJDOE beginning in the 3<sup>rd</sup> grade. Over the last few years, the school has seen a steady growth pattern in performance in state assessment and is classified as a Tier 1 school under the NJ Department of Education's Performance Framework for Charter Schools.

HISTORICAL BACKGROUND: LEAP Academy is the culmination of a three-year strategic planning effort funded through a \$1.5 million planning grant from the Delaware River Port Authority (DRPA) that provided for convening a working group composed of university faculty, public school teachers and principals, parents, and community leaders. This working group engaged in strategic planning to develop a comprehensive, full-service school that could provide rigorous and targeted educational experiences for children and families. A governance structure that provides for stakeholder representation, including university officials, parents, local business leaders and philanthropists and experts in various instructional and operational areas, was developed through the School's by-laws. LEAP is incorporated as a non-profit organization in New Jersey and is recognized by the IRS as an organization exempt from federal income taxation under Section 501(c3) of the Internal Revenue Code.

An important element in the development of the LEAP Academy has been its alignment with Camden's vision for a University District along Cooper Street. After housing its school in temporary modular units from 1997-1999, LEAP relocated to its permanent facility at 7th and Cooper Street--a three-story historic building that was originally built as an Elks Club and housed St. Mary's Parochial School, With financial support from the Delaware River Port Authority, the building underwent a \$7.5 million renovation to transform it into a state-of-the-art school facility occupied in September 1999. In January of 2005, a second building was completed to house the new high school program. This new facility was financed by a unique partnership between the Delaware River Port Authority (DRPA) and Rutgers University, with DRPA awarding a \$2 million grant and issuing tax-exempt bonds in the amount of \$8 million to finance the high school construction. These bonds were guaranteed by Rutgers University to ensure that LEAP could negotiate a low interest rate. In the fall of 2012, a building dedicated to STEM education opened, financed through new market credits provided through the Reinvestment Fund and JPMorgan Chase Bank, N.A. in the amount of \$10 million. This building currently houses a pre-school program managed by Rutgers University's Early Learning research Academy and the Intermediate School (grades 7-9). This year a new building was completed and named the Dr. Gloria Bonilla-Santiago STEAM facility. This building was financed through tax exempt bonds issued by the NJ Economic Development Authority. The buildings houses the school's high school programs (grade 10-12), as well as district wide innovative units, including parent development centers, health center, Fabrication Lab and College Access Center. It also houses all the administrative offices for the entire LEAP system. The combination of LEAP and Rutgers buildings, as well as the presence of Rowan and Camden County Community College, makes it possible for a child to be educated from infancy through graduate school at an educational institution located along Cooper Street.

**ECONOMIC CONDITION AND OUTLOOK:** LEAP Academy is based in Camden City, one of the nation's poorest and violent cities in the U.S. Located in the southwestern part of the State of New

Jersey, Camden City is the second largest municipality in the Philadelphia Metropolitan Statistical Area.<sup>1</sup> Camden City is the seat for County government and was once a bustling economic power house for the region. Camden claims the highest percentage of families living in poverty in poverty (40%), when compared to every other city in New Jersey. The rate for children living in poverty in Camden is even higher with a rate of 56.7 percent. In relationship to the larger Camden County population composition, Camden City's population is almost entirely African American (48.1%) and Latino (47%). The combination of poverty and race/ethnicity is reflected in the population of students served in its schools. A very substantial share of its African American/black and Latino students attend "segregated schools" (also known as "apartheid schools") that are burdened by intense concentrated poverty and, usually, by gross inequality in both educational opportunities and outcomes. Although New Jersey is a rich, largely suburban state with an educated population, with growing diversity, and a tradition of strong public schools, its black and Latino students face far more extreme school segregation than black students in the South. The educational crisis have set the context for the growth of alternative educational options for children and families that are governed and operated outside of the district, such as charter schools and the newly created Renaissance Schools.

LEAP Academy has challenged the educational conditions facing many Camden students that are trapped in failing schools. The educational statistics are stark with students scoring at the lowest rates in the state and with more than half of its high school students graduating and even lower numbers transitioning to college and careers. Contrary to these statics, LEAP Academy graduates every high school students in its system and students at every grade level outperform student achievement rates for regular Camden public schools.

It is important to include in this discussion the inadequacies in funding of charter schools as part of the economic challenges we face. By design in New Jersey, charter schools do not receive facilities and only a portion of what the local district receives on per pupil basis. Charter schools do not receive adjusted aid and therefore the local district retains over \$6,000 for each student that attends a charter school. This funding scenario has resulted in a growing disparity between what charter school students receive and the aid that is available for other public school students. Addressing the funding disparity in an equitable and fair way is critical to the long-term sustainability of charter schools in New Jersey.

MAJOR INITIATIAVES/ACCOMPLISHMENTS: The Board of Trustees continued to be engaged in macro-level issues with a focus on accountability, academic improvement, efficiency and resource development. The overall work of the Board and its Standing Committees concentrated on ensuring that classroom instructional practices and related learning experiences are of high quality to ensure that the students receive a rigorous college preparatory academic program; that the fiscal and operational aspects of the school are streamlined and strengthened through sound internal procedures; and that resources (facilities, people, materials, time, and funding) support the mission and programs of the school.

Major accomplishments for 2014-2015 include: (1) Renovation of the Bonilla-Santiago Building into a state-pf-the-arts educational facility to house growing enrollment and provide adequate spaces for administrative offices and for specialized programs, such as Fab Lab, Health and Wellness Center, College Access and Parent Resource Center; (2) Sustaining 100% high school graduation and college placement rate, increasing placement of LEAP graduates in Ivy League School and increasing the college scholarship awards to over \$5,000,000; (3) Continuing to strengthen public information and marketing efforts by increasing utilization of website and social media and promoting positive stories with the media; (4) Cultivating and sustaining strong relationship between parents, students and staff; (5) Improvement of accountability for teachers and strengthening of performance based compensation program; and, (6) Strengthening Infant to 16 educational pipeline.

<sup>&</sup>lt;sup>1</sup> CQ Press (formerly Morgan Quitno) ranks the "most dangerous" cities annually.

INTERNAL ACCOUNTING CONTROLS: The managerial staff of the Charter School is responsible for establishing and maintaining an internal control structure designed to ensure that the assets of the School are protected from loss, theft or misuse and to ensure that adequate accounting data are compiled to allow for the preparation of financial statements in conformity with Generally Accepted Accounting Principles (G.A.A.P.). The internal control structure is designed to provide reasonable, but not absolute, assurance that these objectives are met. The concept of reasonable assurance recognizes that: (1) the cost of a control should not exceed the benefits likely to be derived; and (2) the valuation of costs and benefits requires estimates and judgments by management. As a recipient of federal and state financial assistance, the Charter School is responsible for ensuring that an adequate internal control structure is in place to ensure compliance with applicable laws and regulations related to those programs. This internal control structure is also subject to a periodic evaluation by the School's management. As part of the School's single audit described earlier, tests are made to determine the adequacy of the internal control structure, including that portion related to federal and state financial assistance programs, as well as to determine that the School has complied with applicable laws and regulations.

BUDGETARY CONTROLS: In addition to internal accounting controls, the School maintains budgetary controls. The objective of these budgetary controls is to ensure compliance with legal provisions embodied in the annual appropriated budget approved by the Board of Trustees. Annual appropriated budgets are adopted for the general fund, the special revenue fund, and the debt service fund. The final budget amount as amended for the fiscal year is reflected in the financial section. An encumbrance accounting system is used to record outstanding purchase commitments on a line item basis. Open encumbrances at year-end are either cancelled or are included as a reappropriation of fund balances in the subsequent year. Those amounts to be reappropriated are reported as reservations of fund balance at June 30, 2015.

ACCOUNTING SYSTEMS AND REPORTS: The School's accounting records reflect generally accepted principles, as promulgated by the Governmental Accounting Standards Board (G.A.S.B.). The accounting system of the District is organized on the basis of funds and account groups. These funds and account groups are explained in "Notes to the Financial Statements," Note 1.

<u>FINANCIAL INFORMATION AT FISCAL YEAR-END:</u> As demonstrated by the various statements and schedules included in the financial section of this report, the School continues to meet its responsibility for sound financial management.

**<u>DEBT ADMINISTRATION:</u>** The Charter School's outstanding debt at the close of the fiscal year was \$27,609,565.90. This debt is for bonds issued for the construction of or improvements to school facilities, the mortgage on the lower school facility, loans payable for the construction of the S.T.E.M. building and for implementation of a wireless network and a capital lease for computers.

<u>CASH MANAGEMENT:</u> The investment policy of the School is guided in large part by state statute as detailed in "Notes to the Financial Statements," Note 1. The School has adopted a cash management plan, which requires it to deposit public funds in public depositories protected from loss under the provisions of the Governmental Unit Deposit Protection Act ("GUDPA"). GUDPA was enacted in 1970 to protect Governmental units from a loss for funds on deposit with a failed banking institution in New Jersey. The law requires governmental units to deposit public funds only in public depositories located in New Jersey where the funds are secured in accordance with the Act.

The School utilizes TD Bank as its main depository for school funds. The Business Administrator utilizes the investment vehicles available through TD Bank. This program meets the G.U.D.P.A.

requirements. Most of the school's funds are invested in short-term Certificates of Deposit allowing the school to maximize interest and yet maintain the liquidity needed to meet its obligations.

**RISK MANAGEMENT:** The Board carries various forms of insurance, including but not limited to general liability and comprehensive collision, hazard and theft insurance on property and contents and fidelity bonds.

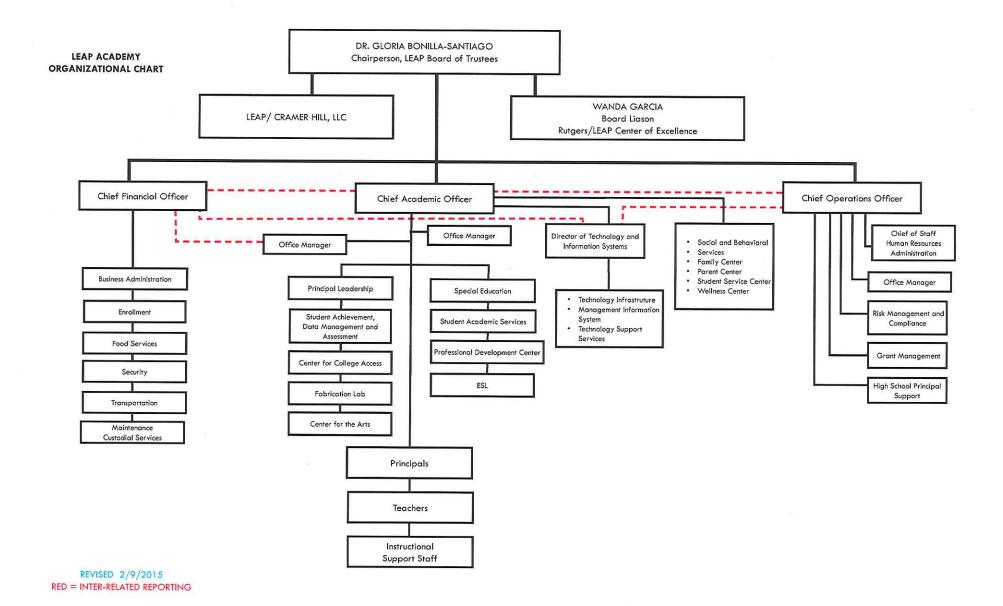
OTHER INFORMATION: State statutes require an annual audit by independent certified public accountants or registered municipal accountants. The accounting firm of Bowman & Company was selected by the Board of Trustees. In addition to meeting the requirements set forth in state statutes, the audit also was designed to meet the requirements of OMB Circular A-133 and New Jersey OMB Circular 15-08. The auditor's report on the general purpose financial statements and combining and individual fund statements and schedules is included in the financial section of the report. The auditor's reports related specifically to the single audit are included in the single audit section of the report.

ACKNOWLEDGEMENTS: We would like to express our appreciation to the members of the LEAP Academy Board of Trustees for its concern in providing fiscal accountability to all stakeholders in the school community, as well as the sending districts and the Commissioner of Education and thereby contributing their full support to the development and maintenance of our financial operation. The preparation of this report could not have been accomplished without the efficient and dedicated services of our financial and accounting staff, school administrative team members, and the Finance Committee of the Board of Trustees.

Respectfully submitted,

Dr. Gløria Bonilla-Santiago

Board Chair



# LEAP ACADEMY UNIVERSITY CHARTER SCHOOL, INC. CAMDEN, NEW JERSEY ROSTER OF OFFICIALS June 30, 2015

#### Members of the Board of Trustees

#### Officers:

Gloria Bonilla-Santiago Chair
John Hall Vice-Chair
Hector Nieves Secretary
Paul Whitman Treasurer

#### **Public Members:**

Phoebe Haddon, Esq. Cal Maradonna

Heather Matuszewski-Burke

Maria Miranda Brenda Ortiz Patricia Peña

Dr. Benedetto Piccoli Robert Ramson Omar Samaniego Melinda Sanchez Dr. Horacio Sosa William Thompson Jennifer Young

#### **Parent Representatives:**

Danielle N. Askew-Lopez Mathew Goodwin Marlene Gonzalez Hector Nieves Brenda Ortiz

#### Staff:

Janice Strigh Chief Operations Office/Lead Person

Ken Verrill Chief Financial Officer/School Business Administrator

Evelyn Nunez, Chief Academic Officer

Wanda Garcia Board Liaison

### LEAP ACADEMY UNIVERSITY CHARTER SCHOOL, INC. CAMDEN, NEW JERSEY

#### **Consultants and Advisors**

#### **Audit Firm**

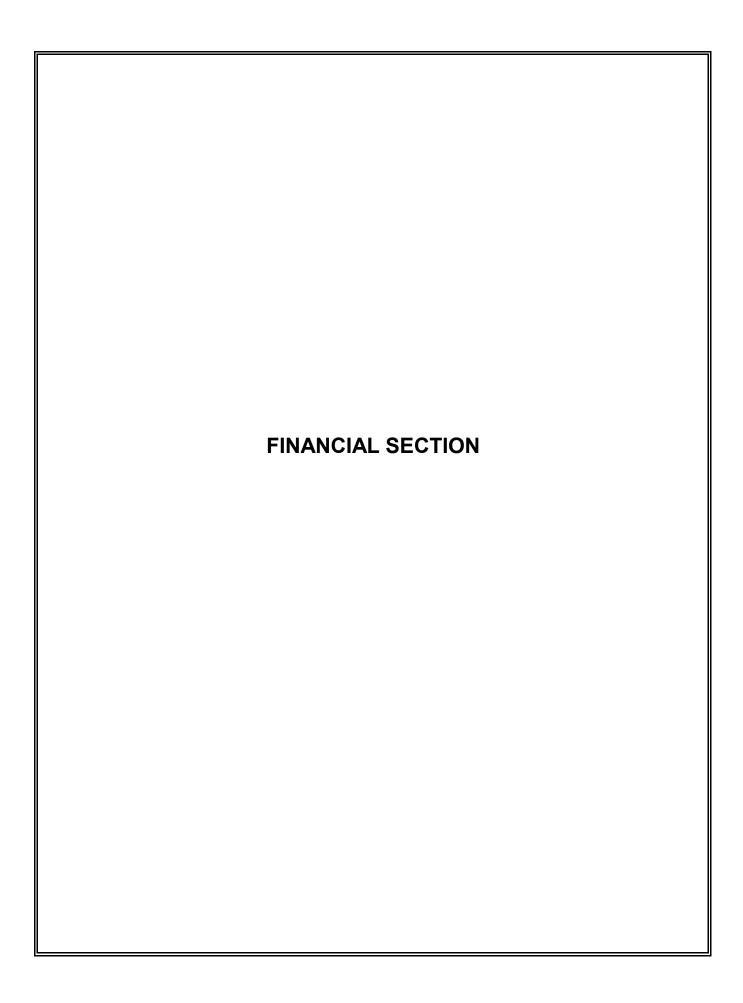
Bowman & Company LLP 601 White Horse Road Voorhees, NJ 08043-2493

#### Attorneys

Dilworth Paxson 1500 Market St. 3500E Philadelphia, PA 19102

#### **Official Depositories**

TD Bank 1701 Route 70 East Cherry Hill, NJ 08034





#### INDEPENDENT AUDITOR'S REPORT

The Honorable President and Members of the Board of Trustees LEAP Academy University Charter School, Inc. County of Camden Camden, New Jersey 08102

#### Report on the Financial Statements

We have audited the accompanying financial statements of the governmental activities, the business-type activities, the blended component unit, each major fund, and the aggregate remaining fund information of the LEAP Academy University Charter School, Inc., in the County of Camden, State of New Jersey, as of and for the fiscal year ended June 30, 2015, and the related notes to the financial statements, which collectively comprise the Charter School's basic financial statements as listed in the table of contents.

#### Management's Responsibility for the Financial Statements

Management is responsible for the preparation and fair presentation of these financial statements in accordance with accounting principles generally accepted in the United States of America; this includes the design, implementation, and maintenance of internal control relevant to the preparation and fair presentation of financial statements that are free from material misstatement, whether due to fraud or error.

#### Auditor's Responsibility

Our responsibility is to express opinions on these financial statements based on our audit. We conducted our audit in accordance with auditing standards generally accepted in the United States of America; the standards applicable to financial audits contained in *Government Auditing Standards*, issued by the Comptroller General of the United States; and in compliance with audit requirements as prescribed by the Division of Administration and Finance, Department of Education, State of New Jersey. Those standards require that we plan and perform the audit to obtain reasonable assurance about whether the financial statements are free from material misstatement.

An audit involves performing procedures to obtain audit evidence about the amounts and disclosures in the financial statements. The procedures selected depend on the auditor's judgment, including the assessment of the risks of material misstatement of the financial statements, whether due to fraud or error. In making those risk assessments, the auditor considers internal control relevant to the Charter School's preparation and fair presentation of the financial statements in order to design audit procedures that are appropriate in the circumstances, but not for the purpose of expressing an opinion on the effectiveness of the Charter School's internal control. Accordingly, we express no such opinion. An audit also includes evaluating the appropriateness of accounting principles used and the reasonableness of significant accounting estimates made by management, as well as evaluating the overall presentation of the financial statements.

We believe that the audit evidence we have obtained is sufficient and appropriate to provide a basis for our audit opinions.

#### **Opinions**

In our opinion, the financial statements referred to above present fairly, in all material respects, the respective financial position of the governmental activities, the business-type activities, the blended component unit, each major fund, and the aggregate remaining fund information of the LEAP Academy University Charter School, Inc. in the County of Camden, State of New Jersey, as of June 30, 2015, and the respective changes in financial position and, where applicable, cash flows thereof for the fiscal year then ended in accordance with accounting principles generally accepted in the United States of America.

#### Emphasis of Matter

#### Adoption of New Accounting Principles

As discussed in note 1 to the financial statements, during the fiscal year ended June 30, 2015, the Charter School adopted new accounting guidance, Governmental Accounting Standards Board (GASB) Statement No. 68, Accounting and Financial Reporting for Pensions - an amendment of GASB Statement No. 27, and GASB Statement No. 71, Pension Transition for Contributions Made Subsequent to the Measurement Date - an amendment of GASB Statement No. 68. Our opinion is not modified with respect to this matter.

#### Prior Period Restatement

Because of the implementation of GASB Statements No. 68 and No. 71, net position as of June 30, 2014 on the statement of activities has been restated, as discussed in note 22 to the financial statements. Our opinion is not modified with respect to this matter.

#### Other Matters

#### Required Supplementary Information

Accounting principles generally accepted in the United States of America require that the management's discussion and analysis, budgetary comparison information, schedule of the Charter School's proportionate share of the net pension liability, and schedule of Charter School's contributions, as listed in the table of contents, be presented to supplement the basic financial statements. Such information, although not a part of the basic financial statements, is required by the Governmental Accounting Standards Board who considers it to be an essential part of financial reporting for placing the basic financial statements in an appropriate operational, economic, or historical context. We have applied certain limited procedures to the required supplementary information in accordance with auditing standards generally accepted in the United States of America, which consisted of inquiries of management about the methods of preparing the information and comparing the information for consistency with management's responses to our inquiries, the basic financial statements, and other knowledge we obtained during our audit of the basic financial statements. We do not express an opinion or provide any assurance on the information because the limited procedures do not provide us with sufficient evidence to express an opinion or provide any assurance.

#### Other Information

Our audit was conducted for the purpose of forming opinions on the financial statements that collectively comprise the of the LEAP Academy University Charter School, Inc.'s basic financial statements. The introductory section, combining statements and related major fund supporting statements and schedules, and statistical section are presented for purposes of additional analysis, as required by the Division of Administration and Finance, Department of Education, State of New Jersey, and are not a required part of the basic financial statements. The accompanying schedules of expenditures of federal awards and state financial assistance, as required by U.S. Office of Management and Budget Circular A-133, Audits of States, Local Governments, and Non-Profit Organizations, and State of New Jersey Circular 15-08-OMB, Single Audit Policy for Recipients of Federal Grants, State Grants and State Aid, are also presented for purposes of additional analysis and are not a required part of the basic financial statements.

The accompanying combining statements and related major fund supporting statements and schedules and schedules of expenditures of federal awards and state financial assistance are the responsibility of management and were derived from and relate directly to the underlying accounting and other records used to prepare the basic financial statements. Such information has been subjected to the auditing procedures applied in the audit of the basic financial statements and certain additional procedures, including comparing and reconciling such information directly to the underlying accounting and other records used to prepare the basic financial statements or to the basic financial statements themselves, and other additional procedures in accordance with auditing standards generally accepted in the United States of America. In our opinion, the accompanying combining statements and related major fund supporting statements and schedules and schedules of expenditures of federal awards and state financial assistance are fairly stated, in all material respects, in relation to the basic financial statements as a whole.

#### 24300

The introductory section and statistical section listed in the table of contents have not been subjected to the auditing procedures applied in the audit of the basic financial statements, and accordingly, we do not express an opinion or provide any assurance on them.

#### Other Reporting Required by Government Auditing Standards

In accordance with *Government Auditing Standards*, we have also issued our report dated December 18, 2015 on our consideration of the LEAP Academy University Charter School, Inc.'s internal control over financial reporting and on our tests of its compliance with certain provisions of laws, regulations, contracts, and grant agreements and other matters. The purpose of that report is to describe the scope of our testing of internal control over financial reporting and compliance and the results of that testing, and not to provide an opinion on internal control over financial reporting or on compliance. That report is an integral part of an audit performed in accordance with *Government Auditing Standards* in considering the LEAP Academy University Charter School, Inc.'s internal control over financial reporting and compliance.

Respectfully submitted,

Source: Compony LCP
BOWMAN & COMPANY LLP
Certified Public Accountants

& Consultants

Scott P. Barron

Certified Public Accountant

Public School Accountant No. CS 02459

Voorhees, New Jersey December 18, 2015



Exhibit K-1

### REPORT ON INTERNAL CONTROL OVER FINANCIAL REPORTING AND ON COMPLIANCE AND OTHER MATTERS BASED ON AN AUDIT OF FINANCIAL STATEMENTS PERFORMED IN ACCORDANCE WITH GOVERNMENT AUDITING STANDARDS

#### INDEPENDENT AUDITOR'S REPORT

The Honorable President and Members of the Board of Trustees LEAP Academy University Charter School, Inc. County of Camden Camden, New Jersey 08102

We have audited, in accordance with the auditing standards generally accepted in the United States of America, the standards applicable to financial statement audits contained in *Government Auditing Standards*, issued by the Comptroller General of the United States, and in compliance with audit requirements as prescribed by the Division of Administration and Finance, Department of Education, State of New Jersey, the financial statements of the governmental activities, the business-type activities, the blended component unit, each major fund, and the aggregate remaining fund information of the LEAP Academy University Charter School, Inc., in the County of Camden, State of New Jersey, as of and for the fiscal year ended June 30, 2015, and the related notes to the financial statements, which collectively comprise the Charter School's basic financial statements, and have issued our report thereon dated December 18, 2015. Our report on the financial statements included an emphasis of matter paragraph describing the restatement of the prior period financial statements resulting from the adoption of new accounting principles.

#### Internal Control Over Financial Reporting

In planning and performing our audit of the financial statements, we considered the LEAP Academy University Charter School, Inc.'s internal control over financial reporting (internal control) to determine the audit procedures that are appropriate in the circumstances for the purpose of expressing our opinions on the financial statements, but not for the purpose of expressing an opinion on the effectiveness of the Charter School's internal control. Accordingly, we do not express an opinion on the effectiveness of the LEAP Academy University Charter School, Inc.'s internal control.

A deficiency in internal control exists when the design or operation of a control does not allow management or employees, in the normal course of performing their assigned functions, to prevent, or detect and correct, misstatements on a timely basis. A material weakness is a deficiency, or combination of deficiencies, in internal control, such that there is a reasonable possibility that a material misstatement of the Charter School's financial statements will not be prevented, or detected and corrected on a timely basis. A significant deficiency is a deficiency, or a combination of deficiencies, in internal control that is less severe than a material weakness, yet important enough to merit attention by those charged with governance.

Our consideration of internal control was for the limited purpose described in the first paragraph of this section and was not designed to identify all deficiencies in internal control that might be material weaknesses or significant deficiencies. Given these limitations, during our audit we did not identify any deficiencies in internal control that we consider to be material weaknesses. However, material weaknesses may exist that have not been identified.

24300 Exhibit K-1

#### Compliance and Other Matters

As part of obtaining reasonable assurance about whether the LEAP Academy University Charter School, Inc.'s financial statements are free from material misstatement, we performed tests of its compliance with certain provisions of laws, regulations, contracts, and grant agreements, noncompliance with which could have a direct and material effect on the determination of financial statement amounts. However, providing an opinion on compliance with those provisions was not an objective of our audit, and accordingly, we do not express such an opinion. The results of our tests disclosed no instances of noncompliance or other matters that are required to be reported under *Government Auditing Standards*, and audit requirements as prescribed by the Division of Administration and Finance, Department of Education, State of New Jersey.

#### Purpose of this Report

The purpose of this report is solely to describe the scope of our testing of internal control and compliance and the results of that testing, and not to provide an opinion on the effectiveness of the Charter School's internal control or on compliance. This report is an integral part of an audit performed in accordance with *Government Auditing Standards* and audit requirements as prescribed by the Division of Administration and Finance, Department of Education, State of New Jersey, and federal and state awarding agencies and pass-through entities, in considering the Charter School's internal control and compliance. Accordingly, this communication is not suitable for any other purpose.

Respectfully submitted,

BOWMAN & COMPANY LLP Certified Public Accountants

& Consultants

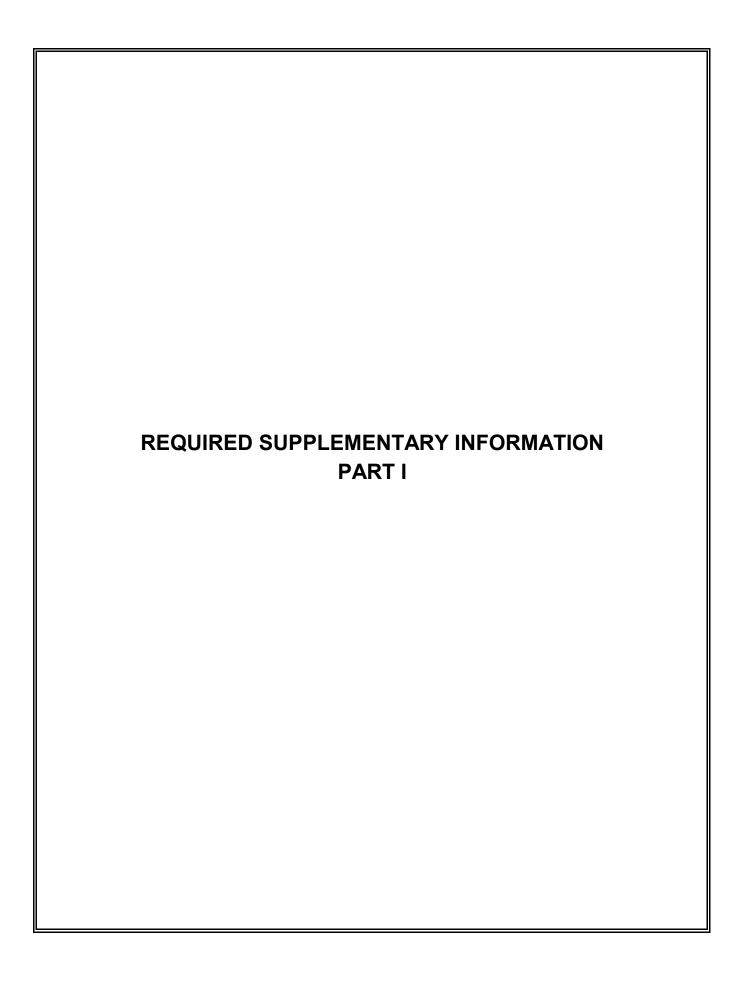
Scott P. Barron

Certified Public Accountant

Public School Accountant No. CS 02459

ownar Company LLP

Voorhees, New Jersey December 18, 2015



#### LEAP ACADEMY UNIVERSITY CHARTER SCHOOL, INC.

Management's Discussion and Analysis Fiscal Year Ended June 30, 2015 (Unaudited)

As management of the LEAP Academy University Charter School, Inc. (hereafter referred to as the "Charter School"), we offer readers of the Charter School's annual financial report this narrative overview and analysis of the financial activities for the fiscal year that ended on June 30, 2015. The intent of this discussion and analysis is to look at the Charter School's financial performance as a whole; readers should also review the information furnished in our letter of transmittal, notes to the basic financial statements, and financial statements to enhance their understanding of the Charter School's financial performance.

The Management's Discussion and Analysis (MD&A) is an element of Required Supplementary Information specified in the Governmental Accounting Standard Board's (GASB) Statement No. 34- Basic Financial Statements- and Management's Discussion and Analysis – for State and Local Governments issued in June 1999. Certain comparative information between the current fiscal year (2014-15) and the prior fiscal year (2013-14) is required to be presented in the MD&A.

#### FINANCIAL HIGHLIGHTS

- During the fiscal year ended June 30, 2015, the Charter School was required to implement Governmental Accounting Standard Board (GASB) Statement 68, Accounting and Financial Reporting for Pensions - an amendment of GASB Statement No. 27, and GASB 71, Pension Transition for Contributions Made Subsequent to the Measurement Date - an amendment of GASB Statement No. 68, see discussion below. In addition, the notes to the financial statements provide a more thorough discussion of the implementation of GASB 68 and GASB 71 and the effects on the financial statements.
- The net position of the Charter School, which represents the difference between the summation of assets and deferred outflows of resources, and the summation of liabilities and deferred inflows of resources, totaled \$3,640,047.82 at the close of the current fiscal year. Of this amount, \$3,490,274.60 represents net position of governmental activities and \$149,773.22 for Business-Type activities. At June 30, 2014, as restated, these were \$2,236,718.82 and zero respectively.
- LEAP Cramer Hill, LLC., a component unit of which LEAP Academy University Charter School, Inc. is the sole member, issued \$9,500,000.00 tax exempt and \$500,000.00 taxable Charter School Revenue Bonds during the fiscal year. The proceeds were utilized for (i) retrofitting a 12-story, approximately 73,000 square foot building to be used as a Pre K-12 school facility, (ii) refinancing a portion of a commercial loan used to acquire the building, (iii) funding capitalized interest on the Bonds during the construction period, (iv) funding a debt service fund, and (v) funding the costs of issuing the bonds. As a component unit, the financial activity of LEAP Cramer Hill, LLC. have been blended with the LEAP Academy University Charter School, Inc. in the Statement of Net Position and the Statement of Activities.
- As of the close of the current fiscal year, the Charter School's governmental funds reported combined ending fund balances of \$3,658,934.17, an increase of \$1,283,700.34, in comparison with the prior fiscal year combined ending fund balances which were \$2,375,233.83.
- During the fiscal year, the Charter School began two capital projects which are ongoing at the end of
  the fiscal year. The first was for the installation of a wireless network throughout the Charter School
  for \$105,000.00 which was financed by a term loan. The second capital project was for the
  replacement of flooring at the lower school. For this project, \$275,000.00 was appropriated and the
  Charter School obtained temporary financing for a portion of those costs in the amount of
  \$170,000.00. This Charter School expects to permanently finance this project during the subsequent
  fiscal year.

#### USING THIS COMPREHENSIVE ANNUAL FINANCIAL REPORT

This comprehensive annual financial report consists of a series of financial statements. The statement of net position and the statement of activities provide information about the activities of the Charter School as a whole and present a longer-term view of the Charter School's finances. Fund financial statements for the governmental activities tell how these services were financed in the short term as well as what remains for future spending. Fund financial statements also report the Charter School's operations in more detail than the government-wide statements by providing information about the Charter School's most significant funds.

#### Reporting the Charter School as a Whole

One of the most important questions asked about the Charter School's finances is, "Is the Charter School as a whole better off or worse off as a result of the fiscal year's activities?" The statement of net position and the statement of activities report information about the Charter School as a whole and about its activities in a way that helps answer this question.

These statements include *all* assets, deferred outflows of resources, liabilities, and deferred inflows of resources using the *accrual basis of accounting*, which is similar to the accounting used by most private-sector companies. In these statements, the financial activity of LEAP Cramer Hill, LLC and LEAP Academy University Charter School, Inc. are blended and transactions between the two are eliminated in the consolidated financial statements. All of the current fiscal year's revenues and expenses are taken into account regardless of when cash is received or paid.

These two statements report the Charter School's *net position* and changes in it. You can think of the Charter School's net position - which represents the difference between the summation of assets and deferred outflows of resources, and the summation of liabilities and deferred inflows of resources - as one way to measure the Charter School's financial health, or *financial position*. Over time, *increases or decreases* in the Charter School's net position is one indicator of whether its *financial health* is improving or deteriorating. You will need to consider other nonfinancial factors, however, such as changes in the Charter School's revenue base and the condition of the Charter School's capital assets, to assess the *overall health* of the Charter School.

#### Reporting the Charter School's Most Significant Funds

The fund financial statements provide detailed information about the most significant funds, not the Charter School as a whole. As such, the financial activity of the component unit, LEAP Cramer Hill, LLC., is not presented in the fund financial statements. A fund is a grouping of related accounts that is used to maintain control over resources that have been segregated for specific activities or objectives. The Charter School, like other state and local governments, uses fund accounting to ensure and demonstrate compliance with finance-related legal requirements. All of the funds of the Charter School can be divided into three categories: governmental funds, proprietary funds, and fiduciary funds.

Governmental funds - governmental funds are used to account for essentially the same functions reported as governmental activities in the government-wide financial statements. However, unlike government-wide financial statements, governmental fund financial statements focus on near-term inflows and outflows of spendable resources, as well as on balances of spendable resources available at the end of the fiscal year. Such information may be useful in evaluating a government's near-term financing requirements.

Because the focus of governmental funds is narrower than that of the government-wide financial statements, it is useful to compare the information presented for *governmental funds* with similar information presented for *governmental activities* in the government-wide financial statements. By doing so, readers may better understand the long-term impact of the government's near-term financing decisions. Both the governmental fund balance sheet and the governmental fund statement of revenues, expenditures, and changes in fund balances provide a reconciliation to facilitate this comparison between *governmental funds* and *governmental activities*.

#### USING THIS COMPREHENSIVE ANNUAL FINANCIAL REPORT (CONT'D)

Reporting the Charter School's Most Significant Funds (Cont'd)

The Charter School maintains three individual governmental funds. Information is presented separately in the governmental fund balance sheet and in the governmental fund statement of revenues, expenditures, and changes in fund balances for the general fund, special revenue fund, and capital projects fund, which are all considered to be major funds.

The Charter School adopts an annual budget for its general fund and special revenue fund. Budgetary comparison schedules have been provided to demonstrate compliance with these budgets.

*Proprietary Funds* - The Charter School maintains one type of proprietary fund; that being an enterprise fund. *Enterprise funds* are used to report the same functions presented as *business-type activities* in the government- wide financial statements. The Charter School uses an enterprise fund to account for its food service program.

Proprietary funds provide the same type of information as the government-wide financial statements, only in more detail. The proprietary fund financial statements provide information for the food service program and are considered to be a major fund.

Fiduciary Funds - fiduciary funds are used to account for resources held for the benefit of parties outside the government. Fiduciary funds are *not* reflected in the government-wide financial statements because the resources of those funds are *not* available to support the Charter School's own programs. The accounting used for fiduciary funds is much like that used for proprietary funds.

*Notes to the Financial Statements* - the notes provide additional information that is essential to a full understanding of the data provided in the government-wide and fund financial statements.

#### USING THIS COMPREHENSIVE ANNUAL FINANCIAL REPORT (CONT'D)

#### THE CHARTER SCHOOL AS A WHOLE

Table A-1 provides a summary of the Charter School's net position for fiscal years 2015 and 2014.

		Table A-1					
	Govern	ım ental	Busines	s-Type			
	Activ	<u>rities</u>	Activ	<u>Activities</u>		<u>Total</u>	
	<u>2015</u>	<u>2014</u>	<u>2015</u>	<u>2014</u>	<u>2015</u>	<u>2014</u>	
Current and Other Assets	\$ 6,833,282.83	\$ 3,802,124.54	\$ 218,793.10	\$ 51,882.20	\$ 7,052,075.93	\$3,854,006.74	
Capital Assets	31,476,111.62	24,888,997.04	149,773.22	156,306.00	31,625,884.84	25,045,303.04	
Capital 7133cts	01,470,111.02	24,000,007.04	140,770.22	100,000.00	01,020,004.04	20,040,000.04	
Total Assets	38,309,394.45	28,691,121.58	368,566.32	208,188.20	38,677,960.77	28,899,309.78	
Deferred Outflows of Resources -							
Related to Pensions	424,245.00				424,245.00		
Long-term Liabilities	32,272,172.88	18,577,023.18			32,272,172.88	18,577,023.18	
Other Liabilities	2,494,068.97	2,348,627.58	218,793.10	208,188.20	2,712,862.07	2,556,815.78	
Total Liabilities	34,766,241.85	20,925,650.76	218,793.10	208,188.20	34,985,034.95	21,133,838.96	
Deferred Inflows of Resources -							
Related to Pensions	\$ 477,123.00				477,123.00		
Net Position							
Net Investment in Capital Assets	3,866,545.72	\$ 5,564,897.49	\$ 149,773.22	\$ 156,306.00	\$ 4,016,318.94	\$5,721,203.49	
Restricted	2,895,846.81	1,130,605.96			2,895,846.81	1,130,605.96	
Unrestricted	(3,272,117.93)	1,069,967.37		(156,306.00)	(3,272,117.93)	913,661.37	
	3,490,274.60	7,765,470.82	149,773.22		3,640,047.82	7,765,470.82	
Restatement to Record the Charter School's							
Net Pension Liability and Pension Related							
Deferred Outflows of Resources per GASB 6	58	(5,528,752.00)				(5,528,752.00)	
Total Net Position	\$ 3,490,274.60	\$ 2,236,718.82	\$ 149,773.22	\$ -	\$ 3,640,047.82	\$2,236,718.82	

Table A-2 provides an illustration of the impact of the Charter School's Net Position for the implementation of GASB 68.

<u>Table A-2</u> Statement of Net Position - Effect of Pension Related Items

	June 30, 2015	June 30, 2014	<u>Change</u>	% Change
Deferred Outflow's Related to Pensions	\$ 424,245.00		\$424,245.00	100%
Less: Net Pension Liability	(5,223,857.00)	\$(5,528,752.00)	304,895.00	-5.51%
Less: Deferred Inflows Related to Pensions	(477,123.00)		(477,123.00)	-100%
	\$(5,276,735.00)	\$(5,528,752.00)	\$252,017.00	-5.51%

#### USING THIS COMPREHENSIVE ANNUAL FINANCIAL REPORT (CONT'D)

THE CHARTER SCHOOL AS A WHOLE (CONT'D)

Table A-3 reflects changes in net position for fiscal years 2015 and 2014.

## Table A-3 Change in Net Position Governmental and Business-Type Activities For the Fiscal Years Ended June 30, 2015 and 2014

	Governmental		Busines	ss-Type		
	<u>A ctivities</u>		Activ	<u>rities</u>	<u>T c</u>	<u>otal</u>
	<u>2015</u>	<u>2014</u>	<u>2015</u>	<u>2014</u>	<u>2015</u>	<u>2014</u>
Revenues						
Program revenues:						
Charges for services			\$ 243,269.52	\$ 126,754.65	\$ 243,269.52	\$ 126,754.65
Operating Grants and						
Contributions	\$ 3,750,804.89	\$ 2,913,464.88	975,403.52	917,782.55	4,726,208.41	3,831,247.43
Capital Grants and Contributions						
General revenues:						
Equalization Aid/Local Levy						
State and Local Share	18,564,339.00	17,502,834.00			18,564,339.00	17,502,834.00
Categorical Aid and Other State						
and Federal Aid not Restricted	910,395.00	1,004,955.85			910,395.00	1,004,955.85
Investment Earnings	3,765.44	58,290.26	30.70	28.13	3,796.14	58,318.39
Miscellaneous Income	846,426.63	170,033.56			846,426.63	170,033.56
Transfers	(175,921.11)	(188,671.98)	175,921.11	188,671.98		
Total revenues	23,899,809.85	21,460,906.57	1,394,624.85	1,233,237.31	25,294,434.70	22,694,143.88
Expenses						
Instruction	8,092,058.48	8,377,052.13			8,092,058.48	8,377,052.13
Adminstration	7,950,283.88	6,804,647.11			7,950,283.88	6,804,647.11
Support Services:	5,261,626.38	4,593,787.61			5,261,626.38	4,593,787.61
Interest on Long Term Debt	1,342,285.33	841,420.17			1,342,285.33	841,420.17
Food Services			1,244,851.63	1,145,665.68	1,244,851.63	1,145,665.68
Total Expenses	22,646,254.07	20,616,907.02	1,244,851.63	1,145,665.68	23,891,105.70	21,762,572.70
Net Increase/(Decrease) in Net Position	1,253,555.78	843,999.55	149,773.22	87,571.63	1,403,329.00	931,571.18
Beginning Net Position	2,236,718.82	6,921,471.27		(87,57163)	2,236,718.82	6,833,899.64
Ending Net Position, Prior to Restatement	3,490,274.60	7,765,470.82	149,773.22		3,640,047.82	7,765,470.82
Restatement to Record the Charter School's						
Net Pension Liability and Pension Related						
Deferred Outflows of Resources per GASB 68		(5,528,752.00)				(5,528,752.00)
Net Position June 30	\$ 3,490,274.60	\$ 2,236,718.82	\$ 149,773.22	\$ -	\$ 3,640,047.82	\$ 2,236,718.82

#### USING THIS COMPREHENSIVE ANNUAL FINANCIAL REPORT (CONT'D)

THE CHARTER SCHOOL AS A WHOLE (CONT'D)

Table A-4 reflects the total cost of services in the governmental activities and the net cost offset with program revenues for fiscal years 2015 and 2014.

<u>Table A-4</u>
LEAP Academy University Charter School, Inc.
Net Cost of Governmental Activities

		<u>20</u>	<u>15</u>	<u>2014</u>		
		<b>Total Cost</b>	Net Cost	<b>Total Cost</b>	Net Cost	
Governmental Activities:	Source	of Services	of Services	of Services	of Services	
Instruction	A-2	\$ 8,092,058.48	\$ 7,426,670.57	\$ 8,377,052.13	\$ 7,582,459.92	
Adminstration	A-2	7,950,283.88	5,633,034.85	6,804,647.11	5,792,613.59	
Support Services	A-2	5,261,626.38	4,493,458.43	4,593,787.61	3,486,948.46	
Interest on Long Term Debt	A-2	1,342,285.33	1,342,285.33	841,420.17	841,420.17	
	•	_				
<b>Total Governmental Activities</b>		\$22,646,254.07	\$18,895,449.18	\$20,616,907.02	\$17,703,442.14	

#### **Governmental Activities**

In the governmental activities, total assets increased by \$9,618,272.87. The overall cash position increased by \$3,168,344.99 since June 30, 2014. Deferred outflows increased \$424,245.00 as a result of the Charter School's implementation of GASB 68 for its participation in various pension plans. In addition, during the fiscal year 2015, capital assets (net) increased by \$6,587,114.58 as a result of the building project for which LEAP Cramer Hill, LLC., issued \$10,000,000.00 in Charter School Revenue Bonds.

Total liabilities increased by \$13,840,591.09. The chief reason was from the net increases in noncurrent liabilities: bonds payable \$9,697,992.83; mortgage payable (\$1,743,865.48); loans payable \$95,768.80; capital leases \$235,570.20; compensated absences (\$2,992.85) and net pension liability (\$304,895.00).

Deferred inflows of resources increased by \$477,123.00 as a result of the Charter School's implementation of GASB 68 for its participation in various pension plans.

At June 30, 2015, net position was \$3,490,274.60. At June 30, 2014, net position was \$2,236,718.82 as restated.

The largest portion of net position (111%), \$3,866,545.72 is the Charter School's net investment in capital assets. This component represents capital assets, net of accumulated depreciation, and net of outstanding balances of borrowings used for the acquisition, construction, or improvement of those assets. The Charter School uses these assets to provide educational services to students; consequently, these assets are not available for future spending. Although the Charter School's investment in its capital assets is reported net of related debt, it should be noted that the resources needed to repay this debt must be provided from sources since the capital assets themselves cannot be used to liquidate these liabilities.

An additional component of the Charter School's net position, or (62%), represents resources that are restricted, which totaled \$2,895,846.81. These amounts consist of amounts restricted for debt service, capital projects, grant expenditures and other restricted purposes.

#### USING THIS COMPREHENSIVE ANNUAL FINANCIAL REPORT (CONT'D)

THE CHARTER SCHOOL AS A WHOLE (CONT'D)

#### **Governmental Activities (Cont'd)**

The third and final component of net position is unrestricted. This component represents resources and uses that do not meet the criteria of the aforementioned two components of net position. At the end of the current fiscal year, the Charter School's unrestricted net position was a deficit of (\$3,272,117.93), or -94%.

During fiscal year 2015, the Charter School's total revenues increased by \$2,438,903.28, increasing from \$21,460,906.57 in fiscal year 2014 to \$23,899,809.85 in fiscal year 2015. The net increase in total revenues is largely attributable to the following:

- Increased enrollment resulted in increases in the Local Levy Equalization Aid by \$1,061,505.00. This revenue source represents the largest portion of total revenue or 78%.
- Increased grants and contributions by \$837,340.01 that include the recognition of on-behalf revenues for TPAF pension and social security paid by the state. This revenue source represents 16% of total revenues.
- Increased miscellaneous revenues by \$676,393.07 which are primarily revenues earned by LEAP Cramer Hill, LLC. This revenue source represents 4% of total revenues.
- Categorical aid and other state and federal unrestricted sources decreased (\$94,560.85) and were 4% of total revenues.
- Investment earnings decreased (\$54,524.82) and were less than 1% of total revenues.

During fiscal year 2015, the Charter School's total expenses increased by \$2,029,347.05, increasing from \$20,616,907.02 in fiscal year 2014 to \$22,646,254.07 in fiscal year 2015.

- Administration expenditures increased by \$1,145,636.77. The expenses related to employee benefits, pension costs including the recognition of TPAF on-behalf pension and social security paid by the state are included in administration expenditures.
- Support service expenditures increased by \$667,838.77.
- Interest on long-term debt increased by \$500,865.16.
- Expenditures for instruction decreased (\$284,993.65).

#### **Business-Type Activities**

In the business-type activities, total assets increased by \$160,378.12. The cash position increased by \$11,566.22. Accounts receivable increased \$66,753.25. Capital assets net of accumulated depreciation decreased by \$6,532.78.

Liabilities which included accounts payable increased by \$10,604.90.

At June 30, 2015, net position was \$149,773.22 for the net investment in capital assets. At June 30, 2014, net position was zero.

For 2015, business-type revenues were \$1,394,624.85, a13% increase over the 2014 revenues which were \$1,233,237.31.

#### USING THIS COMPREHENSIVE ANNUAL FINANCIAL REPORT (CONT'D)

THE CHARTER SCHOOL AS A WHOLE (CONT'D)

#### **Business-Type Activities**

The largest source of business-type revenues (70%) were for operating grants \$975,403.52. These were \$917,782.55 in 2014. Charges for services were \$243,269.52 (17%) in 2015. Charges for services in 2014 were \$126,754.65.

Expenditures for business-type activities were \$1,244,851.63 in 2015, an increase of \$99,185.95 over expenditures of \$1,145,665.68 in 2014.

#### THE CHARTER SCHOOL'S FUNDS

#### Governmental Funds

As the Charter School completed the fiscal year, its governmental funds reported a *combined* fund balance of \$3,658,934.17, which is greater than last fiscal year's total of \$1,283,700.34. Of the aforementioned combined ending fund balances, an unassigned deficit fund balance existed in the amount of (\$169,694.63) in the Capital Projects Fund and an unassigned fund balance of \$1,275,372.38 the General Fund. The remainder of fund balance is restricted, committed or assigned to indicate that it is not available for new spending because it has already been earmarked as follows: (1) restricted for debt service reserve \$412,752.51, (2) restricted for sinking fund reserve \$1,097,546.66, (3) restricted for a state mandated reserve \$75,249.14, (4) restricted for local grants in the special revenue fund \$11,041.96, (5) committed for fiscal year-end encumbrances \$857,436.99 and (6) assigned for fiscal year-end encumbrances. As mentioned previously, the financial activity of LEAP Cramer Hill, LLC., of which LEAP Academy University Charter School, Inc. is the sole member are not included in the fund financial statements.

General Fund - The general fund is the general operating fund of the Charter School and is used to account for the inflows and outflows its of financial resources. The acquisition of certain capital assets, such as equipment, is accounted for in the general fund when it is responsible for the financing of such expenditures. At the end of the current fiscal year, the Charter School has an unassigned fund balance in the general fund of \$1,275,372.38.

During the current fiscal year, the fund balance of the Charter School's general fund increased by \$1,447,162.34. The primary factor affecting the fund balance of the general fund is as follows:

- Revenues increased by \$1,219,101.89 from \$19,678,826.63 in 2014 to \$20,897,928.52 in 2015.
   This was primarily from Equalization Aid increases and the recognition of revenues for TPAF onbehalf pension and social security.
- Expenditures increased from fiscal year 2014 by \$407,713.34; the expenditures under support services, mainly salaries were the primary reason for the increase.

Special Revenue Fund - The special revenue fund is used to account for and report the proceeds of specific revenue sources, such as state or federal government grants, that are restricted or committed to expenditure for specified purposes other than debt service or capital projects. Fiscal year 2015 activity resulted from the Charter School administering and operating programs funded by the following federal awards: Title I, Part A; Title II, Part A, Title III; I.D.E.A. Part B, Basic; Race to the Top, edConnectNJ and Farm to School Gran and some local awards. Total revenues were \$1,433,555.86 and total expenditures were \$1,427,323.23 from these programs which are less than the revenues and expenditures of the previous fiscal year of \$1,901,431.36 and \$1,896,622.03 respectively.

#### USING THIS COMPREHENSIVE ANNUAL FINANCIAL REPORT (CONT'D)

THE CHARTER SCHOOL'S FUNDS (CONT'D)

Governmental Funds (Cont'd)

Capital Projects Fund - The capital projects fund is used to account for and report financial resources that are restricted, committed, or assigned to expenditures for capital outlays, including the acquisition or construction of capital facilities and other capital assets, other than those financed by proprietary funds. The financial resources are derived from loans obtained for the specific capital purposes.

For the fiscal year ended June 30, 2015, the Charter School had revenues and other financing sources that totaled \$105,000.00 from a term loan from ABCO Federal Credit Union. There were expenditures in the amount of \$274,694.63 for wireless network installation and the replacement of flooring in the lower school. The flooring project was funded by temporary financing and resulting in an unrestricted deficit in the capital projects fund of (\$169,694.63).

#### **Proprietary Funds**

Food Service Fund - as the Charter School completed the fiscal year, the Charter School's total net position of the food service fund was \$149,773.22, which was comprised of \$149,773.22 of net investment in capital assets and zero unrestricted net position. During the fiscal year, the net position of the food service fund decreased by \$149,773.22 as a result of the funding of the overall deficit in net position.

#### General Fund Budgetary Highlights

During the fiscal year, the Charter School had a budget modification mainly for increases in revenues from students' district of residence. The final revenue anticipated was \$19,739,639.36, an increase of \$1,070,504.36 over the original anticipated revenue of \$18,669,135.00. Total budgeted revenues realized equaled \$20,897,925.52, which was \$1,158,289.16 in excess of the budget estimate, thus replenishing fund balance. This excess was mainly attributable to the Charter School's on-behalf T.P.A.F. pension contributions (normal cost and post-retirement medical) and reimbursed T.P.A.F. social security contributions, which totaled \$762,162.00 and \$529,892.03, respectively.

The final budgetary basis expenditure appropriation estimate was \$19,712,366.24, which is an increase of \$503,899.56 over the original budgeted estimate. Actual expenditures not including the other financing uses were \$19,719,119.52 and in excess of the final budget estimate by \$6,753.28. Since expenditures include the amounts recorded for T.P.A.F. social security contributions and T.P.A.F. pension contributions mentioned under revenue above which are not budgeted, this excess is not an overexpenditure of any appropriations.

#### Special Revenue Fund Budgetary Highlights

Differences between the original budget and the final modified budget totaled \$399,738.37 (increase in budgeted revenues and appropriations). The modifications resulted from approved increases in federal awards which were not known at the time the annual budget was adopted.

#### CAPITAL ASSET AND DEBT ADMINISTRATION

#### Capital Assets

The Charter School's capital asset balance for its governmental and business-type activities as of June 30, 2015 amounted to a historical cost of \$42,654,747.56, or \$31,625,884.84 net of accumulated depreciation (see Table A-5). This balance of capital assets includes land, construction in progress, buildings and building improvements, equipment and vehicles. Net capital assets increased by \$6,580,581.80 in fiscal year 2015 from fiscal year 2014; primarily from the building project that is ongoing in with LEAP Cramer Hill, LLC.

#### USING THIS COMPREHENSIVE ANNUAL FINANCIAL REPORT (CONT'D)

CAPITAL ASSET AND DEBT ADMINISTRATION (CONT'D)

### <u>Table A-5</u> Capital Assets (Net of Accumulated Depreciation) As of June 30, 2015 and 2014

	Governmental		Business	s-Type			
	<u>A ctiv</u>	<u>ities</u>	<u>A ctivi</u>	ties	<u>Total</u>		
	2015	<u>2014</u>	<u>2015</u>	<u>2014</u>	<u>2015</u>	<u>2014</u>	
Land	\$ 1,122,010.00	\$ 1,122,010.00			\$ 1,122,010.00	\$ 1,122,010.00	
Construction in Progress	7,529,468.50	163,394.04			7,529,468.50	163,394.04	
Buildings & Bldg Improvements	30,559,211.00	30,559,211.00			30,559,211.00	30,559,211.00	
Equipment	2,976,262.51	2,707,829.00	\$ 276,680.55	\$ 267,963.00	3,252,943.06	2,975,792.00	
Vehicles	191,115.00	191,115.00			191,115.00	191,115.00	
Total Capital Assets	42,378,067.01	34,743,559.04	276,680.55	267,963.00	42,654,747.56	35,011,522.04	
Less: Accumulated Depreciation	(10,901,955.39)	(9,854,562.00)	(126,907.33)	(111,657.00)	(11,028,862.72)	(9,966,219.00)	
Net Capital Assets	\$ 31,476,111.62	\$24,888,997.04	\$ 149,773.22	\$ 156,306.00	\$ 31,625,884.84	\$25,045,303.04	

The primary factors affecting the net increase in net capital assets are as follows:

- Construction in progress from ongoing projects of LEAP Academy University Charter School, Inc. and LEAP Cramer Hill, LLC. increased \$7,366,074.46
- A capital lease for computer equipment in the amount of \$268,433.51 was among the increases in capital assets for the fiscal year.
- Combined depreciation expense for governmental and business-type activities was \$1,062,643.72 for the fiscal year.

Additional information on the Charter School's capital assets can be found in note 5.

#### Long-term Debt

General Obligation Bonds. At the end of the current fiscal year, the Charter School had \$6,150,000.00 in general obligation bonds; \$10,007,992.83 in charter school revenue bonds (including an unamortized premium on issuance of \$7,992.83) outstanding, a net increase of \$9,697,992.83 from last fiscal year.

Mortgage Payable. At the end of the current fiscal year, the Charter School had a balance \$1,111,304.03 in mortgage payable; a decrease of \$1,743,865.48 from last fiscal year. This decrease includes the payoff of an existing mortgage with bond proceeds issued by LEAP Cramer Hill, LLC.

Loans Payable. At the end of the current fiscal year, the Charter School had a balance \$10,095,768.80 in loans payable; a net increase of \$95,768.80 from last fiscal year. The net increase is for a loan obtained from ABCO Federal Credit Union to finance the installation of a wireless network.

Capital Leases. At the end of the current fiscal year, the Charter School had capital leases totaling \$244,500.24 outstanding, an increase of \$235,570.20 from last fiscal year.

#### USING THIS COMPREHENSIVE ANNUAL FINANCIAL REPORT (CONT'D)

CAPITAL ASSET AND DEBT ADMINISTRATION (CONT'D)

Long-term Debt (Cont'd)

Compensated Absences. At the end of the current fiscal year, the Charter Schools had an \$83,150.98 liability for compensated absences, a decrease of \$2,992.85 from last fiscal year.

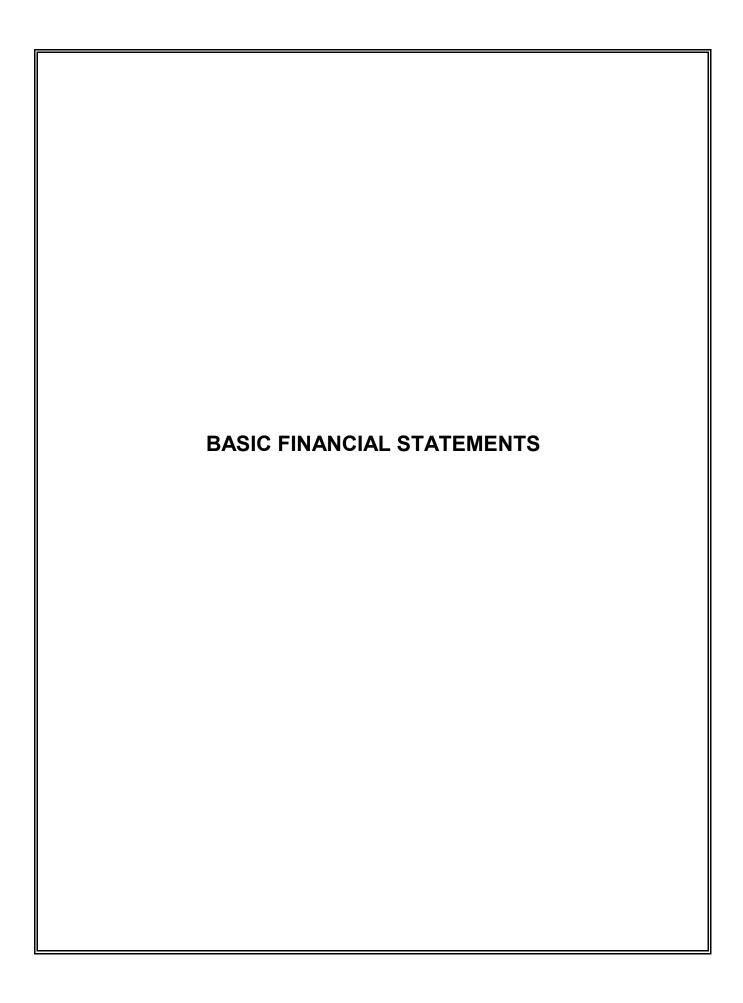
*Net Pension Liability.* At the end of the current fiscal year, the Charter Schools had a \$5,223,857.00 liability for its proportionate share of the net pension liability in the Public Employees' Retirement System.

#### THE FUTURE OUTLOOK

The Charter School maintained its budget through the revenue received from students' districts of residence for their equalization aid/local levy state and local share categorical aid specific for their students and from federal aid and miscellaneous revenue sources. Approximately 83% of total revenue is from the local and state levy, 4% is from categorical aid, 6% from other state aid, 7% is from federal sources and 1% from other local sources.

#### CONTACTING THE CHARTER SCHOOL'S FINANCIAL MANAGEMENT

This financial report is designed to provide our parents, investors, and creditors with a general overview of the Charter School's finances and to show the Charter School's accountability for the money it receives. If you have any questions about this report or need additional information, contact the School Business Administrator, at LEAP Academy University Charter School, 130 North Broadway, Camden, New Jersey 08102.



GOVERNMENT-WIDE FINANCIAL STATEMENTS

24300 Exhibit A-1

# LEAP ACADEMY UNIVERSITY CHARTER SCHOOL, INC.

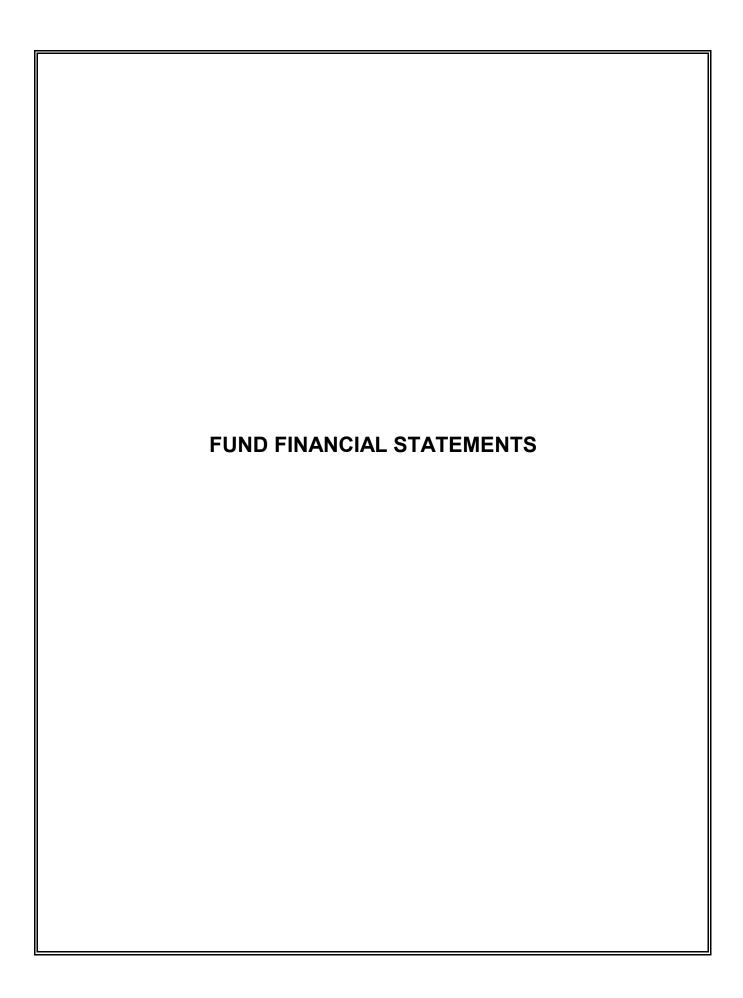
Statement of Net Position June 30, 2015

ASSETS:	Governmental <u>Activities</u>	Business-Type <u>Activities</u>	<u>Total</u>
Cash and Cash Equivalents Receivables Internal Balances	\$ 2,440,130.82 628,439.02 12,097.46	\$ 17,262.20 200,012.21 (12,097.46)	\$ 2,457,393.02 828,451.23
Restricted Cash and Cash Equivalents: Deposits Held for Debt Service Deposits Held for Capital Projects Deposits Held for Long-Term Reserves	569,143.63 1,237,909.17 1,945,562.73		569,143.63 1,237,909.17 1,945,562.73
Inventories Capital Assets, net	31,476,111.62	13,616.15 149,773.22	13,616.15 31,625,884.84
Total Assets	38,309,394.45	368,566.32	38,677,960.77
DEFERRED OUTFLOWS OF RESOURCES:			
Related to Pensions (Note 9)	424,245.00		424,245.00
LIABILITIES:			
Accounts Payable Loans Payable Payable to Federal Government Payable to Local Government Unearned Revenue Accrued Interest Payable Noncurrent Liabilities:	1,380,848.23 169,413.46 13,897.00 1,185.52 150.00 284,173.76	218,793.10	1,599,641.33 169,413.46 13,897.00 1,185.52 150.00 284,173.76
Due within One Year  Due beyond One Year	644,401.00 32,272,172.88		644,401.00 32,272,172.88
Total Liabilities	34,766,241.85	218,793.10	34,985,034.95
DEFERRED INFLOWS OF RESOURCES:			
Related to Pensions (Note 9)	477,123.00		477,123.00
NET POSITION:			
Net Investment in Capital Assets Restricted for: Debt Service Capital Projects Special Revenue Fund Other Purposes Unrestricted (Deficit)	3,866,545.72 2,174,825.98 610,729.33 11,041.96 99,249.54 (3,272,117.93)	149,773.22	4,016,318.94 2,174,825.98 610,729.33 11,041.96 99,249.54 (3,272,117.93)
Total Net Position	\$ 3,490,274.60	\$ 149,773.22	\$ 3,640,047.82

#### LEAP ACADEMY UNIVERSITY CHARTER SCHOOL, INC.

Statement of Activities
For the Fiscal Year Ended June 30, 2015

			Program Revenues			Net (Expense) Revenue and Changes in Net Position	1
Functions / Programs	<u>Expenses</u>	Charges for <u>Services</u>	Operating Grants and Contributions	Capital Grants and <u>Contributions</u>	Governmental Activities	Business-Type <u>Activities</u>	<u>Total</u>
Governmental Activities: Instruction Administation Support Services Interest on Long-Term Debt	\$ 8,092,058.48 7,950,283.88 5,261,626.38 1,342,285.33		\$ 665,387.91 2,317,249.03 768,167.95		\$ (7,426,670.57) (5,633,034.85) (4,493,458.43) (1,342,285.33)		\$ (7,426,670.57) (5,633,034.85) (4,493,458.43) (1,342,285.33)
Total Governmental Activities	22,646,254.07		3,750,804.89		(18,895,449.18)	<del></del>	(18,895,449.18)
Business-Type Activities: Food Service	1,244,851.63	\$ 243,269.52	975,403.52			\$ (26,178.59)	(26,178.59)
Total Business-Type Activities	1,244,851.63	243,269.52	975,403.52		<del>-</del>	(26,178.59)	(26,178.59)
Total Primary Government	\$ 23,891,105.70	\$ 243,269.52	\$ 4,726,208.41		(18,895,449.18)	(26,178.59)	(18,921,627.77)
General Revenues: Local Levy - Equalization Aid - Local and State Share Categorical Aid and Other Federal and State Aid - Not Restricted Investment Earnings Restricted Interest Earnings Miscellaneous Income Transfers					18,564,339.00 910,395.00 2,785.04 980.40 846,426.63 (175,921.11)	30.70 175,921.11	18,564,339.00 910,395.00 2,815.74 980.40 846,426.63
Total General Revenues and Transfers					20,149,004.96	175,951.81	20,324,956.77
Change in Net Position					1,253,555.78	149,773.22	1,403,329.00
Net Position July 1 Prior Period Adjustment (Note 22)					7,765,470.82 (5,528,752.00)		7,765,470.82 (5,528,752.00)
Net Position July 1 (Restated)					2,236,718.82		2,236,718.82
Net Position June 30					\$ 3,490,274.60	\$ 149,773.22	\$ 3,640,047.82



# LEAP ACADEMY UNIVERSITY CHARTER SCHOOL, INC.

Governmental Funds Balance Sheet June 30, 2015

	General <u>Fund</u>	Special Revenue <u>Fund</u>	Capital Projects <u>Fund</u>	Total Governmental <u>Funds</u>
ASSETS:				
Cash and Cash Equivalents Deposits Held for Debt Service Deposits Held for Long-Term Reserves Due from Other Funds:	\$ 2,352,951.77 412,752.51 1,172,795.80		\$ 0.01	\$ 2,352,951.78 412,752.51 1,172,795.80
General Fund Special Revenue Fund Food Service Enterprise Fund Intergovernmental Accounts Receivable:	220,896.70 27,231.42		27,238.82	27,238.82 220,896.70 27,231.42
Federal		\$468,124.90		468,124.90
State Accounts Receivable - Other	25,280.66 254,472.01	6,000.00		25,280.66 260,472.01
Total Assets	\$ 4,466,380.87	\$474,124.90	\$ 27,238.83	\$ 4,967,744.60
LIABILITIES AND FUND BALANCES:				
Liabilities: Accounts Payable Loans Payable	\$ 597,235.27	\$ 213,005.28	\$ 27,520.00 169,413.46	\$ 837,760.55 169,413.46
Payable to Other Funds: General Fund Capital Projects Fund	27,238.82	220,896.70		220,896.70 27,238.82
Fiduciary Fund Food Service Enterprise Fund Intergovernmental Accounts Payable:	23,134.42	15,133.96		23,134.42 15,133.96
Federal Government Other LEAs - State Aid Unearned Revenue	1,185.52	13,897.00 150.00		13,897.00 1,185.52 150.00
Total Liabilities	648,794.03	463,082.94	\$ 196,933.46	1,308,810.43
Fund Balances: Restricted:				
Debt Service Reserve	412,752.51			412,752.51
Sinking Fund Reserve State Mandated Reserve	1,097,546.66 75,249.14			1,097,546.66 75.249.14
Special Revenue Fund	70,240.14	11,041.96		11,041.96
Committed:	057 400 00			057 400 00
Other Purposes Assigned:	857,436.99			857,436.99
Other Purposes	99,229.16			99,229.16
Unassigned: General Fund Capital Projects	1,275,372.38		(169,694.63)	1,275,372.38 (169,694.63)
Total Fund Balances	3,817,586.84	11,041.96	(169,694.63)	3,658,934.17
Total Liabilities and Fund Balances	\$ 4,466,380.87	\$474,124.90	\$ 27,238.83	

# LEAP ACADEMY UNIVERSITY CHARTER SCHOOL, INC.

Governmental Funds Balance Sheet June 30, 2015

	General <u>Fund</u>	Special Revenue <u>Fund</u>	Capital Projects <u>Fund</u>	Total Governmental <u>Funds</u>
Amounts reported for <i>governmental activities</i> in the statement of net position (A-1) are different because:				
Capital assets used in governmental activities are not financial resources and therefore are not reported in the funds. The cost of the assets is \$42,378,067.01, and the accumulated depreciation				
is \$10,901,955.39.				\$ 31,476,111.62
Accrued interest payable is not due and payable in the current period and therefore is not reported as liabilities in the funds.				(284,173.76)
Long-term liabilities, including bonds payable, are not due and payable in the current and therefore are not reported as liabilities in the funds.	period			(27,692,716.88)
In accordance with GASB 61, which requires the blended reporting of the Charter Sc LEAP Cramer Hill, LLC, balances maintained by the component unit would be reportatement of net position:	•			
Cash Balances				2,254,246.26
Accounts Receivable Accounts Payable				78,511.45 (259,974.26)
In accordance with GASB 61, which requires the blended reporting of the Charter Sc LEAP Cramer Hill, LLC, all accounts receivable or accounts payable between the cl				(222.272.20)
the component unit would be eliminated.				(203,950.00)
Net Pension Liability				(5,223,857.00)
Accounts Payable related to the April 1, 2016 Required PERS pension contribution that is not to be liquidated with current financial resources.				(259,979.00)
Deferred Outflows of Resources - Related to Pensions				424,245.00
Deferred Inflows of Resouces - Related to Pensions				(477,123.00)
Net position of governmental activities				\$ 3,490,274.60
The accompanying Notes to Financial Statements are an integral part of this statement	t.			

#### LEAP ACADEMY UNIVERSITY CHARTER SCHOOL, INC.

Governmental Funds

Statement of Revenues, Expenditures, and Changes in Fund Balances For the Fiscal Year Ended June 30, 2015

	General <u>Fund</u>	Special Revenue <u>Fund</u>	Capital Projects <u>Fund</u>	Total Governmental <u>Funds</u>
REVENUES:				
Local Sources: Equalization Aid -Local and State Share Categorical Aid Revenue from Other Sources State Sources Federal Sources	\$ 18,564,339.00 875,400.00 131,140.49 1,292,054.03 34,995.00	\$ 10,095.00 1,423,460.86		\$ 18,564,339.00 875,400.00 141,235.49 1,292,054.03 1,458,455.86
Total Revenues	20,897,928.52	1,433,555.86		22,331,484.38
EXPENDITURES:				
Instruction Administration Support Services Capital Outlay	6,527,375.59 7,695,373.27 4,179,884.05 1,316,486.61	659,155.28 768,167.95	\$ 274,694.63	7,186,530.87 7,695,373.27 4,948,052.00 1,591,181.24
Total Expenditures	19,719,119.52	1,427,323.23	274,694.63	21,421,137.38
Excess (Deficiency) of Revenues over Expenditures	1,178,809.00	6,232.63	(274,694.63)	910,347.00
OTHER FINANCING SOURCES (USES): Loan Proceeds Assets Acquired by Capital Lease Recovery and Adjustments for Prior Year Special Revenue Fund Activity Transfer to Fund Deficit in Food Service Enterprise Fund	268,433.51 (125,697.68) (175,921.11)		105,000.00	105,000.00 268,433.51 (125,697.68) (175,921.11)
Deposits Held for Sinking Fund: Sinking Fund Deposits Interest on Sinking Fund Deposits Deposits Held for Debt Service:	292,235.04 718.75			292,235.04 718.75
Interest Earn on Deposit Held for Debt Service Interest on Bonds Deposited Bond Principal Deposited Payment of Interest on Bonds by Trustee Payment of Bond Principal by Trustee	26.97 276,579.64 323,748.22 (281,770.00) (310,000.00)			26.97 276,579.64 323,748.22 (281,770.00) (310,000.00)
Total Other Financing Sources and Uses	268,353.34		105,000.00	373,353.34
Net Change in Fund Balances	1,447,162.34	6,232.63	(169,694.63)	1,283,700.34
Fund Balance July 1	2,370,424.50	4,809.33		2,375,233.83
Fund Balance June 30	\$ 3,817,586.84	\$ 11,041.96	\$ (169,694.63)	\$ 3,658,934.17

#### LEAP ACADEMY UNIVERSITY CHARTER SCHOOL, INC.

Reconciliation of the Statement of Revenues, Expenditures, and Changes in Fund Balances of Governmental Funds to the Statement of Activities For the Fiscal Year Ended June 30, 2015

Total Net Change in Fund Balances - Governmental Funds 1.283.700.34 Amounts reported for governmental activities in the statement of activities (A-2) are different because: Capital outlays are reported in governmental funds as expenditures. However, in the statement of activities, the cost of those assets is allocated over their estimated useful lives as depreciation expense. This is the amount by which capital outlays exceeded depreciation in the period. (1,047,393.39) Depreciation Expense Capital Outlays (B-2) 1,591,181.24 Less: Capital Outlay expensed in accordance with Charter School Policy (149,666.51) Less: Principal on Debt, Sinking Fund and Debt Service Fund Deposits (Included on B-2) (898, 386.59)543,128.14 (504,265.25) Repayment of principal on long-term debt is an expenditure in the governmental funds, but the repayment reduces long-term liabilities in the statement of net position and is not reported in the statement of activities. 592,403.33 Proceeds from the issuance of debt is an increase to fund balance in the government funds, but the receipt increases long-term liabilities in the statement of net position and is not reported in the statement (373,433.51)In the statement of activities, interest on long-term debt is accrued, regardless of when due. In the governmental funds, interest is reported when due. The accrued interest is an decrease in the reconciliation. (-) (519,875.75)The adoption of GASBS 61 requires the reporting of the Charter School's component unit, LEAP Cramer Hill, LLC, as a blended component unit on the statement of activities. Revenue and expenditure activity is not reported in the governmental funds. 509,999.37 In accordance with GASB 61, which requires the blended reporting of the Charter School's component unit, LEAP Cramer Hill, LLC, all revenue and expenditure transactions between the charter school and the component unit would be eliminated. 269,996.40 In the statement of activities, certain operating expenses, e.g., compensated absences (vacations) are measured by the amounts earned during the year. In the governmental funds, however, expenditures for these items are reported in the amount of financial resources used (paid). When the earned amount exceeds the paid amount, the difference is reduction in the reconciliation (-);when the paid amount exceeds the earned amount the difference is an addition to the reconciliation (+). 2,992.85 Governmental funds report School District pension contributions as expenditures. However in the statement of activities, the cost of pension benefits earned is reported as pension expense. This is the amount by which pension benefits earned exceeded the School District's pension contributions in the current period. (7,962.00)1,253,555.78 Change in Net Position of Governmental Activities

# LEAP ACADEMY UNIVERSITY CHARTER SCHOOL, INC.

Proprietary Funds Statement of Net Position June 30, 2015

	Enterp	ype Activities - orise Fund I Service
ASSETS:		
Current Assets:		
Cash	\$	17,262.20
Accounts Receivable:		1 100 00
State Federal		1,496.00 87,489.66
Other		111,026.55
Interfund Receivables		111,020.33
Special Revenue Fund		15,133.96
Inventories		13,616.15
Total Current Assets	·	246,024.52
Noncurrent Assets:		
Furniture, Fixtures and Equipment		276,680.55
Less Accumulated Depreciation		(126,907.33)
Total Noncurrent Assets		149,773.22
Total Assets		395,797.74
LIABILITIES:		
Current Liabilities:		
Accounts Payable		218,793.10
Due to General Fund		27,231.42
Total Current Liabilities		246,024.52
NET POSITION:		
Net Investment in Capital Assets		149,773.22
Unrestricted (Deficit)		-
Total Net Position	\$	149,773.22

# LEAP ACADEMY UNIVERSITY CHARTER SCHOOL, INC.

Proprietary Funds
Statement of Revenues, Expenses, and Changes in Fund Net Position
For the Fiscal Year Ended June 30, 2015

	Business-Type Activities Enterprise Fund Food Service
OPERATING REVENUES:	
Charges for Services: Daily Sales - Reimbursable Programs Daily Sales - Non-Reimbursable Programs Special Functions Rutgers - ELRA Contract	\$ 66,002.97 43,641.39 2,181.16 131,444.00
Total Operating Revenues	243,269.52
OPERATING EXPENSES:	
Salaries Employee Benefits Other Purchased Services General Supplies Depreciation Cost of Sales Miscellaneous Expenses	482,866.67 71,287.76 44,764.47 49,719.11 15,250.33 580,890.54 72.75
Total Operating Expenses	1,244,851.63
Operating Income (Loss)	(1,001,582.11)
NONOPERATING REVENUES (EXPENSES):	
State Sources: State School Lunch Program Federal Sources: National School Lunch Program National School Breakfast Program After School Snack Program Food Distribution Program Fresh Fruit and Vegetables Program School Meals Equipment and School Breakfast Expansion Interest and Investment Revenue	13,377.66 642,686.18 214,121.68 6,573.94 56,936.57 32,754.50 8,952.99 30.70
Total Nonoperating Revenues (Expenses)	975,434.22
Income (Loss) before Contributions and Transfers	(26,147.89)
Operating Transfer In - General Fund	175,921.11
Change in Net Position	149,773.22
Net Position July 1	
Net Position June 30	\$ 149,773.22

# LEAP ACADEMY UNIVERSITY CHARTER SCHOOL, INC.

Proprietary Funds Statement of Cash Flows For the Fiscal Year Ended June 30, 2015

	Eı	ss-Type Activities - nterprise Fund Food Service
	·	000 0011100
CASH FLOWS FROM OPERATING ACTIVITIES:		
Receipts from Customers Payments to Employees Payments for Employee Benefits Payments to Suppliers	\$	178,471.52 (482,866.67) (71,287.76) (518,763.76)
Net Cash Provided by (used for) Operating Activities		(894,446.67)
CASH FLOWS FROM NONCAPITAL FINANCING ACTIVITIES:		
State Sources Federal Sources Operating Subsidies and Transfers to other Funds		12,979.64 960,468.63 (58,748.53)
Net Cash Provided by (used for) Non-Capital Financing Activities		914,699.74
CASH FLOWS FROM CAPITAL AND RELATED FINANCING ACTIVITIES:		
Purchases of Capital Assets		(8,717.55)
Net Cash Provided by (used for) Capital and Related Financing Activities		(8,717.55)
CASH FLOWS FROM INVESTING ACTIVITIES:		
Interest and Dividends		30.70
Net Cash Provided by (used for) Investing Activities		30.70
Net Increase (Decrease) in Cash and Cash Equivalents		11,566.22
Balance July 1		5,695.98
Balance June 30	\$	17,262.20
Reconciliation of Operating Income (Loss) to Net Cash Provided (Used) by Operating Activities:  Operating Income (Loss)  Adjustments to Reconcile Operating Income (Loss) to Net Cash	\$	(1,001,582.11)
Provided by (used for) Operating Activities: Depreciation and Net Amortization Food Distribution Program (Increase) Decrease in Accounts Receivable, net (Increase) Decrease in Inventories Increase (Decrease) in Accounts Payable		15,250.33 56,936.57 (64,798.00) (6,519.12) 106,265.66
Total Adjustments		107,135.44
Net Cash Provided by (used for) Operating Activities	\$	(894,446.67)

# LEAP ACADEMY UNIVERSITY CHARTER SCHOOL, INC.

Fiduciary Funds
Statement of Fiduciary Net Position
June 30, 2015

	Trust Funds Private Purpose Scholarship Fund		Agency Funds			
ASSETS:			Student <u>Activity</u>		<u>Payroll</u>	
Cash and Cash Equivalents Interfund Accounts Receivable: Due from General Fund	\$	2,495.25	\$	29,780.01 19,415.66	\$	5,251.66 3,718.76
Total Assets		2,495.25	\$	49,195.67	\$	8,970.42
LIABILITIES:						
Payroll Deductions and Withholdings Accounts Payable Payable to Student Groups Payable to Parent Unit			\$	13,395.24 29,733.81 6,066.62	\$	8,970.42
Total Liabilities			\$	49,195.67	\$	8,970.42
NET POSITION: Held for Scholarships		2,495.25				
Total Net Position	\$	2,495.25				

# LEAP ACADEMY UNIVERSITY CHARTER SCHOOL, INC.

Fiduciary Funds
Statement of Changes in Fiduciary Net Position
For the Fiscal Year Ended June 30, 2015

	Private Purpose Scholarship <u>Fund</u>
ADDITIONS:	
Program Revenues	\$ 100.00
Total Contributions	100.00
Investment Earnings: Interest	2.57
Net Investment Earnings	2.57
Total Additions	102.57
DEDUCTIONS:	
Program Expenditures	300.00
Total Deductions	300.00
Change in Net Position	(197.43)
Net Position July 1	2,692.68
Net Position June 30	\$ 2,495.25

#### LEAP ACADEMY UNIVERSITY CHARTER SCHOOL, INC.

Notes to Financial Statements
For the Fiscal Year Ended June 30, 2015

#### Note 1: SUMMARY OF SIGNIFICANT ACCOUNTING POLICIES

The financial statements of the LEAP Academy University Charter School, Inc. (the "Charter School") have been prepared to conform with accounting principles generally accepted in the United States of America ("GAAP") as applied to governmental units. The Governmental Accounting Standards Board ("GASB") is the accepted standard setting body for establishing governmental accounting and financial reporting principles. The following is a summary of the more significant of these policies.

#### **Description of the Financial Reporting Entity**

The Charter School is a K-12 charter school located in the County of Camden, State of New Jersey. It was created on October 15, 1996 through the approval of its New Jersey Charter Schools Application by the State of New Jersey, Department of Education. As a charter school, the LEAP Academy University Charter School, Inc. functions independently through a Board of Trustees (the "Board"). In accordance with the bylaws of the Charter School, the Board is to consist of no less than twelve and no more than twenty five individuals. At least three trustees shall be public members representative of the corporate or philanthropic sectors and the broader elected and qualified. The Board's responsibility is to supervise and control the operations of the Charter School. The purpose of the Charter School is to educate students in grades K-12 at its three schools located in Camden, NJ. The Charter School has an approximate enrollment at June 30, 2015 of 1,373.

The primary criterion for including activities within the Charter School's reporting entity, as set forth in Section 2100 of the Governmental Accounting Standards Board Codification of Governmental Accounting and Financial Reporting Standards, is the degree of oversight responsibility maintained by the Charter School. Oversight responsibility includes financial interdependency, selection of governing authority, designation of management, ability to significantly influence operations and accountability for fiscal matters. The combined financial statements include all funds of the Charter School as well as those of the component unit, LEAP Cramer Hill, LLC., over which the Board exercises operating control. The Charter School is not includable in any other reporting entity on the basis of such criteria.

#### **Component Units**

In evaluating how to define the Charter School for financial reporting purposes, management has considered all potential component units. The decision to include any potential component units in the financial reporting entity was made by applying the criteria set forth in GASB Statements No. 14, *The Financial Reporting Entity*, as amended by GASB Statement No. 39, *Determining Whether Certain Organizations are Component Units*, and GASB Statement No. 61, *The Financial Reporting Entity: Omnibus - an amendment of GASB Statements No. 14 and No. 34.* Blended component units, although legally separate entities, are in-substance part of the government's operations. Each discretely presented component unit is reported in a separate column in the government-wide financial statements to emphasize that it is legally separate from the government.

The basic-but not the only-criterion for including a potential component unit within the reporting entity is the governing body's ability to exercise oversight responsibility. The most significant manifestation of this ability is financial interdependency. Other manifestations of the ability to exercise oversight responsibility include, but are not limited to, the selection of governing authority, the designation of management, the ability to significantly influence operations, and accountability for fiscal matters. A second criterion used in evaluating potential component units is the scope of public service. Application of this criterion involves considering whether the activity benefits the government and / or its citizens.

#### Component Units (Cont'd)

A third criterion used to evaluate potential component units for inclusion or exclusion from the reporting entity is the existence of special financing relationships, regardless of whether the government is able to exercise oversight responsibilities. Finally, the nature and significance of a potential component unit to the primary government could warrant its inclusion within the reporting entity.

Based upon the application of these criteria, the Charter School has determined that the following organization is considered a component unit:

LEAP Cramer Hill, LLC. 549 Cooper Street Camden, New Jersey 08102

In the accompanying consolidated financial statements, the component unit has been blended with LEAP Academy University Charter School, Inc., the sole member of LEAP Cramer Hill, LLC. Intercompany transactions and balances have been eliminated in the blended government-wide financial statements.

#### **Government-wide and Fund Financial Statements**

The Charter School's basic financial statements consist of government-wide statements, and fund financial statements which provide a more detailed level of financial information.

The government-wide financial statements (i.e., the statement of net position and the statement of activities) report information on all of the nonfiduciary activities of the primary government. For the most part, the effect of interfund activity has been removed from these statements. Governmental activities, which normally are supported by intergovernmental revenues, are reported separately from business-type activities, which rely to a significant extent on fees and charges for support. The assets, liabilities and net position as well as the revenue and expenditures of the component unit have been blended into the government-wide financial statements.

The statement of activities demonstrates the degree to which the direct expenses of a given function or segment is offset by program revenues. Direct expenses are those that are specifically associated with a service, program, or department and, therefore, clearly identifiable to a particular function. It is the policy of the Charter School to not allocate indirect expenses to functions in the statement of activities. Program revenues include (1) charges to customers or applicants who purchase, use, or directly benefit from goods, services, or privileges provided by a given function or segment and (2) grants and contributions that are restricted to meeting the operational or capital requirements of a particular function or segment. Revenues from the Charter School's student's district of residence and other items not properly included among program revenues are reported instead as general revenues.

In regards to the fund financial statements, the Charter School segregates transactions related to certain functions or activities in separate funds in order to aid financial management and to demonstrate legal compliance. A fund is defined as a fiscal and accounting entity with a self-balancing set of accounts. Fund financial statements report detailed information about the Charter School. The focus of governmental fund financial statements is on major funds rather than reporting funds by type. Each major fund is presented in a single column. Fiduciary funds are reported by fund type.

#### Measurement Focus, Basis of Accounting and Financial Statement Presentation

The government-wide financial statements are reported using the economic resources measurement focus and the accrual basis of accounting, as are the proprietary fund and fiduciary fund financial statements. Revenues are recorded when earned and expenses are recorded when a liability is incurred, regardless of the timing of related cash flows. Grants and similar items are recognized as revenue as soon as all eligibility requirements imposed by the provider have been met. Revenues from the Charter School's student's district of residence are recognized as revenues in the year for which they are established based on enrollment. In accordance with New Jersey State Statute, the Charter School is entitled to receive moneys under an established payment schedule, and any unpaid amount is considered as an accounts receivable.

Governmental fund financial statements are reported using the current financial resources measurement focus and the modified accrual basis of accounting. Revenues are recorded when they are deemed both available and measurable. Available means when revenues are collectible within the current period or soon enough thereafter to pay liabilities of the current period. For this purpose, the Charter School considers revenues to be available if they are collected within sixty (60) days of the end of the current fiscal year. Measurable means that the amount of revenue can be determined. Expenditures generally are recorded when a liability is incurred, as under accrual accounting. However, debt service expenditures, as well as expenditures related to compensated absences and claims and judgments, are recorded only when payment is due.

Revenues from the Charter School's student's district of residence, reimbursable-type grants, and interest associated with the current fiscal year are all considered to be susceptible to accrual and so have been recognized as revenues of the current fiscal year. All other revenue items are considered to be measurable and available only when cash is received by the Charter School.

The Charter School reports the following major governmental funds:

**General Fund** - The general fund is the primary operating fund of the Charter School. It is used to account for all financial resources except those required to be accounted for in another fund. Included are certain expenditures for vehicles and movable instructional or non-instructional equipment classified in the capital outlay sub-fund.

As required by the New Jersey State Department of Education, the Charter School includes budgeted capital outlay in this fund. Accounting principles generally accepted in the United States of America, as they pertain to governmental entities, state that general fund resources may be used to directly finance capital outlays for long-lived improvements as long as the resources in such cases are derived exclusively from unrestricted revenues.

Resources for budgeted capital outlay purposes are normally derived from revenues from the Charter School's student's district of residence, and appropriated fund balance. Expenditures are those which result in the acquisition of or additions to capital assets for land, existing buildings, improvements of grounds, construction of buildings, additions to, or remodeling of buildings, and the purchase of built-in equipment.

Charter Schools do not maintain debt service funds, therefore expenditures for principal and interest are accounted for in the general fund.

**Special Revenue Fund** - The special revenue fund is used to account for and report the proceeds of specific revenue sources that are restricted or committed to expenditures for specified purposes other than capital projects.

#### Measurement Focus, Basis of Accounting and Financial Statement Presentation (Cont'd)

The Charter School reports the following major governmental funds (cont'd):

**Capital Projects Fund** - The capital projects fund is used to account for and report financial resources that are restricted, committed, or assigned to expenditures for capital outlays, including the acquisition or construction of capital facilities and other capital assets, other than those financed by proprietary funds. The financial resources are derived from grants, temporary notes, serial bonds, or from the general fund by way of transfers from capital outlay.

**Debt Service Fund -** Charter Schools do not maintain debt service funds. Expenditures for principal and interest are accounted for in the general fund.

**Permanent Fund** - The permanent fund is used to account for and report resources that are restricted to the extent that only earnings, and not principal, may be used for purposes that support the Charter School's programs, that is, for the benefit of the Charter School or its students as a whole. The Charter School does not maintain a permanent fund.

Proprietary funds are used to account for the Charter School's ongoing organizations and activities, which are operated and financed in a manner similar to those found in the private sector. The measurement focus is upon the determination of net income. Proprietary funds distinguish operating revenues and expenses from nonoperating items. Operating revenues and expenses generally result from providing services and producing and delivering goods in connection with a proprietary fund's principal ongoing operations. All items not meeting this definition are reported as nonoperating revenues and expenses.

The Charter School reports the following major proprietary fund:

**Food Service Fund -** This fund accounts for the financial transactions related to the food service operations of the Charter School.

Additionally, the Charter School reports the following fund type:

Fiduciary funds are used to account for assets held by the Charter School on behalf of outside related organizations or on behalf of other funds within the Charter School. The fiduciary fund category is split into four classifications: pension trust funds, investment trust funds, private-purpose trust funds, and agency funds.

The Charter School maintains the following fiduciary funds:

**Agency Funds** - Agency funds are used to account for assets held by the Charter School in a trustee capacity or as an agent for individuals, private organizations, other governments, and / or other funds (i.e., payroll and student activities). The Charter School retains no equity interest in these funds. Agency funds are custodial in nature (assets equal liabilities) and do not involve measurement of results of operations. The Charter School maintains the following agency funds: student activity fund and payroll fund.

**Private-Purpose Trust Funds -** Private-purpose trust funds are used to account for the principal and income for all other trust arrangements that benefit individuals, private organizations, or other governments. The Charter School maintains the following private-purpose trust fund:

<u>Scholarship Fund</u> - Revenues consist of donations and interest income. Expenditures represent scholarships, which are awarded in accordance with the trust requirements.

#### Measurement Focus, Basis of Accounting and Financial Statement Presentation (Cont'd)

As a general rule the effect of interfund activity has been eliminated from the government-wide financial statements.

Amounts reported as program revenues include (1) charges to customers or applicants for goods, services, or privileges provided, (2) operating grants and contributions, and (3) capital grants and contributions. Internally dedicated resources are reported as general revenues rather than as program revenues. Likewise, general revenues include all revenues from the Charter School's student's district of residence.

#### **Budgets / Budgetary Control**

Annual appropriated budgets are prepared in the spring of each fiscal year for the general and special revenue funds, and are submitted to the county office of education. Budgets are prepared using the modified accrual basis of accounting. The legal level of budgetary control is established at line item accounts within each fund. Line item accounts are defined as the lowest (most specific) level of detail as established pursuant to the 108 budget line account system promulgated by the State of New Jersey Department of Education and based on the minimum chart of accounts referenced in N.J.A.C. 6A:23A 16.2(f)1. Transfers of appropriations may be made by board of trustees resolution at any time during the fiscal year.

Formal budgetary integration into the accounting system is employed as a management control device during the year. For governmental funds there are no substantial differences between the budgetary basis of accounting and generally accepted accounting principles, with the exception of the special revenue fund. Encumbrance accounting is also employed as an extension of formal budgetary integration in the governmental fund types. Unencumbered appropriations lapse at fiscal year-end.

The accounting records of the special revenue fund are maintained on the budgetary basis. The budgetary basis differs from GAAP in that the budgetary basis recognizes encumbrances as expenditures and also recognizes the related revenues, whereas the GAAP basis does not. Sufficient supplemental records are maintained to allow for the presentation of GAAP basis financial reports.

The budget, as detailed on exhibit C-1 and exhibit C-2 includes all amendments to the adopted budget, if any.

Exhibit C-3 presents a reconciliation of the general fund revenues and special revenue fund revenues and expenditures from the budgetary basis of accounting, as presented in the general fund budgetary comparison schedule, to the GAAP basis of accounting as presented in the statement of revenues, expenditures and changes in fund balances governmental funds. Note that the Charter School District does not report encumbrances outstanding at fiscal year-end as expenditures in the general fund since the general fund budget follows the modified accrual basis of accounting.

#### **Encumbrances**

Encumbrance accounting, under which purchase orders, contracts, and other commitments for the expenditure of funds are recorded to assign a portion of the applicable appropriation, is utilized for budgetary control purposes. Encumbrances are a component of fund balance at fiscal year-end as they do not constitute expenditures or liabilities, but rather commitments related to unperformed contracts for goods and services. Open encumbrances in the governmental funds, other than the special revenue fund, which have not been previously restricted, committed, or assigned, should be included within committed or assigned fund balance, as appropriate.

#### **Encumbrances (Cont'd)**

Open encumbrances in the special revenue fund, however, for which the Charter School has received advances of grant awards, are reflected on the balance sheet as unearned revenues at fiscal year-end.

The encumbered appropriation authority carries over into the next fiscal year. An entry will be made at the beginning of the next fiscal year to increase the appropriation reflected in the certified budget by the outstanding encumbrance amount as of the current fiscal year end.

#### Cash, Cash Equivalents and Investments

Cash and cash equivalents, for all funds, include petty cash, change funds, cash in banks and all highly liquid investments with a maturity of three months or less at the time of purchase and are stated at cost plus accrued interest. Such is the definition of cash and cash equivalents used in the statement of cash flows for the proprietary funds. U.S. treasury and agency obligations and certificates of deposit with maturities of one year or less when purchased are stated at cost. All other investments are stated at fair value.

New Jersey charter schools are limited as to the types of investments and types of financial institutions they may invest in. N.J.S.A. 18A:20-37 provides a list of permissible investments that may be purchased by New Jersey charter schools.

N.J.S.A. 17:9-41 et seq. establishes the requirements for the security of deposits of governmental units. The statute requires that no governmental unit shall deposit public funds in a public depository unless such funds are secured in accordance with the Governmental Unit Deposit Protection Act ("GUDPA"), a multiple financial institutional collateral pool, which was enacted in 1970 to protect governmental units from a loss of funds on deposit with a failed banking institution in New Jersey. Public depositories include State or federally chartered banks, savings banks or associations located in or having a branch office in the State of New Jersey, the deposits of which are federally insured. All public depositories must pledge collateral, having a market value at least equal to five percent of the average daily balance of collected public funds, to secure the deposits of governmental units. If a public depository fails, the collateral it has pledged, plus the collateral of all other public depositories, is available to pay the amount of their deposits to the governmental units.

#### **Inventories**

Inventories are valued at cost, which approximates market. The costs are determined on a first-in, first-out method.

The cost of inventories in the governmental fund financial statements is recorded as expenditures when purchased rather than when consumed.

Inventories recorded on the government-wide financial statements and in the proprietary fund types are recorded as expenses when consumed rather than when purchased.

#### **Tuition Receivable**

The Charter School Program Act of 1995 specifically prohibits a charter school form charging tuition to students who reside in the district of residence of the Charter School or are non-resident students.

Revenues from District of Residence, Region of Residence and Non-Resident Districts - The Charter School's primary source of revenue is from the district of residence, region of residence or non-resident districts from which its students are enrolled in the Charter School. The amounts are calculated from the most recent budget data of the student's district.

**Local Levy – Equalization Aid State and Local Share** – The charter school's funding is pursuant to the *School Funding Reform Act of 2008*, which states the school district of residence shall pay directly to the charter school for each student enrolled in the charter school who resides in the district an amount equal to 90% of the sum of the budget year equalization aid per pupil and the pre-budget year general fund tax levy per pupil inflated by the CPI rate most recent to the calculation.

**Special Education / Security Aid** – The school district of residence shall pay directly to the charter school the security aid attributable to the student and a percentage of the district's special education categorical aid equal to the percentage of the district's special education students enrolled in the charter school.

#### **Prepaid Expenses**

Prepaid expenses recorded on the government-wide financial statements and in the proprietary fund types represent payments made to vendors for services that will benefit periods beyond June 30, 2015.

In the governmental fund financial statements, however, payments for prepaid items are fully recognized as expenditures in the fiscal year of payment. No asset for the prepayment is created, and no expenditure allocation to future accounting periods is required (*non-allocation method*). This is consistent with the basic governmental concept that only expendable financial resources are reported by a specific fund.

#### **Short-Term Interfund Receivables / Payables**

Short-term interfund receivables / payables (internal balances) represent amounts that are owed, other than charges for goods or services rendered to / from a particular fund within the Charter School, and that are due within one year. Such balances are eliminated in the statement of net position to minimize the grossing up of internal balances, thus leaving a net amount due between the governmental and business-type activities that are eliminated in the total government column. Balances with fiduciary activities are not considered to be internal balances; therefore, such balances appear on the statement of net position.

#### **Capital Assets**

Capital assets represent the cumulative amount of capital assets owned by the Charter School. Purchased capital assets are recorded as expenditures in the governmental fund financial statements and are capitalized at cost on the government-wide statement of net position and proprietary fund statement of net position. In the case of gifts or contributions, such capital assets are recorded at fair market value at the time received.

The Charter School's capitalization threshold is \$2,000.00. Other costs incurred for repairs and maintenance is expensed as incurred. All reported capital assets, except land and construction in progress, are depreciated.

Depreciation is computed using the straight-line method over the following estimated useful lives:

<u>Description</u>	Governmental Activities Estimated Lives	Business-Type Activities Estimated Lives
Buildings and Improvements	10-50 Years	N/A
Equipment	5-20 Years	12 Years
Vehicles	5-10 Years	4-6 Years

The Charter School does not possess any infrastructure assets.

#### **Deferred Outflows and Deferred Inflows of Resources**

The statement of net position reports separate sections for deferred outflows of resources and deferred inflows of resources. Deferred outflows of resources, reported after total assets, represents a reduction of net position that applies to a future period(s) and will be recognized as an outflow of resources (expense) at that time. Deferred inflows of resources, reported after total liabilities, represents an acquisition of net position that applies to a future period(s) and will be recognized as an inflow of resources (revenue) at that time.

Transactions are classified as deferred outflows of resources and deferred inflows of resources only when specifically prescribed by the Governmental Accounting Standards Board (GASB) standards. The Charter School is required to report the following as deferred outflows of resources and deferred inflows of resources:

**Defined Benefit Pension Plans** - The difference between expected (actuarial) and actual experience, changes in actuarial assumptions, net difference between projected (actuarial) and actual earnings on pension plan investments, changes in the Charter School's proportion of expenses and liabilities to the pension as a whole, differences between the Charter School's pension contribution and its proportionate share of contributions, and the Charter School's pension contributions subsequent to the pension valuation measurement date.

#### **Unearned Revenue**

Unearned revenue arises when assets are recognized before revenue recognition criteria have been satisfied and is recorded as a liability until the revenue is both measurable and the Charter School is eligible to realize the revenue.

#### **Compensated Absences**

Compensated absences are payments to employees for accumulated time such as paid vacation, paid holidays, sick pay, and sabbatical leave. A liability for compensated absences that is attributable to services already rendered, and that are not contingent on a specific event that is outside the control of the Charter School and its employees, is accrued as the employees earn the rights to the benefits. Compensated absences that relate to future services, or that are contingent on a specific event that is outside the control of the Charter School and its employees, are accounted for in the period in which such services are rendered or in which such events take place.

The Charter School uses the vesting method to calculate the compensated absences amount. The entire compensated absence liability, including the employer's share of applicable taxes, is reported on the government-wide financial statements. The portion related to employees in the proprietary funds is recorded at the fund level. The current portion is the amount estimated to be used in the following fiscal year. Expenditures are recognized in the governmental funds as payments come due each period, for example, as a result of employee resignations and retirements. Compensated absences not recorded at the fund level represent a reconciling item between the fund level and government-wide presentations.

#### **Accrued Liabilities and Long-Term Obligations**

All payables, accrued liabilities, and long-term obligations are reported in the government-wide financial statements, and all payables, accrued liabilities, and long-term obligations payable from proprietary funds are reported on the proprietary fund financial statements. In general, governmental fund payables and accrued liabilities that, once incurred, are paid in a timely manner, and in full from current financial resources, are reported as obligations of the funds. However, claims and judgments, compensated absences, special termination benefits, and contractually required pension contributions that will be paid from governmental funds, are reported as a liability in the fund financial statements only to the extent that they are normally expected to be paid with expendable available financial resources. Bonds are recognized as a liability on the governmental fund financial statements when due.

#### **Pensions**

For purposes of measuring the net pension liability, deferred outflows of resources and deferred inflows of resources related to pensions, and pension expense, information about the fiduciary net position of the Teachers' Pension and Annuity Fund ("TPAF") and Public Employees' Retirement System ("PERS") and additions to/deductions from TPAF's and PERS's fiduciary net position have been determined on the same basis as they are reported by the plans. For this purpose, benefit payments (including refunds of employee contributions) are recognized when due and payable in accordance with the benefit terms. Investments are reported at fair value.

#### **Bond Discounts / Premiums**

Bond discounts / premiums arising from the issuance of long-term debt (bonds) are amortized over the life of the bonds, in systematic and rational method, as a component of interest expense. Bond discounts / premiums are presented as an adjustment of the face amount of the bonds on the government-wide statement of net position and on the proprietary fund statement of net position.

#### **Net Position**

Net position represents the difference between the summation of assets and deferred outflows of resources, and the summation of liabilities and deferred inflows of resources. Net position is classified into the following three components:

**Net Investment in Capital Assets -** This component represents capital assets, net of accumulated depreciation, net of outstanding balances of borrowings used for the acquisition, construction, or improvement of those assets.

**Restricted** - Net position is reported as restricted when there are limitations imposed on their use either through the enabling legislation adopted by the Charter School or through external restrictions imposed by creditors, grantors or laws or regulations of other governments.

**Unrestricted** - Net position is reported as unrestricted when it does not meet the criteria of the other two components of net position.

The Charter School applies restricted resources when an expense is incurred for purposes for which both restricted and unrestricted net position is available.

#### **Fund Balance**

The Charter School reports fund balance in classifications that comprise a hierarchy based primarily on the extent to which the Charter School is bound to honor constraints on the specific purposes for which amounts in those funds can be spent. The Charter School's classifications, and policies for determining such classifications, are as follows:

**Nonspendable** - The nonspendable fund balance classification includes amounts that cannot be spent because they are either not in spendable form or are legally or contractually required to be maintained intact. The "not in spendable form" criterion includes items that are not expected to be converted to cash, such as inventories and prepaid amounts.

**Restricted** - The restricted fund balance classification includes amounts that are restricted to specific purposes. Such restrictions, or constraints, are placed on the use of resources either by being (1) externally imposed by creditors, grantors, contributors, or laws or regulations of other governments; or (2) imposed by law through constitutional provisions or enabling legislation.

**Committed** - The committed fund balance classification includes amounts that can only be used for specific purposes pursuant to constraints imposed by formal action of the Charter School's highest level of decision-making authority, which, for the Charter School, is the Board of Trustees. Such formal action consists of an affirmative vote by the Board of Trustees, memorialized by the adoption of a resolution. Once committed, amounts cannot be used for any other purpose unless the Board of Trustees removes, or changes, the specified use by taking the same type of action (resolution) it employed to previously commit those amounts.

**Assigned** - The assigned fund balance classification includes amounts that are constrained by the Charter School's *intent* to be used for specific purposes, but are neither restricted nor committed. *Intent* is expressed by either the Board of Trustees or by the business administrator, to which the Board of Trustees has delegated the authority to assign amounts to be used for specific purposes. Such authority of the business administrator is established by way of a formal job description for the position and standard operating procedures, approved by the Board of Trustees.

**Unassigned** - The unassigned fund balance classification is the residual classification for the general fund. This classification represents fund balance that has not been assigned to other funds and that has not been restricted, committed, or assigned to specific purposes within the general fund. The general fund is the only fund that reports a positive unassigned fund balance amount. In other governmental funds, if expenditures incurred for specific purposes exceed the amounts restricted, committed, or assigned to those purposes, it may be necessary to report a negative unassigned fund balance.

When expenditures are incurred for purposes for which both restricted and unrestricted fund balances are available, it is the policy of the Charter School to spend restricted fund balances first. Moreover, when expenditures are incurred for purposes for which amounts in any of the unrestricted fund balance classifications can be used, it is the policy of the Charter School to spend fund balances, if appropriate, in the following order: committed, assigned, then unassigned.

#### **Interfund Activity**

Transfers between governmental and business-type activities on the government-wide statements are reported in the same manner as general revenues. Exchange transactions between funds are reported as revenues in the seller funds and as expenditures / expenses in the purchaser funds. Flows of cash or goods from one fund to another without a requirement for repayment are reported as interfund transfers. Interfund transfers are reported as other financing sources / uses in governmental funds and after non-operating revenues / expenses in proprietary funds. Reimbursements from funds responsible for particular expenditures / expenses to the funds that initially paid for them are not presented on the financial statements.

#### Accounting Estimates

The preparation of financial statements in conformity with accounting principles generally accepted in the United States of America requires management to make estimates and assumptions that affect the amounts reported in the financial statements and accompanying notes. Actual results may differ from those estimates.

#### **Impact of Recently Issued Accounting Principles**

# **Recently Issued and Adopted Accounting Pronouncements**

For the fiscal year ended June 30, 2015, the Charter School adopted GASB 68, *Accounting and Financial Reporting for Pensions - an amendment of GASB Statement No. 27*, and GASB 71, *Pension Transition for Contributions Made Subsequent to the Measurement Date - an amendment of GASB Statement No. 68*. As a result of adopting such Statements, the Charter School was required to measure and recognize liabilities, deferred outflows of resources, deferred inflows of resources, and expense/expenditures related to their defined benefit pensions. The cumulative effect of adopting GASB Statements No. 68 and No. 71 totaled \$5,528,752.00, and was recognized as a restatement of the Charter School's June 30, 2014 net position on the statement of activities (see note 22).

#### **Recently Issued Accounting Pronouncements**

The GASB has issued the following Statements which will become effective in future fiscal years as shown below:

Statement No. 72, Fair Value Measurement and Application. This Statement addresses accounting and financial reporting issues related to fair value measurements. The definition of fair value is the price that would be received to sell an asset or paid to transfer a liability in an orderly transaction between market participants at the measurement date. This Statement provides guidance for determining a fair value measurement for financial reporting purposes. This Statement also provides guidance for applying fair value to certain investments and disclosures related to all fair value measurements. The Statement will become effective for the Charter School in fiscal year 2016. Management has not yet determined the impact of this Statement on the financial statements.

Statement No. 73, Accounting and Financial Reporting for Pensions and Related Assets That Are Not within the Scope of GASB Statement 68, and Amendments to Certain Provisions of GASB Statements 67 and 68. The objective of this Statement is to improve the usefulness of information about pensions included in the general purpose external financial reports of state and local governments for making decisions and assessing accountability. The Statement will become effective for the Charter School in fiscal year 2016. Management does not expect this Statement will have an impact on the financial statements.

Statement No. 74, Financial Reporting for Postemployment Benefit Plans Other Than Pension Plans. The objective of this Statement is to improve the usefulness of information about postemployment benefits other than pensions (other postemployment benefits or OPEB) included in the general purpose external financial reports of state and local governmental OPEB plans for making decisions and assessing accountability. The Statement will become effective for the Charter School in fiscal year 2017. Management does not expect this Statement will have an impact on the financial statements.

Statement No. 75, Accounting and Financial Reporting for Postemployment Benefits Other Than Pensions. The primary objective of this Statement is to improve accounting and financial reporting by state and local governments for postemployment benefits other than pensions (other postemployment benefits or OPEB). It also improves information provided by state and local governmental employers about financial support for OPEB that is provided by other entities. The Statement will become effective for the Charter School in fiscal year 2018. Management has not yet determined the impact of this Statement on the financial statements.

#### **Impact of Recently Issued Accounting Principles**

# Recently Issued Accounting Pronouncements (Cont'd)

Statement No. 76, *The Hierarchy of Generally Accepted Accounting Principles for State and Local Governments*. The objective of this Statement is to identify, in the context of the current governmental financial reporting environment, the hierarchy of generally accepted accounting principles (GAAP). The "GAAP hierarchy" consists of the sources of accounting principles used to prepare financial statements of state and local governmental entities in conformity with GAAP and the framework for selecting those principles. This Statement reduces the GAAP hierarchy to two categories of authoritative GAAP and addresses the use of authoritative and nonauthoritative literature in the event that the accounting treatment for a transaction or other event is not specified within a source of authoritative GAAP. The Statement will become effective for the Charter School in fiscal year 2016. Management does not expect this Statement will have an impact on the financial statements.

Statement No. 77, *Tax Abatement Disclosures*. This Statement requires governments that enter into tax abatement agreements to disclose certain information about the agreements. The Statement will become effective for the Charter School in fiscal year 2017. Management does not expect this Statement will have an impact on the notes to the financial statements.

#### Note 2: CASH AND CASH EQUIVALENTS

<u>Custodial Credit Risk Related to Deposits</u> - Custodial credit risk is the risk that, in the event of a bank failure, the Charter School's deposits might not be recovered. Although the Charter School does not have a formal policy regarding custodial credit risk, N.J.S.A. 17:9-41 et seq. requires that governmental units shall deposit public funds in public depositories protected from loss under the provisions of the Governmental Unit Deposit Protection Act (GUDPA). Under the Act, the first \$250,000.00 of governmental deposits in each insured depository is protected by the Federal Deposit Insurance Corporation (FDIC). Public funds owned by the Charter School in excess of FDIC insured amounts are protected by GUDPA. However, GUDPA does not protect intermingled agency funds such as salary withholdings, and student activity funds, or funds that may pass to the Charter School relative to the happening of a future condition. Such funds are classified as uncollateralized.

As of June 30, 2015, the Charter School's bank balances of \$6,946,538.96 were exposed to custodial credit risk as follows:

Uninsured and uncollateralized

\$ 1,336,478.29

# Note 3: ACCOUNTS RECEIVABLE

Accounts receivable at June 30, 2015 consisted of accounts (fees for services), intergovernmental awards / grants. All receivables are considered collectible in full due to the stable condition of federal and state programs, the current fiscal year guarantee of federal funds, and the regulated budgetary control of governmental entities in New Jersey.

Accounts receivable as of fiscal year end for the Charter School's individual major and fiduciary funds, in the aggregate, are as follows:

**Governmental Funds** 

	Blended Component <u>Unit</u>	General <u>Fund</u>	Special Revenue <u>Fund</u>	Total Governmental <u>Activities</u>
Federal Awards State Awards		\$ 25,280.66	\$468,124.90	\$ 468,124.90 25,280.66
Rutgers - ELRA Other	\$ 78,511.45	254,472.01	6,000.00	260,472.01 78,511.45
	\$ 78,511.45	\$279,752.67	\$474,124.90	\$ 832,389.02
	Proprietary Fu	und		
	Food Service <u>Fund</u>	Total Business- Type Activities	Fiduciary <u>Funds</u>	<u>Total</u>
Federal Awards State Awards Rutgers - ELRA Other	\$ 87,489.66 1,496.00 111,026.55	\$ 87,489.66 1,496.00 111,026.55		\$ 555,614.56 26,776.66 371,498.56 78,511.45

#### Note 4: INVENTORY

Inventory recorded at June 30, 2015 in business-type activities on the government-wide statement of net position, and on the food service enterprise fund statement of net position, consisted of the following:

Supplies \$ 1,002.24 Food 12,613.91 \$13,616.15

# Note 5: CAPITAL ASSETS

Capital asset activity for the fiscal year ended June 30, 2015 is as follows:

	Balance			Balance
	<u>July 1, 2014</u>	<u>Additions</u>	Retirements	June 30, 2015
Government Activities:				
Capital Assets that are not being Depreciated:  Land	\$ 1.122.010.00			\$ 1.122.010.00
Construction in Progress	\$ 1,122,010.00 163,394.04	\$ 7,366,074.46		\$ 1,122,010.00 7,529,468.50
Constituction in Progress	103,394.04	\$ 7,300,074.40		7,529,400.50
Total Capital Assets not being Depreciated	1,285,404.04	7,366,074.46		8,651,478.50
Building and Improvements	20 550 211 00			20 550 211 00
Equipment	30,559,211.00 2,707,829.00	268,433.51		30,559,211.00 2,976,262.51
Vehicles	191,115.00	200,433.31		191,115.00
verificies	191,113.00			191,115.00
Totals at Historical Cost	33,458,155.00	268,433.51		33,726,588.51
Less Accumulated Depreciation for:				
Building and Improvements	(7,981,718.00)	(776,939.63)		(8,758,657.63)
Equipment	(1,751,649.00)	, ,		(2,012,864.88)
Vehicles	(121,195.00)	(9,237.88)		(130,432.88)
75.116165	(:=:,::::::)	(0,201.00)		(100,102,00)
Total Accumulated Depreciation	(9,854,562.00)	(1,047,393.39)	*	(10,901,955.39)
Total Capital Assets being Depreciated, net of				
Accumulated Depreciation	23,603,593.00	(778,959.88)		22,824,633.12
Accumulated Depreciation	23,003,393.00	(110,939.00)		22,024,033.12
Government Activities Capital Assets, net	\$ 24,888,997.04	\$ 6,587,114.58	\$ -	\$ 31,476,111.62
Dusiness Time Ashidian				
Business-Type Activities:	\$ 267.963.00	Ф 0.747 <i>EE</i>		¢ 276.690.55
Equipment	\$ 267,963.00	\$ 8,717.55		\$ 276,680.55
Less Accumulated Depreciation for:	(111 657 00)	(15,250.33)		(126 007 33)
Equipment	(111,657.00)	(10,200.33)		(126,907.33)
Business-Type Activities Capital Assets, net	\$ 156,306.00	\$ (6,532.78)	\$ -	\$ 149,773.22
	•	-		

Depreciation expense was charged to functions / programs of the Charter School as follows:

#### **Governmental Activities:**

Instruction	\$ 781,888.13
Administration	37,902.07
Support Services	 227,603.19
Total Depreciation Expense	\$ 1,047,393.39
Business-Type Activities:	
Food Service Operations	\$ 15,250.33

#### Note 6: SHORT-TERM OBLIGATIONS

During the year ended June 30, 2014, the Charter School obtained a \$750,000.00 demand line of credit. Interest on any unpaid principal balance will be calculated using a an independent index which is the Prime Rate as reported daily in the Wall Street Journal (the "Index"). The interest rate on the note shall be no less than 2.000% per annum or more than the lesser of 18.000% per annum or the maximum rate allowed by applicable law. The line of credit is secured by the following collateral: a mortgage to lender on real property located in Camden County, State of New Jersey.

During the fiscal year, the Charter School had drawn on the line of credit for \$460,000.00 and made payments of \$959,878.28 which included the balance outstanding from June 30, 2014 of \$499,878.28. At fiscal year end, the balance of this line of credit was paid in full.

In addition, the Charter School entered into an additional line of credit on January 1, 2015 to temporary finance a floor replacement project for the lower school. This line of credit is for \$275,000.00 of which \$170,000.00 had been drawn and \$586.54 has been paid resulting in a fiscal year ending balance of \$169,413.46 with an interest rate of 4.5%. The remainder of the line of credit was drawn on September 29, 2015.

The following represents short-term debt activity for the fiscal year ended June 30, 2015:

	<u>J</u>	Balance uly 1, 2014	<u>Additi</u>	<u>ons</u>	<u>F</u>	Reductions	<u>Jı</u>	Balance ine 30, 2015
Lines of Credit: General Fund Capital Projects Fund	\$	499,878.28	\$ 460,0 170,0	00.00	\$	(959,878.28) (586.54)	\$	169,413.46
	\$	499,878.28	\$ 630,0	00.00	\$	(960,464.82)	\$	169,413.46

#### Note 7: LONG-TERM LIABILITIES

During the fiscal year ended June 30, 2015, the following changes occurred in long-term obligations for governmental activities:

	(Restated) Balance <u>July 1, 2014</u>	<u>Additions</u>	Reductions	Balance <u>June 30, 2015</u>	Due Within <u>One Year</u>
Governmental Activities:					
Bonds Payable:					
General Obligation Bonds	\$ 6,460,000.00		\$ (310,000.00)	\$ 6,150,000.00	\$325,000.00
Charter School Revenue Bonds:					
Series 2014A Tax Exempt		\$ 9,500,000.00		9,500,000.00	
Series 2014B Taxable		500,000.00		500,000.00	
Add Amount:					
Issuance Premium		8,221.20	(228.37)	7,992.83	
Total Bonds Payable	6,460,000.00	10,008,221.20	(310,228.37)	16,157,992.83	325,000.00

	(Restated) Balance			Balance	Due Within
	<u>July 1, 2014</u>	Additions	Reductions	June 30, 2015	One Year
Other Liabilities:					
Mortgage Payable	2,855,169.51		(1,743,865.48)	1,111,304.03	250,099.37
Loans Payable	10,000,000.00	105,000.00	(9,231.20)	10,095,768.80	19,606.05
Capital Leases Payable	8,930.04	268,433.51	(32,863.31)	244,500.24	49,695.58
Compensated Absences	86,143.83	28,199.91	(31,192.76)	83,150.98	
Net Pension Liability	5,528,752.00		(304,895.00)	5,223,857.00	
Total Other Liabilities	18,478,995.38	401,633.42	(2,122,047.75)	16,758,581.05	319,401.00
Governmental Activities					
Long-term Liabilities	\$24,938,995.38	\$ 10,409,854.62	\$ (2,432,276.12)	\$ 32,916,573.88	\$ 644,401.00

The bonds payable, mortgage payable, loans payable, obligations under capital lease, and net pension liability are liquidated by the general fund and compensated absences are liquidated by the fund from which the employees' salaries are paid.

**Bonds Payable** - Bonds and loans are authorized in accordance with State law by the Board of Trustees of the Charter School. All bonds are retired in serial installments within the statutory period of usefulness. Bonds issued by the Charter School are general obligation bonds and charter school revenue bonds.

On October 2, 2003, the Delaware River Port Authority issued Charter School Project Bonds on behalf of the Charter School in the amount of \$8,500,000.00 at interest rates varying from 4.00% to 4.75% for the construction of a high school. The issue is an obligation of the Charter School and is guaranteed by Rutgers University. The final maturity of these bonds is September 1, 2028. The bonds will be paid from general revenue.

On September 29, 2014, LEAP Cramer Hill, LLC, of which LEAP Academy University Charter School, Inc. is the sole member, issued \$10,000,000.00 in New Jersey Economic Development Authority Charter School Revenue Bonds at interest rates varying from 5.125% to 8.00%. The bond issuance consists of \$9,500,000.00 Series 2014A (Tax-Exempt) and \$500,000.00 Series 2014B (Taxable) bonds. The proceeds were used for (i) retrofitting a 12-story, approximately 73,000 square foot building to be used as a Pre K-12 school facility, (ii) refinancing a portion of a commercial loan used to acquire the building, (iii) funding capitalized interest on the Bonds during the construction period, (iv) funding a debt service fund, and (v) funding the costs of issuing the bonds. The payment of interest began during the fiscal year ended June 30, 2015; however the first payment of principal is October 1, 2020. The final maturity of the taxable bonds is October 1, 2023 and the final maturity for the tax exempt bonds is October 1, 2049.

**Bonds Payable (Cont'd)** - Principal and interest due on bonds outstanding is as follows:

Fiscal Year			
Ending June 30,	<u>Principal</u>	<u>Interest</u>	<u>Total</u>
2016	\$ 325,000.00	\$ 894,600.00	\$ 1,219,600.00
2017	335,000.00	881,400.00	1,216,400.00
2018	350,000.00	867,700.00	1,217,700.00
2019	370,000.00	853,115.00	1,223,115.00
2020	385,000.00	837,348.75	1,222,348.75
2021-2025	2,905,000.00	3,782,445.01	6,687,445.01
2026-2030	3,130,000.00	2,953,412.50	6,083,412.50
2031-2035	1,260,000.00	2,410,500.00	3,670,500.00
2036-2040	1,700,000.00	1,962,300.00	3,662,300.00
2041-2045	2,290,000.00	1,348,500.00	3,638,500.00
2046-2050	3,100,000.00	511,245.00	3,611,245.00
	\$ 16,150,000.00	\$ 17,302,566.26	\$ 33,452,566.26

**Bonds Authorized but not Issued** - As of June 30, 2015, the Charter School had no authorizations to issue additional bonded debt.

<u>Mortgage Payable</u> – The Charter School has a mortgage with the Delaware River Port Authority, the proceeds of which were used to purchase the elementary school building. On December 1, 2001, the date of the initial payment, the amount of the mortgage payable was \$3,681,361.40. The mortgage agreement requires a monthly payment of \$24,166.62, which includes principal and interest at a rate of 4% per annum. The final payment is due on August 1, 2019.

During the fiscal year ended June 30, 2015, LEAP Cramer Hill, LLC, of which LEAP Academy University Charter School, Inc. is the sole member, paid off an existing mortgage with the proceeds from the Charter School Revenue Bonds issued on September 29, 2014.

Principal and interest due on the outstanding mortgage is as follows:

Fiscal Year				
Ending June 30,	<u>Principal</u>	<u>Interest</u>		<u>Total</u>
2016	\$ 250,099.37	\$ 39,900.07	\$	289,999.44
2017	260,288.81	29,710.63		289,999.44
2018	270,893.38	19,106.06		289,999.44
2019	281,930.01	8,069.43		289,999.44
2020	48,092.46	240.78		48,333.24
	\$ 1,111,304.03	\$ 97,026.97	\$	1,208,331.00

Loans Payable - On September 27, 2011, the Charter School entered into a loan agreement with Chase NMTC TRF Charter School Investment Fund, LLC in the amount of \$10,000,000.00 to purchase and renovate a facility for the Charter School's S.T.E.M. program. The loan will be serviced by TRF NMTC Fund XV, LP c/o The Reinvestment Fund, Inc. and is made up of three loans, Loan A: \$5,472,174.00, Loan B: \$2,562,608.00 and Loan C: \$1,965,218.00 respectively. The terms of the loans require monthly interest only payments at a rate of 4.635% beginning on October 1, 2011 and continuing until September 1, 2018. On October 1, 2018, the Charter School expects to refinance the combined principal of Loan A and B for \$8,034,782.00. The amortization schedule for the refinanced loans calls for monthly payments of \$53,740.00 for principal and interest for 23 years. On October 1, 2018, the Charter School will also begin making monthly payments of \$11,665.00 for 23 years on Loan C. In addition, the Charter School must maintain a sinking fund with monthly deposits of \$24,352.92 through September 1, 2018. The balance in the sinking fund at June 30, 2015 is \$1,097,586.65.

# Loan A: \$5,472,174.00

Ending June 30,	<u>Principal</u>	<u>Interest</u>	<u>Total</u>
2016		\$ 257,510.50	\$ 257,510.50
2017		257,510.50	257,510.50
2018		235,669.50	235,669.50
2019		107,090.50	107,090.50
	\$ -	\$ 857,781.00	\$ 857,781.00

# Loan B: \$2,562,608.00

#### Fiscal Year

Ending June 30,	<u>Princ</u>	<u>ipal</u>	<u>Interest</u>	<u>Total</u>
2016		9	\$ 120,591.50	\$ 120,591.50
2017			120,591.50	120,591.50
2018			110,363.50	110,363.50
2019			50,150.00	50,150.00
	\$	- (	\$ 401,696.50	\$ 401,696.50

Loans Payable (Cont'd)

Loan C: \$1,965,218.00

Fiscal Year

i isoai icai			
Ending June 30,	<u>Principal</u>	<u>Interest</u>	<u>Total</u>
2016		\$ 92,479.50	\$ 92,479.50
2017		92,479.50	92,479.50
2018		92,345.50	92,345.50
2019	\$ 7,910.00	91,634.00	99,544.00
2020	49,048.00	89,879.00	138,927.00
2021-2025	282,385.00	333,988.50	616,373.50
2026-2030	357,348.00	350,835.50	708,183.50
2031-2035	451,829.00	258,412.00	710,241.00
2036-2040	571,295.00	141,683.50	712,978.50
2041-2042	245,403.00	18,593.50	263,996.50
	\$ 1,965,218.00	\$ 1,562,330.50	\$ 3,527,548.50
		-	

# Refinance Loan A and B: \$8,034,782.00

Fiscal Year

Ending June 30,	<u>Principal</u>	<u>Interest</u>	<u>Total</u>
2019	\$ 112,186.00	\$ 319,529.50	\$ 431,715.50
2020	174,269.50	470,615.50	644,885.00
2021	185,018.00	459,866.50	644,884.50
2022	196,429.50	448,455.00	644,884.50
2023	208,545.00	436,340.00	644,885.00
2024-2028	1,252,285.00	1,972,140.00	3,224,425.00
2029-2033	1,689,145.00	1,535,280.00	3,224,425.00
2034-2038	2,278,403.50	946,021.50	3,224,425.00
2039-2042	1,938,500.50	209,325.00	2,147,825.50
	\$8,034,782.00	\$ 6,797,573.00	\$ 14,832,355.00

#### Loans Payable (Cont'd)

On November 21, 2014, the Charter School entered into a term loan agreement with ABCO Federal Credit Union to finance the installation of a wireless network. The loan in the amount of \$105,000.00 requires monthly payments of principal and interest at a rate of 4.5% of \$1,963.42 for sixty months with the last payment due on December 15, 2019.

Principal and interest due on the outstanding loan is as follows:

Fiscal Year Ending June 30.	<u>Principal</u>		<u>Interest</u>		<u>Total</u>	
2016	\$	19,606.07	\$	3,954.97	\$	23,561.04
2017		20,553.35		3,007.69		23,561.04
2018		21,497.55		2,063.49		23,561.04
2019		22,485.17		1,075.87		23,561.04
2020		11,626.66		153.60		11,780.26
		95,768.80	\$	10,255.62	\$	106,024.42

<u>Obligations under Capital Lease</u> - The Charter School is leasing computers totaling \$268,433.51 under a capital lease. The capital lease is for term of five years. The capital lease is depreciated in a manner consistent with the Charter School's depreciation policy for owned assets.

The following is a schedule of the future minimum lease payments under the capital lease, and the present value of the net minimum lease payments at June 30, 2015.

Fiscal Year Ending June 30,	<u>Principal</u>		<u>Interest</u>		<u>Total</u>	
2016	\$	49,695.57	\$	11,096.43	\$	60,792.00
2017		52,238.11		8,553.89		60,792.00
2018		54,910.70		5,881.30		60,792.00
2019		57,720.05		3,071.95		60,792.00
2020		29,935.81		437.84		30,373.65
		244,500.24	\$	29,041.41	\$	273,541.65

<u>Compensated Absences</u> - As previously stated, compensated absences will be paid from the fund from which the employees' salaries are paid. Refer to note 14 for a description of the Charter School's policy.

**Net Pension Liability** - For details on the net pension liability, refer to note 9. The School District's annual required contribution to the Public Employees' Retirement System are budgeted and paid from the general fund on an annual basis.

#### Note 8: OPERATING LEASES

At June 30, 2015, the Charter School had operating lease agreements in effect for copy machines and mail machines.. The present value of the future minimum rental payments under the operating lease agreements are as follows:

#### Year Ending

<u>June 30,</u>	<u>Amount</u>
2016	\$ 30,348.00
2017	16,848.00
2018	 279.00
	\$ 47,475.00

Rental payments under operating leases for the fiscal year ended June 30, 2015 were \$31,848.00.

#### Note 9: PENSION PLANS

A substantial number of the Charter School's employees participate in one of the following defined benefit pension plans: the Teachers' Pension and Annuity Fund ("TPAF") and the Public Employees' Retirement System ("PERS"), which are administered by the New Jersey Division of Pensions and Benefits. In addition, Charter School employees may participate in the Defined Contribution Retirement Program, which is a defined contribution pension plan. This plan is administered by Prudential Financial for the New Jersey Division of Pensions and Benefits. Each plan has a Board of Trustees that is primarily responsible for its administration. The Division issues a publicly available financial report that includes financial statements and required supplementary information. That report may be obtained by writing to:

State of New Jersey
Division of Pensions and Benefits
P.O. Box 295
Trenton, New Jersey 08625-0295
http://www.state.nj.us/treasury/pensions

#### **General Information About the Pension Plans**

# **Plan Descriptions**

**Teachers' Pension and Annuity Fund -** The Teachers' Pension and Annuity Fund is a cost-sharing multiple-employer defined benefit pension plan, with a special funding situation, which was established as of January 1, 1955, under the provisions of N.J.S.A. 18A:66. The State of New Jersey (the "State") is responsible to fund 100% of the employer contributions, excluding any local employer early retirement incentive (ERI) contributions. The TPAF's designated purpose is to provide retirement benefits, death, disability and medical benefits to certain qualified members. Membership in the TPAF is mandatory for substantially all teachers or members of the professional staff certified by the State Board of Examiners, who have titles that are unclassified, professional and certified. The TPAF's Board of Trustees is primarily responsible for the administration of the TPAF.

# Note 9: PENSION PLANS (CONT'D)

#### **General Information About the Pension Plans (Cont'd)**

#### Plan Descriptions (Cont'd)

**Public Employees' Retirement System -** The Public Employees' Retirement System is a cost-sharing multiple-employer defined benefit pension plan which was established as of January 1, 1955, under the provisions of N.J.S.A. 43:15A. The PERS's designated purpose is to provide retirement, death, disability and medical benefits to certain qualified members. Membership in the PERS is mandatory for substantially all full-time employees of the Charter School, provided the employee is not required to be a member of another state-administered retirement system or other state pensions fund or local jurisdiction's pension fund. The PERS's Board of Trustees is primarily responsible for the administration of the PERS.

**Defined Contribution Retirement Program -** The Defined Contribution Retirement Program is a multiple-employer defined contribution pension fund established on July 1, 2007 under the provisions of Chapter 92, P.L. 2007, and Chapter 103, P.L. 2007 (N.J.S.A. 43:15C-1 et.seq.). The DCRP is a tax-qualified defined contribution money purchase pension plan under Internal Revenue Code (IRC) § 401(a) et seq., and is a "governmental plan" within the meaning of IRC § 414(d). The DCRP provides retirement benefits for eligible employees and their beneficiaries. Individuals covered under DCRP are employees enrolled in TPAF or PERS on or after July 1, 2007, who earn salary in excess of established "maximum compensation" limits; employees otherwise eligible to enroll in TPAF or PERS on or after November 2, 2008, who do not earn the minimum annual salary for a certain enrollment tier but who earn salary of at least \$5,000.00 annually; and employees otherwise eligible to enroll in TPAF or PERS after May 21, 2010 who do not work the minimum number of hours per week required for certain enrollment tiers, but who earn salary of at least \$5,000.00 annually.

#### **Vesting and Benefit Provisions**

**Teachers' Pension and Annuity Fund -** The vesting and benefit provisions are set by N.J.S.A. 18A:66. TPAF provides retirement, death and disability benefits. All benefits vest after ten years of service, except for medical benefits, which vest after 25 years of service or under the disability provisions of TPAF. Members are always fully vested for their own contributions and, after three years of service credit, become vested for 2% of related interest earned on the contributions. In the case of death before retirement, members' beneficiaries are entitled to full interest credited to the members' accounts.

The following represents the membership tiers for TPAF:

# Tier Definition Members who were enrolled prior to July 1, 2007 Members who were eligible to enroll on or after July 1, 2007 and prior to November 2, 2008 Members who were eligible to enroll on or after November 2, 2008 and prior to May 22, 2010 Members who were eligible to enroll on or after May 22, 2010 and prior to June 28, 2011 Members who were eligible to enroll on or after June 28, 2011

Service retirement benefits of I/55th of final average salary for each year of service credit is available to tiers 1 and 2 members upon reaching age 60 and to tier 3 members upon reaching age 62. Service retirement benefits of 1/60th of final average salary for each year of service credit is available to tier 4 members upon reaching age 62 and tier 5 members upon reaching age 65. Early retirement benefits are available to tiers 1 and 2 members before reaching age 60, tiers 3 and 4 before age 62, and tier 5 before age 65 with 30 or more years of service credit. Benefits are reduced by a fraction of a percent for each month that a member retires prior to the retirement age for his/her respective tier. Deferred retirement is available to members who have at least 10 years of service credit and have not reached the service retirement age for the respective tier.

# Note 9: PENSION PLANS (CONT'D)

#### **General Information About the Pension Plans (Cont'd)**

**Vesting and Benefit Provisions (Cont'd)** 

**Public Employees' Retirement System -** The vesting and benefit provisions are set by N.J.S.A. 43:15A and 43:3B. The PERS provides retirement, death and disability benefits. All benefits vest after 8 to 10 years of service, except for medical benefits, which vest after 25 years of service or under the disability provisions of the PERS.

The membership tiers for PERS are the same as previously noted for TPAF.

Service retirement benefits of 1/55th of final average salary for each year of service credit is available to tiers 1 and 2 members upon reaching age 60 and to tier 3 members upon reaching age 62. Service retirement benefits of 1/60th of final average salary for each year of service credit is available to tier 4 members upon reaching age 62 and tier 5 members upon reaching age 65. Early retirement benefits are available to tiers 1 and 2 members before reaching age 60, tiers 3 and 4 before age 62 with 25 or more years of service credit and tier 5 with 30 or more years of service credit before age 65. Benefits are reduced by a fraction of a percent for each month that a member retires prior to the age at which a member can receive full early retirement benefits in accordance with their respective tier. Tier 1 members can receive an unreduced benefit from age 55 to age 60 if they have at least 25 years of service. Deferred retirement is available to members who have at least 10 years of service credit and have not reached the service retirement age for the respective tier.

**Defined Contribution Retirement Program -** Eligible members are provided with a defined contribution retirement plan intended to qualify for favorable Federal income tax treatment under IRC Section 401(a), a noncontributory group life insurance plan and a noncontributory group disability benefit plan. A participant's interest in that portion of his or her defined contribution retirement plan account attributable to employee contributions shall immediately become and shall at all times remain fully vested and nonforfeitable. A participant's interest in that portion of his or her defined contribution retirement plan account attributable to employer contributions shall be vested and nonforfeitable on the date the participant commences the second year of employment or upon his or her attainment of age 65, while employed by an employer, whichever occurs first.

#### **Contributions**

**Teachers' Pension and Annuity Fund -** The contribution policy is set by N.J.S.A. 18A:66 and requires contributions by active members and contributing employers. Pursuant to the provisions of Chapter 78, P.L. 2011, the active member contribution rate increased from 5.5% of annual compensation to 6.5% plus an additional 1% phased-in over 7 years beginning in July 2012. The member contribution rate was 6.78% in State fiscal year 2014. The phase-in of the additional incremental member contribution rate takes place in July of each subsequent State fiscal year. The State's pension contribution is based on an actuarially determined amount which includes the employer portion of the normal cost and an amortization of the unfunded accrued liability. Funding for noncontributory group insurance benefits is based on actual claims paid. For fiscal year 2014 and 2013, the State's pension contribution was less that the actuarial determined amount.

Under current statute, all employer contributions are made by the State of New Jersey on-behalf of the Charter School and all other related non-contributing employers. No normal or accrued liability contribution by the Charter School has been required over several preceding fiscal years. These onbehalf contributions by the State of New Jersey are considered a special funding situation, under the definition of GASB 68, *Accounting and Financial Reporting for Pensions*.

# Note 9: PENSION PLANS (CONT'D)

#### **General Information About the Pension Plans (Cont'd)**

# **Contributions (Cont'd)**

**Teachers' Pension and Annuity Fund (Cont'd)** - The Charter School's contractually required contribution rate for the fiscal year ended June 30, 2015 was 2.86% of the Charter School's covered-employee payroll, of which 0.00% of payroll was required from the Charter School and 100.00% of payroll was required from the State of New Jersey. The Charter School was not required to make any contributions to the pension plan during the fiscal year ended June 30, 2015 because of the 100.00% special funding situation with the State of New Jersey.

**Public Employees' Retirement System -** The contribution policy is set by N.J.S.A. 43:15A and requires contributions by active members and contributing employers. Members contribute at a uniform rate. Pursuant to the provisions of Chapter 78, P.L. 2011, the active member contribution rate increased from 5.5% of annual compensation to 6.5% plus an additional 1% phased-in over 7 years beginning in July 2012. The member contribution rate was 6.78% in State fiscal year 2014. The phase-in of the additional incremental member contribution rate takes place in July of each subsequent State fiscal year. The rate for members who are eligible for the Prosecutors Part of PERS (Chapter 366, P.L. 2001) increased from 8.5% of base salary to 10%. Employers' contribution amounts are based on an actuarially determined rate. The Charter School's contribution amounts are based on an actuarially determined rate which included the normal cost and unfunded accrued liability.

The Charter Schools' contractually required contribution rate for the fiscal year ended June 30, 2015 was 13.15% of the Charter School's covered-employee payroll, actuarially determined as an amount that, when combined with employee contributions, is expected to finance the costs of benefits earned by employees during the year, with an additional amount to finance any unfunded accrued liability. Contributions to the pension plan from the Charter School were \$230,013.00 for the fiscal year ended June 30, 2015. Employee contributions were \$1,977,716.00 for the fiscal year ended June 30, 2015.

**Defined Contribution Retirement Program -** The contribution policy is set by N.J.S.A. 43:15C-3 and requires contributions by active members and contributing employers. In accordance with Chapter 92, P.L. 2007 and Chapter 103, P.L. 2007, plan members are required to contribute 5.5% of their annual covered salary. In addition to the employee contributions, the Charter School's contribution amounts for each pay period, 3% of the employees' base salary, are transmitted to Prudential Financial not later than the fifth business day after the date on which the employee is paid for that pay period.

For the fiscal year ended June 30, 2015, no employees participated in this plan.

# <u>Pension Liabilities, Pension Expense, and Deferred Outflows of Resources and Deferred Inflows of Resources Related to Pensions</u>

**Teachers' Pension and Annuity Fund -** At June 30, 2015, the Charter School was not required to report a liability for its proportionate share of the net pension liability because of a 100% reduction for State of New Jersey pension support provided to the Charter School. The State's proportionate share of net pension liability, attributable to the Charter School is as follows:

State of New Jersey's Proportionate Share of Net Pension Liability Associated with the Charter School

\$ 24,526,395.00

\$ 24,526,395.00

# <u>Pension Liabilities, Pension Expense, and Deferred Outflows of Resources and Deferred Inflows of Resources Related to Pensions</u>

**Teachers' Pension and Annuity Fund (Cont'd)** - The net pension liability was measured as of June 30, 2014, and the total pension liability used to calculate the net pension liability was determined by an actuarial valuation as of July 1, 2013. The total pension liability was calculated through the use of updated procedures to roll forward from the actuarial valuation date to the measurement date of June 30, 2014. The Charter School's proportion of the net pension liability was based on a projection of the Charter School's long-term share of contributions to the pension plan relative to the projected contributions of all participating employers and the State of New Jersey, actuarially determined. At June 30, 2015, the Charter School proportion was 0.00% due to the 100% special funding situation of the State of New Jersey. For the fiscal year ended June 30, 2015, the Charter School recognized \$1,319,750.00 in revenue and expense, in the government-wide financial statements, for the State of New Jersey on-behalf TPAF pension contributions.

**Public Employees' Retirement System -** At June 30, 2015, the Charter School reported a liability of \$5,223,857.00 for its proportionate share of the net pension liability. The net pension liability was measured as of June 30, 2014, and the total pension liability used to calculate the net pension liability was determined by an actuarial valuation as of July 1, 2013. The total pension liability was calculated through the use of updated procedures to roll forward from the actuarial valuation date to the measurement date of June 30, 2014. The Charter School's proportion of the net pension liability was based on a projection of the Charter School's long-term share of contributions to the pension plan relative to the projected contributions of all participating employers, actuarially determined. At June 30, 2014, the Charter School's proportion was .0279011432%, which was an decrease of .0010270464% from its proportion measured as of June 30, 2013.

For the fiscal year ended June 30, 2015, the Charter School recognized \$238,092.00, in the government-wide financial statements, for pension expense for PERS. At June 30, 2015, the Charter School reported deferred outflows of resources and deferred inflows of resources related to PERS from the following sources:

	Deferred Outflow of Resources		Deferred Inflow of Resources	
Differences Between Expected and Actual Experience				
Changes of Assumptions	\$	164,266.00		
Net Difference Between Projected and Actual Earnings on Pension Plan Investments			\$	311,314.00
Changes in Proportion and Differences Between Charter School Contributions and Proportionate Share of Contributions				165,809.00
Charter School Contributions Subsequent to the Measurement Date		259,979.00		
	\$	424,245.00	\$	477,123.00

# <u>Pension Liabilities, Pension Expense, and Deferred Outflows of Resources and Deferred Inflows of Resources Related to Pensions (Cont'd)</u>

**Public Employees' Retirement System (Cont') -** \$259,979.00 reported as deferred outflows of resources related to pensions will be included as a reduction of the net pension liability in the fiscal year ended June 30, 2016.

Other amounts reported as deferred outflows of resources and deferred inflows of resources related to pensions will be recognized in pension expense as follows:

Fiscal Year Ending June 30,	PERS			
2015	\$ (101,342.16)			
2016	(101,342.16)			
2017	(101,342.16)			
2018	(101,342.16)			
2019	64,244.62			
Thereafter	28,267.63			
	\$ (312,856.39)			

# **Actuarial Assumptions**

The net pension liability was measured as of June 30, 2014, and the total pension liability used to calculate the net pension liability was determined by an actuarial valuation as of July 1, 2013. The total pension liability was calculated through the use of updated procedures to roll forward from the actuarial valuation date to the measurement date of June 30, 2014. This actuarial valuation used the following actuarial assumptions, applied to all periods included in the measurement:

	<u>TPAF</u>	PERS
Inflation	2.50%	3.01%
Salary Increases: 2012-2021 Thereafter	Varies Based on Experience Varies Based on Experience	2.15% - 4.40% Based on Age 3.15% - 5.40% Based on Age
Investment Rate of Return	7.90%	7.90%
Mortality Rate Table	RP-2000	RP-2000
Period of Actuarial Experience Study upon which Actuarial Assumptions were Based	July 1, 2009 - June 30, 2012	July 1, 2008 - June 30, 2011

# **Actuarial Assumptions (Cont'd)**

For TPAF, mortality rates were based on the RP-2000 Health Annuitant Mortality Table for Males or Females, as appropriate, with adjustments for mortality improvements were based on Scale AA. Preretirement mortality improvements for active members are projected using Scale AA from the base year of 2000 until the valuation date plus 15 years to account for future mortality improvement.

Post-retirement mortality improvements for non-disabled annuitants are projected using Scale AA from the base year of 2000 for males and 2003 for females until the valuation date plus 7 years to account for future mortality improvement.

For PERS, mortality rates were based on the RP-2000 Combined Healthy Male and Female Mortality Tables (setback 1 year for females) with adjustments for mortality improvements from the base year of 2012 based on Projection Scale AA.

In accordance with State statute, the long-term expected rate of return on plan investments is determined by the State Treasurer, after consultation with the Directors of the Division of Investments and Division of Pension and Benefits, the board of trustees and the actuaries. Best estimates of arithmetic real rates of returns for each major asset class included in TPAF's and PERS's target asset allocation as of June 30, 2014 are summarized in the following table:

	TPAF		PERS		
Asset Class	Target <u>Allocation</u>	Long-Term Expected Real Rate of Return	Target <u>Allocation</u>	Long-Term Expected Real Rate of Return	
Cash	6.00%	0.50%	6.00%	0.80%	
Core Fixed Income		2.19%			
Core Bonds	1.00%	1.38%	1.00%	2.49%	
Short-Term Bonds		1.00%			
Intermediate-Term Bonds	11.20%	2.60%	11.20%	2.26%	
Long-Term Bonds		3.23%			
Mortgages	2.50%	2.84%	2.50%	2.17%	
High Yield Bonds	5.50%	4.15%	5.50%	4.82%	
Non-US Fixed Income		1.41%			
Inflation-Indexed Bonds	2.50%	1.30%	2.50%	3.51%	
Broad US Equities	25.90%	5.88%	25.90%	8.22%	
Large Cap US Equities		5.62%			
Mid Cap US Equities		6.39%			
Small Cap US Equities		7.39%			
Developed Foreign Equities	12.70%	6.05%	12.70%	8.12%	
Emerging Market Equities	6.50%	8.90%	6.50%	9.91%	
Private Equity	8.25%	9.15%	8.25%	13.02%	
Hedge Funds / Absolute Return	12.25%	3.85%	12.25%	4.92%	
Real Estate (Property)	3.20%	4.43%	3.20%	5.80%	
Real Estate (REITS)		5.58%			
Commodities	2.50%	3.60%	2.50%	5.35%	
Long Credit Bonds		3.74%			
	100.00%		100.00%		

# **Actuarial Assumptions (Cont'd)**

**Discount Rate -** The discount rate used to measure the total pension liability was 4.68% and 4.95% for TPAF as of June 30, 2014 and 2013, respectively, and 5.39% and 5.55% for PERS as of June 30, 2014 and 2013, respectively. For TPAF and PERS, these single blended discount rates were based on the long-term expected rate of return on pension plan investments of 7.9%, and a municipal bond rate of 4.29% and 4.63% as of June 30, 2014 and 2013, respectively, based on the Bond Buyer Go 20-Bond Municipal Bond Index which includes tax-exempt general obligation municipal bonds with an average rating of AA/ Aa or higher. The projection of cash flows used to determine the discount rates for TPAF and PERS assumed that contributions from plan members will be made at the current member contribution rates and that contributions from employers will be made based on the average of the last five years. Based on those assumptions, the plan's fiduciary net position was projected to be available to make projected future benefit payments of current plan members through 2027 for TPAF and 2033 for PERS. Therefore, the long-term expected rate of return on plan investments was applied to projected benefit payments after that date in determining the total pension liability.

# <u>Sensitivity of Charter School's Proportionate Share of Net Pension Liability to Changes in the Discount Rate</u>

**Teachers' Pension and Annuity Fund (TPAF)** - As indicated above, TPAF has a special funding situation where the State pays 100% of the Charter School's annual required contribution. As such, the net pension liability as of June 30, 2014 attributable to the Charter School is \$0 and the State's net pension liability attributable to the Charter School using a discount rate of 4.68%, as well as using a discount rate that is 1% lower or 1% higher than the current rates used is as follows:

	TPAF			
	1% Decrease ( <u>3.68%)</u>	Current Discount Rate (4.68%)	1% Increase ( <u>5.68%)</u>	
Charter School's Proportionate Share of the Net Pension Liability				
State's Proportionate Share of the Net Pension Liability	\$ 29,498,810.55	\$ 24,526,395.00	\$ 20,390,646.01	
	\$ 29,498,810.55	\$ 24,526,395.00	\$ 20,390,646.01	

# Sensitivity of Charter School's Proportionate Share of Net Pension Liability to Changes in the Discount Rate (Cont'd)

**Public Employees' Retirement System (PERS) -** The following presents the Charter School's proportionate share of the net pension liability at June 30, 2014 calculated using a discount rate of 5.39% for PERS, as well as what the Charter School's proportionate share of the net pension liability would be if it were calculated using a discount rate that is 1% lower or 1% higher than the current rates used:

	PERS				
	1% Decrease ( <u>4.39%)</u>	Current Discount Rate ( <u>5.39%)</u>	1% Increase ( <u>6.39%)</u>		
Charter School's Proportionate Share of the Net Pension Liability	\$ 6,571,790.11	\$ 5,223,857.10	\$ 4,091,936.42		

# Pension Plan Fiduciary Net Position

Detailed information about each pension plan's fiduciary net position is available in the separately issued New Jersey Division of Pension and Benefits financial report. Information on where to obtain the report is indicated at the beginning of this note.

## Note 10: STATE POST-RETIREMENT MEDICAL BENEFITS

P.L. 1987, c.384 of P.L. 1990, c.6 required Teachers' Pensions and Annuity Fund ("TPAF") and the Public Employees' Retirement System ("PERS"), respectively, to fund post-retirement medical benefits for those State employees who retire after accumulating 25 years of credited service or on a disability retirement. P.L. 2007, c.103 amended the law to eliminate the funding of postemployment medical benefits through the TPAF and PERS. It created separate funds outside of the pension plans for the funding and payment of postemployment medical benefits for retired State employees and retired educational employees. As of June 30, 2014, there were 103,432 retirees receiving postemployment medical benefits, and the State contributed \$1.04 billion on their behalf. The cost of these benefits is funded through contributions by the State in accordance with P.L. 1994, c.62. Funding of post-retirement medical premiums changed from a pre-funding basis to a pay-as-you-go basis beginning in fiscal year 1994.

The State is also responsible for the cost attributable to P.L. 1992 c.126, which provides free health benefits to members of PERS and the Alternate Benefit Program who retire from a board of education or county college with 25 years of service. The State paid \$165.8 million toward Chapter 126 benefits for 18,122 eligible retired members in fiscal year 2014.

## Note 11: ON-BEHALF PAYMENTS

For the fiscal year ended June 30, 2015, the Charter School has recognized as revenues and expenditures on-behalf payments made by the State for normal costs and post-retirement medical costs related to TPAF. The amounts recognized as revenues and expenditures in the fund financial statements for normal costs and post-retirement medical costs were \$294,555.00 and \$467,607.00, respectively.

# Note 12: RISK MANAGEMENT

The Charter School is exposed to various risks of loss related to torts; theft of, damage to, and destruction of assets; errors and omissions; injuries to employees; and natural disasters.

<u>Property and Liability Insurance</u> - The Charter School maintains commercial insurance coverage for property, liability, student accident, and surety bonds. A complete schedule of insurance coverage can be found in the Statistical Section of this Comprehensive Annual Financial Report.

New Jersey Unemployment Compensation Insurance - The Charter School has elected to fund its New Jersey Unemployment Compensation Insurance under the "Contribution Method". Under this plan, the Charter School is provided with an experience rate by the State of New Jersey upon which required unemployment contributions are calculated.

<u>Joint Insurance Pool</u> - The Charter School is a member of the New Jersey School Boards Association Insurance Group. The Group provides its members with the following coverage:

Workers' Compensation and Employer's Liability Liability other than Motor Vehicles Property Damage other than Motor Vehicles Motor Vehicles

The Group publishes its own financial report for the fiscal year ended June 30, 2015, which can be obtained from:

New Jersey Schools Insurance Group Website: http://www.njsig.org/financials.php

# **Note 13: DEFERRED COMPENSATION**

The Charter School offers its employees a choice of two deferred compensation plans created in accordance with Internal Revenue Code Sections 403(b) and 457. The plans, which are administered by the entities listed below, permit participants to defer a portion of their salary until future years. Amounts deferred under the plans are not available to employees until termination, retirement, death, or unforeseeable emergency. The plan administrators are as follows:

AXA Advisors Lincoln

#### **Note 14: COMPENSATED ABSENCES**

The Charter School accounts for compensated absences (e.g., unused vacation, sick leave) as directed by Governmental Accounting Standards Board Statement No. 16 (GASB 16), "Accounting for Compensated Absences". A liability for compensated absences attributable to services already rendered and not contingent on a specific event that is outside the control of the employer and employee is accrued as employees earn the rights to the benefits.

Per a LEAP Academy University Charter School, Inc. board policy adopted May of 2010, the number of days of vacation leave to be paid out for employees is capped at 10 days unless another agreement is in place for that employee. Employees are not compensated for unused sick days upon their separation from the Charter School.

The liability for vested compensated absences is recorded within those funds as the benefits accrue to employees. As of June 30, 2015, the liability for compensated absences in the governmental activities was \$83,150.98.

## Note 15: INTERFUND RECEIVABLES, PAYABLES, AND TRANSFERS

The composition of interfund balances as of June 30, 2015 is as follows:

<u>Fund</u>	Interfunds <u>Receivable</u>		Interfunds <u>Payable</u>
General Fund	\$	248,128.12	\$ 50,373.24
Special Revenue Fund			236,030.66
Capital Projects Fund		27,238.82	
Proprietary Fund		15,133.96	27,231.42
Fiduciary Funds		23,134.42	
	\$	313,635.32	\$ 313,635.32

The interfund receivables and payables above predominately resulted from payments made by certain funds on behalf of other funds. During the fiscal year 2016, the Charter School expects to liquidate such interfunds, depending upon the availability of cash flow.

Interfund Transfers:

	Transfer In:
Transfer Out:	Food Service <u>Fund</u>
<u>Iransier Out.</u>	
General Fund	\$ 175,921.11

During the fiscal year, the General Fund budget funded a deficit in the Food Service Enterprise Fund.

# Note 16: CONTINGENCIES

<u>Grantor Agencies</u> - Amounts received or receivable from grantor agencies could be subject to audit and adjustment by grantor agencies. Any disallowed claims, including amounts already collected, may constitute a liability of the applicable funds. The amount, if any, of expenditures which may be disallowed by the grantor cannot be determined at this time, although the Charter School expects such amount, if any, to be immaterial.

#### **Note 17: CONCENTRATIONS**

The Charter School depends on financial resources flowing from, or associated with, both the federal government and the State of New Jersey. As a result of this dependency, the Charter School is subject to changes in specific flows of intergovernmental revenues based on modifications to federal and State laws and federal and State appropriations.

# Note 18: COMMITMENTS

The Charter School had a few construction projects ongoing as of the fiscal year ended June 30, 2015 that are to continue into the subsequent fiscal years. These projects, which are related to the capital projects fund, are as follows:

Contract	Commitment <u>Date</u>	Amount <u>Outstanding</u>	
Lower School Flooring Wireless Network Installation	7/30/2014 10/31/2014	\$	91,882.74 27,520.00
		\$	119,402.74

## Note 19: <u>DEFICIT FUND BALANCES</u>

The Charter School had an accumulated deficit of (\$169,694.63) in the capital projects fund as of June 30, 2015. This deficit is the result of the Charter School utilizing temporary financing to fund expenditures for certain capital projects. As the Charter School permanently finances these appropriations, the Charter School will realize as revenues the proceeds of the financing. This deficit does not indicate that the Charter School is facing financial difficulties and is a permitted practice under accounting principles generally accepted in the United States of America.

## Note 20: <u>DEFICIT IN UNRESTRICTED NET POSITION</u>

The Charter School has a deficit in unrestricted net position in the governmental activities of \$3,272,157.77. This deficit resulted from the reduction by \$5,528,752.00 of prior year net position (Note 22) and the current year effect from the adoption of GASB 68 explained in Note 1.

### Note 21: FUND BALANCES

#### RESTRICTED

As stated in note 1, the restricted fund balance classification includes amounts that are restricted to specific purposes. Such restrictions, or constraints, are placed on the use of resources by either of the following: (1) externally imposed by creditors, grantors, contributors, or laws or regulations of other governments; or (2) imposed by law through constitutional provisions or enabling legislation. Specific restrictions of the Charter School's fund balance are summarized as follows:

## **General Fund**

For Debt Service - In accordance with the Charter School's debt service agreements, amounts have been restricted for future debt service of \$412,752.51 and \$1,097,586.65.

<u>For State Mandated Reserve</u> – In accordance with the New Jersey Charter School agreement, the Charter School has established an escrow that is restricted for the possible costs associated with the dissolution of the charter school. Within five years of the signing of the agreement, the reserve must reach a balance of \$75,000.00. As of June 30, 2015, the balance of the escrow is \$75,249.14.

# Note 21: FUND BALANCES (CONT'D)

## RESTRICTED (CONT'D)

**Special Revenue Fund** – As a result of the receipt of grants from local sources which have not been expended, there is a restricted fund balance in the Special Revenue Fund at June 30, 2015 in the amount of \$11.041.96.

#### **COMMITTED**

As stated in note 1, the committed fund balance classification includes amounts that can only be used for specific purposes pursuant to constraints imposed by formal action of the Charter School's highest level of decision-making authority, which is the Board of Trustees. Specific commitments of the Charter School's fund balance are summarized as follows:

**General Fund -** During the fiscal year ended June 30, 2015, the Board of Trustees entered into various contract agreements that had not been paid in full at fiscal year-end. These amounts were encumbered to commit a portion of unassigned fund balance for future payment of these contract agreements. As of June 30, 2015, \$857,436.99 has been committed for this purpose.

#### **ASSIGNED**

As stated in note 1, the assigned fund balance classification includes amounts that are constrained by the Charter School's *intent* to be used for specific purposes, but are neither restricted nor committed. Specific assignments of the Charter School's fund balance are summarized as follows:

#### **General Fund**

**Other Purposes -** As of June 30, 2015, the Charter School had \$99,229.16 of encumbrances outstanding for purchase orders and contracts signed by the Charter School, but not completed, as of the close of the fiscal year.

#### **UNASSIGNED**

As stated in note 1, the unassigned fund balance classification represents fund balance that has not been restricted, committed, or assigned to specific purposes. The Charter School's unassigned fund balance is summarized as follows:

General Fund - As of June 30, 2015, \$1,275,332.39 of general fund balance was unassigned.

**Capital Projects Fund** - The Charter School had a deficit of (\$169,694.63) in the capital projects fund as of June 30, 2015. As stated in note 1, when expenditures incurred for a specific purpose in this fund exceed the amounts restricted, committed, or assigned to those purposes, the deficit is presented as a negative unassigned fund balance (see note 19).

# Note 22: RESTATEMENT OF NET POSITION

As indicated in Note 1 to the financial statements, in fiscal year 2015, the Charter School adopted GASB Statement 68, Accounting and Financial Reporting for Pensions - an amendment of GASB Statement No. 27. As a result of implementing this new GASB statement, it was necessary to adjust unrestricted (deficit) net position in the government-wide financial statements, for this Charter School's proportionate share of the Public Employees' Retirement System (PERS) net pension liability. The cumulative effect on the financial statements as reported for June 30, 2014 is as follows:

<b>Net Position</b>	GASB			
As Previously Reported June 30, 2014	Net Pension Liability (1)	Deferred Outflows (2)	Accounts Payable (3)	Net Position As Restated June 30, 2014
\$ \$ 5,564,897.49				\$ 5,564,897.49
1,125,796.63				1,125,796.63
4,809.33				4,809.33
1,069,967.37	\$ (5,528,752.00)	\$ 230,013.00	\$ (230,013.00)	(4,458,784.63)
\$ 7,765,470.82	\$ (5,528,752.00)	\$ 230,013.00	\$ (230,013.00)	\$ 2,236,718.82
	As Previously Reported June 30, 2014 \$ 5,564,897.49 1,125,796.63 4,809.33 1,069,967.37	As Previously Reported June 30, 2014  State	As Previously Reported June 30, 2014  Net Pension Liability (1)  \$\$ 5,564,897.49  1,125,796.63 4,809.33 1,069,967.37  \$\$ (5,528,752.00) \$ 230,013.00	As Previously Reported June 30, 2014  Net Pension Liability (1)  0utflows (2)  Accounts Payable (3)  1,125,796.63 4,809.33 1,069,967.37  \$ (5,528,752.00) \$ 230,013.00 \$ (230,013.00)

- (1) Represents the Charter School's proportionate share of the Public Employees' Retirement System (PERS) June 30, 2013 Net Pension Liability.
- (2) Represents the Charter School's beginning deferred outflow of resources for contributions subsequent to the measurement date, paid on April 1, 2015.
- (3) Represents the Charter School's accounts payable for contributions subsequent to the measurement date, paid on April 1, 2015. The State of New Jersey Division of Pension and Benefits has an accounts accounts receivable recorded in the PERS Plan Audit.

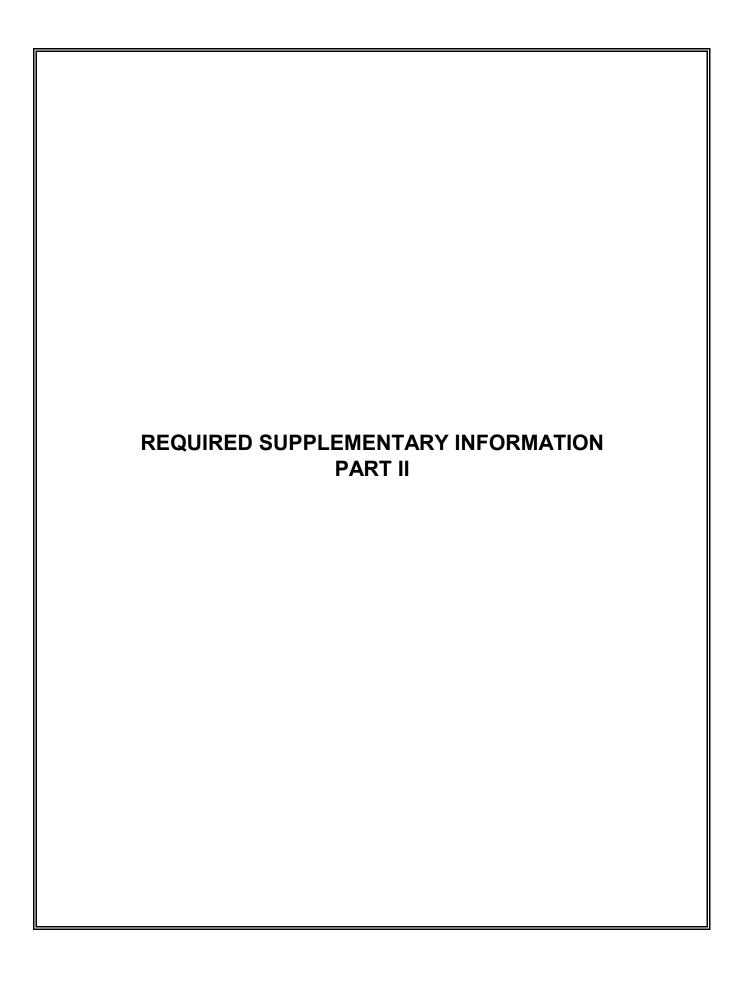
# Note 23: SUBSEQUENT EVENTS

## **Line of Credit**

On September 29, 2015, the Charter School drew the remaining balance of the line of credit issued to temporary fund a capital project for the replacement of the flooring in the lower school. The total loan payable in the amount of \$275,000.00 at an interest rate of 4.5% is expected to be converted to permanent financing for this project on January 1, 2016. (See note 6)

#### **Bonds Payable**

On October 5, 2015, the Charter School issued \$5,940,000.00 Charter School Refunding Bonds through the New Jersey Economic Development Authority. The proceeds were used to refund the balance of the 2003 Charter School Project Bonds for \$5,825,000.00 and \$115,000.00 for the cost of issuance on the refunding bonds. Through the refunding, the Charter School will realize a savings of \$1,018,701.31 over the term of the bonds. (See note 7)



BUDGETARY COMPARISON SCHEDULES

# LEAP ACADEMY UNIVERSITY CHARTER SCHOOL, INC.

General Fund
Required Supplementary Information
Budgetary Comparison Schedule
For the Fiscal Year Ended June 30, 2015

REVENUES:	Original <u>Budget</u>	Budget <u>Modifications</u>	Final <u>Budget</u>	<u>Actual</u>	Variance Positive (Negative) <u>Final to Actual</u>
Local Levy/Equalization Aid:					
Local Share State Share	\$ 17,556,000.00	\$ 1,940,155.00	\$ 19,496,155.00	\$ 1,543,422.00 17,020,917.00	\$ 1,543,422.00 (2,475,238.00)
Oldic Orland	Ψ 17,000,000.00	ψ 1,540,155.00	ψ 10,400,100.00	17,020,317.00	(2,473,230.00)
Total - Local Levy	17,556,000.00	1,940,155.00	19,496,155.00	18,564,339.00	(931,816.00)
Categorical Aid:					
Special Education Aid	350,000.00	(350,000.00)		330,886.00	330,886.00
Security Aid	518,407.00	(518,407.00)		544,514.00	544,514.00
Total - Categorical Aid	868,407.00	(868,407.00)		875,400.00	875,400.00
Other State Aid: TPAF Pension On Behalf Payments TPAF Pension On Behalf Payments-				294,555.00	294,555.00
Post Retirement Medical				467,607.00	467,607.00
TPAF Social Security Reimbursed				529,892.03	529,892.03
Total - Other State Aid				1,292,054.03	1,292,054.03
Federal Sources:					
Medicaid Reimbursement	16,728.00		16,728.00	34,995.00	18,267.00
Revenue from Other Sources: Rutgers Preschool Contract Miscellaneous Revenue	228,000.00	(1,243.64)	226,756.36	93,165.00 36,289.84	(133,591.36) 36,289.84
Interest and Other Revenue				1,685.65	1,685.65
Total - Revenue from Other Sources	228,000.00	(1,243.64)	226,756.36	131,140.49	(95,615.87)
Total Revenues	18,669,135.00	1,070,504.36	19,739,639.36	20,897,928.52	1,158,289.16

(Continued)

# LEAP ACADEMY UNIVERSITY CHARTER SCHOOL, INC.

General Fund Required Supplementary Information Budgetary Comparison Schedule

For the Fiscal Year Ended June 30, 2015

		Original <u>Budget</u>		Budget Modifications		Final <u>Budget</u> <u>Actual</u>			Variance Positive (Negative) <u>Final to Actual</u>	
EXPENDITURES:										
Instruction: Salaries of Teachers	•	C 044 COC 00	¢.	(44.024.70)	¢.	C 202 7FF 40	¢.	E 040 040 00	œ	200 545 04
Other Salaries for Instruction	\$	6,244,686.88 190.641.67	\$	(41,931.78)	\$	6,202,755.10 152,689.60	\$	5,912,210.06	\$	290,545.04 136.60
Purchased Professional and Technical Services		190,541.67		(37,952.07) (12,326.37)		178,257.00		152,553.00 70,367.25		107,889.75
General Supplies		177,478.05		144,870.98		322,349.03		302,318.22		20,030.81
Textbooks		123,508.90		(61,530.53)		61,978.37		60.167.81		1,810.56
Miscellaneous		23,860.00		9,859.75		33,719.75		29,759.25		3,960.50
Total Instructional Expenses		6,950,758.87		989.98		6,951,748.85		6,527,375.59		424,373.26
Administration:										
Salaries - Administration		1,414,493.85		(161,999.75)		1,252,494.10		1,251,792.85		701.25
Salaries of Secretarial and Clerical Assistants		694,828.73		(40,444.10)		654,384.63		653,956.75		427.88
Total Benefits Costs		2,688,557.42		(78,828.26)		2,609,729.16		2,534,604.96		75,124.20
Purchased Professional and Technical Services		1,131,580.69		(129,055.79)		1,002,524.90		857,164.43		145,360.47
Other Purchased Services		74,148.00		1,414.20		75,562.20		73,033.20		2,529.00
Communications		125,560.19		(68,427.15)		57,133.04		43,056.59		14,076.45
Supplies and Materials		53,487.43		72,861.05		126,348.48		122,597.49		3,750.99
Judgments Against Charter School		100,000.00		(100,000.00)						
Interest on Loans		14,200.00		(1,563.12)		12,636.88		12,000.53		636.35
Interest on Lease Purchase Agreements				6,462.73		6,462.73		6,462.73		
Interest on Mortgage and Other Capital Debt		618,528.99		180,286.40		798,815.39		798,755.96		59.43
Miscellaneous		35,721.25		17,951.95		53,673.20		49,893.75		3,779.45
Total Administrative Expenses		6,951,106.55		(301,341.84)		6,649,764.71		6,403,319.24		246,445.47

(Continued)

# LEAP ACADEMY UNIVERSITY CHARTER SCHOOL, INC.

General Fund Required Supplementary Information Budgetary Comparison Schedule

For the Fiscal Year Ended June 30, 2015

EXPENDITURES (CONT'D):	Original <u>Budget</u>	Budget Modifications	Final <u>Budget</u>	<u>Actual</u>	Variance itive (Negative) inal to Actual
Support Services:					
Salaries	\$ 975,648.18	\$ 792,797.50	\$ 1,768,445.68	\$ 1,716,635.25	\$ 51,810.43
Purchased Professional and Technical Services	534,806.00	60,583.50	595,389.50	527,686.50	67,703.00
Other Purchased Services	1,231,698.20	(360,936.85)	870,761.35	700,500.12	170,261.23
Rental of Land and Buildings Insurance for Property, Liability and Fidelity	383,055.60 85,200.00	(57,680.68) 2.174.29	325,374.92 87.374.29	325,374.92 87.374.29	
Supplies and Materials	65.289.13	128,798.00	194.087.13	183,396.55	10,690.58
Transportation - Other than to and from School	141,165.40	13,345.00	154,510.40	149,035.32	5,475.08
Energy Costs (Heat and Electricity)	550,200.00	(107,608.83)	442,591.17	350,156.49	92,434.68
Miscellaneous	275,997.63	(23,165.22)	252,832.41	 139,724.61	113,107.80
Total Support Services Expenses	 4,243,060.14	448,306.71	4,691,366.85	 4,179,884.05	 511,482.80
Capital Outlay:					
Non-instructional Equipment	17,000.00	488,658.01	505,658.01	137,120.26	368,537.75
Lease Purchase Agreements - Principal		35,758.29	35,758.29	32,863.31	2,894.98
Capital Debt Service Principal	1,033,994.87	(168,471.59)	865,523.28	865,523.28	
Other Puchased Professional Services - Construction	 12,546.25	 	 12,546.25	 12,546.25	
	 1,063,541.12	355,944.71	1,419,485.83	1,048,053.10	371,432.73
Assets Acquired Under Capital Lease (Non-Budget):					
Laptop Computers				268,433.51	(268,433.51)
	 	 		 268,433.51	(268,433.51)
Total Capital Outlay	 1,063,541.12	355,944.71	1,419,485.83	1,316,486.61	102,999.22

(Continued)

# LEAP ACADEMY UNIVERSITY CHARTER SCHOOL, INC.

General Fund
Required Supplementary Information
Budgetary Comparison Schedule
For the Fiscal Year Ended June 30, 2015

Original Budget <u>Budget Modifications</u>			Final <u>Budget</u>	<u>Actual</u>			Variance Positive (Negative) <u>Final to Actual</u>		
					\$	294,555.00 467,607.00 529,892.03	\$	(294,555.00) (467,607.00) (529,892.03)	
						1,292,054.03		(1,292,054.03)	
\$ 19,208,466.68	\$	503,899.56	\$	19,712,366.24	\$	19,719,119.52	\$	(6,753.28)	
 (539,331.68)		566,604.80		27,273.12		1,178,809.00		1,151,535.88	
						268,433.51 (125,697.68) (175,921.11) 292,235.04 718.75 26.97 276,579.64 323,748.22 (281,770.00) (310,000.00)		268,433.51 (125,697.68) (175,921.11) 292,235.04 718.75 26.97 276,579.64 323,748.22 (281,770.00) (310,000.00)	
						268,353.34		268,353.34	
(539,331.68)		566,604.80		27,273.12		1,447,162.34		1,419,889.22	
 2,370,424.50				2,370,424.50		2,370,424.50			
\$ 1,831,092.82	\$	566,604.80	\$	2,397,697.62	\$	3,817,586.84	\$	1,419,889.22 (Continued)	
\$	\$ 19,208,466.68 (539,331.68) (539,331.68) 2,370,424.50	\$ 19,208,466.68 \$ (539,331.68) (539,331.68) 2,370,424.50	\$ 19,208,466.68 \$ 503,899.56 (539,331.68) 566,604.80 (539,331.68) 566,604.80	\$ 19,208,466.68 \$ 503,899.56 \$ (539,331.68) 566,604.80 (539,331.68) 566,604.80	Budget         Modifications         Budget           \$ 19,208,466.68         \$ 503,899.56         \$ 19,712,366.24           (539,331.68)         566,604.80         27,273.12           (539,331.68)         566,604.80         27,273.12           2,370,424.50         2,370,424.50	Budget         Modifications         Budget           \$ 19,208,466.68         \$ 503,899.56         \$ 19,712,366.24         \$           (539,331.68)         566,604.80         27,273.12           (539,331.68)         566,604.80         27,273.12           2,370,424.50         2,370,424.50	Budget         Modifications         Budget         Actual           \$ 294,555.00         467,607.00 529,892.03           1,292,054.03         1,292,054.03           \$ 19,208,466.68         \$ 503,899.56         \$ 19,712,366.24         \$ 19,719,119.52           (539,331.68)         566,604.80         27,273.12         1,178,809.00           268,433.51         (125,697.68) (175,921.11)         292,235.04 718.75           26,97         276,579.64 323,748.22 (281,770.00) (310,000.00) (310,000.00) (310,000.00) (310,000.00) (310,000.00)         268,353.34           (539,331.68)         566,604.80         27,273.12         1,447,162.34 2,370,424.50         2,370,424.50	Budget         Modifications         Budget         Actual         F           \$ 294,555.00         \$ 294,555.00         \$ 467,607.00 529,892.03           \$ 19,208,466.68         \$ 503,899.56         \$ 19,712,366.24         \$ 19,719,119.52         \$ (539,331.68)           \$ (539,331.68)         \$ 566,604.80         27,273.12         1,178,809.00           \$ 268,433.51         (125,697.68) (175,921.11)         292,235.04 718.75           \$ 26.97         276,579.64 323,748.22 (281,770.00) (310,000.00)         (310,000.00)           \$ 268,353.34         (539,331.68)         \$ 566,604.80         27,273.12         1,447,162.34 2,370,424.50           \$ 2,370,424.50         2,370,424.50         2,370,424.50         2,370,424.50	

# LEAP ACADEMY UNIVERSITY CHARTER SCHOOL, INC.

General Fund
Required Supplementary Information
Budgetary Comparison Schedule
For the Fiscal Year Ended June 30, 2015

	Original <u>Budget</u>	Budget <u>Modifications</u>	Final <u>Budget</u>	<u>Actual</u>	Variance sitive (Negative) inal to Actual
Fund Balances, June 30 (Brought Forward)	\$ 1,831,092.82	\$ 566,604.80	\$ 2,397,697.62	\$ 3,817,586.84	\$ 1,419,889.22
Recapitulation: Restricted Fund Balance: Debt Service Reserve Sinking Fund Reserve State Mandated Reserve Committed Fund Balance: Year-End Encumbrances Assigned Fund Balance: Year-End Encumbrances Unassigned Fund Balance				\$ 412,752.51 1,097,546.66 75,249.14 857,436.99 99,229.16 1,275,372.38 3,817,586.84	

# LEAP ACADEMY UNIVERSITY CHARTER SCHOOL, INC.

Special Revenue Fund Required Supplementary Information Budgetary Comparison Schedule For the Fiscal Year Ended June 30, 2015

REVENUES:	Original <u>Budget</u>	Budget <u>Transfers</u>	Final <u>Budget</u>	<u>Actual</u>	Variance Positive (Negative) <u>Final to Actual</u>	
Local Sources:						
Arter Charter Grant		\$ 3,859.33	\$ 3,859.33	\$ 1,543.10	\$ (2,316.23)	
College Access	0.005.00	1,000.00	1,000.00	543.99	(456.01)	
NJSIG Safety Gratn	\$ 9,095.00		9,095.00	9,019.48	(75.52)	
	9,095.00	4,859.33	13,954.33	11,106.57	(2,847.76)	
Federal Sources:						
Title I, Part A	1,082,940.00	154,512.00	1,237,452.00	1,095,341.16	(142,110.84)	
Title II, Part A	66,784.00	2,146.00	68,930.00	67,056.00	(1,874.00)	
Title III	15,225.00	3,782.00	19,007.00	7,156.03	(11,850.97)	
I.D.E.A., Part B	291,974.00	123,598.00	415,572.00	331,476.52	(84,095.48)	
Race to the Top		27,372.52	27,372.52	9,459.33	(17,913.19)	
Instructional Improvement System						
(edConnectNJ) - Race to the Top Phase Three		50,000.00	50,000.00	42,600.90	(7,399.10)	
Farm to School Grant		33,468.52	33,468.52	29,370.69	(4,097.83)	
Total - Federal Sources	1,456,923.00	394,879.04	1,851,802.04	1,582,460.63	(269,341.41)	
Total Revenue	1,466,018.00	399,738.37	1,865,756.37	1,593,567.20	(272,189.17)	

# LEAP ACADEMY UNIVERSITY CHARTER SCHOOL, INC.

Special Revenue Fund Required Supplementary Information Budgetary Comparison Schedule For the Fiscal Year Ended June 30, 2015

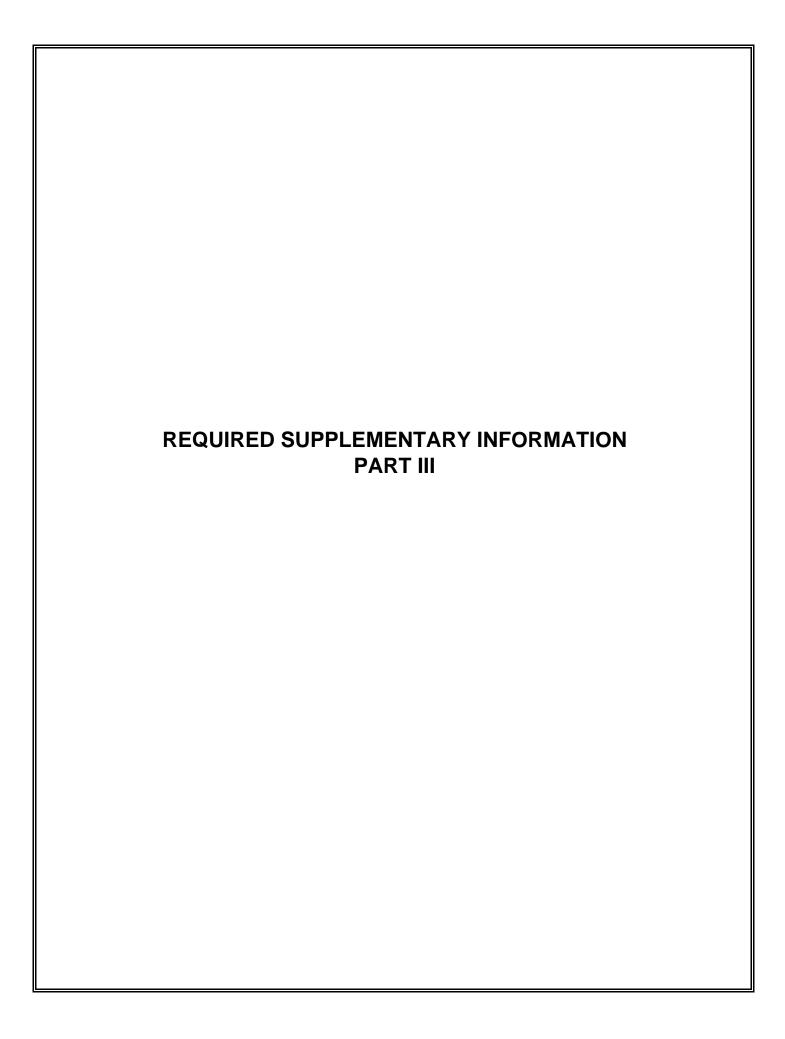
EXPENDITURES:	Original <u>Budget</u>	Budget <u>Transfers</u>	Final <u>Budget</u>	<u>Actual</u>	Variance Positive (Negative) Final to Actual (Continued)
Instruction:					
Salaries for Instruction	\$ 439,024.00	\$ 12,491.89	\$ 451,515.89	\$ 422,204.37	\$ 29,311.52
Purchased Professional and Technical Services	222,400.00	(7,400.00)	215,000.00	193,075.58	21,924.42
Other Purchased Services (400-500 series)		8,280.00	8,280.00	880.90	7,399.10
General Supplies	72,202.00	99,046.34	171,248.34	98,408.18	72,840.16
Total Instruction	733,626.00	112,418.23	846,044.23	714,569.03	131,475.20
Support Services:					
Salaries of Program Directors	80,000.00	(9,065.21)	70,934.79	68,839.60	2,095.19
Support Services - Salaries	10,600.00	16,676.11	27,276.11	13,850.00	13,426.11
Personal Services - Employee Benefits	270,835.00	(15,816.53)	255,018.47	230,874.23	24,144.24
Purchased Professional and Technical Services	303,939.00	52,505.51	356,444.51	303,866.20	52,578.31
Other Purchased Services (400-500 series)	4,600.00	26,957.09	31,557.09	17,764.12	13,792.97
Travel	2,500.00	15,577.69	18,077.69	8,393.10	9,684.59
Supplies and Materials	58,718.00	199,157.42	257,875.42	235,410.92	22,464.50
Other Objects	1,200.00	1,328.06	2,528.06		2,528.06
Total Support Services	732,392.00	287,320.14	1,019,712.14	878,998.17	140,713.97
Facilities Acquisition and Construction Services:					
Total Expenditures	1,466,018.00	399,738.37	1,865,756.37	1,593,567.20	272,189.17
Excess (Deficiency) of Revenues Over (Under) Expenditures					

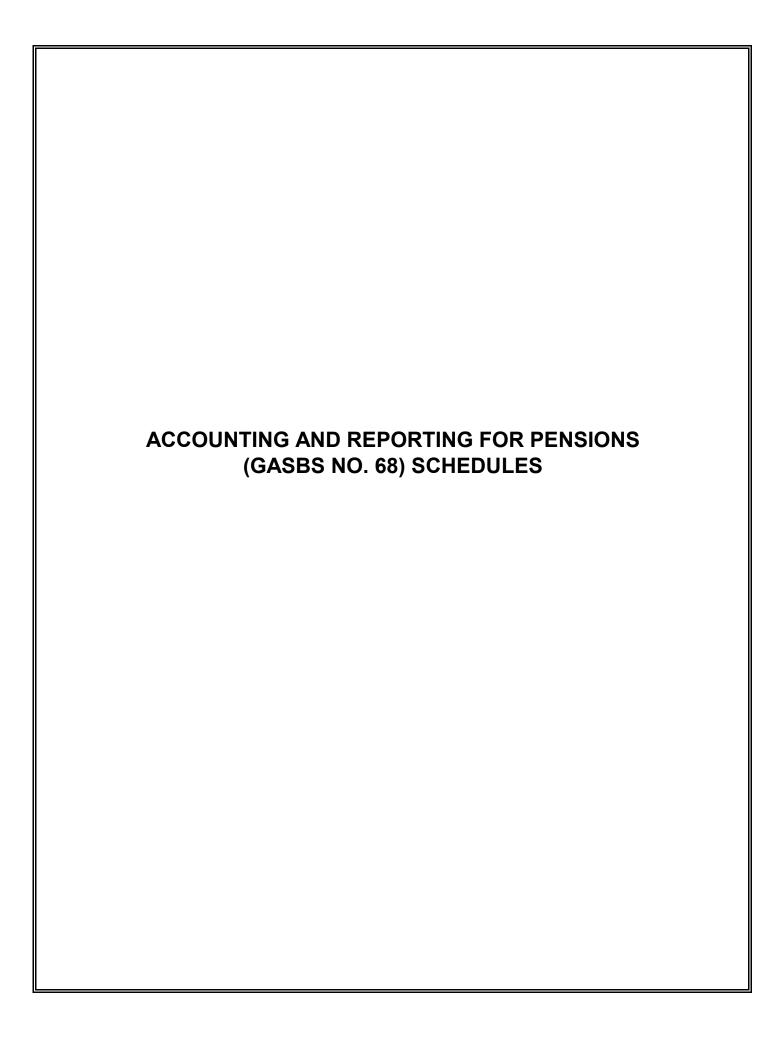
# LEAP ACADEMY UNIVERSITY CHARTER SCHOOL, INC.

Required Supplementary Information Budgetary Comparison Schedule Note to RSI For the Fiscal Year Ended June 30, 2015

Note A - Explanation of Differences between Budgetary Inflows and Outflows and GAAP Revenues and Expenditures.									
		General		Special Revenue					
Sources / Inflows of Resources:									
Actual amounts (budgetary basis) "revenue" from the budgetary comparison schedule (C-series)	\$	20,897,928.52	\$	1,593,567.20					
Difference between the local grant award amounts and the amounts realized as revenue on a budgetary basis				6,232.63					
Difference - Budget to GAAP:									
Grant accounting budgetary basis differs from GAAP in that encumbrances are recognized as expenditures, and the related revenue is recognized.				(166,243.97)					
Total revenues as reported on the statement of revenues, expenditures, and changes in fund balances - governmental funds. (B-2)	\$	20,897,928.52	\$	1,433,555.86					
Uses / Outflows of Resources:									
Actual amounts (budgetary basis) "total expenditures" from the budgetary comparison schedule	\$	19,719,119.52	\$	1,593,567.20					
Encumbrances for supplies and equipment ordered but not received is reported in the year the order is placed for budgetary purposes, but in the year the supplies are received									
for financial reporting purposes.				(166,243.97)					
Total expenditures as reported on the statement of revenues, expenditures, and changes in fund balances - governmental funds (B-2)	\$	19,719,119.52	\$	1,427,323.23					

N-1 The general fund budget uses GAAP basis therefore no reconciliation is necessary.





# LEAP ACADEMY UNIVERSITY CHARTER SCHOOL, INC.

Required Supplementary Information
Schedule of the Charter School's Proportionate Share of the Net Pension Liability
Public Employees' Retirement System (PERS)
Last Two Fiscal Years

	Measurement Date Ending June 3				
	<u>2014</u>			<u>2013</u>	
Charter School's Proportion of the Net Pension Liability	(	0.0279011432%	C	0.0289281896%	
Charter School's Proportionate Share of the Net Pension Liability	\$	5,223,857.00	\$	5,528,752.00	
Charter School's Covered-Employee Payroll	\$	1,776,453.00	\$	1,803,902.00	
Charter School's Proportionate Share of the Net Pension Liability as a Percentage of it's Covered-Employee Payroll		294.06%		306.49%	
Plan Fiduciary Net Position as a Percentage of the Total Pension Liability		52.08%		48.72%	

Note: This schedule is presented to illustrate the requirement to show information for 10 years. However, until a full 10-year trend is compiled, this presentation will only include information for those years for which information is available.

# LEAP ACADEMY UNIVERSITY CHARTER SCHOOL, INC.

Required Supplementary Information Schedule of the Charter School's Contributions Public Employees' Retirement System (PERS) Last Two Fiscal Years

	Fiscal Year Ended June 30,				
		<u>2015</u>		<u>2014</u>	
Contractually Required Contribution	\$	259,979.00	\$	230,013.00	
Contributions in Relation to the Contractually Required Contribution		(259,979.00)		(230,013.00)	
Contribution Deficiency (Excess)	\$	-	\$	-	
Charter School's Covered-Employee Payroll	\$	1,977,716.00	\$	1,776,453.00	
Contributions as a Percentage of Charter School's Covered-Employee Payroll		13.15%		12.95%	

Note: This schedule is presented to illustrate the requirement to show information for 10 years. However, until a full 10-year trend is compiled, this presentation will only include information for those years for which information is available.

# LEAP ACADEMY UNIVERSITY CHARTER SCHOOL, INC.

Required Supplementary Information
Schedule of the Charter School's Proportionate Share of the Net Pension Liability
Teachers' Pension and Annuity Fund (TPAF)
Last Two Fiscal Years

	Measurement Dat	e Ending June 30,
	<u>2014</u>	<u>2013</u>
Charter School's Proportion of the Net Pension Liability	0.00%	0.00%
State's Proportion of the Net Pension Liability Associated with the Charter School	100.00%	100.00%
	100.00%	100.00%
Charter School's Proportionate Share of the Net Pension Liability		
State's Proportionate Share of the Net Pension Liability Associated with the Charter School	\$ 24,526,395.00	\$ 20,511,366.00
	\$ 24,526,395.00	\$ 20,511,366.00
Charter School's Covered-Employee Payroll	\$ 5,930,851.00	\$ 5,101,905.00
Charter School's Proportionate Share of the Net Pension Liability as a Percentage of it's Covered-Employee Payroll		
State's Proportionate Share of the Net Pension Liability as a Percentage of it's Covered-Employee Payroll	413.54%	402.03%
Plan Fiduciary Net Position as a Percentage of the Total Pension Liability	33.64%	33.76%

Note: This schedule is presented to illustrate the requirement to show information for 10 years. However, until a full 10-year trend is compiled, this presentation will only include information for those years for which information is available.

# LEAP ACADEMY UNIVERSITY CHARTER SCHOOL, INC.

Required Supplementary Information Schedule of Charter School Contributions Teachers' Pension and Annuity Fund (TPAF) Last 10 Fiscal Years

This schedule is not applicable.

The Charter School is not required to make any contributions towards TPAF.

There is a special funding situation where the State of New Jersey pays 100% of the required contributions.

## LEAP ACADEMY UNIVERSITY CHARTER SCHOOL, INC.

Notes to Required Supplementary Information - Part III For the Fiscal Year Ended June 30, 2015

## Public Employees' Retirement System (PERS)

Changes in Benefit Terms - None

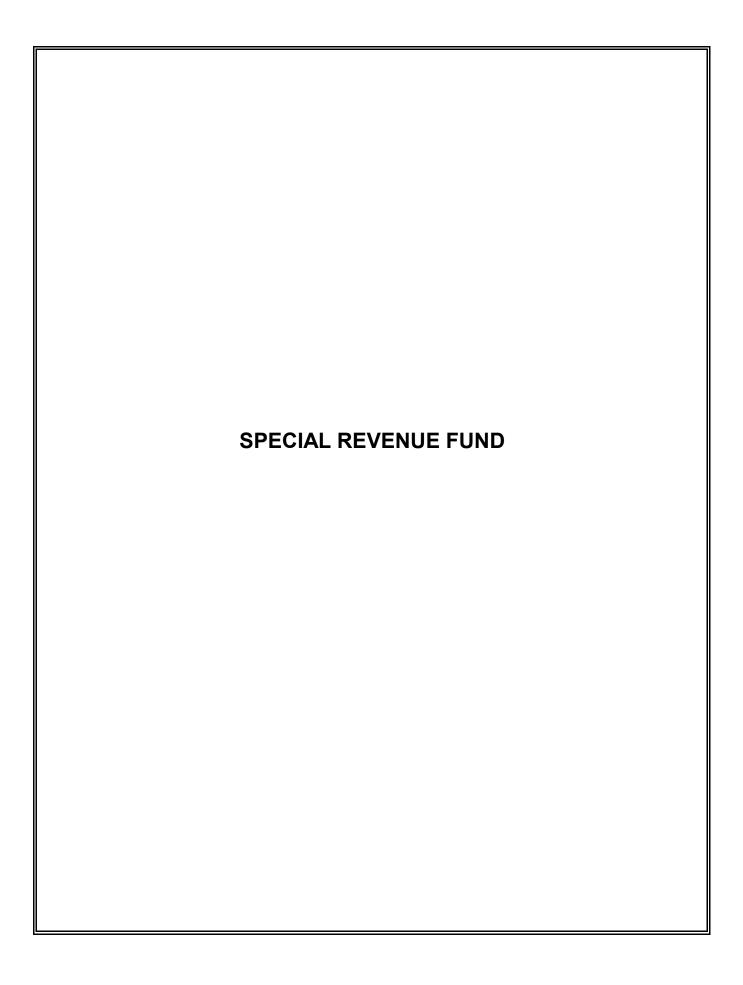
Changes in Assumptions - The discount rate changed from 5.55% as of June 30, 2013 to 5.39% as of June 30, 2014, in accordance with Paragraph 44 of GASB Statement No. 67.

## **Teachers' Pension and Annuity Fund (TPAF)**

Changes in Benefit Terms - None

Changes in Assumptions - The discount rate changed from 4.95% as of June 30, 2013 to 4.68% as of June 30, 2014, in accordance with Paragraph 44 of GASB Statement No. 67.

OTHER SUPPLEMENTARY INFORMATION	



24300 Exhibit E-1

# LEAP ACADEMY UNIVERSITY CHARTER SCHOOL, INC.

Special Revenue Fund
Combining Schedule of Revenues and Expenditures - Budgetary Basis
For the Fiscal Year Ended June 30, 2015

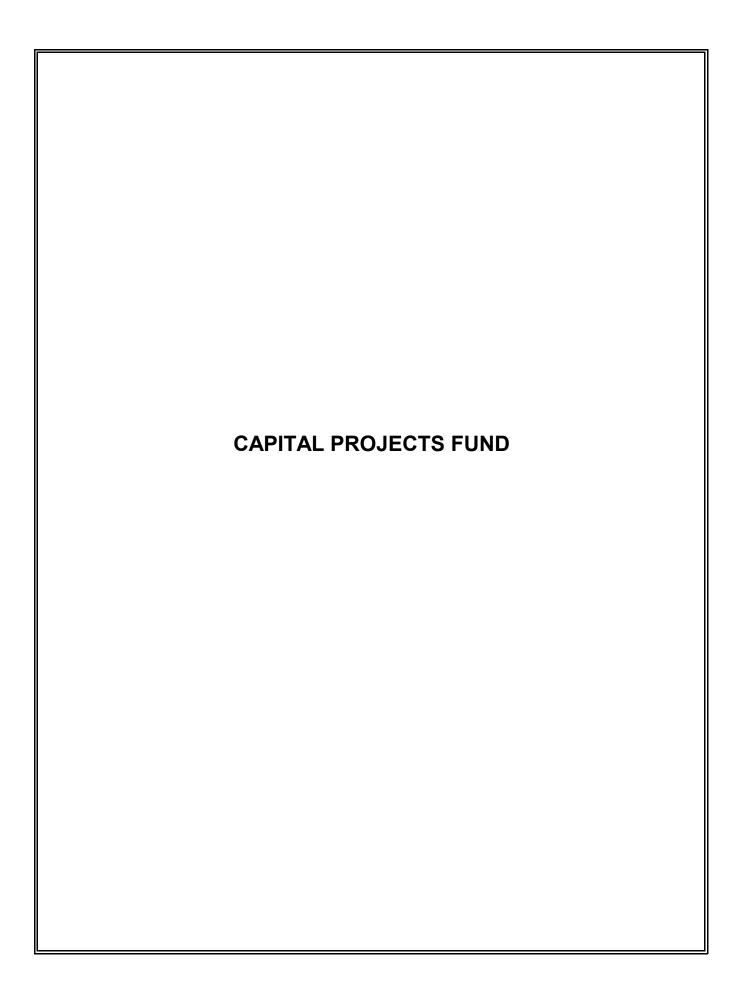
	N.C.L.B.				ARRA	Instructional Improvement System ARRA (edConnectNJ)		
	Title, Part A	Title II, Part A	Title III	I.D.E.A. Part B, Basic	Race to the	Race to the Top Phase Three	Total Carried <u>Forward</u>	
REVENUES:								
Federal Sources Local Sources	\$ 1,095,341.16	\$ 67,056.00	\$ 7,156.03	\$331,476.52	\$ 9,459.33	\$ 42,600.90	\$ 1,553,089.94	
Total Revenues	1,095,341.16	67,056.00	7,156.03	331,476.52	9,459.33	42,600.90	1,553,089.94	
EXPENDITURES:								
Instruction: Salaries for Instruction Purchased Professional and Technical Services	295,595.48 193,075.58		2,803.89	123,805.00		880.90	422,204.37 193,075.58 880.90	
Other Purchased Services (400-500 series) General Supplies	97,705.60		167.70	534.88		880.90	98,408.18	
Total Instruction	586,376.66		2,971.59	124,339.88		880.90	714,569.03	
Support Services: Salaries of Program Directors Support Services - Salaries Personal Services - Employee Benefits Purchased Professional and Technical Services Travel Supplies and Materials	4,685.00 149,461.71 133,427.50 8,333.77 200,215.40	65,898.00	1,965.00 349.65 974.79	68,509.60 81,062.87 49,500.01 7,394.16	7,200.00 59.33	26,000.00 15,720.00	68,509.60 13,850.00 230,874.23 274,825.51 8,393.10 224,304.35	
Total Support Services	508,964.50	67,056.00	4,184.44	207,136.64	9,459.33	41,720.00	838,520.91	
Total Expenditures	1,095,341.16	67,056.00	7,156.03	331,476.52	9,459.33	42,600.90	1,553,089.94	
Excess (Deficiency) of Revenues Over (Under) Expenditures							- (Continued)	

24300 Exhibit E-1

# LEAP ACADEMY UNIVERSITY CHARTER SCHOOL, INC.

Special Revenue Fund
Combining Schedule of Revenues and Expenditures - Budgetary Basis
For the Fiscal Year Ended June 30, 2015

	Total Brought <u>Forward</u>	Farm to School Grant	Arter Charter Grant	College Access	NJSIG Safety Grant	<u>Total</u>
REVENUES:						
Federal Sources Local Sources	\$ 1,553,089.94	\$ 29,370.69	\$ 1,543.10	\$ 543.99	\$ 9,019.48	\$ 1,582,460.63 11,106.57
Total Revenues	1,553,089.94	29,370.69	1,543.10	543.99	9,019.48	1,593,567.20
EXPENDITURES:						
Instruction: Salaries for Instruction Purchased Professional and Technical Services Other Purchased Services (400-500 series) General Supplies	422,204.37 193,075.58 880.90 98,408.18 714,569.03					422,204.37 193,075.58 880.90 98,408.18 714,569.03
Support Services: Salaries of Program Directors Support Services - Salaries Personal Services - Employee Benefits Purchased Professional and Technical Services Travel Supplies and Materials	68,509.60 13,850.00 230,874.23 274,825.51 8,393.10 224,304.35	330.00 29,040.69	1,543.10_	543.99	9,019.48	68,839.60 13,850.00 230,874.23 303,866.20 8,393.10 235,410.92
Total Support Services	838,520.91	29,370.69	1,543.10	543.99	9,019.48	878,998.17
Total Expenditures	1,553,089.94	29,370.69	1,543.10	543.99	9,019.48	1,593,567.20
Excess (Deficiency) of Revenues Over (Under) Expenditures						



24300 Exhibit F-1

# LEAP ACADEMY UNIVERSITY CHARTER SCHOOL, INC.

CAPITAL PROJECTS FUND Summary Schedule of Project Expenditures For the Fiscal Year Ended June 30, 2015

0			Expendit	Unexpended Balance		
Project Title/Issue	<u>Date</u>	<u>Apropriations</u>	Prior Years	Current Year	June 30, 2015	
Lower School Flooring Project Wireless Installation	10/23/2014 11/20/2014	\$ 275,000.00 105,000.00		\$ 169,810.44 104,884.19	\$ 105,189.56 115.81	
		\$ 380,000.00	\$ -	\$ 274,694.63	\$ 105,305.37	

24300 Exhibit F-2

# LEAP ACADEMY UNIVERSITY CHARTER SCHOOL, INC.

CAPITAL PROJECTS FUND

Summary Schedule of Revenues, Expenditures, and Changes in Fund Balance For the Fiscal Year Ended June 30, 2015

Revenues and Other Financing Sources Local Source - Loan Proceeds	\$ 105,000.00
	105,000.00
Expenditures and Other Financing Uses	
Expenditures: Construction Services	 274,694.63
Total Expenditures	 274,694.63
Excess (Deficiency) of Revenues Over (Under) Expenditures	(169,694.63)
Fund Balance, July 1	
Fund Balance, June 30 (Deficit)	\$ (169,694.63)

24300 Exhibit F-2a

## LEAP ACADEMY UNIVERSITY CHARTER SCHOOL, INC.

CAPITAL PROJECTS FUND

Schedule of Revenues, Expenditures, Project Balance and Project Status Lower School Flooring Project

From Inception and For the Fiscal Year Ended June 30, 2015

	Prior <u>Periods</u>	Current <u>Year</u>	<u>Totals</u>	Authorized <u>Cost</u>
Revenues and Other Financing Sources Local Source - Loan Proceeds			\$	275,000.00
Total Revenues				275,000.00
Expenditures and Other Financing Uses Construction Services		\$ 169,810.44 \$	169,810.44	275,000.00
Total Expenditures		169,810.44	169,810.44	275,000.00
Excess (Deficiency) of Revenues Over (Under) Expenditures	\$ -	\$ (169,810.44) \$	(169,810.44) \$	<u>-</u>
Undesignated Deficit		\$	(169,810.44)	

# **Additional Project Information**

**Project Number** N/A Grant Date N/A **Bond Authorization Date** NA **Bonds Authorized** NA Bonds Issued NA Original Authorized Cost 275,000.00 Additional Authorized Cost Revised Authorized Cost 275,000.00 Percentage Increase over Original Authorized Cost Percentage Completion 62%

Percentage Completion 62%
Original Target Completion Date 8/31/2015
Revised Target Completion Date 8/31/2015

24300 Exhibit F-2b

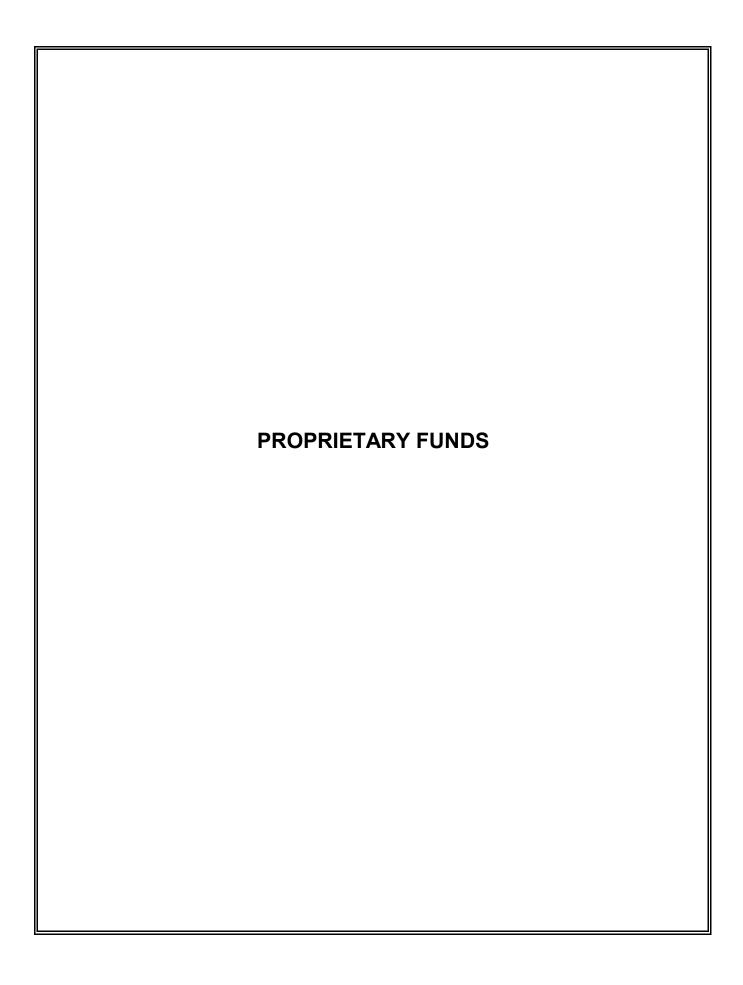
# LEAP ACADEMY UNIVERSITY CHARTER SCHOOL, INC.

CAPITAL PROJECTS FUND

Schedule of Revenues, Expenditures, Project Balance and Project Status Wireless Installation

From Inception and For the Fiscal Year Ended June 30, 2015

		Prior <u>Periods</u>	Current <u>Year</u>	<u>Totals</u>	A	Authorized <u>Cost</u>
Revenues and Other Financing Sources Local Source - Loan Proceeds			\$ 105,000.00	\$ 105,000.00	\$	105,000.00
Total Revenues			105,000.00	105,000.00		105,000.00
Expenditures and Other Financing Uses Construction Services			104,884.19	104,884.19		105,000.00
Total Expenditures			104,884.19	104,884.19		105,000.00
Excess (Deficiency) of Revenues Over (Under) Expenditures	\$	-	\$ 115.81	\$ 115.81	\$	<u>-</u>
Designated for Subsequent Years Expenditures				\$ 115.81		
Additional Project Information						
Project Number		N/A				
Grant Date		N/A				
Bond Authorization Date		N/A				
Bonds Authorized		N/A				
Bonds Issued	\$	N/A				
Original Authorized Cost Additional Authorized Cost	Φ	105,000.00				
Revised Authorized Cost		105,000.00				
Percentage Increase over Original Authorized Cost		,				
Percentage Completion		100%				
Original Target Completion Date		1/31/2015				
Revised Target Completion Date		1/31/2015				



24300 Exhibit G-1

# LEAP ACADEMY UNIVERSITY CHARTER SCHOOL, INC.

Proprietary Fund Statement of Net Position June 30, 2015

	Food <u>Service</u>
ASSETS:	
Current Assets: Cash Intergovernmental Accounts Receivable: State Federal Other Interfund Accounts Receivable: Due Special Revenue Fund Inventories	\$ 17,262.20 1,496.00 87,489.66 111,026.55 15,133.96 13,616.15
Total Current Assets	246,024.52
Noncurrent Assets: Furniture, Fixtures and Equipment Less Accumulated Depreciation	276,680.55 (126,907.33)
Total Noncurrent Assets	149,773.22
Total Assets	395,797.74
LIABILITIES:	
Current Liabilities: Accounts Payable Due to General Fund	218,793.10 27,231.42
Total Current Liabilities	246,024.52
NET POSITION:	
Net Investment in Capital Assets Unrestricted	149,773.22
Total Net Position	\$ 149,773.22

24300 Exhibit G-2

# LEAP ACADEMY UNIVERSITY CHARTER SCHOOL, INC.

Proprietary Fund

Statement of Revenues, Expenses and Changes in Fund Net Position For the Fiscal Year Ended June 30, 2015


	Food <u>Service</u>
OPERATING REVENUES:	
Charges for Services: Daily Sales - Reimbursable Programs Daily Sales - Non-Reimbursable Programs Special Functions Rutgers - ELRA Contract	\$ 66,002.97 43,641.39 2,181.16 131,444.00
Total Operating Revenues	243,269.52
OPERATING EXPENSES:	
Salaries Employee Benefits Other Purchased Services General Supplies Depreciation Cost of Sales Miscellaneous Expenses	482,866.67 71,287.76 44,764.47 49,719.11 15,250.33 580,890.54 72.75
Total Operating Expenses	1,244,851.63
Operating Income / (Loss)	(1,001,582.11)
NONOPERATING REVENUES (EXPENSES):	
State Sources: State School Lunch Program Federal Sources: National School Lunch Program National School Breakfast Program After School Snack Program Food Distribution Program Fresh Fruit and Vegetables Program School Meals Equipment and School Breakfast Expansion Interest and Investment Revenue	13,377.66 642,686.18 214,121.68 6,573.94 56,936.57 32,754.50 8,952.99 30.70
Total Nonoperating Revenues (Expenses)	975,434.22
Income (Loss) before Contributions and Transfers	(26,147.89)
Operating Transfer In - General Fund	175,921.11
Change in Net Position	149,773.22
Net Position July 1	
Net Position June 30	\$ 149,773.22

24300 Exhibit G-3

# LEAP ACADEMY UNIVERSITY CHARTER SCHOOL, INC.

Proprietary Fund Statement of Cash Flows For the Fiscal Year Ended June 30, 2015

	Food <u>Service</u>
CASH FLOWS FROM OPERATING ACTIVITIES:	
Receipts from Customers Payments to Employees Payments for Employee Benefits Payments to Suppliers	\$ 178,471.52 (482,866.67) (71,287.76) (518,763.76)
Net Cash Provided by (used for) Operating Activities	 (894,446.67)
CASH FLOWS FROM NON-CAPITAL FINANCING ACTIVITIES:	
State Sources Federal Sources Operating Subsidies and Transfers to Other Funds	12,979.64 960,468.63 (58,748.53)
Net Cash Provided by (used for) Non-Capital Financing Activities	 914,699.74
CASH FLOWS FROM CAPITAL AND RELATED FINANCING ACTIVITIES:	
Purchases of Capital Assets	 (8,717.55)
Net Cash Provided by (used for) Capital and Related Financing Activities	 (8,717.55)
CASH FLOWS FROM INVESTING ACTIVITIES:	
Interest and Dividends	30.70
Net Cash Provided by (used for) Investing Activities	30.70
Net Increase (Decrease) in Cash and Cash Equivalents	11,566.22
Balance July 1	 5,695.98
Balance June 30	\$ 17,262.20
Reconciliation of Operating Income (Loss) to Net Cash Provided (Used) by Operating Activities: Operating Income (Loss) Adjustments to Reconcile Operating Income (Loss) to Net Cash Provided by (used for) Operating Activities:	\$ (1,001,582.11)
Depreciation Food Distribution Program (Increase) Decrease in Accounts Receivable, net (Increase) Decrease in Inventories Increase (Decrease) in Accounts Payable	15,250.33 56,936.57 (64,798.00) (6,519.12) 106,265.66
Total Adjustments	107,135.44
Net Cash Provided by (used for) Operating Activities	\$ (894,446.67)



# LEAP ACADEMY UNIVERSITY CHARTER SCHOOL, INC.

Fiduciary Funds
Combining Statement of Fiduciary Net Position
June 30, 2015

	Trust Fund			Agency	y Fun	ds	
ASSETS:	Private Purpose Scholarship <u>Fund</u>			Student <u>Activity</u>	•		<u>Total</u>
Cash and Cash Equivalents Interfund Accounts Receivable:	\$	2,495.25	\$	29,780.01	\$	5,251.66	\$ 37,526.92
Due from General Fund				19,415.66		3,718.76	 23,134.42
Total Assets		2,495.25	\$	49,195.67	\$	8,970.42	60,661.34
LIABILITIES:							
Payroll Deductions and Withholdings Accounts Payable Payable to Student Groups Payable to Parent Unit			\$	13,395.24 29,733.81 6,066.62	\$	8,970.42	8,970.42 13,395.24 29,733.81 6,066.62
Total Liabilities			\$	49,195.67	\$	8,970.42	58,166.09
NET POSITION: Held for Scholarships		2,495.25					 2,495.25
Total Net Position	\$	2,495.25					\$ 2,495.25

# LEAP ACADEMY UNIVERSITY CHARTER SCHOOL, INC.

Fiduciary Funds
Statement of Changes in Fiduciary Net Position
For the Fiscal Year Ended June 30, 2015

ADDITIONS:	F	Private Purpose holarship <u>Fund</u>
Program Revenues	\$	100.00
Total Contributions		100.00
Investment Earnings: Interest		2.57
Total Additions		102.57
DEDUCTIONS:		
Program Expenditures		300.00
Total Deductions		300.00
Change in Net Position		(197.43)
Net Position July 1		2,692.68
Net Position June 30	\$	2,495.25

# LEAP ACADEMY UNIVERSITY CHARTER SCHOOL, INC.

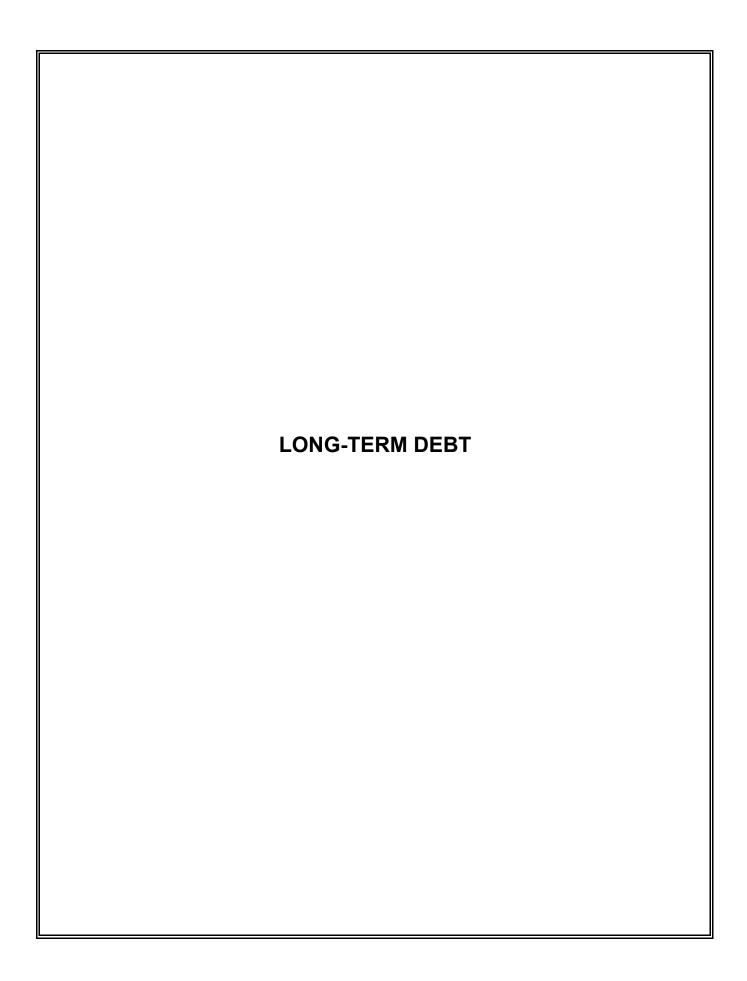
Fiduciary Funds
Student Activity Agency Fund Schedule of Receipts and Disbursements
For the Fiscal Year Ended June 30, 2015

	Balance <u>June 30, 2014</u>					
LEAP Academy University Charter School: Student Groups Parent Unit	\$ 28,814.04 7,184.53	\$ 84,352.34 30,726.44	\$ 83,432.57 31,844.35	\$ 29,733.81 6,066.62		
	\$ 35,998.57	\$ 115,078.78	\$ 115,276.92	\$ 35,800.43		

# LEAP ACADEMY UNIVERSITY CHARTER SCHOOL, INC.

Fiduciary Funds
Payroll Agency Fund Schedule of Receipts and Disbursements
June 30, 2015

	Balance <u>June 30, 2014</u>	<u>Additions</u>	<u>Deletions</u>	Balance June 30, 2015		
ASSETS:						
Cash and Cash Equivalents Interfund Accounts Receivable:	\$ 9,959.16	\$ 10,730,176.90	\$ 10,734,884.40	\$ 5,251.66		
Due General Fund	1,868.50	236,172.82	234,322.56	3,718.76		
Total Assets	\$ 11,827.66	\$ 10,966,349.72	\$ 10,969,206.96	\$ 8,970.42		
LIABILITIES:						
Intrafund Accounts Payable Due Unemployment Trust Fund	\$ 5,004.56		\$ 5,004.56			
Payroll Deductions and Withholdings Net Payroll	6,823.10	\$ 4,373,257.16 6,593,092.56	4,371,109.84 6,593,092.56	\$ 8,970.42		
Total Liabilities	\$ 11,827.66	\$ 10,966,349.72	\$ 10,969,206.96	\$ 8,970.42		



Schedule of Serial Bonds For the Fiscal Year Ended June 30, 2015

<u>Issue</u>	Date of Issue	Amount of Issue	<u>Annua</u> <u>Date</u>	l Maturities Amount	Interest <u>Rate</u>	Balance June 30, 2014	<u>lssued</u>	Retired	Balance <u>June 30, 2015</u>
Serial Bonds:									
Charter School Project Bonds	10/2/2003	\$ 8,500,000.00	9/1/2015	\$ 325,000.00	4.00%				
			9/1/2016	335,000.00					
			9/1/2017 9/1/2018	350,000.00	4.400/				
			9/1/2018	370,000.00 385,000.00	4.10% 4.25%				
			9/1/2019	400,000.00	4.25%				
			9/1/2021	420,000.00	4.45%				
			9/1/2022	440,000.00	4.50%				
			9/1/2023	460,000.00	4.60%				
			9/1/2024	485,000.00	4.75%				
			9/1/2025	505,000.00					
			9/1/2026	530,000.00					
			9/1/2027	560,000.00					
			9/1/2028	585,000.00		\$ 6,460,000.00		\$310,000.00	\$ 6,150,000.00
Charter School Revenue Bonds:									
Series 2014A (Tax Exempt)	9/29/2014	9,500,000.00	10/1/2020	120,000.00	8.00%				
Series 2014B (Taxable)	9/29/2014	500,000.00	10/1/2021	125,000.00					
			10/1/2022	140,000.00					
			10/1/2023	150,000.00					
			10/1/2024	165,000.00	5.125%				
			10/1/2025	170,000.00	6.00%				
			10/1/2026	180,000.00					
			10/1/2027 10/1/2028	190,000.00					
			10/1/2028	200,000.00 210,000.00					
			10/1/2029	225,000.00					
			10/1/2030	240,000.00					
			10/1/2031	250,000.00					
			10/1/2033	265,000.00					
			10/1/2034	280,000.00					
			10/1/2035	300,000.00	6.20%				
			10/1/2036	320,000.00					
			10/1/2037	340,000.00					
			10/1/2038	360,000.00					
			10/1/2039	380,000.00					
			10/1/2040	405,000.00					(Continued)
			10/1/2041	430,000.00					(Continued)

## 24300 Exhibit I-1

# LEAP ACADEMY UNIVERSITY CHARTER SCHOOL, INC.

Schedule of Serial Bonds For the Fiscal Year Ended June 30, 2015

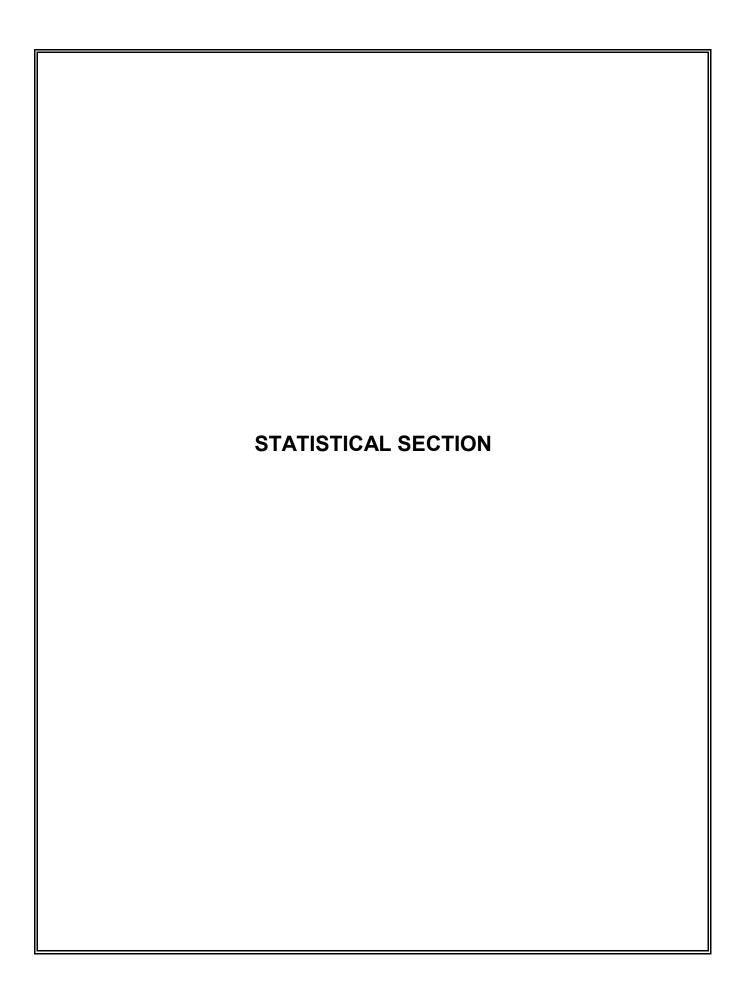
<u>Issue</u>	Date of Issue	Amount of Issue	Annual <u>Date</u>	Maturities Amount	Interest <u>Rate</u>	Balance June 30, 2014	Issued	Retired	Balance June 30, 2015
Charter School Revenue Bonds (C	Cont'd):								
Series 2014A (Tax Exempt)	9/29/2014	\$ 9,500,000.00	10/1/2042	\$455,000.00	6.20%				
Series 2014B (Taxable)	9/29/2014	500,000.00	10/1/2043	485,000.00					
, ,			10/1/2044	515,000.00					
			10/1/2045	550,000.00	6.30%				
			10/1/2046	580,000.00					
			10/1/2047	620,000.00					
			10/1/2048	655,000.00					
			10/1/2049	695,000.00			\$ 10,000,000.00		\$ 10,000,000.00
						\$ 6,460,000.00	\$ 10,000,000.00	\$310,000.00	\$ 16,150,000.00

#### 24300 Exhibit 1-2

## LEAP ACADEMY UNIVERSITY CHARTER SCHOOL, INC.

Schedule of Obligations Under Capital Leases
For the Fiscal Year Ended June 30, 2015

<u>SERIES</u>	Date of <u>Lease</u>	Term of <u>Lease</u>	Interest Rate <u>Payable</u>	Amount of C Principal	Original Issue Interest	Amount Outstanding July 1, 2014	Issued Current <u>Year</u>	Retired Current <u>Year</u>	Amount Outstanding June 30, 2015
2011 IC Corp 54 Passenger Bus	March 30, 2010	June 30, 2010 to December 31, 2014	4.00%	\$ 82,115.00	\$ 8,971.80	\$ 8,930.04		\$ 8,930.04	
Laptop Computers	December 1, 2014	January 1, 2015 to December 31, 2019	5.00%	268,433.51	35,504.14		\$ 268,433.51	23,933.27	\$ 244,500.24
						\$ 8,930.04	\$ 268,433.51	\$ 32,863.31	\$ 244,500.24



Financial Trends Information
Financial trends information is intended to assist the user in understanding and assessing how the Charter School's financial position has changed over time. Please refer to the following exhibits for a historical view of the Charter School's financial performance.

Net Position by Component
Last Ten Fiscal Years (accrual basis of accounting)
Unaudited

	Fiscal Year Ending June 30.									
	<u>2015*</u>	<u>2014</u>	<u>2013</u>	<u>2012</u>	<u>2011</u>	<u>2010</u>	<u>2009</u>	<u>2008</u>	<u>2007</u>	<u>2006 (1)</u>
Governmental Activities										
Net Investment in Capital Assets	\$ 3,866,545.72	\$ 5,564,897.49	\$ 5,540,432.23	\$ (512,995.84)	\$ 4,847,133.82	\$ 3,286,633.42	\$ 3,112,842.13	\$ 3,251,012.41	\$ 3,425,178.43	\$ 3,980,887.54
Restricted	2,895,846.81	1,130,605.96	806,270.22	6,955,011.41	370,916.10	368,286.58	365,752.47	352,093.37	362,413.34	
Unrestricted	(3,272,117.93)	1,069,967.37	726,198.06	575,314.99	1,709,409.29	2,417,645.35	1,549,213.43	475,014.33	178,375.06	320,396.94
Total Governmental Activities Net Position	\$ 3,490,274.60	\$ 7,765,470.82	\$ 7,072,900.51	\$ 7,017,330.56	\$ 6,927,459.21	\$ 6,072,565.35	\$ 5,027,808.03	\$ 4,078,120.11	\$ 3,965,966.83	\$ 4,301,284.48
Business-type Activities Net Investment in Capital Assets Unrestricted (Deficit)	\$ 149,773.22	\$ 156,306.00 (156,306.00)	\$ 156,306.00 (266,916.20)	\$ 71,483.00 (343,724.66)	\$ 87,857.62	\$ 90,309.67	\$ 85,992.06	\$ 94,756.72	\$ 103,802.54 (63,514.15)	\$ 34,705.81 (14,030.38)
Total Business-type Activities Net Position	\$ 149,773.22	\$ -	\$ (110,610.20)	\$ (272,241.66)	\$ 87,857.62	\$ 90,309.67	\$ 85,992.06	\$ 94,756.72	\$ 40,288.39	\$ 20,675.43
District-wide Net Investment in Capital Assets Restricted Unrestricted (Deficit)	\$ 4,016,318.94 2,895,846.81 (3,272,117.93)	\$ 5,721,203.49 1,130,605.96 913,661.37	\$ 5,696,738.23 806,270.22 459,281.86	\$ (441,512.84) 6,955,011.41 231,590.33	\$ 4,934,991.44 370,916.10 1,709,409.29	\$ 3,376,943.09 368,286.58 2,417,645.35	\$ 3,198,834.19 365,752.47 1,549,213.43	\$ 3,345,769.13 352,093.37 475,014.33	\$ 3,528,980.97 362,413.34 114,860.91	\$ 4,015,593.35 306,366.56
Total District-wide Net Position	\$ 3,640,047.82	\$ 7,765,470.82	\$ 6,962,290.31	\$ 6,745,088.90	\$ 7,015,316.83	\$ 6,162,875.02	\$ 5,113,800.09	\$ 4,172,876.83	\$ 4,006,255.22	\$ 4,321,959.91

<sup>(1)</sup> Change in fiscal year from July 31 to June 30. For 2006, the amounts reported are for an eleven month period.

Source: Comprehensive Annual Financial Report Exhibit A-1

<sup>\*</sup>Amounts for the year 2015 include the implementation of Governmental Accounting Standards Board Statement No. 68, Accounting and Financial Reporting for Pensions - an amendment of GASB Statement No. 27, and GASB Statement No. 71, Pension Transition for Contributions Made Subsequent to the Measurement Date - an amendment of GASB Statement No. 68.

Changes in Net Position

Last Nine Fiscal Years (accrual basis of accounting)
Unaudited

	<u>2015*</u>	2014	<u>2013</u>	Fiscal 2012	Year Ending June 3	<u>0,</u> <u>2010</u>	2009	<u>2008</u>	<u>2007</u>	2006 (1)
Expenses Governmental Activities Instruction Administration	\$ 8,092,058.48 7,950,283.88	\$ 8,377,052.13 6.804.647.11	\$ 8,123,628.90 5,543,619.01	\$ 6,162,700.29 3,275,635.42	\$ 5,218,477.56 2,969,821.70	\$ 4,766,178.72 3,170,749.46	\$ 4,273,627.54 2,631,365.92	\$ 4,119,025.29 2.692.493.55	\$ 4,602,168.06 2.133.831.62	\$ 3,529,394.65 1,849,790.72
Support Services Interest on Long Term Debt Unallocated Amortization and Depreciation	5,261,626.38 1,342,285.33	4,593,787.61 841,420.17	4,437,863.61 572,294.65	4,478,028.68 786,648.55 5,678.66	3,652,161.40 406,797.79 8,616.02	3,129,000.76 432,223.95 18,847.55	3,180,982.01 444,170.33 29,439.32	2,713,035.73 455,366.18 29,439.32	2,951,983.26 487,270.65 29,439.33	2,041,076.66 448,953.64 370,597.81
Total Governmental Activities Expenses	22,646,254.07	20,616,907.02	18,677,406.17	14,708,691.60	12,255,874.47	11,517,000.44	10,559,585.12	10,009,360.07	10,204,692.92	8,239,813.48
Business-type Activities: Food Service	1,244,851.63	1,145,665.68	1,091,167.24	1,027,915.73	1,145,665.68	680,342.86	564,600.54	608,639.88	645,744.03	547,608.26
Total Business-type Activities Expense	1,244,851.63	1,145,665.68	1,091,167.24	1,027,915.73	1,145,665.68	680,342.86	564,600.54	608,639.88	645,744.03	547,608.26
Total Government-Wide Expenses	\$ 23,891,105.70	\$ 21,762,572.70	\$ 19,768,573.41	\$ 15,736,607.33	\$ 13,401,540.15	\$ 12,197,343.30	\$ 11,124,185.66	\$ 10,617,999.95	\$ 10,850,436.95	\$ 8,787,421.74
Program Revenues Governmental Activities: Operating Grants and Contributions Capital Grants and Contributions	\$ 3,750,804.89	\$ 2,913,464.88	\$ 1,833,393.50	\$ 2,491,184.79	\$ 1,225,257.26	\$ 1,500,923.91 258,960.42	\$ 1,432,949.12	\$ 1,164,496.05	\$ 1,163,938.67	\$ 965,988.36
Total Governmental Activities Program Revenues	3,750,804.89	2,913,464.88	1,833,393.50	2,491,184.79	1,225,257.26	1,759,884.33	1,432,949.12	1,164,496.05	1,163,938.67	965,988.36
Business-type activities: Charges for services Food Service Operating Grants and Contributions	243,269.52 975,403.52	126,754.65 917,782.55	202,013.15 760,758.05	189,619.42 486,275.38	77,400.96 518,191.92	53,084.59 539,501.54	43,366.14 440,686.82	56,294.63 461,037.20	59,930.99 435,685.92	65,552.41 393,667.95
Total Business-type Activities Program Revenues	1,218,673.04	1,044,537.20	962,771.20	675,894.80	595,592.88	592,586.13	484,052.96	517,331.83	495,616.91	459,220.36
Total Government-Wide Program Revenues	\$ 4,969,477.93	\$ 3,958,002.08	\$ 2,796,164.70	\$ 3,167,079.59	\$ 1,820,850.14	\$ 2,352,470.46	\$ 1,917,002.08	\$ 1,681,827.88	\$ 1,659,555.58	\$ 1,425,208.72
Net (Expense)/Revenue Governmental Activities Business-type Activities	\$ (18,895,449.18) (26,178.59)	\$ (17,703,442.14) (101,128.48)	\$ (16,844,012.67) (128,396.04)	\$ (12,217,506.81) (352,020.93)	\$ (11,030,617.21) (550,072.80)	\$ (9,757,116.11) (87,756.73)	\$ (9,126,636.00) (80,547.58)	\$ (8,844,864.02) (91,308.05)	\$ (9,040,754.25) (150,127.12)	\$ (7,273,825.12) (88,387.90)
Total Government-Wide Net Expense	\$ (18,921,627.77)	\$ (17,804,570.62)	\$ (16,972,408.71)	\$ (12,569,527.74)	\$ (11,580,690.01)	\$ (9,844,872.84)	\$ (9,207,183.58)	\$ (8,936,172.07)	\$ (9,190,881.37)	\$ (7,362,213.02)
General Revenues and Other Changes in Net Assets Governmental Activities: Local Levy Catergorical Aid and Other State and Federal Aid - Not Restricted Loan Proceeds	\$ 18,564,339.00 910,395.00	\$ 17,502,834.00 1,004,955.85	\$ 16,039,557.00 1,067,406.68	\$ 11,167,658.00 695,724.00	\$ 10,770,723.00 979,962.66	\$ 9,853,628.00 927,862.52	\$ 9,029,352.00 926,792.65	\$ 6,809,193.00 2,166,141.05	\$ 6,560,406.00 2,127,210.50	\$ 5,773,255.00 1,677,268.68
Investment Earnings Miscellaneous Income Special Items	3,765.44 846,426.63	58,290.26 170,033.56	84,423.91	56,369.54 232,666.46	3,610.87 173,212.44	3,633.08 108,690.12	10,824.65 180,515.80	28,537.43 97,141.79	45,142.77 429,065.38	22,174.87 182,895.39 (185,784.40)
Transfers	(175,921.11)	(188,671.98)	(200,000.00)		(41,997.91)	(91,940.30)	(71,161.19)	(143,995.97)	(90,000.00)	(89,455.00)
Total Governmental Activities	\$ 20,149,004.96	\$ 18,547,441.69	\$ 16,991,387.59	\$ 12,152,418.00	\$ 11,885,511.06	\$ 10,801,873.42	\$ 10,076,323.91	\$ 8,957,017.30	\$ 9,071,824.65	\$ 7,380,354.54
Business-type Activities: Investment Earnings Transfers	30.70 175,921.11	28.13 188,671.98	11.82 200,000.00	57.80	193.11 41,997.91	134.04 91,940.30	621.73 71,161.19	1,780.41 143,995.97	1,597.57 90,000.00	1,153.41 89,455.00
Total Business-type Activities	175,951.81	188,700.11	200,011.82	57.80	42,191.02	92,074.34	71,782.92	145,776.38	91,597.57	90,608.41
Total Government-Wide	\$ 20,324,956.77	\$ 18,736,141.80	\$ 17,191,399.41	\$ 12,152,475.80	\$ 11,927,702.08	\$ 10,893,947.76	\$ 10,148,106.83	\$ 9,102,793.68	\$ 9,163,422.22	\$ 7,470,962.95
Change in Net Position Governmental Activities Business-type Activities	\$ 1,253,555.78 149,773.22	\$ 843,999.55 87,571.63	\$ 147,374.92 71,615.78	\$ (65,088.81) (351,963.13)	\$ 854,893.85 (507,881.78)	\$ 1,044,757.31 4,317.61	\$ 949,687.91 (8,764.66)	\$ 112,153.28 54,468.33	\$ 31,070.40 (58,529.55)	\$ 106,529.42 2,220.51
Total Government-Wide	\$ 1,403,329.00	\$ 931,571.18	\$ 218,990.70	\$ (417,051.94)	\$ 347,012.07	\$ 1,049,074.92	\$ 940,923.25	\$ 166,621.61	\$ (27,459.15)	\$ 108,749.93

<sup>(1)</sup> Change in fiscal year from July 31 to June 30. For 2006, the amounts reported are for an eleven month period.

Source: Comprehensive Annual Financial Report Exhibit A-2

<sup>\*</sup>Amounts for the year 2015 include the implementation of Governmental Accounting Standards Board Statement No. 68, Accounting and Financial Reporting for Pensions - an amendment of GASB Statement No. 71, Pension Transition for Contributions Made Subsequent to the Measurement Date - an amendment of GASB Statement No. 68.

Fund Balances, Governmental Funds Last Ten Fiscal Years (modified accrual basis of accounting) Unaudited

					" .					
	<u>2015</u>	<u>2014</u>	<u>2013</u>	<u>Fisc</u> 2012	al Year Ending June 2011 (2)	30, 2010	2009	<u>2008</u>	<u>2007</u>	2006 (1)
Fund Balances Restricted: Debt Service Reserve	\$ 412,752.51	\$ 404,167.68	\$ 395,334.08	\$ 390,916.98	\$ 381,650.03					
Sinking Fund Reserve State Mandated Reserve Committed:	1,097,546.66 75,249.14	\$ 404,167.68 804,592.87	511,691.63	505,231.02	\$ 361,050.03					
Other Purposes Assigned:	857,436.99	406,541.17	390,647.47	459,863.93	421,098.46					
Other Purposes	99,229.16	268,318.44	179,153.27	45,367.09	47,467.41					
Unassigned: General Fund Reserved Unreserved	1,275,372.38	486,804.34	230,442.76	148,306.66	1,327,729.05	\$ 507,231.21 2,385,028.34	\$ 437,054.99 1,598,022.82	\$ 385,501.99 545,303.74	\$ 496,557.42 121,086.94	\$ 169,118.43 10,986.68
Total General Fund	\$ 3,817,586.84	\$ 2,370,424.50	\$ 1,707,269.21	\$ 1,549,685.68	\$ 2,177,944.95	\$ 2,892,259.55	\$ 2,035,077.81	\$ 930,805.73	\$ 617,644.36	\$ 180,105.11
All Other Governmental Funds Restricted Unassigned, Reported in:	\$ 11,041.96									
Capital Projects Fund	(169,694.63)			\$ 6,357,700.74						
Total All Other Governmental Funds	\$ (158,652.67)	\$ -	\$ -	\$ 6,357,700.74	\$ -	\$ -	\$ -	\$ -	\$ -	\$ -

Source: Charter Schools Records

 <sup>(1)</sup> Change in fiscal year from July 31 to June 30. For 2006, the amounts reported are for an eleven month period.
 (2) Beginning for the fiscal year ended June 30, 2011, the Charter School began reporting fund balances under GASB 54.

Changes in Fund Balances, Governmental Funds
Last Ten Fiscal Years (modified accrual basis of accounting)
Unaudited

	<u>2015</u>	<u>2014</u>	<u>2013</u>	<u>2012</u>	<u>2011</u>	<u>2010</u>	2009	2008	2007	2006 (1)
Revenues										
Equalization Aid - Local Levy	\$ 18,564,339.00	\$ 17,502,834.00	\$ 16,039,557.00	\$ 11,167,658.00	\$ 10,770,723.00	\$ 9,853,628.00	\$ 9,029,352.00	\$ 6,809,193.00	\$ 6,560,406.00	\$ 5,773,255.00
Revenue From Other Sources	141,235.49	169,003.26	82,752.01	182,452.54	172,010.81	180,044.94	190,603.97	119,920.77	319,555.21	205,070.36
State Sources	2,167,454.03	2,007,516.52	2,051,321.29	1,342,774.28	979,962.66	927,862.52	926,792.65	2,174,633.55	2,127,210.50	1,680,968.68
Federal Sources	1,458,455.86	1,900,904.21	846,358.21	1,844,134.51	1,225,257.26	1,759,884.33	1,432,949.12	1,162,252.55	1,163,938.67	962,288.36
Total Revenue	22,331,484.38	21,580,257.99	19,019,988.51	14,537,019.33	13,147,953.73	12,721,419.79	11,579,697.74	10,265,999.87	10,171,110.38	8,621,582.40
Expenditures										
Instruction	7,186,530.87	7,321,896.38	6,568,589.29	5,761,428.62	4,724,651.78	4,274,367.77	3,736,005.77	3,576,770.86	4,053,251.68	3,491,066.06
Administration	6,878,154.05	6,787,372.48	5,025,145.65	3,258,950.46	3,368,388.38	3,160,929.04	2,626,142.81	2,673,666.76	2,135,521.44	1,835,550.61
Support Services	4,948,052.00	4,843,084.84	4,616,241.31	4,509,327.75	3,686,375.81	3,219,889.61	3,241,944.15	2,830,641.09	3,039,653.54	2,100,220.68
General Fund Debt	1,715,605.81	1,663,937.88	1,674,840.64	1,225,086.25	881,954.58	882,201.87	878,816.67	867,599.58	867,597.19	853,131.40
Capital Outlay	692,794.65	597,736.63	7,209,893.52	4,567,187.58	1,205,710.28	258,960.42				101,426.15
Total Expenditures	21,421,137.38	21,214,028.21	25,094,710.41	19,321,980.66	13,867,080.83	11,796,348.71	10,482,909.40	9,948,678.29	10,096,023.85	8,381,394.90
Excess (Deficiency) of Revenues										
Over (Under) Expenditures	910,347.00	366,229.78	(6,074,721.90)	(4,784,961.33)	(719,127.10)	925,071.08	1,096,788.34	317,321.58	75,086.53	240,187.50
Other Financing Sources (Uses)										
Trustee Payment of Bond Payments	(591,770.00)	(588,870.00)	(590,470.00)	440,251.95	(587,170.00)	(587,370.00)	(582,070.00)	(581,270.00)	(585,170.00)	
Deposits Held with Trustee for Debt Service	600,354.83	597,703.60	594,887.10	(430,985.00)	591,982.50	592,221.66	589,553.74	583,358.79	947,583.34	
Trustee Payments made from Sinking Fund				(185.00)						
Deposits Held with Trustee for Sinking Fund Loan Proceeds	292,953.79	292,901.24	292,610.52	219,266.11						
Assets Acquired by Capital Lease	105,000.00 268.433.51			10,000,000.00						
Adjustment to Prior Year Federal Grant Receivable	200,433.31									
Recognition of Prior Year State Aid Adjustment								(6,249.00)		
Recovery and Adjustments for Special Revenue Fund	(125,697.68)	١	(136,368.19)			(72,741.00)		(0,243.00)		
Transfer to Fund Deficit in Food Service Enterprise Fund	(175,921.11)		(100,000.10)			(.2,)				
Payment of Prior Year Bills		<u> </u>								(185,784.40)
Total Other Financing Sources (Uses)	373,353.34	301,734.84	160,659.43	10,228,348.06	4,812.50	(67,889.34)	7,483.74	(4,160.21)	362,413.34	(185,784.40)
Net Change in Fund Balances	\$ 1,283,700.34	\$ 667,964.62	\$ (5,914,062.47)	\$ 5,443,386.73	\$ (714,314.60)	\$ 857,181.74	\$ 1,104,272.08	\$ 313,161.37	\$ 437,499.87	\$ 54,403.10
Debt Service as a Percentage of	·		<u> </u>		<u> </u>		<u> </u>			
Noncapital Expenditures	9.0%	8.8%	10.3%	9.1%	7.5%	8.3%	9.2%	9.6%	9.4%	11.5%

Source: Charter Schools Records

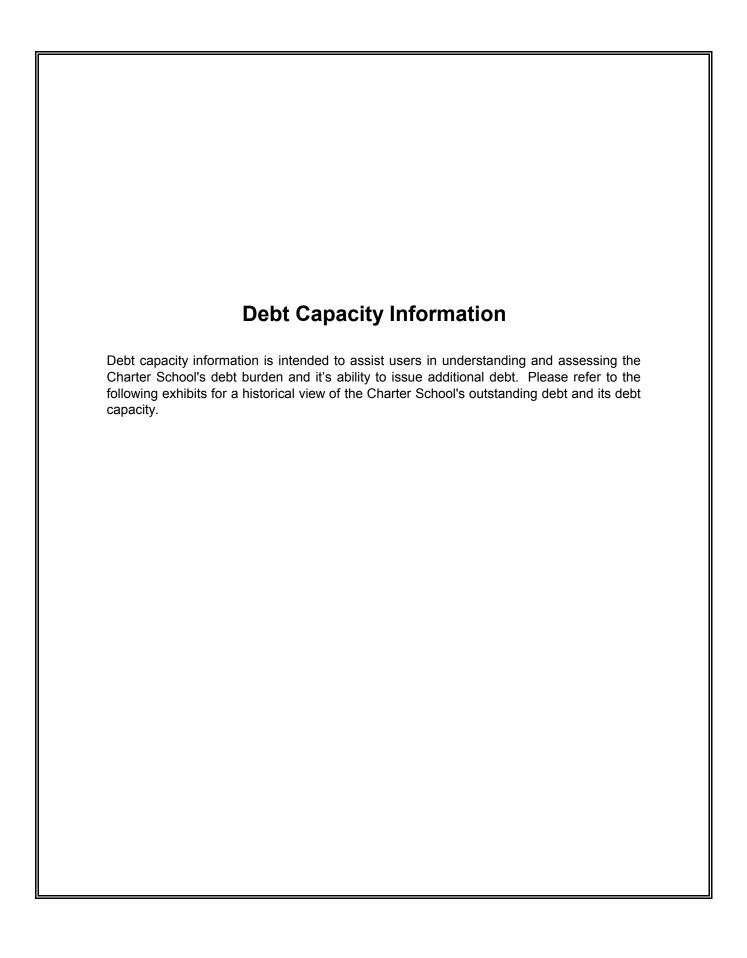
<sup>(1)</sup> Change in fiscal year from July 31 to June 30. For 2006, the amounts reported are for an eleven month period.

LEAP Academy University Charter School, Inc.
General Fund - Other Local Revenue by Source
Last Ten Fiscal Years (modified accrual basis of accounting)
Unaudited

	<u>2015</u>	<u>2014</u>	<u>2013</u> *	<u>2012</u>	<u>2011</u>	<u>2010</u>	2009	2008	2007	<u>2006</u>
Donations E-Rate Reimbursements	\$ 418.96	\$ 22,271.12	\$ 11,772.00							
Miscellaneous Refunds	24,806.77 6,852.26	3,776.77 21,514.73	6,519.75 34.741.24							
Cancellation of Prior Year Accounts Payable	4,211.85	10,727.64	29,719.02							
	\$ 36,289.84	\$ 58,290.26	\$ 82,752.01	-	-	-	-	-	-	-

<sup>\* - 2013</sup> was the first year exhibit J-5 was required, therefore prior year information is not applicable.

Source: District Records.



## LEAP ACADEMY UNIVERSITY CHARTER SCHOOL, INC.

Ratios of Outstanding Debt by Type Last Ten Fiscal Years Unaudited

		Governmental		Business-Type Activities				
Fiscal Year Ended <u>June 30,</u>	General Obligation <u>Bonds</u>	Mortages <u>Payable</u>	Capital <u>Leases</u>	Loan <u>Payable</u>	Capital Leases	Total <u>Charter School</u>	Percentage of Personal Income (2)	Per Capita (2)
2015 2014	\$ 16,157,992.83 6,460,000.00	\$ 1,111,304.03 2,855,169.51	\$ 244,500.24 8,930.04	\$ 10,095,768.80 10,000,000.00		\$ 27,609,565.90 19,324,099.55	Unavailable Unavailable	Unavailable 249.88
2013	6,755,000.00	1,582,514.38	26,268.33	10,000,000.00		18,363,782.71	0.53%	239.16
2012 2011	7,040,000.00 7,310,000.00	1,804,376.92 2,017,554.27	51,021.60 66,725.42	10,000,000.00		18,895,398.52 9,394,279.69	0.54% 0.27%	244.53 121.34
2010 2009	7,570,000.00 7.820.000.00	2,222,386.42 2,419,200.11	82,115.00			9,874,501.42 10.239.200.11	0.30% 0.31%	125.33 128.76
2008 2007	8,055,000.00 8,280,000.00	2,608,309.19 2,790,015.26				10,663,309.19 11.070.015.26	0.32% 0.34%	134.53 139.77
2007	8,500,000.00	2,790,015.26				11,464,608.17	0.34%	144.01

**Note:** Details regarding the charter school's outstanding debt can be found in the notes to the financial statements.

- (1) Change in fiscal year from July 31 to June 30. For 2006, the amounts reported are for an eleven month period.
- (2) See Exhibit NJ J-14 for personal income and population data. These ratios are calculated using personal income and population for the prior calendar year.

Source: Charter School CAFR Exhibits I-1, I-2 and Notes to the Financial Statements

Demographic and Economic Information
Demographic and Economic Information  Demographic and economic information is intended (1) to assist users in understanding the socioeconomic environment within which the Charter School operates and (2) to provide information that facilitates comparisons of financial statement information over time and among Charter Schools. Please refer to the following exhibits for a historical view of the demographic and economic statistics and factors prevalent in the location in which the Charter School operates.

# LEAP ACADEMY UNIVERSITY CHARTER SCHOOL, INC.

Demographic and Economic Statistics (1)
Last Ten Fiscal Years
Unaudited

<u>Year</u>	Population (2)	Personal Income (3)	Per Capita Personal Income (4)	Unemployment <u>Rate (5)</u>
2015	Unavailable	Unavailable	Unavailable	Unavailable
2014	77,332	Unavailable	Unavailable	12.7%
2013	76,783	\$ 3,497,004,952.00	\$ 45,544.00	16.0%
2012	77,271	3,482,063,073.00	45,063.00	18.5%
2011	77,423	3,424,341,867.00	44,229.00	19.6%
2010	78,790	3,327,301,700.00	42,230.00	18.6%
2009	79,519	3,342,660,684.00	42,036.00	17.8%
2008	79,263	3,333,484,728.00	42,056.00	11.8%
2007	79,201	3,231,242,398.00	40,798.00	11.8%
2006	79,611	3,134,603,514.00	39,374.00	10.7%

#### Source:

- (1) Data provided for Camden, New Jersey
- (2) Population information provided by the NJ Dept of Labor and Workforce Development
- (3) Personal income has been estimated based upon the municipal population and per capita personal income presented
- (4) Per Capita personal income is based upon the US Bureau of Economic Analysis CA04 data table.
- (5) Unemployment data provided by the NJ Dept. of Education

# LEAP ACADEMY UNIVERSITY CHARTER SCHOOL, INC.

Principal Employers
Current Year and Nine Years Ago
Unaudited

		2015			2006 (2)	
Employer (1)	<u>Employees</u>	<u>Rank</u>	Percentage of Total <u>Employment</u>	Employees	<u>Rank</u>	Percentage of Total <u>Employment</u>
Cooper Health Care/ Cooper Health System	12,128	1	51.45%			
Our Lady of Lourdes Healthcare Services, Inc	2,217	2	9.41%			
The New Jersey Transit Corporation	1,734	3	7.36%			
Diocese of Camden New Jersey Inc.	1,260	4	5.35%			
Campbell Soup Company	1,200	5	5.09%			
L-3 Communications Ilex Systems, Inc.	800	6	3.39%			
Delaware River Port Authority	623	7	2.64%			
Will-Son Corp	200	8	0.85%			
Consolidated Rail Corporation	185	9	0.78%			
Catelli Bros., Inc.	180	10	0.76%			
	20,527		87.08%			

<sup>(1)</sup> Source: D&B Regional Business Directory (2014)

<sup>(2)</sup> Data was not available from sources contacted.

Operating Information	
Operating information is intended to provide contextual information about the Charter School's operations and resources to assist readers in using financial statement information to understand and assess the Charter School's economic condition. Please refer to the following exhibits for a historical view of the factors and statistics pertinent to the Charter School's operations.	
the charter concert operations.	

# LEAP ACADEMY UNIVERSITY CHARTER SCHOOL, INC.

Full-time Equivalent Charter School Employees by Function/Program

Last Ten Fiscal Years

Unaudited

Function/Program	<u>2015</u>	<u>2014</u>	<u>2013</u>	<u>2012</u>	<u>2011</u>	<u>2010</u>	<u>2009</u>	2008	<u>2007</u>	2006 (1)
Instruction Administration	113 16	102 21	93 17	78 15	64 14	63 10	63 10	64 15	76 13	76 9
Support Services	38	40	36	30	24	22	18	14	11	9
Total	167	163	146	123	102	95	91	93	100	94

**Source:** Charter School Personnel Records

(1) Change in fiscal year from July 31 to June 30. For 2006, the quantities reported are for an eleven month period.

Operating Statistics Last Ten Fiscal Years Unaudited

Fiscal Year Ending June 30.	<u>Enrollment</u>	Operating Expenditures (2)	Cost Per <u>Pupil</u>	Percentage <u>Change</u>	Teaching Staff (3)	Elementary (K-5)	Pupil/Teacher Ratio Middle School (6-8)	High School (9-12)	Average Daily Enrollment (ADE) (4)	Average Daily Attendance (ADA) (4)	% Change in Average Daily Enrollment	Student Attendance Percentage
2015	1,373	\$ 19,012,736.92	\$ 13,847.59	-4.07%	113	1:20	1:20	1:20	1,375	1,301	5.11%	94.64%
2014	1,313	18,952,353.70	14,434.39	6.32%	102	1:20	1:20	1:20	1,308	1,233	9.36%	94.27%
2013	1,194	16,209,976.25	13,576.19	-13.70%	93	1:20	1:20	1:20	1,196	1,137	38.86%	95.07%
2012	860	13,529,706.83	15,732.22	0.30%	78	1:20	1:20	1:20	861	815	15.30%	94.59%
2011	751	11,779,415.97	15,684.97	13.50%	64	1:20	1:20	1:20	747	707	-3.23%	94.65%
2010	771	10,655,186.42	13,819.96	8.93%	60	1:20	1:20	1:20	772	721	1.97%	93.44%
2009	757	9,604,092.73	12,687.04	8.83%	60	1:20	1:20	1:20	757	704	-1.17%	93.00%
2008	779	9,081,078.71	11,657.35	-2.23%	60	1:20	1:20	1:20	766	713	6.24%	93.08%
2007	774	9,228,426.66	11,923.03	15.59%	69	1:20	1:20	1:20	721	756	3.95%	104.85%
2006 (1)	720	7,426,837.35	10,315.05	-2.11%	69	1:20	1:20	1:18	694	652	2.00%	93.99%

Sources: District records and enrollment counts.

Note: Enrollment based on annual October enrollment count.

Change in fiscal year to June 30. For 2006, the amounts and information reported are for an eleven month period.
 Operating expenditures equal total expenditures less debt service and capital outlay; Schedule J-4
 Teaching staff includes only full-time equivalents of certificated staff.
 Average daily enrollment and average daily attendance are obtained from the School Register Summary (SRS).
 Enrollment amount is from the end of the school year. Data for October 15 count is not available.

#### LEAP ACADEMY UNIVERSITY CHARTER SCHOOL, INC.

School Building Information Last Ten Fiscal Years Unaudited

	<u>2015 (1)</u>	<u>2014</u>	<u>2013</u>	2012	<u>2011</u>	<u>2010</u>	2009	2008	<u>2007</u>	2006
District Building										
Elementary  Leap Academy- Lower School (2000)										
Square Feet	60,000	60,000	60,000	60,000	60,000	60,000	60,000	60,000	60,000	60,000
Capacity (students)	480	480	480	420	420	420	420	420	405	00,000
Enrollment	480	480	431	419	423	422	420	420	422	432
High School										
Leap Academy- Upper School (2005)										
Square Feet	56,736	56,736	56,736	56,736	56,736	56,736	56,736	56,736	56,736	56,736
Capacity (students)	380	380	380	380	380	380	380	380	375	
Enrollment	352	352	343	440 (2)	328	349	337	346	352	270
STEM School										
STEM Program (2012)										
Square Feet	39,000	39,000	39,000							
Capacity (students)	480	480	480							
Enrollment	481	481	420							

Number of Schools at June 30, 2015

Elementary = 1 High School = 1 STEM = 1

Source: District records, ASSA

Note: Year of original construction is shown in parentheses. Increases in square footage and capacity are the result of and additions. Enrollment is based on the annual October enrollment count.

- (1) Subsequent to June 30, 2015, the Dr. Gloria Bonilla-Santiago Building which was purchased in fiscal year 2014 was formally dedicated as the LEAP Academy S.T.E.A.M. Campus.
- (2) During fiscal year 2011-12, 100 STEM High School 9th and 10th graders were housed at a satellite facility on the Camden County College campus in Blackwood, NJ. Therefore, the breakout of students housed at Upper School was 340 and students housed at STEM High School was 100.

# LEAP ACADEMY UNIVERSITY CHARTER SCHOOL, INC.

Insurance Schedule June 30, 2015 Unaudited

New Jersey School Boards Association Insurance Group	<u>Coverage</u>	<u>Deductible</u>
Burlington and Camden County Educators Insureance Consortium		
Property		
Blanket Real and Personal Property (per occurrence) Blanket Extra Expense Blanket Valuable Papers and Records Demolition and Increased Cost of Construction (Per occurrence) Loss of Rents Loss of Business Income/Tuition Builder's Risk Fire Department Service Charge Arson Reward	\$ 350,000,000.00 50,000,000.00 10,000,000.00 10,000,000.00 Not covered 15,923,186.00 Not covered 10,000.00 10,000.00	
Pollutant Cleanup and Removal	250,000.00	
Fine Arts	Not covered	
Sublimits: Special Flood Hazard Area Flood Zones (Per occurrence/ NJSBAIG annual aggregate) Accounts Receivable All Other Flood Zones (Per occurrence/NJSBAIG annual aggregate) Earthquake (per occurrence, NJSBAIG annual aggregate) Terrorism (per occurrence, NJSBAIG annual aggregate)	15,000,000.00 250,000.00 75,000,000.00 50,000,000.00 1,000,000.00	
Deductibles (per occurrence): Real & Personal Extra Expense Valuable Papers		\$ 1,000.00 1,000.00 1,000.00
Flood Deductibles (Special Flood Hazard Area):		
Per building		500,000.00
Per building contents		500,000.00
Flood Deductibles (All other flood zones): Per member/ per occurrence		10,000.00
Electronic Data Processing		
Hardware/ Software (per occurrence) Blanket Extra Expense Coverage Extensions:	858,801.00 Included	
Transit Loss of Income Terrorism	25,000.00 10,000.00 Included in property	
Deductible (per occurrence Special Flood Hazard Area Flood Deductible (per building contents)		1,000.00 500,000.00
Flood Deductibles (All other flood zones): Per member/ per occurrence		10,000.00

(Continued)

# LEAP ACADEMY UNIVERSITY CHARTER SCHOOL, INC.

Insurance Schedule June 30, 2015 Unaudited

		<u>Coverage</u>	<u>Deductible</u>
Equipment Breakdown			
Combined Single Limit per Accident for Property Damage and Business Income	\$	100,000,000.00	
Sublimits:	Ψ	100,000,000.00	
Property Damage		Included	
Off Premises Property Damage		100,000.00	
Business Income		Included	
Extra Expense		10,000,000.00	
Service Interruption		10,000,000.00	
Perishable Goods		500,000.00	
Data Restoration		100,000.00	
Contingent Business Income		100,000.00	
Demolition		1,000,000.00	
Ordinance or Law		1,000,000.00	
Expediting Expenses		500,000.00	
Hazardous Substances		500,000.00	
Newly Acquired Locations (60 days notice)		250,000.00	
Terrorism		Included	
Interruption of Service Waiting Period 24 hours			
Deductibles:			
Per accident for property damage			\$ 1,000.00
12 hours per accident for business interruption/exra expense			
Newly Acquired Locations waiting period 60 days			
Crimo			
Crime  Dublic Employees Dishapesty with Egithful Performance		100 000 00	1 000 00
Public Employees Dishonesty with Faithful Performance Theft, Disappearance and Destruction -		100,000.00	1,000.00
		50,000,00	500.00
Loss of Money & Securities On or Off Premises		50,000.00	500.00
Theft, Disappearance and Destruction -  Money Orders & Counterfeit Paper Currency		50,000.00	500.00
Forgery or Alteration		100,000.00	500.00
Computer Fraud		100,000.00	1,000.00
Computer Fraud		100,000.00	1,000.00
Comprehensive General Liability			
Bodily Injury and Property Damage (Combined single limit)		10,000,000.00	
Bodily Injury form Products and Completed Operations (annual aggregate)		10,000,000.00	
Sexual Abuse			
Per occurrence		10,000,000.00	
Annual pool aggregate		17,000,000.00	
Personal injury and advertising injury (per occurrence, annual aggregate)		10,000,000.00	
Employees Benefits Liability (per occurrence/ annual aggregate)		10,000,000.00	
Deductible (each claim)			1,000.00
Premises Medical Payments			•
Per accident		10,000.00	
Limit per person		5,000.00	
Terrorism (per occurrence/annual NJSBAIG aggregate)		1,000,000.00	

(Continued)

# LEAP ACADEMY UNIVERSITY CHARTER SCHOOL, INC.

Insurance Schedule June 30, 2015 Unaudited

	<u>Coverage</u>	<u>Deductible</u>
Automobile		
Liability:		
Symbol 1 Any Auto		
Combined Single Limit for Bodily Injury and Property Damage (per accident)	\$ 10,000,000.00	
Symbol 6:		
Uninsured/ underinsured motorists - private passenger auto (Combined)	1,000,000.00	
Uninsured/ underinsured motorists - all other vehicles:		
Bodily Injury per person	15,000.00	
Bodily Injury per accident	30,000.00	
Property damage per accident	5,000.00	
Symbol 5:		
Personal Injury Protection (including pedestrians)	250,000.00	
Medical Payments:		
Private passenger vehicles	10,000.00	
All other vehicles	5,000.00	
Terrorism (per occurrence/annual NJSBAIG aggregate)	1,000,000.00	
Physical Damage (scheduled vehicles only):		
Symbol 7:		
Comprehensive		\$ 1,000.00
Collision		1,000.00
Hired Car Physical Damage	110,000.00	1,000.00
Replacement cost	Not covered	
Garage Keepers	Included	
Workers' Compensation nd Employers' Liability:		
Bodily Injury by Accident (Each accident)	2,000,000.00	
Bodily Injury by Disease (Each employee)	2,000,000.00	
Bodily Injury by Disease ( Aggregate Limit)	2,000,000.00	
Public Officials Bonds (Ohio Casualty Insurance Company)		
Treasuer	260,000.00	
School Business Administrator	50,000.00	

Char	ter School Performa	nce Framework -
	Financial Indi	
Performance Frant students with a high Indicators set the informing both NJ sustainability. By cycle, NJDOE officevery public chart	fiscal standards by which all NJ pu DOE and individual school officials utilizing the Performance Framewo	ery NJ charter school is serving erformance Framework – Financial iblic charter schools will be evaluated, about school performance and ork throughout the charter school's life dards and metrics by which each and er to the following exhibit for the

## LEAP Academy University Charter School, Inc.

Charter School Performance Framework Financial Indicators - Fiscal Ratios Unaudited

			2013		2014		2015	_	
		_	Audit	•	Audit	_	Audit	Source	-
	Cash	\$	1,542,133.87	\$	3,030,097.34	\$	6,210,008.55	Audit: Exhibit A-1	
	Current Assets		2,393,601.33		3,049,413.87		5,106,513.20	Audit: Exhibit A-1	
	Total Assets		26,875,798.22		28,899,309.78		38,677,960.77	Audit: Exhibit A-1	
	Current Liabilities		2,114,903.98		2,556,815.78		2,712,862.07	Audit: Exhibit A-1	
	Total Liabilities		20,203,523.59		21,133,838.96		34,985,034.95	Audit: Exhibit A-1	
	Net Position		6,872,274.63		7,765,470.82		3,640,047.82	Audit: Exhibit A-1	
	Total Revenue		18,178,434.70		19,748,175.32		20,324,956.77	Audit: Exhibit A-2	
	Total Expenses		17,959,444.00		18,816,604.14		18,921,627.77	Audit: Exhibit A-2	
	Change in Net Position		218,990.70		931,571.18		1,403,329.00	Audit: Exhibit A-2	
	Depreciation Expense		862,480.91		1,091,700.57		1,047,393.39	Financial Statements/Audit Workpapers	
	Interest Expense		856,411,44		864.462.03		1,342,285.33	Financial Statements/Audit Workpapers	
	Principal Payments		536,382.17		534,431.85		592,403.33	Financial Statements/Audit Workpapers	
	Interest Payments		866,584.86		868,843.17		1,160,683.01	Financial Statements/Audit Workpapers	
	Final Average Daily Enrollment		1,196		1,310		1,373	DOE Enrollment Reports	
	March 30th Budgeted Enrollment		1,170		1,264		1,330	Charter School Budget	
			R A <sup>-</sup>	гіо	S ANALYS	I S			
Near T	erm Indicators		2013		2014		2015	3 YR CUM.	Source:
1a.	Current Ratio		1.13		1.19		1.88	1.40	Current Assets/Current Liabilities
1b.	Unrestricted Days Cash		31.34		58.78		119.79	69.97	Cash/(Total Expenses/365)
1c.	Enrollment Variance		102%		104%		103%	103%	Average Daily Enrollment/Budgeted Enrollment
1d.*	Default		No		No		No	No	
Sustair	nability Indicators								
2a.	Total Margin		1.2%		4.7%		6.9%	4.3%	Change in Net Position/Total Revenue
2b.	Debt to Asset		0.75		0.73		0.90	0.79	Total Liabilities/Total Assets
2c. **	Cash Flow		(5,652,305.67)		1,487,963.47		3,179,911.21	(328,143.66)	Net change in cash flow from prior years
			.,,,,,,,,,,,,,,,,,,,,,,,,,,,,,,,,,,,,,,		, ,		, ,	( -,,	(Change in Net Position+Depreciation+Interest
2d.	Debt Service Coverage Ratio		1.38		2.06		2.16	1.87	Expense)/(Principal & Interest Payments)

Is school in default of loan covenant(s) and/or is deliquent with debt service payments? Yes or No 2015 =2015 Cash - 2014 Cash; 2014 =2014 Cash-2013 Cash; 2013 =2013 Cash-2012 Cash

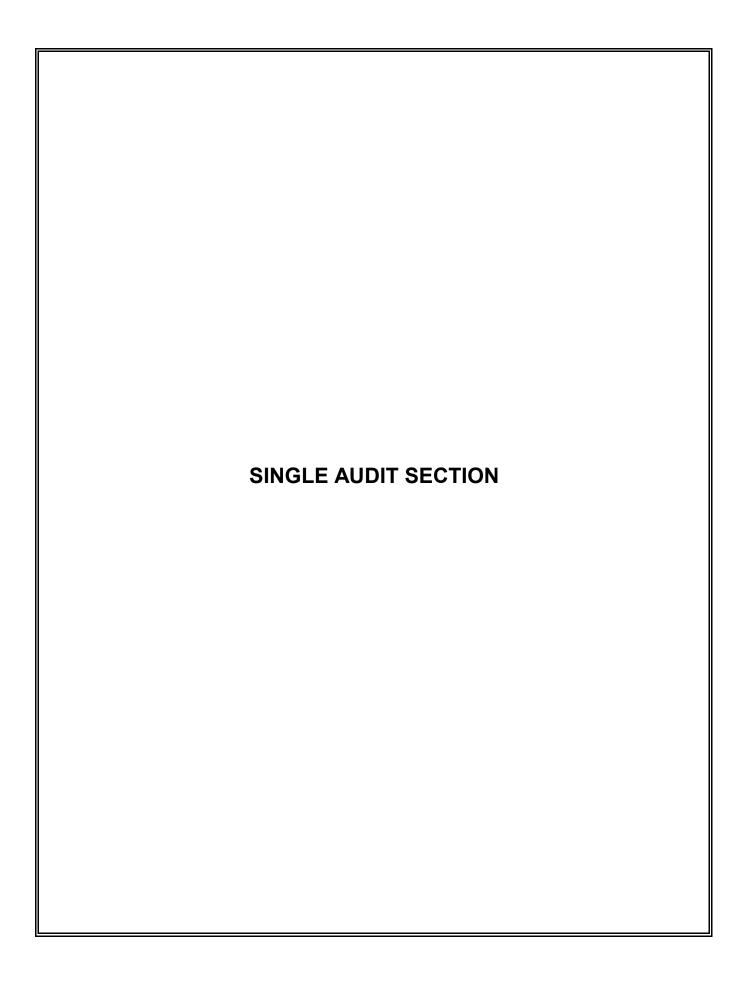




Exhibit K-2

# REPORT ON COMPLIANCE FOR EACH MAJOR PROGRAM AND REPORT ON INTERNAL CONTROL OVER COMPLIANCE REQUIRED BY OMB CIRCULAR A-133 AND STATE OF NEW JERSEY CIRCULAR 15-08-OMB

#### INDEPENDENT AUDITOR'S REPORT

The Honorable President and Members of the Board of Trustees LEAP Academy University Charter School, Inc. County of Camden Camden, New Jersey 08102

# Report on Compliance for Each Major Federal and State Program

We have audited the LEAP Academy University Charter School, Inc.'s, State of New Jersey, compliance with the types of compliance requirements described in the *OMB Circular A-133 Compliance Supplement* and the *New Jersey State Grant Compliance Supplement* that could have a direct and material effect on each of the Charter School's major federal and state programs for the fiscal year ended June 30, 2015. The Charter School's major federal and state programs are identified in the *Summary of Auditor's Results* section of the accompanying *Schedule of Findings and Questioned Costs*.

#### Management's Responsibility

Management is responsible for compliance with the requirements of laws, regulations, contracts, and grants applicable to its federal and state programs.

#### Auditor's Responsibility

Our responsibility is to express an opinion on compliance for each of the Charter School's major federal and state programs based on our audit of the types of compliance requirements referred to above. We conducted our audit of compliance in accordance with auditing standards generally accepted in the United States of America; the standards applicable to financial audits contained in *Government Auditing Standards*, issued by the Comptroller General of the United States; audit requirements as prescribed by the Division of Administration and Finance, Department of Education, State of New Jersey; OMB Circular A-133, *Audits of States, Local Governments, and Non-Profit Organizations*; and State of New Jersey Circular 15-08-OMB, *Single Audit Policy for Recipients of Federal Grants, State Grants and State Aid.* Those standards, OMB Circular A-133, and State of New Jersey Circular 15-08-OMB, require that we plan and perform the audit to obtain reasonable assurance about whether noncompliance with the types of compliance requirements referred to above that could have a direct and material effect on a major federal or state program occurred. An audit includes examining, on a test basis, evidence about the LEAP Academy University Charter School, Inc.'s, State of New Jersey, compliance with those requirements and performing such other procedures as we considered necessary in the circumstances.

We believe that our audit provides a reasonable basis for our opinion on compliance for each major federal and state program. However, our audit does not provide a legal determination of the Charter School's compliance.

#### Opinion on Each Major Federal and State Program

In our opinion, the LEAP Academy University Charter School, Inc., State of New Jersey, complied, in all material respects, with the types of compliance requirements referred to above that could have a direct and material effect on each of its major federal and state programs for the fiscal year ended June 30, 2015.

## Report on Internal Control Over Compliance

Management of the LEAP Academy University Charter School, Inc., State of New Jersey, is responsible for establishing and maintaining effective internal control over compliance with the types of compliance requirements referred to above. In planning and performing our audit of compliance, we considered the Charter School's internal control over compliance with the types of requirements that could have a direct and material effect on each major federal or state program to determine the auditing procedures that are appropriate in the circumstances for the purpose of expressing an opinion on compliance for each major federal or state program and to test and report on internal control over compliance in accordance with OMB Circular A-133 and State of New Jersey Circular 15-08-OMB, but not for the purpose of expressing an opinion on the effectiveness of internal control over compliance. Accordingly, we do not express an opinion on the effectiveness of the Charter School's internal control over compliance.

A deficiency in internal control over compliance exists when the design or operation of a control over compliance does not allow management or employees, in the normal course of performing their assigned functions, to prevent, or detect and correct, noncompliance with a type of compliance requirement of a federal or state program on a timely basis. A material weakness in internal control over compliance is a deficiency, or combination of deficiencies, in internal control over compliance, such that there is a reasonable possibility that material noncompliance with a type of compliance requirement of a federal or state program will not be prevented, or deficiency, or a combination of deficiencies, in internal control over compliance with a type of compliance requirement of a federal or state program that is less severe than a material weakness in internal control over compliance, yet important enough to merit attention by those charged with governance.

Our consideration of internal control over compliance was for the limited purpose described in the first paragraph of this section and was not designed to identify all deficiencies in internal control over compliance that might be material weaknesses or significant deficiencies. We did not identify any deficiencies in internal control over compliance that we consider to be material weaknesses. However, material weaknesses may exist that have not been identified.

The purpose of this report on internal control over compliance is solely to describe the scope of our testing of internal control over compliance and the results of that testing based on the requirements of OMB Circular A-133 and State of New Jersey Circular 15-08-OMB. Accordingly, this report is not suitable for any other purpose.

Respectfully submitted,

Source Company LLP

BOWMAN & COMPANY LLP

Certified Public Accountants

& Consultants

Scott P. Barron

Certified Public Accountant

Public School Accountant No. CS 02459

Voorhees, New Jersey December 18, 2015

LEAP ACADEMY UNIVERSITY CHARTER SCHOOL, INC. Schedule of Expenditures of Federal Awards, Schedule A For the Fiscal Year Ended June 30, 2015

		Grant or			
Federal Grantor/	Federal	State	Program or		
Pass-through	CFDA	Project	Award	Grant	Period
Grantor / Program Title	Number	Number	Amount	From	<u>To</u>
<u>Granter / Frogram Fino</u>	<u> </u>	<u> </u>	<u>ranoun</u>	<u> </u>	<u></u>
General Fund:					
U.S. Department of Health and Human Services:					
Medical Assistance Program (SEMI)	93.778	N/A	\$ 34,995.00	7/1/14	6/30/15
Special Revenue Fund:					
U.S. Department of Education					
Passed-through State Department					
of Education:					
Reading First	84.357A	08000067	213,089.00	7/1/07	6/30/08
Comprehensive School Reform	84.332A	07000294	326,375.00	1/1/07	9/30/08
Total Control Control (Control	04.0070	40000407	500 000 00	0/4/00	0/04/40
Twenty-First Century Community Learning Centers	84.287C	10000167	500,000.00	9/1/09	8/31/10
Twenty-First Century Community Learning Centers	84.287C	11000167	500,000.00	9/1/10	8/31/11
Twenty-First Century Community Learning Centers	84.287C	12000167	500,000.00	9/1/11	8/31/12
Total 21st Century Community Learning Centers					
Total 21st Century Community Learning Centers					
No Child Left Behind (N.C.L.B.):					
Title I Cluster:					
Title I, Part A (P.L. 103-382)	84.010	NCLB710910	640,058.00	9/1/09	8/31/10
Title I, Part A (P.L. 103-382)	84.010	NCLB710910	629,375.00	9/1/10	8/31/11
Title I, Part A (P.L. 103-382)	84.010	NCLB070912	693,605.00	9/1/10	8/31/12
Title I, Part A (P.L. 103-382)	84.010	NCLB070912 NCLB070914		7/1/13	6/30/14
Title I, Part A (P.L. 103-382)	84.010		1,256,253.00		
,		NCLB070915	1,237,452.00	7/1/14	6/30/15
ARRA, Title I, Part A	84.389A	NCLB710910	384,166.00	7/1/09	8/31/11
Total Title I Cluster					
Total Title I Cluster					
Title I School Improvement Cluster:					
•	84.388	NCLB710910	29,951.00	7/1/09	8/31/11
ARRA, Title I, School Improvement, Part A,	04.300	NCLD/ 10910	29,931.00	1/1/09	0/31/11
Title II, Part A	84.367	NCLB710911	72,297.00	9/1/10	8/31/11
Title II, Part A	84.367	NCLB710911 NCLB710912	65,812.00	9/1/10	8/31/12
Title II, Part A	84.367	NCLB710912 NCLB710914	92,962.00	7/1/13	6/30/14
Title II, Part A	84.367			7/1/13	
ппе п, Рап А	84.367	NCLB710915	68,930.00	7/1/14	6/30/15
Total Title IIA					
Total Title IIA					
Title II, Part D	84.318	NCLB710910	6,369.00	9/1/09	8/31/10
THIS II, T GIT IS	04.010	NOLDITIONIO	0,000.00	0/1/00	0/01/10
Title III	84.365	NCLB710914	12,368.00	7/1/13	6/30/14
Title III	84.365	NCLB710915	19,007.00	7/1/14	6/30/15
			.,		
Total Title III					
Title IV	84.186	NCLB710910	8,459.00	9/1/09	8/31/10
Title V	84.298	NCLB710909	2,444.00	9/1/07	8/31/08
Total No Child Left Behind (N.C.L.B)					
I.D.E.A. Part B Cluster:					
I.D.E.A. Part B, Basic Regular	84.027	IDEA710910	188,116.00	9/1/09	8/31/10
I.D.E.A. Part B, Basic Regular	84.027	IDEA710911	193,047.00	9/1/10	8/31/11
I.D.E.A. Part B, Basic Regular	84.027	IDEA710912	209,365.00	9/1/11	8/31/12
I.D.E.A. Part B, Basic Regular	84.027	IDEA710914	262,851.00	7/1/13	6/30/14
I.D.E.A. Part B, Basic Regular	84.027	IDEA710915	415,572.00	7/1/14	6/30/15
Total I.D.E.A. Part B Cluster					
ADDA Discount to Tree	04 4404		FF 000 00	744.0	44/00/15
ARRA - Race to the Top	84.413A	N/A	55,239.00	7/1/12	11/30/15
Instructional Improvement System (edConnectNJ)			=	a.u.:-	
Grant Program Race to the Top Phase Three	84.413A	N/A	50,000.00	2/1/15	11/30/15
Total Dage to the Total					
Total Race to the Top					
Total I.I.S. Department of Education					
Total U.S. Department of Education					
U.S. Department of Agriculture					
Farm to School Program	10.575	N/A	44,460.00	12/01/13	11/30/14
Tarrit to Oction Frogram	10.070	1 1/73	<del>++,400.00</del>	12/01/13	1 1/30/14
Total U.S. Department of Agriculture					
. Star Gro. Dopartmont of Agriculturo					

Total Special Revenue Fund

						Balance, June			
Balance June 30, 2014	Carryover / (Walkover) <u>Amount</u>	Cash <u>Received</u>	Budgetary Expenditures	Adjustments (A)	Repayment of Prior Years' <u>Balances</u>	(Accounts Receivable)	Unearned <u>Revenue</u>	Due to Grantor at June 30, 2015	
		\$ 34,995.00	\$ (34,995.00)						
\$ 80.00									
45,702.66				(45,702.66)					
(121,515.26) 213,570.15 14,477.77		<u> </u>		121,515.26 (213,570.15) (580.77)				\$ 13,897.00	
106,532.66				(92,635.66)				13,897.00	
(56,800.63) (5,929.03) (220,451.78) (262,595.58)		165,014.00 646,036.00	(1,095,341.16)	56,800.63 5,929.03 220,451.78 97,581.58		\$ (449,305.16)			
18,080.19			(1,000,011110)	(18,080.19)					
(527,696.83)		811,050.00	(1,095,341.16)	362,682.83		(449,305.16)			
29,951.00				(29,951.00)					
(1,680.00) (677.75) (21,802.83)		21,179.00 48,798.00	(67,056.00)	1,680.00 677.75 773.83		(18,258.00)	\$ 150.00		
(24,160.58)		69,977.00	(67,056.00)	3,131.58		(18,258.00)	150.00		
(365.00)				365.00					
(2,636.14)		2,583.00 3,109.00	(7,156.03)	53.14		(4,047.03)			
(2,636.14)		5,692.00	(7,156.03)	53.14		(4,047.03)			
8,459.00				(8,459.00)					
917.39				(917.39)					
(515,531.16)		886,719.00	(1,169,553.19)	326,905.16		(471,610.19)	150.00		
(36,004.52) 2,048.87 (1,621.57) (112,081.79)		109,451.00 230,539.00	(331,476.52)	36,004.52 (2,048.87) 1,621.57 2,630.79		(100,937.52)			
(147,659.01)		339,990.00	(331,476.52)	38,208.01		(100,937.52)			
(9,060.91)		9,460.00	(9,459.33)	46.43		(9,013.81)		_	
			(42,600.90)			(42,600.90)			
(9,060.91)		9,460.00	(52,060.23)	46.43		(51,614.71)			
(519,935.76)		1,236,169.00	(1,553,089.94)	226,741.28		(624,162.42)	150.00	13,897.00	
(10,991.48)		16,764.32	(29,370.69)			(23,597.85)			
(10,991.48)		16,764.32	(29,370.69)			(23,597.85)			
(530,927.24)		1,252,933.32	(1,582,460.63)	226,741.28		(647,760.27)	150.00	13,897.00 (Continued)	

## LEAP ACADEMY UNIVERSITY CHARTER SCHOOL, INC.

Schedule of Expenditures of Federal Awards, Schedule A
For the Fiscal Year Ended June 30, 2015

Federal Grantor/ Pass-through Grantor / Program Title	Federal CFDA <u>Number</u>	Grant or State Project <u>Number</u>	Program or Award <u>Amount</u>	<u>Grant</u> <u>From</u>	Period To
Enterprise Fund: U.S. Department of Agriculture Passed-through State Department of Education: Child Nutrition Cluster: Non-Cash Assistance (Food Distribution): National School Lunch Program	10.555	N/A	\$ 56.936.57	07/01/14	06/30/15
Non-Cash Assistance Subtotal	10.000	. 47.	φ σο,σσοισ.	0.70.7.1	33/33/13
Cash Assistance: National School Lunch Program National School Lunch Program	10.555 10.555	N/A N/A	611,129.56 642,686.18	07/01/13 07/01/14	06/30/14 06/30/15
After School Snack Program	10.555	N/A	6,573.94	07/01/14	06/30/15
School Breakfast Program School Breakfast Program	10.553 10.553	N/A N/A	208,790.87 214,121.68	07/01/13 07/01/14	06/30/14 06/30/15
Cash Assistance Subtotal					
Total Child Nutrition Cluster					
Passed-through State Department of Agriculture: Fresh Fruits and Vegetables Program Fresh Fruits and Vegetables Program Total Fresh Fruits and Vegetables Program	10.582 10.582	N/A N/A	35,996.41 32,754.50	07/01/13 07/01/14	06/30/14 06/30/15
School Meals Equipment and School Breakfast Expansion	10.579	N/A	9,970.00	02/06/15	09/30/15
Table 10 Barrell of Activity					

Total U.S. Department of Agriculture

Total Enterprise Fund

Total Federal Financial Assistance

The accompanying Notes to Financial Statements and Notes to the Schedules of Expenditures of Federal Awards and State Financial Assistance are an integral part of this schedule.

<sup>(</sup>A) See Note 5 to the Notes to the Schedule of Expenditures of Federal Awards and State Financial Assistance.

Balance June 30, 2014	Carryover / (Walkover) <u>Amount</u>	Cash <u>Received</u>	Budgetary <u>Expenditures</u>	Adjustments (A)	Repayment of Prior Years' <u>Balances</u>	(Accounts <u>Receivable)</u>	alance, June 30, 20 Unearned Revenue	Due to Grantor at June 30, 2015
			\$ (56,936.57)					
\$ (56,613.41)		56,936.57 56,613.41 582,674.58	(56,936.57) (642,686.18)			\$ (60,011.60)		
(21,814.07)		6,573.94 21,814.07 193,601.90	(6,573.94)			(20,519.78)		
(78,427.48)		918,214.47	(863,381.80)			(80,531.38)		
(7,504.95)		7,504.95 32,749.21	(32,754.50)			(5.29)		
(7,504.95)		40,254.16	(32,754.50)			(5.29)		
		2,000.00	(8,952.99)			(6,952.99)		
(85,932.43)		960,468.63	(962,025.86)			(87,489.66)		
(85,932.43)		960,468.63	(962,025.86)			(87,489.66)		
\$ (616,859.67)	\$ -	\$ 2,248,396.95	\$ (2,579,481.49)	\$ 226,741.28	\$ -	\$ (735,249.93)	\$ 150.00	\$ 13,897.00

LEAP ACADEMY UNIVERSITY CHARTER SCHOOL, INC.
Schedule of Expenditures of State Financial Assistance, Schedule B
For the Fiscal Year Ended June 30, 2015

State Grantor/ Program Title General Fund:	Grant or State Project <u>Number</u>	Program or Award <u>Amount</u>	<u>Grant</u> <u>From</u>	<u>Period</u> <u>To</u>	Balance June 30, 2014	Carryover / (Walkover) <u>Amount</u>
New Jersey Department of Education: Current Expense: State Aid - Public Cluster: Local Levy-Equalization Aid (State and Local Share) Local Levy-Equalization Aid (State and Local Share) District Special Education Aid District Security Aid District Security Aid	14-495-034-5120-078 15-495-034-5120-078 15-495-034-5120-089 14-495-034-5120-084 15-495-034-5120-084	\$ 17,502,834.00 18,564,339.00 330,886.00 510,903.00 544,514.00	7/1/13 7/1/14 7/1/14 7/1/13 7/1/14	6/30/14 6/30/15 6/30/15 6/30/14 6/30/15	\$ (36,605.63) (138.00)	
Total State Aid - Public Cluster					(36,743.63)	
Non-Public State Aid (Charter School Aid)	14-495-034-5120-071	226,118.00	7/1/13	6/30/14	4,533.00	
Total Non-Public State Aid					4,533.00	
T.P.A.F. Social Security Aid T.P.A.F. Social Security Aid	14-495-034-5094-003 15-495-034-5094-003	487,001.52 529,892.03	7/1/13 7/1/14	6/30/14 6/30/15	(23,402.23)	
Total Reimbursed TPAF Social Security Contributions					(23,402.23)	
Total General Fund					(55,612.86)	
Enterprise Fund:						
New Jersey Department of Agriculture: State School Lunch Program State School Lunch Program	14-100-010-3350-023 15-100-010-3350-023	13,264.51 12,720.61	7/1/13 7/1/14	6/30/14 6/30/15	(1,097.98)	
Total Enterprise Fund					(1,097.98)	
Total State Financial Assistance subject to Major Program Determination for State Single Audit						
State Financial Assistance not subject to Calculation for Major Program Determination	n for State Single Audit:					
General Fund (Non-Cash Assistance):						
New Jersey Department of the Treasury: On-behalf T.P.A.F. Pension Contributions - Normal Cost On-behalf T.P.A.F. Pension Contributions - Post-Retirement Medical	15-495-034-5094-006 15-495-034-5094-001	294,555.00 467,607.00	7/1/14 7/1/14	6/30/15 6/30/15		
Total General Fund (Non-Cash Assistance)						
Total State Financial Assistance					\$ (56,710.84)	\$ -

<sup>(</sup>A) See Note 5 to the Notes to the Schedule of Expenditures of Federal Awards and State Financial Assistance.

The accompanying Notes to Financial Statements and Notes to the Schedules of Expenditures of Federal Awards and State Financial Assistance are an integral part of this schedule.

<sup>(</sup>B) Amounts represent Intergovernmenal Accounts Receivable or Payable to/ from the enrolled students' District of Residence.

				D-U	anaa luna 20 (	2015	Mer	no
Cash <u>Received</u>	Budgetary <u>Expenditures</u>	Adjustments (A)	Repayment of Prior Years' <u>Balances</u>	(Accounts Receivable)	ance, June 30, 2 Unearned Revenue	Due to Grantor at June 30, 2015	Budgetary Receivable June 30, 2015	Cumulative Total Expenditures
\$ 105,718.63 18,565,520.52 330,886.00 138.00 544,514.00	\$ (18,564,339.00) (330,886.00) (544,514.00)		\$ (69,113.00)			\$ 1,181.52		\$ 17,502,834.00 18,564,339.00 330,886.00 510,903.00 544,514.00
19,546,777.15	(19,439,739.00)		(69,113.00)			1,181.52 (B	3)	37,453,476.00
		\$ (4.00)	(4,529.00)					226,118.00
		(4.00)	(4,529.00)					226,118.00
23,402.23 504,611.37	(529,892.03)			\$ (25,280.66)			\$ 25,280.66	487,001.52 529,892.03
528,013.60	(529,892.03)			(25,280.66)			25,280.66	1,016,893.55
20,074,790.75	(19,969,631.03)	(4.00)	(73,642.00)	(25,280.66)		1,181.52	25,280.66	38,696,487.55
1,755.03 11,224.61 12,979.64 20,087,770.39	(657.05) (12,720.61) (13,377.66) (19,983,008.69)	(4.00)	(73,642.00)	(1,496.00) (1,496.00) (26,776.66)	<u> </u>	1,181.52	25,280.66	13,264.51 12,720.61 25,985.12 38,722,472.67
294,555.00 467,607.00 762,162.00 \$ 20,849,932.39	(294,555.00) (467,607.00) (762,162.00) \$ (20,745,170.69)	\$ (4.00)	\$ (73,642.00)	\$ (26,776.66)	 \$	\$ 1,181.52	\$ 25,280.66	294,555.00 467,607.00 762,162.00 \$ 39,484,634.67

## LEAP ACADEMY UNIVERSITY CHARTER SCHOOL, INC.

Notes to Schedules of Expenditures of Federal Awards and State Financial Assistance For the Fiscal Year Ended June 30, 2015

## Note 1: GENERAL

The accompanying schedules of expenditures of federal awards and state financial assistance include federal and state award activity of the LEAP Academy University Charter School, Inc. (hereafter referred to as the "Charter School"). The Charter School is defined in note 1 to the Charter School's basic financial statements. All federal and state awards received directly from federal and state agencies, as well as federal awards and state financial assistance passed through other government agencies, are included on the schedules of expenditures of federal awards and state financial assistance.

# Note 2: BASIS OF ACCOUNTING

The accompanying schedules of expenditures of federal awards and state financial assistance are presented using the budgetary basis of accounting, with the following exceptions: programs recorded in the food service fund are presented using the accrual basis of accounting. These bases of accounting are described in note 1 to the Charter School's basic financial statements. The information in these schedules are presented in accordance with the requirements of OMB Circular A-133, Audits of States, Local Governments, and Non-Profit Organizations, New Jersey Circular 15-08-OMB, Single Audit Policy for Recipients of Federal Grants, State Grants and State Aid; therefore, some amounts presented in these schedules may differ from amounts presented in, or used in the preparation of, the basic financial statements.

#### Note 3: RELATIONSHIP TO BASIC FINANCIAL STATEMENTS

The basic financial statements present the general fund and special revenue fund on a GAAP basis. Budgetary comparison statements or schedules (RSI) are presented for the general fund and special revenue fund to demonstrate finance-related legal compliance in which certain revenue is permitted by law or grant agreement to be recognized in the audit year, whereas for GAAP reporting, revenue is not recognized until the subsequent year or when expenditures have been made.

The general fund is presented in the accompanying schedules on the modified accrual basis. The special revenue fund is presented in the accompanying schedules on the budgetary basis which recognizes encumbrances as expenditures and also recognizes the related revenues, whereas the GAAP basis does not.

The net adjustment to reconcile revenues from the budgetary basis to the GAAP basis is (\$160,011.34) for the special revenue fund. The net adjustment to reconcile expenditures from the budgetary basis to the GAAP basis is (\$166,243.97) for the special revenue fund. There are no net adjustments required to reconcile revenue or expenditures from budgetary basis to the GAAP basis in the general fund. See exhibit C-3, notes to required supplementary information, for a reconciliation of the budgetary basis to the modified accrual basis of accounting for the general and special revenue funds.

## Note 3: RELATIONSHIP TO FINANCIAL STATEMENTS (CONT'D)

Awards and financial assistance expenditures reported in the Charter School's basic financial statements on a GAAP basis are presented as follows:

<u>Fund</u>	<u>Federal</u>	<u>State</u>	<u>Total</u>
General	\$ 34,995.00	\$ 20,731,793.03	* \$ 20,766,788.03
Special Revenue	1,423,460.86		1,423,460.86
Food Service	962,025.86	13,377.66	975,403.52
	\$ 2,420,481.72	\$ 20,745,170.69	\$ 23,165,652.41

<sup>\*</sup> Includes Equalization Aid and Categorical Aid passed through students' districts of residence.

## Note 4: RELATIONSHIP TO FEDERAL AND STATE FINANCIAL REPORTS

Amounts reported in the accompanying schedules agree with the amounts reported in the related federal and state financial reports.

# Note 5: ADJUSTMENTS

Amounts reported in the column entitled "adjustments" represents the cancelation of several prior year grant balances and favorable differences incurred in the liquidation of encumbrances charged as budgetary basis expenditures in fiscal year 2013-2014.

## Note 6: REIMBURSED AND ON-BEHALF PAYMENTS

During the fiscal year ended June 30, 2015, the Charter School was the recipient of federal and state assistance that represented either a reimbursement to the Charter School or payments made on-behalf of the Charter School. Revenues and expenditures reported under the federal food distribution program represent the current year value received and the current year distribution, respectively, of American-grown United States Department of Agriculture foods utilized in the Charter School's food service program. TPAF Social Security Contributions represents the amount reimbursed by the State for the employer's share of social security contributions for TPAF members for the fiscal year. Lastly, the Charter School has recognized as revenues and expenditures on-behalf payments made by the State for normal costs and post-retirement medical costs related to TPAF members.

## Note 7: MAJOR PROGRAMS

Major programs are identified in the Summary of Auditor's Results section of the Schedule of Findings and Questioned Costs.

# LEAP ACADEMY UNIVERSITY CHARTER SCHOOL, INC.

Schedule of Findings and Questioned Costs For the Fiscal Year Ended June 30, 2015

# Section 1- Summary of Auditor's Results

occuon 1- dun	inary of Additor 5 results		
<u>Financial Statements</u>			
Type of auditor's report issued		Unmodified	
Internal control over financial reporting:			
Material weakness(es) identified?		yes <u>X</u> no	
Significant deficiency(ies) identified?		yes X_none re	ported
Noncompliance material to financial statements noted	?	yes X_no	
Federal Awards			
Internal control over major programs:			
Material weakness(es) identified?		yes <u>X</u> no	
Significant deficiency(ies) identified?		yes X_none re	ported
Type of auditor's report issued on compliance for majo	or programs	Unmodified	
Any audit findings disclosed that are required to be repaccordance with Section 510(a) of OMB Circular A		yes X_no	
Identification of major programs:			
CFDA Number(s)	Name of Federal Program	or Cluster	
84.010	Title I, Part A		
84.027	I.D.E.A., Part B, Basic, Reg	ular	
	Child Nutrition Cluster:		
10.553	School Breakfast	Program	
10.555	National School L	unch Program	
10.555	After School Snac	k Program	
10.555	Food Distribution	Program	
Dollar threshold used to determine Type A programs		\$ 300,	000.00
Auditee qualified as low-risk auditee?		yes <u>X</u> no	

# LEAP ACADEMY UNIVERSITY CHARTER SCHOOL, INC.

Schedule of Findings and Questioned Costs For the Fiscal Year Ended June 30, 2015

Section 1- Summary	of Auditor's Results (Cont'd)				
State Financial Assistance					
Internal control over major programs:					
Material weakness(es) identified?		ye	s X	_no	
Significant deficiency(ies) identified?		ye	s X	none	e reported
Type of auditor's report issued on compliance for major p	programs		Unm	odifie	d
Any audit findings disclosed that are required to be repo accordance with Section 510(a) of OMB Circular A-1 New Jersey Circular 15-08-OMB?  Identification of major programs:		ye	es <u>X</u>	_no	
GMIS Number(s)	Name of State Program				
	State Aid Public Cluster:				
15-495-034-5120-078	Equalization Aid				
15-495-034-5120-089	Special Education	Aid			
15-495-034-5120-084	Security Aid				
<del></del>	-				
Dollar threshold used to determine Type A programs		\$		ţ	599,490.26
Auditee qualified as low-risk auditee?		ye	s X	no	

# LEAP ACADEMY UNIVERSITY CHARTER SCHOOL, INC.

Schedule of Findings and Questioned Costs For the Fiscal Year Ended June 30, 2015

# Section 2- Schedule of Financial Statement Findings

This section identifies the significant deficiencies, material weaknesses, and instances of noncompliance related to the financial statements that are required to be reported in accordance with *Government Auditing Standards* and with audit requirements as prescribed by the Division of Administration and Finance, Department of Education, State of New Jersey.

None.

# LEAP ACADEMY UNIVERSITY CHARTER SCHOOL, INC.

Schedule of Findings and Questioned Costs For the Fiscal Year Ended June 30, 2015

# Section 3- Schedule of Federal Award Findings and Questioned Costs

This section identifies the significant deficiencies, material weaknesses, and instances of noncompliance, including questioned costs, related to the audit of major Federal programs, as required by OMB Circular A-133.

None.

# LEAP ACADEMY UNIVERSITY CHARTER SCHOOL, INC.

Schedule of Findings and Questioned Costs For the Fiscal Year Ended June 30, 2015

# Section 4- Schedule of State Financial Assistance Findings and Questioned Costs

This section identifies the significant deficiencies, material weaknesses, and instances of noncompliance, including questioned costs, related to the audit of major State programs, as required by OMB Circular A-133 and State of New Jersey Circular 15-08-OMB.

None.

# LEAP ACADEMY UNIVERSITY CHARTER SCHOOL, INC.

Summary Schedule of Prior Year Audit Findings and Questioned Costs as Prepared by Management

This section identifies the status of prior year findings related to the financial statements and federal awards and state financial assistance that are required to be reported in accordance with *Government Auditing Standards*, OMB Circular A-133 and State of New Jersey Circular 04-04-OMB.

# FINANCIAL STATEMENT FINDINGS

# Finding No. 2014-001

## Condition

During our examination of the Charter School's special revenue fund, there exists several aged accounts receivable and unearned revenue balances which had limited to no apparent activity during the fiscal year.

# **Current Status**

This condition has been resolved.

## FEDERAL AWARDS

Not applicable.

# STATE FINANCIAL ASSISTANCE PROGRAMS

Not applicable.