SCHOOL DISTRICT
OF

BOROUGH OF LONGPORT

Borough of Longport Board of Education Longport, New Jersey

Comprehensive Annual Financial Report For the Fiscal Year Ended June 30, 2017

TABLE OF CONTENTS

		INTRODUCTORY SECTION	Page
	Organiz Roster	of Transmittal zational Chart of Officials tants and Advisors	1-4 N/A 5 6
		FINANCIAL SECTION	
	Indepe	endent Auditor's Report	7-10
	_	red Supplementary Information - Part I ement's Discussion and Analysis	11-16
	Basic I	Financial Statements	
Α	District	-wide Financial Statements:	
	A-1 A-2	Statement of Net Position Statement of Changes in Net Position	17 18
В	Fund F	inancial Statement	
	B-1	mental Funds: Balance Sheet Statement of Revenues, Expenditures, and Changes in Fund Balances Reconciliation of the Statement of Revenues, Expenditures, and Changes in Fund Balances of Governmental Funds to the Statement of Activities	19 20 21
	B-4 B-5 B-6	etary Funds: Statement of Net Assets Statement of Revenues, Expenses, and Changes in Net Assets Statement of Cash Flows	N/A N/A N/A
	B-7 B-8	Statement of Fiduciary Net Assets Statement of Changes in Fiduciary Net Assets	N/A N/A
	Notes	to the Financial Statements	22-32
	Requir	red Supplemental Information - Part II	
С	Budget	ary Comparison Schedules	
		Budgetary Comparison Schedule - General Fund Combining Schedule of Revenues, Expenditures, and Changes in Fund Balance - Budget to Actual Education Jobs Fund Program - Budget to Actual Budgetary Comparison Schedule - Special Revenue Fund	33-35 N/A N/A N/A
	Notes	to the Required Supplementary Information	
	C-3	Budget-to-GAAP Reconciliation	36

TABLE OF CONTENTS (continued)


	Require	ed Supplemental Information - Part III	Page
	L-1	Schedule of the District's Proportionate Share of the Net Pension Liability - PERS	N/A
	L-2	Schedule of District Contribuions	N/A
	L-3	Schedule of the District's Proportionate Share of the Net Pension Liability - TPAF	37
	Other S	upplementary Information	
D	School L	_evel Schedules:	
		Combining Balance Sheet	N/A
	D-2	Blended Resource Fund - Schedule of Expenditures Allocated by Resource Type - Actual	N/A
	D-3	Blended Resource Fund - Schedule of Blended	1 1 7 1
		Expenditures - Budget and Actual	N/A
E	Special	Revenue Fund:	
	E-1	Combining Schedule of Revenues and Expenditures	
	Го	Special Revenue Fund - Budgetary Basis Preschool EducationAid Schedule of	N/A
	E-2	Expenditures - Budgetary Basis	N/A
F	•	Projects Fund:	
	F-1	Summary Schedule of Project Expenditures	N/A
G	Proprieta	ary Funds	
		se Fund:	
		Combining Statement of Net Assets	N/A
	G-2	Combining Statement of Revenues, Expenses, and Changes in Fund Net Assets	N/A
	G-3	Combining Statement of Cash Flows	N/A
	Internal	Service Fund:	
		Combining Statement of Net Assets	N/A
	G-5	Combining Statement of Revenues, Expenses, and Changes in Fund Net Assets	N/A
	G-6	Combining Statement of Cash Flows	N/A
Н	Fiduciar	y Funds:	
	H-1	Combining Statement of Fiduciary Net Assets	N/A
		Student Activity Agency Fund Statement of Changes in Assets and Liabilities	N/A
	H-3	Student Activity Agency Fund Schedule of Receipts and	IN/A
		Disbursements	N/A
	H-4	Payroll Agency Fund Statement of Changes in Assets and Liabilities	N/A
		and Liabilities	1 1// 1

TABLE OF CONTENTS (continued)

			Page
I	Long-T	Ferm Debt:	
	I-1	Schedule of Serial Bonds	N/A
	I-2	· ·	N/A
	I-3	Debt Service Fund Budgetary Comparison Schedule	N/A
		STATISTICAL SECTION (Unaudited)	
J	Introdu	action to the Statistical Section	
	Financ	cial Trends	
	J-1	Net Assets by Component	38
	J-2	5	39
	J-3		40
	J-4	5	41
	J-5	General Fund Other Local Revenue by Source	42
	Reven	ue Capacity	
		Assess Value and Estimated Actual Value of Taxable Property	43
	J-7		44
	J-8	1 1 3 1 3	45
	J-9	Property Tax Levies and Collections	46
	Debt C	Capacity	
		Ratios of Outstanding Debt by Type	47
		Ratios of General Bonded Debt Outstanding	48
		Direct and Overlapping Governmental Activities Debt	49
	J-13	Legal Debt Margin Information	50
	Demog	graphic and Economic Information	
	J-14	Demographic and Economic Statistics	51
	J-15	Principal Employers	52
	Operat	ting Information	
	J-16	Full-time Equivalent District Employees by Function/Program	53
		Operating Statistics	54
	J-18	School Building Information	55
	J-19	·	
		by School Facility	56
	J-20	Insurance Schedule	57

TABLE OF CONTENTS (continued)

	SINGLE AUDIT SECTION	Page
K-1	Independent Auditor's Report - Governmental Auditing Standards	58-59
K-2	Independent Auditor's Report - In Accordance with A-133 and OMB Circular 04-04	N/A
K-3	Schedule of Expenditures of Federal Awards, Schedule A	N/A
K-4	Schedule of Expenditures of State Financial Assistance, Schedule B	60
K-5	Notes to the Schedules of Awards and Financial Assistance	61-62
K-6	Schedule of Findings and Question Costs Part I - Summary of Auditor's Results Part 2 - Schedule of Financial Statement Findings Part 3 - Schedule of State Award Findings and Questioned Costs	N/A 63 N/A
K-7	Summary Schedule of Prior Audit Findings	63





LONGPORT BOARD OF EDUCATION 2305 ATLANTIC AVENUE LONGPORT, NEW JERSEY 08403

October 18, 2017

Honorable President and Members of the Board of Education Borough of Longport School District Atlantic County, New Jersey

Dear Board Members and Constituents of Longport:

The comprehensive annual financial report of the Borough of Longport School District for the fiscal year ended June 30, 2017 is hereby submitted. Responsibility for both the accuracy of the data and completeness and fairness of the presentation, including all disclosures, rests with the management of the Board of Education. To the best of our knowledge and belief, the data presented in this report is accurate in all material respects and is reported in a manner designed to present fairly the financial position and results of operations of the various funds of the District. All disclosures necessary to enable the reader to gain an understanding of the District's financial activities have been included.

The comprehensive annual financial report is presented in four sections: introductory, financial, statistical, and single audit. The introductory section includes this transmittal letter and a list of principal officials. The financial section includes the financial statements and schedules, the auditor's report thereon, and the Board's management discussion and analysis. The statistical section includes selected financial and demographic information, generally presented on a multi-year basis. The District is not required to undergo an annual single audit in conformity with the provisions of the Uniform Guidance, *Audits of States, Local Governments, and Non-Profit Organizations,* and the New Jersey OMB Circular 15-08, *Single Audit Policy for Recipients of Federal Grants, State Grants and State Aid Payments.* However, required information related to governmental auditing standards, including the auditor's report on the internal control and compliance with applicable laws and regulations, are included in the single audit section of this report.

REPORTING ENTITY AND ITS SERVICES: The Borough of Longport School District is an independent reporting entity as set forth in Section 2100 of the *GASB Codification of Governmental Accounting and Financial Reporting Standards*. All funds and account groups of the District are included in this report. The Borough of Longport Board of Education constitutes the District's reporting entity.

Longport is a sending school district. Grades K-8 are sent to the Ross and Tighe Schools, in Margate, and grades 9-12 are sent to Atlantic City High School and Ocean City High School. The following details the changes in the student enrollment of the District over the last five years:

Fiscal	Student	Percent
<u>Year</u>	Enrollment	<u>Change</u>
2016-2017	42	-19%
2015-2016	52	27%
2014-2015	41	-18%
2013-2014	50	-9.09%
2012-2013	55	-1.75%

ECONOMIC CONDITION AND OUTLOOK: Property values have remained steady over the past year. Commercial properties have declined and are planned to be replaced with additional residential properties. Both the Longport Garden Club and the Longport Historical Society continue their volunteer work towards Longport's beautification and community spirit.

INTERNAL ACCOUNTING CONTROLS: Management of the District is responsible for establishing and maintaining an internal control structure designed to ensure that the assets of the District are protected from loss, theft or misuse and to ensure that adequate accounting data are compiled to allow for the preparation of financial statements in conformity with generally accepted accounting principles (GAAP). Internal control is designed to provide reasonable, but not absolute, assurance that these objectives are met. The concept of reasonable assurance recognizes that (1) the cost of a control should not exceed the benefits likely to be derived; and (2) the valuation of costs and benefits requires estimates and judgments by the District management.

As part of the audit procedures under generally accepted governmental auditing standards, test are made to determine the adequacy of the internal controls, including that portion related to state financial assistance programs, as well as to determine that the District has complied with applicable laws and regulations.

BUDGETARY CONTROLS: In addition to internal accounting controls, the District maintains budgetary controls. The objective of these budgetary controls is to ensure compliance with legal provisions embodied in the annual appropriated budget approved by the voters of the municipality. An annual appropriated budget is adopted for the general fund. The final budget amount as amended for the fiscal year is reflected in the financial section.

An encumbrance accounting system is used to record outstanding purchase commitments on a line item basis. Open encumbrances at year-end are either canceled or are included as reappropriations of fund balance in the subsequent year. Those amounts to be reappropriated are reported as reservations of fund balance at June 30, 2017.

ACCOUNTING SYSTEM AND REPORTS: The District's accounting records reflect generally accepted accounting principles, as promulgated by the Governmental Accounting Standards Board (GASB). The accounting system of the District is organized on the basis of funds and account groups. These funds and account groups are explained in the Notes to the Financial Statements, Note 1.

<u>DEBT ADMINISTRATION:</u> As of June 30, 2017, the District had no outstanding debt issues.

<u>CASH MANAGEMENT:</u> The investment policy of the District is guided in large part by state statute as detailed in "Notes to the Financial Statements", Note 1. The District has adopted a cash management plan which requires it to deposit public funds in public depositories protected from loss under the provisions of the Governmental Unit Deposit Protection Act ("GUDPA"). GUDPA was enacted in 1970 to protect Governmental Units from a loss of funds on deposit with a failed banking institution in New Jersey. The law requires governmental units to deposit public funds only in public depositories located in New Jersey, where the funds are secured in accordance with the Act. In addition, the school district may also invest in obligations of the United States and in bonds of the school district.

RISK MANAGEMENT: The Board carries various forms of insurance, including but not limited to general liability, automobile liability and comprehensive/collision, hazard and theft insurance on property and contents, and fidelity bonds.

OTHER INFORMATION:

Independent Audit – State statutes require an annual audit by independent certified public accountants or registered municipal accountants. The accounting firm of Ford, Scott & Associates, L.L.C., was selected by the Board. In addition to meeting the requirements set forth in state statute, the audit also was designed to meet the requirements of generally accepted governmental auditing standards. The auditor's report on the general purpose financial statements and combining and individual fund statements and schedules included in the financial section of this report. The auditor's reports related specifically to governmental auditing standards are included in the governmental auditing section of this report.

ACKNOWLEDGEMENTS:

We would like to express our appreciation to the members of the Longport Borough Board of Education for their concern in providing fiscal accountability to the citizens and taxpayers of the school district and thereby contributing their full support to the development and maintenance of our financial operation. The preparation of this report could not have been accomplished without the efficient and dedicated services of our financial and accounting staff.

Respectfully submitted,

Teri Weeks

Teri Weeks, CPA, RSBO, SFO Board Secretary/ School Business Administrator

LONGPORT BOARD OF EDUCATION

LONGPORT, NEW JERSEY

ROSTER OF OFFICIALS June 30, 2017

Members of the Board of Education	Term Expires
Carl Tripician, President	2018
Donna Affanato, Vice President	2019
Michael Schiavo	2017

Other Officials

Teri Weeks CPA, Board Secretary/School Business Administrator

George K. Miller, Solicitor

LONGPORT BOARD OF EDUCATION Consultants and Advisors

Audit Firm

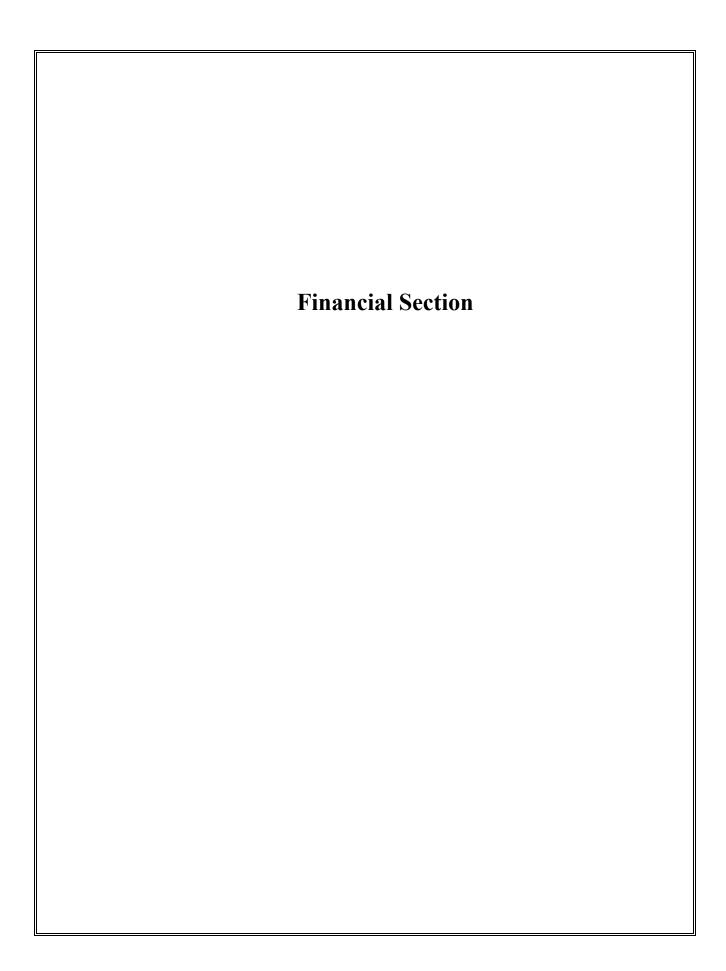
Ford, Scott & Associates, L.L.C. 1535 Haven Avenue Ocean City, NJ 08226

Attorney

George K. Miller, Jr. 26 S. Pennsylvania Avenue, 2nd Flooi Atlantic City, NJ 08401

Official Depository

Cape Bank 225 N. Main Street Cape May Court House, NJ 08210







CERTIFIED PUBLIC ACCOUNTANTS

I535 HAVEN AVENUE • OCEAN CITY, NJ • 08226 PHONE 609.399.6333 • FAX 609.399.3710 www.ford-scott.com

INDEPENDENT AUDITOR'S REPORT

The Honorable President and Members of the Board of Education Longport School District Longport, New Jersey

Report on the Financial Statements

We have audited the accompanying financial statements of the governmental activities, and each major fund of the Board of Education of the Longport School District, in the County of Atlantic, State of New Jersey, as of and for the year ended June 30, 2017, and the related notes to the financial statements, which collectively comprise the Board's basic financial statements as listed in the table of contents.

Management's Responsibility for the Financial Statements

Management is responsible for the preparation and fair presentation of these financial statements in accordance with accounting principles generally accepted in the United States of America; this includes the design, implementation, and maintenance of internal control relevant to the preparation and fair presentation of financial statements that are free from material misstatement, whether due to fraud or error.

Auditor's Responsibility

Our responsibility is to express opinions on these financial statements based on our audit. We conducted our audit in accordance with auditing standards generally accepted in the United States of America and the standards applicable to financial audits contained in *Government Auditing Standards* issued by the Comptroller General of the United States. Those standards require that we plan and perform the audit to obtain reasonable assurance about whether the financial statements are free from material misstatement.

An audit involves performing procedures to obtain audit evidence about the amounts and disclosures in the financial statements. The procedures selected depend on the auditor's judgment, including the assessment of the risks of material misstatement of the financial statements, whether due to fraud or error. In making those risk assessments, the auditor considers internal control relevant to the entity's preparation and fair presentation of the financial statements in order to design audit procedures that are appropriate in the circumstances, but not for the purpose of expressing an opinion on the effectiveness of the entity's internal control. Accordingly, we express no such opinion. An audit also includes evaluating the appropriateness of accounting policies used and the reasonableness of significant accounting estimates made by management, as well as evaluating the overall presentation of the financial statements.

We believe the audit evidence we have obtained is sufficient and appropriate to provide a basis for our audit opinions.

Opinions

In our opinion, the financial statements referred to above present fairly, in all material respects, the respective financial position of the governmental activities and each major fund of the Longport Board of Education, in the County of Atlantic, State of New Jersey, as of June 30, 2017, and the respective changes in financial position and, where applicable, cash flows thereof for the year then ended in accordance with accounting principles generally accepted in the United States of America.

Other Matters

Required Supplementary Information

Accounting principles generally accepted in the United States of America require that the Required Supplementary Information identified in the table of contents be presented to supplement the basic financial statements. Such information, although not a part of the basic financial statements, is required by the Governmental Accounting Standards Board who considers it to be an essential part of financial reporting for placing the basic financial statements in an appropriate operational, economic, or historical context. We have applied certain limited procedures to the required supplementary information in accordance with auditing standards generally accepted in the United States of America, which consisted of inquiries of management about the methods of preparing the information and comparing the information for consistency with management's responses to our inquiries, the basic financial statements, and other knowledge we obtained during our audit of the basic financial statements. We do not express an opinion or provide any assurance on the information because the limited procedures do not provide us with sufficient evidence to express an opinion or provide any assurance.

Other Information

Our audit was conducted for the purpose of forming opinions on the financial statements that collectively comprise the Longport Board of Education's basic financial statements. The combining fund financial statements and the schedule of state financial assistance as required by NJ OMB 15-08 and the introductory and statistical sections are presented for purposes of additional analysis and are not a required part of the basic financial statements.

The combining and fund financial statements and the schedule of state financial assistance as required by NJ OMB 15-08 is the responsibility of management and was derived from and relates directly to the underlying accounting and other records used to prepare the basic financial statements. Such information has been subjected to the auditing procedures applied in the audit of the basic financial statements and certain additional procedures, including comparing and reconciling such information directly to the underlying accounting and other records used to prepare the basic financial statements or to the basic financial statements themselves, and other additional procedures in accordance with auditing standards generally accepted in the United States of America. In our opinion, the combining and individual nonmajor fund financial statements and the schedule of state financial assistance as required by NJ OMB 15-08 is fairly stated, in all material respects, in relation to the basic financial statements as a whole.

The introductory and statistical sections have not been subject to the auditing procedures applied in the audit of the basic financial statements, and accordingly, we do not express an opinion or provide any assurance on it.

Other Reporting Required by Government Auditing Standards

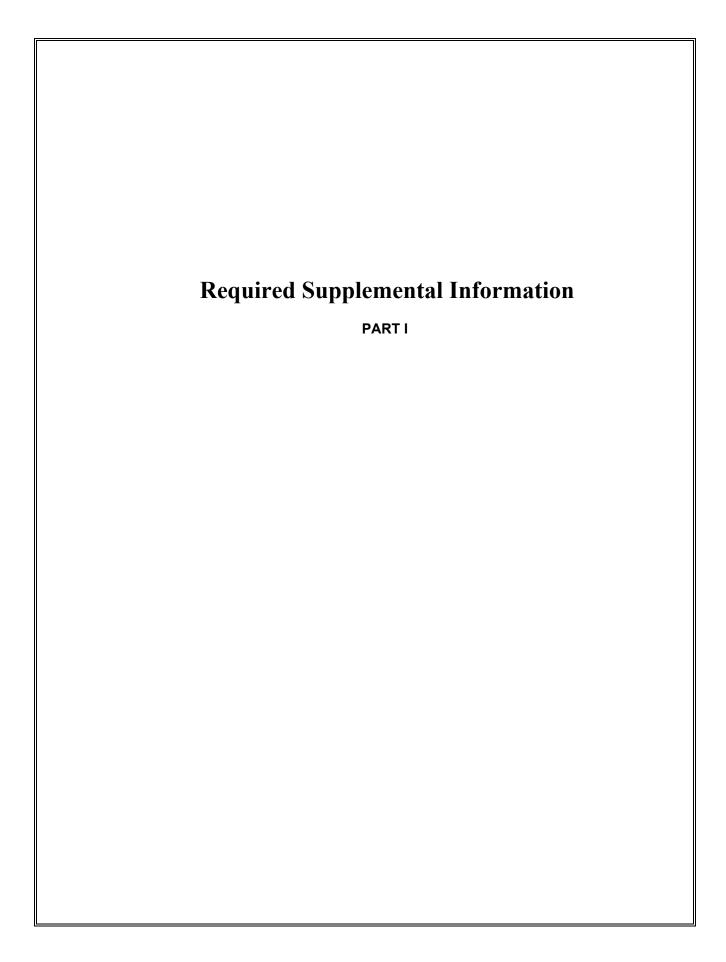
In accordance with *Government Auditing Standards*, we have also issued our report dated October 18, 2017 on our consideration of the Longport Board of Education's internal control over financial reporting and on our tests of its compliance with certain provisions of laws, regulations, contracts, and grant agreements and other matters. The purpose of that report is to describe the scope of our testing of internal control over financial reporting and compliance and the results of that testing, and not to provide an opinion on internal control over financial reporting or on compliance. That report is an integral part of an audit performed in accordance with *Government Auditing Standards* in considering the Longport Board of Education's internal control over financial reporting and compliance.

Ford Scott & Associates, LLC Ford Scott & Associates, LLC Certified Public Accountants

Nancy Sbrolla

Nancy Sbrolla Certified Public Accountant Licensed Public School Accountant No. 2426

October 18, 2017





MANAGEMENT'S DISCUSSION AND ANALYSIS

This section of the Longport Borough Sending School District ("Non-operating School District") annual financial report presents our discussion and analysis of the District's financial performance during the fiscal years that ended on June 30, 2017 and 2016. Please read it in conjunction with the transmittal letter at the front of this report and the District's financial statement.

FINANCIAL HIGHLIGHTS

- The net position of the District increased \$369,800 due to a decrease in tuition costs.
- As indicated by New Jersey State Statutes, the unreserved fund balance of the general fund is limited to the greater of 2% of the total general fund expenditures or \$250,000. Any excess is required to be designated as Restricted Fund Balance Excess surplus and included in the next year's budget as budgeted fund balance. As of June 30, 2017 and 2016, the District had \$0 and \$0 excess surplus respectively.
- During the fiscal year ended June 30, 2017, the District's expenses incurred were \$369,800 less than total revenues realized. During the prior fiscal year, the District's expenses were \$283,771 more than total revenues.
- This district has no business-type activities.

OVERVIEW OF THE FINANCIAL STATEMENTS

This annual report consists of four parts – management's discussion and analysis (this section), the basic financial statements, required supplementary information, and an optional section that presents combining statements for special revenue, capital projects, proprietary, and fiduciary funds. The basic financial statements include two kinds of statements that present different views of the district.

- The first two statements are *government-wide financial statements* that provide both *long-term* and *short-term* information about the District's *overall* financial status.
- The remaining statements are *fund financial statements* that focus on individual parts of the district's government, reporting on the district's operations in *more detail* than the government-wide statements.
 - > The *governmental funds* statements tell how *general government* services like instruction were financed in the *short term* as well as what remains for future spending.

The financial statements also include notes that explain some of the information in the financial statements and provide more detailed data. The statements are followed by a section of required supplementary information that further explains and supports the information in the financial statements. The following table shows how the required parts of this annual report are arranged and relate to one another.

The table below summarizes the major features of the District's financial statements, including the portion of the District's government they cover and the types of information they contain. The remainder of this over view section of management's discussion and analysis explains the structure and contents of each of the statements.

Major Features of Longport Borough Sending School District's Government-wide and Fund Financial Statements

		Fund Statements
	Government	
	Wide	Governmental Funds
	Statements	
Scope	Entire District	The activities of the District
Required	Statement of net	Balance sheet
Financial	position	
Statements		Statement of revenues,
	Statement of	expenditures, and changes
	changes in net	in fund balances
	position	
Accounting	Accrual	Modified accrual
basis and	accounting and	accounting and current
measurement	economic	financial resources focus
focus	resources focus	
Type of	All assets and	Only assets expected to be
asset/liability	liabilities, both	used up and liabilities that
information	financial and	come due during the year or
	capital, and	soon thereafter; no capital
	short-term and	assets included.
	long-term.	
Type of	All revenues	Revenues for which cash is
inflow/outflow	and expenses	received during or soon
information	during the year,	after the end of the year;
	regardless of	expenditures when goods or
	when cash is	services have been received
	received or	and payment is due during
	paid.	the year of soon thereafter.

Government-wide Statements

The government-wide statements report information about the District as a whole using accounting methods similar to those used by private-sector companies. The statement of net position include *all* of the government's assets and liabilities. All of the current year's revenues and expenses are accounted for in the statement of changes in net position regardless of when cash is received or paid.

The two government-wide statements report the District's *net position* and how they have changed. Net position – the difference between the District's assets and liabilities – is one way to measure the District's financial health, or *position*.

- Over time, increases or decreases in the District's net position are an indicator of whether its financial health is improving or deteriorating, respectively.
- To assess the overall health of the District you need to consider additional nonfinancial factors such as changes in the District's property tax base and the condition of the district's facilities.

The government-wide financial statements of the District have one category:

• Governmental activities – most of the District's basic services are included here, such as administration. Property taxes and state aid finance most of these activities.

Fund Financial Statements

The fund financial statements provide more detailed information about the District's most significant *funds* – not the District as a whole. Funds are accounting devices that the District uses to keep track of specific sources of funding and spending for particular purposes.

The District has one kind of fund:

• Governmental funds – All of the District's basic services are included in governmental funds, which focus on (1) how cash and other financial assets that can readily be converted to cash flow in and our and (2) the balances left at year-end that are available for spending. Consequently, the governmental funds statements provide a detailed short-term view that helps you determine whether there are more or fewer financial resources that can be spent in the near future to finance the district's programs. Because this information does not encompass the additional long-term focus of the government-wide statements, we provide additional information at the bottom of the governmental funds statement that explains the relationship (or differences) between them.

FINANCIAL ANALYSIS OF THE DISTRICT AS A WHOLE

Net position. The District's governmental activities net position increased between fiscal years 2017 and 2016 due to decreases in tuition and student transportation costs.

Governmental Activities

	2017	2016
Current Assets Total Assets	\$ 201,394 201,394	\$ 76,124 76,124
Liabilities Total Liabilities	20,088	264,618 264,618
Net Position: Restricted Unrestricted	76,349 104,957 \$ 181,306	(188,494) (188,494)

As required by New Jersey Statutes, the unrestricted net position of the District are not permitted to exceed 2% of total general fund expenditures or \$250,000, whichever is greater. Any excess must be appropriated as budgeted fund balance in the subsequent years' budget. As of June 30, 2017 and 2016, the District had \$0 and \$0 excess fund balance respectively.

Changes in net position. The total revenue of the District increased \$17,701 due to an increase in the District's local tax levy.

Approximately 8% of the District's revenue comes from the State of New Jersey in the form of nonrestricted state aid. This aid is based on the District's enrollment as well as other factors such as growth in the Borough. The Borough of Longport levies property taxes on properties located in the Borough. This tax is remitted to the District every other month. The District expenses are primarily related to tuition, transportation and insurance. The following table summarizes the district's revenues for 2017 and 2016:

	2017	2016	Change	% Change
Property Taxes	\$ 1,035,064	1,014,769	20,295	2%
Unrestricted State Aid	93,277	94,703	(1,426)	-2%
Other	2,613	3,781	(1,168)	-31%
				_
Total	\$ 1,130,954	1,113,253	17,701	2%
I otal	\$ 1,130,954	1,113,253	17,701	2%

Governmental Activities

The following schedule summarizes the governmental activities of the District during the 2017 and 2016 fiscal year:

Revenues	 2017	2016	Change	% Change
General Revenues		-	_	
Property Taxes	\$ 1,035,064	1,014,769	20,295	2%
State Aid	93,277	94,703	(1,426)	-2%
Other	2,613	3,781	(1,168)	-31%
Total Revenues	 1,130,954	1,113,253	17,701	2%
Expenses				
Tuition	647,077	1,252,042	(604,965)	-48%
Transportation	77,151	84,826	(7,675)	-9%
General & Bsns. Admin	 36,926	60,156	(23,230)	-39%
Total Expenses	 761,154	1,397,024	(635,870)	-46%
Decrease in Net Position	\$ 369,800	(283,771)	653,571	-230%

FINANCIAL ANALYSIS OF THE DISTRICT'S FUNDS

As of the year-end, the governmental funds reported a fund balance of \$181,306 which is \$369,800 higher than the beginning of the year. The budget decreased by approximately \$61,860 compared to the prior year. The majority of the decrease is the result of lower tuition costs.

General Fund Budgetary Highlights

As further explained in the Notes to the Financial Statements, annual appropriated budgets are prepared in the spring of each year for the general and special revenue funds. The budgets are submitted to the County office and, as a Type II School District, are approved by the voters annually if the District exceeds the statutory CAP limitations. Effective with the 2013-2014 school year, if the District stays within the statutory limitations, there is no vote on the budget by the District voters and Board Members are elected at the time of the general election in November. Transfers of appropriations may be made by Board resolution at any time during the fiscal year. The District is permitted to encumber funds throughout the year for purchases ordered but not yet received. Any open encumbrances as of June 30th carry over to the next fiscal year and are added to the appropriation reflected in the certified budget.

ECONOMIC FACTORS AND NEXT YEAR'S BUDGETS AND RATES

The District budget for the 2018 fiscal year includes an increase in tuition expenses. The budget also anticipates the use of \$74,496 in fund balance to balance the budget. In addition the Board approved the use of \$1,853 in unreserved fund balance in the 2018 fiscal year due to the reduction in state aid.

CONTACTING THE DISTRICT'S FINANCIAL MANAGEMENT

This financial report is designed to present users (residents, receiving districts, and creditors) with a general overview of the District's finances and to demonstrate the District's accountability. If you have questions about the report or need additional financial information, contact the District's business administrator at 2305 Atlantic Avenue, Longport, NJ 08403.

Basic Financial Statements



Longport School District Statement of Net Position June 30, 2017

	Governmental Activities	Total	
ASSETS			
Cash and cash equivalents	\$ 200,698	200,698	
Due from other governments	696	696	
Total Assets	201,394	201,394	
LIABILITIES Accounts Payable Total liabilities	20,088 20,088	20,088 20,088	
NET POSITION			
Restricted for:			
Other purposes	76,349	76,349	
Unrestricted	104,957	104,957	
Total net position	\$ 181,306	181,306	

Longport School District Statement of Change in Net Position For the Year Ended June 30, 2017

				Program Revenues			
Functions/Programs	Expenses	Indirect Expenses Allocation	Charges for Services	Operating Grants and Contributions	Capital Grants and Contributions	Governmental Activities	Total
Governmental activities: Support services: Tuition School administrative services Pupil transportation Transfer of funds to Charter School	\$ 647,077 36,926 77,151					(647,077) (36,926) (77,151)	(647,077) (36,926) (77,151)
Total governmental activities	761,154		1			(761,154)	(761,154)
Total primary government	761,154	1	•	1	1	(761,154)	(761,154)
	General revenues:						
	P F I	Property taxes, levied for general purposes, net Federal and State aid not restricted Investment Earnings Miscellaneous Income	ed for general pury d not restricted s me	ioses, net		1,035,064 93,277 584 2,029	1,035,064 93,277 584 2,029
	Total general revenues, sp Change in Net Position	Total general revenues, special items, extraordinary items and transfers Change in Net Position	ns, extraordinary it	ems and transfers		1,130,954	1,130,954
	Net Position—beginning Net Position—ending	nning ng				(188,494) \$ 181,306	(188,494)

Exhibit B-1

Longport School District Balance Sheet Governmental Funds June 30, 2017

	 General Fund	Total Governmental Funds
ASSETS Cash and cash equivalents Other state aid receivable	\$ 200,698 696	200,698 696
Total assets	 201,394	201,394
LIABILITIES AND FUND BALANCES		
Liabilities:		
Accounts payable	20,088	20,088
Total liabilities	20,088	20,088
Fund Balances:		
Restricted for:		
Subsequent year's expenditures	76,349	76,349
Unassigned: General fund	104,957	104,957
Total Fund balances	\$ 181,306	181,306
	 · · · · · · · · · · · · · · · · · · ·	

Longport School District Statement of Revenues, Expenditures, And Changes in Fund Balances Governmental Funds For the Year Ended June 30, 2017

	General Fund	Total Governmental Funds	
REVENUES			
Local tax levy	\$ 1,035,064	1,035,064	
Interest	584	584	
Miscellaneous	2,029	2,029	
State sources	93,277	93,277	
Total revenues	1,130,954	1,130,954	
EXPENDITURES			
Current:			
Support services and undistributed costs:			
Tuition	859,732	859,732	
School administrative services	36,926	36,926	
Pupil transportation	77,151	77,151	
Total expenditures	973,809	973,809	
(Deficit) of revenues			
over expenditures	157,145	157,145	
Net change in fund balances	157,145	157,145	
Fund balance—July 1	24,161	24,161	
Fund balance—June 30	\$ 181,306	181,306	

Longport School District Reconciliation of the Statement of Revenues, Expenditures, and Changes in Fund Balances of Governmental Funds to the Statement of Activities For the Year Ended June 30, 2017

Total net change in fund balances - governmental funds (from B-2)	\$ 157,145
Amounts reported for governmental activities in the statement of activities (A-2) are different because:	
Tuition due and payable to receiving districts from prior year paid in current year	 212,655
Change in net assets of governmental activities	\$ 369,800

NOTE 1 - SUMMARY OF SIGNIFICANT ACCOUNTING POLICIES

The Longport School District is an instrumentality of the State of New Jersey, established to function as an educational institution. The Board consists of elected officials and is responsible for the fiscal control of the District. A business administrator is appointed by the Board and is responsible for the administrative control of the District.

The financial statements of the Board of Education (Board) of the Longport School District (District) have been prepared in conformity with generally accepted accounting principles (GAAP) as applied to governmental units. The Governmental Accounting Standards Board (GASB) is the accepted standard-setting body for establishing governmental accounting and financial reporting principles. In its accounting and financial reporting, the District follows the pronouncements of the Governmental Accounting Standards Board (GASB). The more significant accounting policies established in GAAP and used by the District are discussed below.

A. Reporting Entity:

The Longport School District is a Type II district located in the County of Atlantic, State of New Jersey. As a Type II district, the School District functions independently through a Board of Education. The purpose of the district is to educate students in grades K – 12.

The primary criterion for including activities within the District's reporting entity, as set forth in Section 2100 of the GASB <u>Codification of Governmental Accounting and Financial Reporting</u> Standards, is whether:

- the organization is legally separate (can sue or be sued in their own name)
- the District holds the corporate powers of the organization
- the District appoints a voting majority of the organization's board
- the District is able to impose its will on the organization
- the organization has the potential to impose a financial benefit/burden on the District
- there is a fiscal dependency by the organization on the District

Based on the aforementioned criteria, the District has no component units.

B. BASIC FINANCIAL STATEMENTS – GOVERNMENT-WIDE STATEMENTS:

The District's basic financial statements include both government-wide (reporting the District as a whole) and fund financial statements (reporting the District's major funds). Both the government-wide and fund financial statements categorize primary activities as either governmental or business type. The District's general activities are classified as governmental activities.

In the governmental-wide Statement of Net Position, both the governmental activities columns (a) are presented on a consolidated basis by column, (b) and are reported on a full accrual, economic resource basis, which recognizes all long-term assets and receivables as well as long-term debt and obligations. The District's net position are reported in three parts-invested in capital assets, net of related debt; restricted net position; and unrestricted net position. The District first utilizes restricted resources to finance qualifying activities.

The government-wide Statement of Activities reports both the gross and net cost of each of the District's functions. The functions are also supported by general government revenues (property taxes, tuition, certain intergovernmental revenues, etc.). The Statement of Changes in Net Position reduces gross expenses (including depreciation) by related program revenues, operating and capital grants. Program revenues must be directly associated with the function (regular instruction, vocational programs, student & instruction related services, etc.) or a business-type activity. Operating grants include operating-specific and discretionary (either operating or capital) grants while the capital grants column reflects capital-specific grants.

The net costs (by function or business-type activity) are normally covered by general revenue (property taxes, interest income, etc.).

The government-wide focus is more on the sustainability of the District as an entity and the change in the District's net position resulting from the current year's activities.

C. BASIC FINANCIAL STATEMENTS – FUND FINANCIAL STATEMENTS

The financial transactions of the District are reported in individual funds in the fund financial statements. Each fund is accounted for by providing a separate set of self-balancing accounts that comprise its assets, liabilities, reserves, fund equity, revenues and expenditures/expenses. The various funds are reported by generic classification within the financial statements.

The emphasis in fund financial statements is on the major funds in the governmental categories. Nonmajor funds by category are summarized into a single column. GASB sets forth minimum criteria (percentage of the assets, liabilities, revenues or expenditures/expenses of either fund category or the governmental and enterprise combined) for the determination of major funds. The State of New Jersey Department of Education has mandated that all New Jersey School Districts must report all governmental funds as major, regardless of the fund meeting the GASB definition of a major fund.

The following fund types are used by the District:

1. Governmental Funds:

The focus of the governmental funds' measurement (in the fund statements) is upon determination of financial position and changes in financial position (sources, uses, and balances of financial resources) rather than upon net income. The following is a description of the governmental funds of the District.

a. **General fund** is the general operating fund of the District. It is used to account for all financial resources except those required to be accounted for in another fund.

D. BASIS OF ACCOUNTING

Basis of accounting refers to the point at which revenues or expenditures/expenses are recognized in the accounts and reported in the financial statements. It relates to the timing of the measurements made regardless of the measurement focus applied.

1. Accrual:

Government-wide financial statements are presented on the accrual basis of accounting. Revenues are recognized when earned and expenses are recognized when incurred.

2. Modified Accrual:

The governmental fund financial statements are presented on the modified accrual basis of accounting. Under the modified accrual basis of accounting, revenues are recorded when susceptible to accrual; i.e., both measurable and available. "Available" means collectible within the current period or within 60 days after year end. Expenditures are generally recognized under the modified accrual basis of accounting when the related liability is incurred. The exception to this general rule is that principal and interest on general obligation long-term debt, if any, is recognized when due.

E. FINANCIAL STATEMENT AMOUNTS

1. Cash and Cash Equivalents:

Cash and cash equivalents include petty cash, change funds, cash in banks and all highly liquid investments with a maturity of three months or less at the time of purchase and are stated at cost plus accrued interest. U.S. Treasury and agency obligations and certificates of deposit with maturities of one year or less when purchased are stated at cost. All other investments are stated at fair value.

New Jersey school districts are limited as to the types of investments and types of financial institutions they may invest in. New Jersey statute 18A:20-37 provides a list of permissible investments that may be purchased by New Jersey school districts.

Additionally, the District has adopted a cash management plan that requires it to deposit public funds in public depositories protected from loss under the provisions of the Governmental Unit Deposit Protection Act ("GUDPA"). GUDPA was enacted in 1970 to protect Governmental Units from a loss of funds on deposit with a failed banking institution in New Jersey.

NJSA 17:9-41 et. seq. establishes the requirements for the security of deposits of governmental units. The statute requires that no governmental unit shall deposit public funds in a public depository unless such funds are secured in accordance with the Act. Public depositories include Savings and Loan institutions, banks (both state and national banks) and savings banks the

deposits of which are federally insured. All public depositories must pledge collateral, having a market value at least equal to five percent of the average daily balance of collected public funds, to secure the deposits of Governmental Units. If a public depository fails, the collateral it has pledged, plus the collateral of all other public depositories, is available to pay the full amount of their deposits to the Governmental units.

2. Investments:

Investments, including deferred compensation and pension funds, are stated at fair value, (quoted market price or the best available estimate). Interest earned on investments in the Capital Projects Fund is recognized as a reserve to pay future debt service or transferred to the general fund

3. Fund Balances – Governmental Funds

Longport Board of Education elected to implement GASB No. 54, *Fund Balance Reporting and Governmental Fund Type Definitions*, in fiscal year 2011. In the fund financial statements, governmental funds report the following classifications of fund balance:

- Nonspendable includes amounts that cannot be spent because they are either not spendable in form or are legally or contractually required to be maintained intact.
- Restricted includes amounts restricted by external sources (creditors, laws of other governments, ect.) or by constitutional provision or enabling legislation.
- Committed includes amounts that can only be used for specific purposes. Committed fund balance is reported pursuant to resolutions passed by the Board of Education, the District's highest level of decision making authority. Commitments may be modified or rescinded only through resolutions approved by the Board of Education.
- Assigned includes amounts that the District intends to use for a specific purpose, but do not meet the definition of restricted or committed fund balance. Under the District's policy, amounts may be assigned by the Business Administrator.
- Unassigned includes amounts that have not been assigned to other funds or restricted, committed or assigned to a specific purpose within the General Fund. The District reports all amounts that meet the unrestricted General Fund Balance Policy described below as unassigned:

When an expenditure is incurred for purposes for which both restricted and unrestricted fund balance is available, the District considers restricted funds to have been spent first. When an expenditure is incurred for which committed, assigned, or unassigned fund balance are available, the District considers amounts to have been spent first out of committed funds, then assigned funds, and finally unassigned funds, as needed.

4. Revenues:

Substantially all governmental fund revenues are accrued. Property taxes are susceptible to accrual and under New Jersey State Statutes a municipality is required to remit to its school district the entire balance of taxes in the amount voted upon or certified, prior to the end of the school year. The District records the entire approved tax levy as revenue (accrued) at the start of the fiscal year, since the revenue is both measurable and available. Subsidies and grants to proprietary funds, which finance either capital or current operations, are reported as non operating revenue based on GASBS No. 33. In applying GASBS No. 33 to grant revenues, the provider recognizes liabilities and expenses and recipient recognizes receivables and revenue when the applicable eligibility requirements, including requirements are met are reported as advances by the provider and deferred revenue by the recipient.

5. Expenditures:

Expenses are recognized when the related fund liability is incurred.

6. Budgets/Budgetary Control:

Annual appropriated budgets are prepared in the spring of each year for the general funds. The budgets are submitted to the county office for approval and are voted upon at the annual school election on the third Tuesday in April. Budgets are prepared using the modified accrual basis of accounting, except for the special revenue fund as described later. The legal level of budgetary control is established at line item accounts within each fund. Line item accounts are defined as the lowest (most specific) level of detail as established pursuant to the minimum chart of accounts referenced in N.J.A.C. 6:23-2(g). Transfers of appropriations may be made by School Board resolution at any time during the fiscal year. No material transfers were made during the fiscal year.

Formal budgetary integration into the accounting system is employed as a management control device during the year. For governmental funds there are no substantial differences between the budgetary basis of accounting and generally accepted accounting principles with the exception of the legally mandated revenue recognition of the last state aid payment for budgetary purposes only as noted below. Encumbrance accounting is also employed as an extension of formal budgetary integration in the governmental fund types. Unencumbered appropriations lapse at fiscal year end.

7. Encumbrances:

Under encumbrance accounting purchase orders, contracts and other commitments for the expenditure of resources are recorded to reserve a portion of the applicable appropriation. Open encumbrances in governmental funds, other than the special revenue fund, are reported as reservations of fund balances at fiscal year end as they do not constitute expenditures or liabilities but rather commitments related to unperformed contracts for goods and services.

The encumbered appropriation authority carries over into the next fiscal year. An entry will be made at the beginning of the next fiscal year to increase the appropriation reflected in the certified budget by the outstanding encumbrance amount as of the current fiscal year end.

8. Tuition Payable

Tuition charges for the fiscal year 2016/17 were based on rates established by the receiving district. These rates are subject to change when the actual costs have been determined.

9. Use of Estimates

The preparation of financial statements in conformity with generally accepted accounting principles requires management to make estimates and assumptions that affect certain reported amounts and disclosures. Accordingly, actual results could differ from those results.

10. Pension

For purposes of measuring the net pension liability, deferred outflows of resources and deferred inflows of resources related to pensions, and pension expense, information about the fiduciary net position of the Teachers' Pension and Annuity Fund (TPAF) and additions to/deductions from the fiduciary net position have been determined on the same basis as they are reported by the TPAF, For this purpose, benefit payments (including refunds of employee contributions) are recognized when due and payable in accordance with the benefit terms. Investments are reported at fair value.

F. RECENT ACCOUNTING PRONOUNCEMENTS NOT YET EFFECTIVE

In June 2015, the Governmental Accounting Standards Board (GASB) issued Statement No. 74, "Financial Reporting for Postemployment Benefit Plans Other Than Pension Plans". This statement is effective for fiscal periods beginning after June 30, 2016, establishes new accounting and financial reporting requirements for OPEB plans. It is anticipated that this statement will not have any effect on the District's financial reporting.

In June 2015, the Governmental Accounting Standards Board (GASB) issued Statement No. 75, "Accounting and Financial Reporting for Postemployment Benefits Other Than Pensions". This statement is effective for fiscal periods beginning after June 30, 2017. Although not determinable, the impact of this statement on the net position of the entity is anticipated to be significant.

In January 2016, the Governmental Accounting Standards Board (GASB) issued Statement No. 80, "Blending Requirements for Certain Component Units – an amendment of GASB Statement No. 14". This statement is effective for fiscal periods beginning after December 15, 2016, will not have any effect on the District's financial reporting.

In March 2016, the Governmental Accounting Standards Board (GASB) issued Statement No. 81, "Irrevocable Split-Interest Agreements". This statement is effective for fiscal periods beginning after December 15, 2016, will not have any effect on the District's financial reporting.

In March 2016, the Governmental Accounting Standards Board (GASB) issued Statement No. 82, "Pension Issues – an amendment of GASB Statements No. 67, No. 68, and No. 73". This statement is effective for fiscal periods beginning after June 15, 2016, will not have any effect on the District's financial reporting, however will affect the disclosure of pension related items.

In November 2016, the Governmental Accounting Standards Board (GASB) issued Statement No. 83, "Certain Asset Retirement Obligations". This statement is effective for fiscal periods beginning after June 15, 2018, will not have any effect on the District's financial reporting.

In January 2017, the Governmental Accounting Standards Board (GASB) issued Statement No. 84, "Fiduciary Activities". This statement is effective for fiscal periods beginning after December 15, 2018, will not have any effect on the District's financial reporting.

In March 2017, the Governmental Accounting Standards Board (GASB) issued Statement No. 85, "Omnibus 2017". This statement is effective for fiscal periods beginning after June 15, 2017, will have an effect on the District's financial reporting and will affect the disclosure of pension related items.

In May 2017, the Governmental Accounting Standards Board (GASB) issued Statement No. 86, "Certain Debt Extinguishment Issues". This statement is effective for fiscal periods beginning after June 15, 2017, will have an effect on the District's financial reporting and will affect the disclosure of pension related items. Although not determinable, the impact of this statement on the net position of the entity is not anticipated to be significant.

In June 2017, the Governmental Accounting Standards Board (GASB) issued Statement No. 87, "Leases". This statement is effective for fiscal periods beginning after December 15, 2019, will have an effect on the District's financial reporting and disclosure of its lease obligations. Although not determinable, the impact of this statement on the net position of the entity is not anticipated to be significant.

NOTE 2 - INVESTMENTS

As of June 30, 2017, the district had no investments.

Interest Rate Risk. The district does not have a formal investment policy that limits investment maturities as a means of managing its exposure to fair value losses arising from increasing interest rates. However, New Jersey Statutes 18A:20-37 limits the length of time for most investments to 397 days.

Credit Risk. New Jersey Statutes 18A:20-37 limits district investments to those specified in the Statutes. The type of allowable investments are Bonds of the United States of America or of the district or the local units in which the district is located; obligations of federal agencies not exceeding 397 days; government money market mutual funds; the State of New Jersey Cash Management Plan; local government investment pools; or repurchase of fully collateralized securities.

Concentration of Credit Risk. The district places no limit on the amount the district may invest in any one issuer.

NOTE 3 – CASH

Custodial Credit Risk—Deposits. Custodial credit risk is the risk that in the event of a bank failure, the government's deposits may not be returned to it. The district's policy is based on New Jersey Statutes requiring cash be deposited only in New Jersey based banking institutions that participate in the New Jersey Governmental Depository Protection Act (GUDPA) or in qualified investments established in New Jersey Statutes 18A:20-37 that are treated as cash equivalents. As of June 30, 2017, \$0 of the government's bank balance of \$242,335 was exposed to custodial credit risk.

NOTE 4 - PENSION PLANS

Description of Plans

All required employees of the District are covered by either the Public Employees' Retirement System or the Teacher's Pension and Annuity Fund cost-sharing multiple-employer defined benefit pension plans which have been established by state statute and are administered by the New Jersey Division of Pension and Benefits (Division). According to the State of New Jersey Administrative Code, all obligations of both Systems will be assumed by the State of New Jersey should the Systems terminate. The Division issues a publicly available financial report that includes the financial statements and required supplementary information for the Public Employees Retirement System and the Teachers' Pension and Annuity Fund. These reports may be obtained by writing to the Division of Pensions and Benefits, PO Box 295, Trenton, New Jersey, 08625 or the reports can be accessed on the internet at http://www.state.ni.us/treasury/pensions/annrpts_archive.htm.

Teachers' Pension and Annuity Fund

The Teachers' Pension and Annuity Fund was established in January, 1955 under the provisions of N.J.S.A. 18A:66 to provide retirement benefits, death, disability and medical benefits to certain qualified members. The Teachers' Pension and Annuity Fund is considered a cost-sharing multiple-employer plan with a special funding situation, as under current statute, all employer contributions are made by the State of New Jersey on behalf of the District and the system's other related non-contributing employers. Membership is mandatory for substantially all teachers or members of the professional staff certified by the State Board of Examiners, and employees of the Department of Education who have titles that are unclassified, professional and certified.

Public Employees' Retirement System

The Public Employees' Retirement System was established in January, 1955 under the provisions of N.J.S.A. 43:15A to provide retirement, death, disability and medical benefits to certain qualified members. The Public Employees' Retirement System is a cost-sharing multiple-employer plan. Membership is mandatory for substantially all full time employees of the State or any county, municipality, school district or public agency provided the employee is not required to be a member of another State-administered retirement system or other state or local jurisdiction.

Funding Policy

The contribution policy is set by N.J.S.A. 43:15A, Chapter 62, P.L. of 1994, Chapter 115, P.L. of 1997 and N.J.S.A. 18:66, and requires contributions by active members and contributing employers. Plan member and employer contributions may be amended by State of New Jersey legislation. TPAF and PERS provide for employee contributions of 7.20% of employees' annual compensation, as defined. Employers are required to contribute at an actuarially determined rate in both TPAF and PERS. The actuarially determined contribution includes funding for cost-of-living adjustments, noncontributory death benefits, and post-retirement medical premiums. Under current statute the District is a non-contributing employer of the TPAF. The School District's contributions to TPAF for the years ending June 30, 2017, 2016 and 2015 were \$0, \$0 and \$0 respectively, and paid by the State of New Jersey on behalf of the board, equal to the required contributions for each year. The School District's contributions to PERS for the years ending June 30, 2017, 2016 and 2015 were \$0, \$0, and \$0 respectively, equal to the required contributions for each year.

During the fiscal years ended June 30, 2017, 2016 and 2015, the State of New Jersey contributed \$0, \$0, and \$0, respectively, to the TPAF for post-retirement medical benefits on behalf of the Board. Also, in accordance with NJSA 18A:66-66 the State of New Jersey reimbursed the Board \$0, \$0, and \$0 during the same fiscal years for the employer's share of social security contributions for TPAF members as calculated on their base salaries. These amounts, which are not required to be budgeted, have been included in the financial statements, and the combining and individual fund and account group statements and schedules as revenues and expenditures in accordance in GASB 27.

NOTE 5 – POST RETIREMENT BENEFITS

Chapter 384 of Public Laws 1987 and Chapter 6 of Public Laws 1990 required Teachers' Pensions and Annuity Fund (TPAF) and the Public Employees' Retirement System (PERS), respectively, to fund post-retirement medical benefits for those State employees who retire after accumulating 25 years of credited service or on a disability retirement. P.L. 2007, c.103 amended the law to eliminate the funding of post-retirement medical benefits through the TPAF and PERS. It created separate funds outside of the pension plans for the funding and payment of post-retirement medical benefits for retired State employees and retired educational employees. As of June 30, 2016, there were 110,512 retirees eligible for post-retirement medical benefits, and the State contributed \$1.37 billion on their behalf. The cost of these benefits is funded through contributions by the State in accordance with P.L. 1994 c. 62. Funding of post-retirement medical premiums changed from a prefunding basis to a pay-as-you-go basis beginning in fiscal year 1994.

The State is also responsible for the cost attributable to P.L. 1992 c. 126, which provides free health benefits to members of PERS and the Alternate Benefit Program who retired from a board of education or county college with 25 years of service. The State paid \$231.2 million toward Chapter 126 benefits for 20,045 eligible retired members in Fiscal Year 2016.

NOTE 6 – FUND BALANCE APPROPRIATED

General Fund – Of the \$190,568 General Fund balance at June 30, 2017, \$0 is reserved for encumbrances; \$0 is restricted as excess surplus in accordance with N.J.S.A. 18A:7F-7); \$76,349 has been legally restricted and included as anticipated revenue for the year ended June 30, 2018; and \$114,219 is unassigned.

NOTE 7 – CALCULATION OF EXCESS SURPLUS

The designation for Reserved Fund Balance – Excess Surplus is a required calculation pursuant to N.J.S.A. 18A:7F-7, as amended. New Jersey school districts are required to reserve General Fund fund balance at the fiscal year end of June 30 if they did not appropriate a required minimum amount as budgeted fund balance in their subsequent years' budget. The excess fund balance at June 30, 2017 is \$0 of which \$0 has been appropriated and included as anticipated revenue for the year ending June 30, 2018.

NOTE 8 – RISK MANAGEMENT

The District is exposed to various risks of loss related to torts; theft of, damage to, and destruction of assets; errors and omissions; injuries to employees; and natural disasters. During the fiscal year ended June 30, 2017, the District did not incur claims in excess of their coverage and the amount of coverage did not significantly decrease.

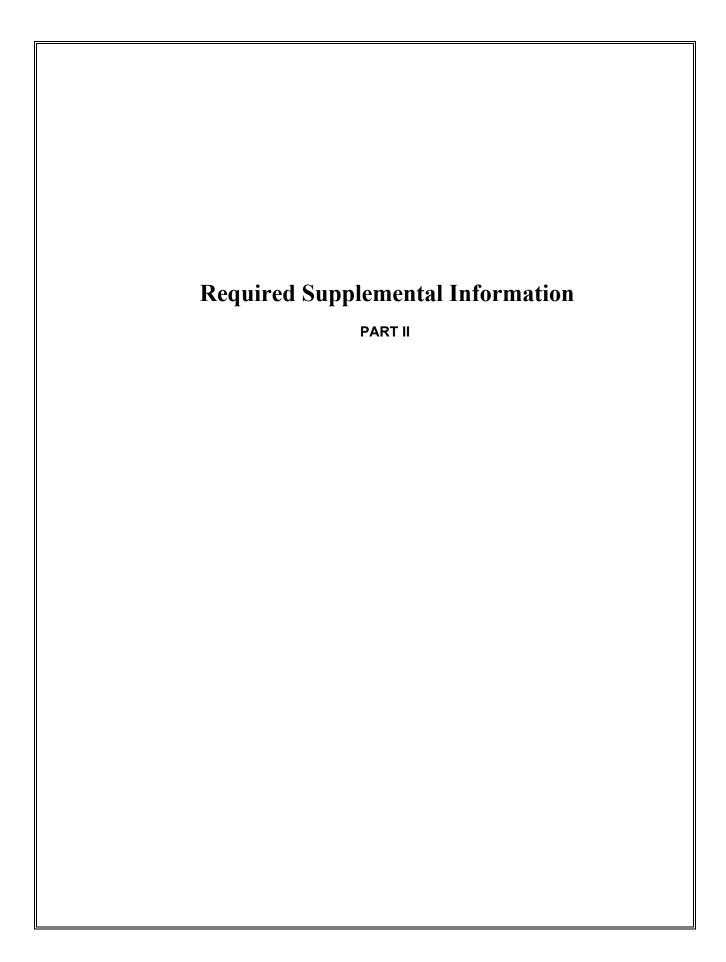
<u>Property and Liability Insurance</u> – The district maintains commercial insurance coverage for property and liability insurance. As a non-operating district, the only assets for coverage purposes are those in the office of the Board Secretary.

NOTE 9 – LITIGATION

From time to time, the District is a defendant in legal proceedings relating to its operations as a school district. In the best judgment of the District's management, the outcome of any legal proceedings will not have any adverse effect on the accompanying financial statements.

NOTE 10 – SUBSEQUENT EVENTS

The District has evaluated events through October 18, 2017, the date which the financial statements were available to be issued and no additional items were noted for disclosure.





Longport School District
Budgetary Comparison Schedule
General Fund
For the Fiscal Year Ended June 30, 2017

	Original Budget	Budget Transfers	Final Budget	Actual	Variance Under/(Over) Final to Actual
REVENUES: Local Sources: Local Tax Levy Interest Miscellaneous	\$ 1,035,064		1,035,064	1,035,064 584 2,029	(16) 2,029
Total - Local Sources	1,035,664		1,035,664	1,037,677	2,013
State Sources: Transportation Aid Special Education Aid Security Aid	20,694 33,846 4,178		20,694 33,846 4,178	20,694 33,846 4,178	1 1 1
Adjustment Ald Other State Aid	32,446 1,510		32,440	32,440 2,206	969
Total - State Sources	92,674		92,674	93,370	969
Total Revenues EXPENDITURES:	1,128,338	' 	1,128,338	1,131,047	2,709
Undistributed Expenditures - Instruction: Undistributed Expenditures - Instruction: Tuition to Other LEAs Within the State - Special Tuition to Private School for the Handicapped	832,234 69,674 57,787	69,674 (69,674)	901,908	859,732	42,176
Total Undistributed Expenditures - Instruction	959,695		959,695	859,732	99,963
Undistributed Expenditures - Support Services - Gen. Admin.: Salaries Legal Services	11,200		11,200 27,000	11,200	23,100
Audit Fees BOE Other Purchased Services Board Workshops & Conferences	7,600		7,600	6,000	1,600
Miscellaneous Purchased Services Board Dues	8,000		8,000	2,826	5,174
Total Undistributed Expenditures - Support Services - Gen. Admin.	55,300	1	55,300	24,933	30,367

Longport School District Budgetary Comparison Schedule General Fund

Undistributed Expenditures - Central Services: Salaries Supplies and Materials	5,000		5,000	5,000	35
Total Undistributed Expenditures - Central Services	5,500	,	5,500	5,465	35
Undistributed Expenditures - Operation and Maintenance of Plant Services: Insurance	8,000	(40)	7,960	5,361	2,599
Total Undistributed Expenditures - Operation and Maintenance of Plant Services	8,000	(40)	7,960	5,361	2,599
Undistributed Expenditures - Student Transportation Services: Contracted Services - (Between Home and School) - Joint Agreements Contracted Services - Aid in Lieu of Payments	88,643 10,000		88,643 10,000	72,731	15,912 5,580
Total Undistributed Expenditures - Student Transportation Serv.	98,643		98,643	77,151	21,492
Unallocated Benefits: Unemployment Benefits Social Security Contributions	1,200	40	1,240	1,166	- 74
Total Unallocated Benefits	1,200	40	1,240	1,166	74
Total Expenditures - Current Expense	1,128,338	•	1,128,338	973,809	154,529
Transfer to Charter Schools			1		•
Total Expenditures	1,128,338		1,128,338	973,809	154,529
Excess (Deficiency) of Revenues Over (Under) Expenditures		1		157,238	157,238
Fund Balances, July 1	33,330		33,330	33,330	1
Fund Balances, June 30	\$ 33,330		33,330	190,568	157,238

Longport School District Budgetary Comparison Schedule General Fund

Recapitulation: Restricted Fund Balance:

lus Restricted] sequent year's expenditures

Designated for Subsequent Year's Expenditures

114,219

76,349

(9,262)

181,306

Reconciliation to Governmental Funds Statements (GAAP)

Last State Aid payment not recognized on GAAP basis

Fund Balance per Governmental Funds (GAAP)

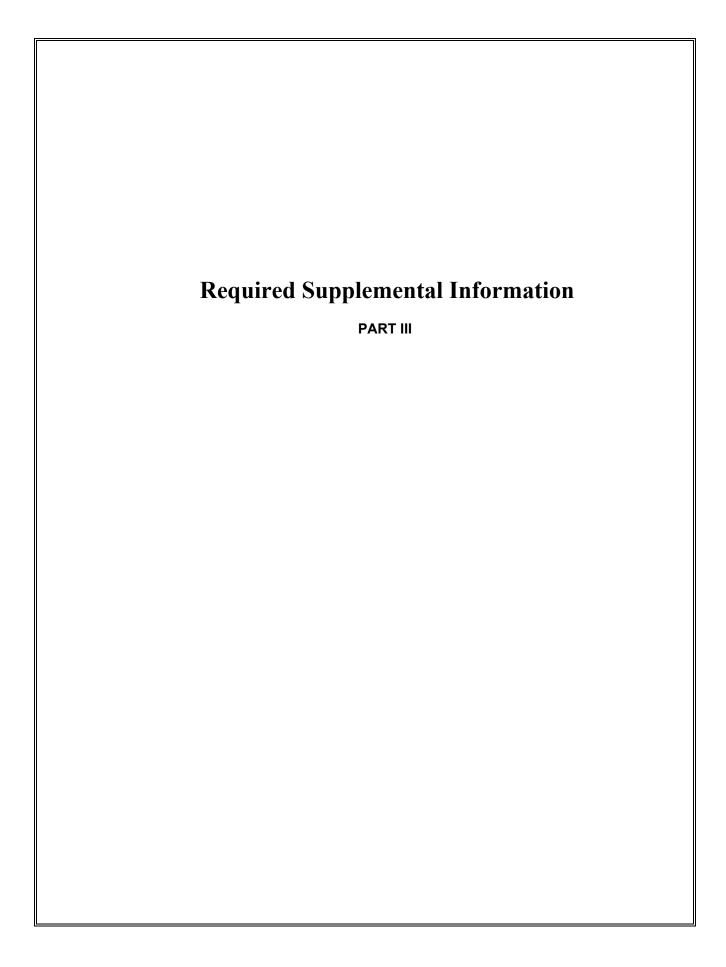
Kestricted Fund Balance:	Restricted Fund Balance - Excess Surpl	Assigned Fund Balance:	Legally Assigned - Designated for subs	Legally Restricted - Excess Surplus - De	Unassigned Fund Balance
--------------------------	--	------------------------	--	--	-------------------------

Exhibit C-3

Longport School District
Required Supplementary Information
Budgetary Comparison Schedule
Notes to Required Supplementary Information
For the Fiscal Year Ended June 30, 2017

Note A - Explanation of Difference between Budgetary Inflows and Outflows and GAAP Revenues and Expenditures

	General Fund
Sources/inflows of resources	
Actual amounts (budgetary basis) "revenue" from the budgetary	
comparison schedule	\$ 1,131,047
Difference - budget to GAAP:	
Receipt of prior year final state aid payment	9,169
Deferral of final state aid payment	 (9,262)
Total revenues reported on the statement of revenues, expenditures and changes in fund balances -	
governmental funds	1,130,954
	 , ,
Uses/outflows of resources	
Actual amounts (budgetary basis) "total outflows" from the	
budgetary comparison schedule	973,809
No differences - budget to GAAP:	
Total expenditures as reported on the statement of revenues,	
expenditures, and changes in fund balances -	
governmental funds	\$ 973,809





LONGPORT SCHOOL DISTRICT Schedule of the District's Proportionate Share of the Net Pension Liability Teachers' Pension and Annuity Fund Last Four Fiscal Years

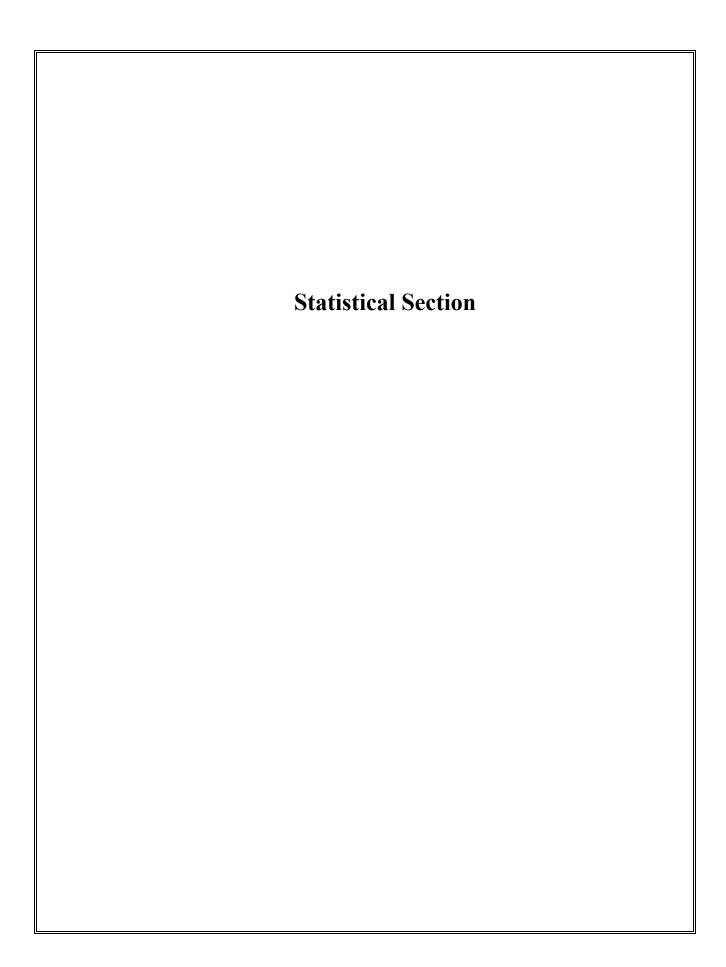
	 2016	 2015	2014	2013
District's proportion of the net pension liability (asset)	0.00%	0.00%	0.00%	0.00%
District's proportionate of the net pension liability (asset)	\$ -	\$ -	\$ -	\$ -
State's proportionate share of the net pension liability (asset) associated with the District	 	 91,320	81,909	78,267
Total	\$ 	\$ 91,320	\$ 81,909	\$ 78,267
District's covered payroll	\$ -	\$ -	\$ -	\$ -
District's proportionate share of the net pension liability (asset) as a percentage of its covered-employee payroll	0.00%	0.00%	0.00%	0.00%
Plan fiduciary net position as a percentage of the total pension liability	22.33%	28.71%	33.64%	33.76%

Source: GASB 68 report on Public Employees' Retirement System; District records

Note: This schedule is required by GASB 68 to be show information for a 10 year period. However, information is only currently available for four years.

Additional years will be presented as they become available.







Longport School District Net Position by Component, Last Ten Fiscal Years Unaudited

	2008	2009	2010	2011	2012	2013	2014	2015	2016	2017
Governmental activities Restricted		9,305	91,770	97,450	65,844	86,545	229,588	83,112	1	76,349
Unrestricted	221,220	254,008	248,044	243,027	249,551	203,289	24,043	12,165	(188,494)	104,957
Total governmental activities net position	221,220	263,313	339,814	340,477	315,395	289,834	253,631	95,277	(188,494)	181,306
District-wide										
Restricted		9,305	91,770	97,450	65,844	86,545	229,588	83,112	•	76,349
Unrestricted	221,220	254,008	248,044	243,027	249,551	203,289	24,043	12,165	(188,494)	104,957
Total district not position	221 220	263 313	330 814	340 477	315 305	280 834	253 631	05 277	(188 494)	181 306

Source: CAFR Scendule A-1

Longport School District Changes in Net Position, Last Ten Fiscal Years Unaudited

Source: CAFR Schedule A-2

Longport School District Fund Balances, Governmental Funds, Last Ten Fiscal Years *Unaudited*

0000
2010 2008
254,008
221,220 263,313 339,814

Source: CAFR Schedule B-1

Longport School District Changes in Fund Balances, Governmental Funds, Last Ten Fiscal Years *Unaudited*

		2008	2009	2010	2011	2012	2013	2014	2015	2016	2017
Revenues Tax levv	€5	965 223	981.343	1 017 851	920 717	877 770	933 957	975.365	994 872	1 014 769	1 035 064
Interest earnings)	11.709	3,208	3,739	3.914	1.426	576	995	594	474	584
Miscellaneous		4,985	8,742	1,965	153	7	202	•	2	3,307	2,029
State sources		113,647	141,101	116,938	83,236	109,781	94,640	96,360	96,023	94,703	93,277
Federal sources Total revenue		1,095,564	1,134,394	1,140,493	1,008,020	4,534 993,513	1,029,375	1,072,420	1,091,491	1,113,253	1,130,954
Expenditures											
Cupport out wood.		915,314	942,556	954,024	876,927	837,658	855,853	926,557	1,084,675	1,039,387	859,732
Student & Instruction related services General administrative services		36,428	45,850	40,119	38,792	52,124	64,149	- 62,338	- 61,056	- 60,156	36,926
Pupil transportation		72,240	74,737	69,849	68,911	87,169	94,604	75,388	80,063	84,826	77,151
Charter Schools			29,158		22,727	41,642	40,330	44,340	24,051	i	1
Total expenditures		1,023,982	1,092,301	1,063,992	1,007,357	1,018,593	1,054,936	1,108,623	1,249,845	1,184,369	973,809
Excess (Deficiency) of revenues over (under) expenditures		71,582	42,093	76,501	663	(25,080)	(25,561)	(36,203)	(158,354)	(71,116)	157,145
Other Financing sources (uses) Cancellation of Prior Year Receivable		,	'	1	ı	'	•	,	ı	,	,
Total other financing sources (uses)		 - 									1
Net change in fund balances	ક	71,582	42,093	76,501	663	(25,080)	(25,561)	(36,203)	(158,354)	(71,116)	157,145

Source: CAFR Schedule B-2

Longport School District General Fund Other Local Revenue by Source Last Ten Fiscal Years Unaudited

Fiscal Year	Interest on		
Ended June 30,	Investments	Misc.	Total
2008	11,709	4,985	16,694
2009	3,208	8,742	11,950
2010	3,739	1,965	5,704
2011	3,914	153	4,067
2012	1,426	202	1,628
2013	576	202	778
2014	695	-	695
2015	594	2	596
2016	474	3,307	3,781
2017	584	2,029	2,613

Source: District Records

Borough of Longport School District
Assessed Value and Actual Value of Taxable Property,
Last Ton Fiscal Years
Unaudited

Estimated Actual (County Equalized Value)	1,862,618,156	2,014,386,772	2,275,936,872	2,165,910,934	1,925,632,148	1,946,976,408	1,937,637,196	1,890,862,662	1,898,216,555	1,888,252,697
Total Direct School Tax Rate b	0.063	0.064	0.058	0.056	0.051	0.055	0.056	0.057	0.058	0.058
Net Valuation Taxable Sct	1,561,605,377	1,527,818,919	1,586,135,419	1,522,923,491	1,744,647,784	1,719,330,221	1,732,975,301	1,747,422,546	1,768,178,246	1,762,837,800
Public Utilities a	172,577	181,719	181,719	126,191	173,384	150,421	100,901	101,746	101,746	•
Less: Tax- Exempt Property	44,466,900	44,446,200	44,446,200	44,446,200	56,289,800	56,887,600	56,887,600	57,437,600	57,437,800	57,437,800
Total Assessed Value	1,605,899,700	1,572,083,400	1,630,399,900	1,567,243,500	1,800,764,200	1,776,067,400	1,789,762,000	1,804,758,400	1,825,514,300	1,820,275,600
Apartment	,	•			•			•		
Industrial	,	•	•		•	•		•	•	
Commercial	3,731,000	3,731,000	3,731,000	3,503,700	3,686,300	3,186,300	3,186,300	2,836,300	2,836,300	2,836,300
Qfarm										
Farm Reg.	,	•			•			•		
Residential	1,539,562,400	1,512,370,500	1,575,938,800	1,520,616,700	1,732,374,900	1,684,835,000	1,696,845,800	1,727,435,500	1,768,335,900	1,731,687,600
Vacant Land	62,606,300	55,981,900	50,730,100	43,123,100	64,703,000	88,046,100	89,729,900	74,486,600	54,342,100	85,751,700
Fiscal Year Ended June 30,	2008	2009	2010	2011	2012	2013	2014	2015	2016	2017

Source: District records Tax list summary & Municipal Tax Assessor

Note: Real property is required to be assessed at some percentage of true value (fair or market value) established by each county board of taxation.

Reassessment occurs when ordered by the County Board of Taxation

a Taxable Value of Machinery, Implements and Equipment of Telephone, Telegraph and Messenger System Companies

b Tax rates are per \$100

Borough of Longport School District Direct and Overlapping Property Tax Rates Rate per \$100 of Assessed Value Last Ten Calendar Years Unaudited

	Borough	of Longport School Dis	trict	Overlappir	g Rates	
	Basic Rate a	General Obligation Debt Service b	Total Direct	Borough of Longport	Atlantic County	Total Direct and Overlapping Tax Rate
Fiscal Year Ended June 30,						
2008	0.063		0.063	0.316	0.343	0.722
2009	0.064		0.064	0.331	0.384	0.779
2010	0.058		0.058	0.349	0.460	0.867
2011	0.056		0.056	0.367	0.500	0.923
2012	0.051		0.051	0.319	0.402	0.772
2013	0.055		0.055	0.329	0.513	0.897
2014	0.056		0.056	0.332	0.510	0.898
2015	0.057		0.057	0.331	0.519	0.907
2016	0.058		0.058	0.331	0.518	0.907
2017	0.058		0.058	0.330	0.576	0.964

Source: District Records and Municipal Tax Collector

Note: NJSA 18A:7F-5d limits the amount that the district can submit for a general fund tax levy. The levy when added to other component of the district's net budget may not exceed the prebudget year net budget by more than the spending growth limitation calculation.

- a The district's basic tax rate is calculated from the A4F form which is submitted with the budget and the Net valuation taxable.
- **b** Rates for debt service are based on each year's requirements.

Borough of Longport School District Principal Property Tax Payers, Current Year and Nine Years Ago *Unaudited*

2008	% of Total	District Net	Assessed Value	ilable										0.000%	
		Rank	[Optional]	Information not available											
	Taxable	Assessed	Value	Infc										1	
	% of Total	District Net	Assessed Value	0.4311%	0.3966%	0.3943%	0.3854%	0.3770%	0.3759%	0.3729%	0.3711%	0.3697%	0.3690%	3.843%	
2017		Rank	[Optional]	~	2	ဇ	4	2	9	7	∞	6	10		
	Taxable	Assessed	Value	7,600,000	6,991,900	6,950,000	6,793,400	6,646,300	6,626,800	6,574,200	6,541,100	6,516,600	6,504,200	67,744,500	
			Taxpayer	Philadelphia Suburban Development Corp.	Taxpayer #1	Taxpayer #2	Taxpayer #3	Taxpayer #4	Taxpayer #5	Rock Realty LLC	Realm LLC	Taxpayer #6	110S 26 Ave LLC	Total	

Source: District CAFR & Municipal Tax Assessor

Borough of Longport School District Property Tax Levies and Collections, Last Ten Fiscal Years Unaudited

Taxes Levied		Collections in	
for the Fiscal Year	Amount	Percentage of Levv	Subsequent Years
965,223	965,223	100%	
981,343	981,343	100%	
1,017,851	1,017,851	100%	
920,717	920,717	100%	
877,770	877,770	100%	
933,957	911,482	98%	22,475
975,365	975,365	100%	
994,872	994,875	100%	
1,014,769	1,014,769	100%	
1,035,064	1,035,064	100%	
	965,223 981,343 1,017,851 920,717 877,770 933,957 975,365 994,872 1,014,769	Taxes Levied for the Fiscal Year Amount 965,223 965,223 981,343 981,343 1,017,851 1,017,851 920,717 877,770 877,770 933,957 911,482 975,365 975,365 994,872 994,875 1,014,769 1,014,769	for the Fiscal Year Amount Percentage of Levy 965,223 965,223 100% 981,343 981,343 100% 1,017,851 1,017,851 100% 920,717 920,717 100% 877,770 877,770 100% 933,957 911,482 98% 975,365 975,365 100% 994,872 994,875 100% 1,014,769 1,014,769 100%

Source: District records including the Certificate and Report of School Taxes (A4F form)

Note:

School taxes are collected by the Municipal Tax Collector. Under New Jersey State Statute, a municipality is required to remit to the school district the entire property tax balance, in is the amount voted upon or certified prior to the end of the school year.

Borough of Longport School District Ratios of Outstanding Debt by Type Last Ten Fiscal Years Unaudited

	Per Capita a
	Percentage of Personal Income a
	Total District
Business-Type Activities	Capital Leases
	Bond Anticipation Notes (BANS)
Activities	Capital Leases
Governmental Activities	Certificates of Participation
	General Obligation Bonds b
,	Fiscal Year Ended June 30,

Not applicable - the district does not have any debt

Borough of Longport School District Ratios of Net General Bonded Debt Outstanding Last Ten Fiscal Years Unaudited

General Bonded Debt Outstanding

Fiscal Year Ended June 30,	General Obligation Bonds	Deductions	Net General Bonded Debt Outstanding	Percentage of Actual Taxable Value a of Property	Per Capita b
2008					
2009					
2010					
2011					
2012					
2013					
2014					
2015					
2016					
2017					

Not applicable - the district does not have any debt

Borough of Longport School District Ratios of Overlapping Governmental Activities Debt As of June 30, 2017 Unaudited

Governmental Unit	Debt Outstanding	Estimated Percentage Applicable a	Estimated Share of Overlapping Debt
Debt repaid with property taxes Borough of Longport	10,563,824	100.000%	10,563,824
Other debt County of Atlantic (as of December 31, 2016)	152,426,901	5.180%	7,896,353
Subtotal, overlapping debt			18,460,177
Borough of Longport School District Direct Debt			
Total direct and overlapping debt			18,460,177

Sources: Borough of Longport Finance Officer, Atlantic County Finance Office

Note:

Overlapping governments are those that coincide, at least in part, with the geographic boundaries of the District. This schedule estimates the portion of the outstanding debt of those overlapping governments that is borne by the residents and businesses of Longport. This process recognizes that, when considering the District's ability to issue and repay long-term debt, the entire debt burden borne by the residents and businesses should be taken into account. However this does not imply that every taxpayer is a resident, and therefore responsible for repaying the debt, of each overlapping payment.

a For debt repaid with property taxes, the percentage of overlapping debt applicable is estimated using taxable assessed property values. Applicable percentages were estimated by determining the portion of another governmental unit's taxable value that is within the district's boundaries and dividing it by each unit's total taxable value.

Legal Debt Margin Calculation for Fiscal Year 2015

Borough of Longport School District Legal Debt Margin Information, Last Ten Fiscal Years Unaudited

1,874,292,596 1,886,244,147 1,876,059,911 [A] 5,636,596,654 1,878,865,551 2017 Equalized valuation basis 2014 1,874,29 2015 1,886,2 2016 1,876,09 [A/3] <u>B</u>CGB 2016 2015 Debt limit (3 % of average Net bonded school debt Legal debt margin 2014 2013 2012 2011 2010 2009 2008 Total net debt applicable to the limit as a percentage of debt limit Total net debt applicable to limit Legal debt margin Debt limit

Not applicable - the district does not have any debt

Source: Abstract of Ratables and District Records CAFR Schedule J-7

a The district is non-operating and does not have an applicable debt allowance

Borough of Longport School District Demographic and Economic Statistics Last Ten Fiscal Years Unaudited

	Personal Income	Per Canita	
	(thousands of	Personal	Unemployment
Population a	dollars) b	Income c	Rate d
1 078	42 156 268	39 106	3.70%
·	, ,	*	4.60%
1,093	43,222,685	39,545	5.50%
895	36,997,510	41,338	5.50%
890	37,315,030	41,927	8.70%
893	37,201,487	41,659	9.10%
886	38,395,696	43,336	3.80%
880	38,135,680	43,336	6.20%
886	38,395,696	43,336	5.10%
872	38,102,040	43,695	5.10%
	1,078 1,086 1,093 895 890 893 886 880 886	Income (thousands of dollars) b	Income (thousands of dollars) b Per Capita Personal Income c

Source:

- a Population information provided by the NJ Dept of Labor and Workforce Development most recent information is as of 7/1/08
- b Personal income provided by the US Dept. of Commerce, Bureau of Economic Analysis.
- c Per Capita information provided by the US Dept. of Commerce, Bureau of Economic Analysis most recent information is as of 7/1/08
- d Unemployment data provided by the NJ Dept of Labor and Workforce Development

Borough of Longport School District Principal Employers, Current Year and Nine Years Ago Unaudited

2017 2008

Employer	Employees	Rank (Optional)	Percentage of Total Employment	Employees	Rank (Optional)	Percentage of Total Employment
Borough of Longport		1				
		2				
		3				
		4				
		5				
		6				
		7				
		8				
		9				
		10				
		10				
	_		_	_		_

Information is not available

Borough of Longport School District Full-time Equivalent District Employees by Function/Program, Last Ten Fiscal Years *Unaudited*

Support Services:
General administrative services
4

2017	_	←
2016	-	-
2015	←	-
2014	~	←
2013	~	-
2012	~	-
2011	~	-
2010	~	-
2009	~	-
2008	4	4

Source: District Personnel Records

Total

Borough of Longport School District Operating Statistics Last Ten Fiscal Years Unaudited

Pupil/Teacher Ratio

Average Daily % Change in Student Attendance Average Daily Attendance (ADA) c Enrollment Percentage										
Average Daily Enrollment (ADE) c										
Middle School										
Elementary										
Teaching Staff b										
Percentage Change	4.04%	-6.26%	12.79%	-3.63%	2.95%	3.57%	15.60%	37.49%	-25.28%	1.80%
Cost Per Pupil	17,655	16,550	18,667	17,989	18,520	19,181	22,172	30,484	22,776	23,186
Operating Expenditures a	1,023,982	1,092,301	1,063,992	1,007,357	1,018,593	1,054,936	1,108,623	1,249,845	1,184,369	973,809
Enrollment	28	99	25	26	22	22	20	41	52	42
•			2010							

Sources: District records, ASSA and Schedules J-12, J-14

Note: Enrollment based on annual October district count.

The district is non-operating, and does not have ADE or ADA.

Operating expenditures equal total expenditures less debt service and capital outlay; Schedule J-1 Not required Sending District Not required Sending District င္ပေအ

Borough of Longport School District School Building Information Last Ten Fiscal Years *Unaudited*

2017	
2016	
2015	
2014	
2013	
2012	
2011	
2010	
2009	
2008	

Not Applicable - non-operating district

Source: District records, ASSA Note: Enrollment is based on the annual October district count.

Borough of Longport School District General Fund Schedule of Required Maintenance for School Facilities Last Nine Years Unaudited

UNDISTRIBUTED EXPENDITURES - REQUIRED MAINTENANCE FOR SCHOOL FACILITIES 11-000-261-XXX

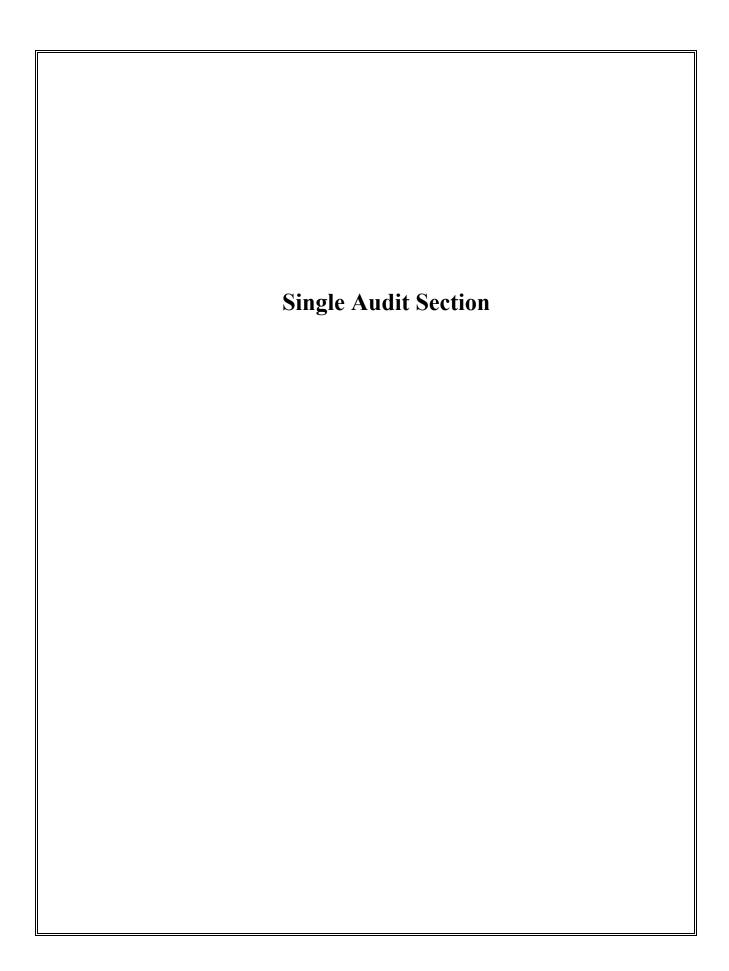
I		. 1	1	, II
2009				
2010				1
2011		•		1
2012				•
2013				1
2014		1		'
2015		1		
2016		•		1
2017		1		•
Project # (s) 2017	N/A			
School Facilities		Total School Facilities	Other Facilities	Grand Total

Not Applicable - non-operating district

Borough of Longport School District Insurance Schedule June 30, 2017 Unaudited

	Coverage	Deductible
Commercial Package Policy		
Contents	\$21,000	
General Liability	1,000,000/2,000,000	
Fire Damage Liabilty	100,000	
Medical Payments	5,000	
Automobile Liability		
Hired/Non-owned Vehicles	1,000,000	
Umbrella Liability	1,000,000	5,000
Worker's Compensation	Statutory	
Surety Bonds Board Administrator	140,000	

Source: District Records







CERTIFIED PUBLIC ACCOUNTANTS

I535 HAVEN AVENUE • OCEAN CITY, NJ • 08226 PHONE 609.399.6333 • FAX 609.399.3710 www.ford-scott.com

Independent Auditor's Report

The Honorable President and Members of the Board of Education Longport School District County of Atlantic Longport, New Jersey

We have audited, in accordance with the auditing standards generally accepted in the United States of America and the standards applicable to financial audits contained in *Government Auditing Standards* issued by the Comptroller General of the United States, the financial statements of the governmental activities, and each major fund of the Longport School District, as of and for the year ended June 30, 2017, and the related notes to the financial statements, which collectively comprise the Board's basic financial statements, and have issued our report thereon dated October 18, 2017.

Internal Control over Financial Reporting

In planning and performing our audit of the financial statements, we considered the Board of Education of the Longport School District's control over financial reporting (internal control) to determine the audit procedures that are appropriate in the circumstances for the purpose of expressing our opinions on the financial statements but not for the purpose of expressing an opinion on the effectiveness of the Board of Education of the Longport School District's internal control. Accordingly, we do not express an opinion on the effectiveness of the Board of Education of the Longport School District's internal control.

A deficiency in internal control exists when the design or operation of a control does not allow management or employees, in the normal course of performing their assigned functions, to prevent, or detect and correct, misstatements on a timely basis. A material weakness is a deficiency, or a combination of deficiencies, in internal control, such that there is a reasonable possibility that a material misstatement of the entity's financial statements will not be prevented, or detected and corrected on a timely basis. A significant deficiency is a deficiency, or a combination of deficiencies, in internal control that is less severe than a material weakness, yet important enough to merit attention by those charged with governance.

Our consideration of internal control was for the limited purpose described in the first paragraph of this section and was not designed to identify all deficiencies in internal control that might be material weaknesses or significant deficiencies. Given these limitations, during our audit we did not identify any deficiencies in internal control that we consider to be material weaknesses. However, material weaknesses may exist that have not been identified.

Compliance and Other Matters

As part of obtaining reasonable assurance about whether the Longport School District's financial statements are free from material misstatement, we performed tests of its compliance with certain provisions of laws, regulations, contracts, and grant agreements, noncompliance with which could have a direct and material effect on the determination of financial statement amounts. However, providing an opinion on compliance with those provisions was not an objective of our audit, and accordingly, we do not express such an opinion. The results of our tests disclosed no instances of noncompliance or other matters that are required to be reported under *Government Auditing Standards*.

Purpose of this Report

The purpose of this report is solely to describe the scope of our testing of internal control and compliance and the results of that testing, and not to provide an opinion on the effectiveness of the entity's internal control or on compliance. This report is an integral part of an audit performed in accordance with *Government Auditing Standards* in considering the entity's internal control and compliance. Accordingly, this communication is not suitable for any other purpose.

Ford Scott & Associates, LLC Ford Scott & Associates, LLC Certified Public Accountants

Nancy Sbrolla

Nancy Sbrolla Certified Public Accountant Licensed Public School Accountant No. 2426

October 18, 2017

The accompanying Notes to the Schedules of State Awards and Financial Assistance are an integral part of this statement

LONGPORT SCHOOL DISTRICT Schedule of Expenditures of State Financial Assistance for the Fiscal Year ended June 30, 2017

					Balance at June 30, 2016 Deferred	e 30, 2016				Adjustments / Repayment				MEMO	QV
		Program or			Revenue		Carryover			of Prior	Bal	Balance at June 30, 2017	7		Cumulative
	Grant or State	Award	Grant Period	Period	(Accounts	Due to	(Walkover)	Cash	Budgetary	Years'	(Accounts	Deferred	Due to	Budgetary	Total
State Grantor/Program Title	Project Number	Amount	From	То	Receivable)	Grantor	Amount	Received	Expenditures	Balances	Receivable)	Revenue/	Grantor	Receivable	Expenditures
State Department of Education															
General Fund:															
Categorical Special Education Aid	17-495-034-5120-089 \$	33,846	7/1/2016	6/30/2017 \$				33,846	33,846				,	3,383	33,846
Categorical Security Aid	17-495-034-5120-084	4,178	7/1/2016	6/30/2017				4,178	4,178		•	•	٠	418	4,178
PARCC Readiness	17-495-034-5120-098	200	7/1/2016	6/30/2017				200	200					20	200
Per Pupil Growth Aid	17-495-034-5120-097	200	7/1/2016	6/30/2017				200	200					20	200
Adjustment Aid	17-495-034-5120-085	32,446	7/1/2016	6/30/2017				32,446	32,446					3,243	32,446
Prof Learning Comm Aid	17-495-034-5120-101	510	7/1/2016	6/30/2017				510	510					20	510
Transportation Aid	17-495-034-5120-014	20,694	7/1/2016	6/30/2017				20,694	20,694					2,068	20,694
Non Public Transportation Aid	17-495-034-5120-014	969	7/1/2016	6/30/2017					969		(969)				969
Non Public Transportation Aid	16-495-034-5120-014	2,986	7/1/2015	6/30/2016	(2,986)			2,986				•	•	•	2,986
Total General Fund					(2,986)			95,660	93,370		(969)			9,262	96,356
Total State Financial Assistance				€3	(2.986)			95.660	93.370		(969)			9.262	96.356

Longport School District Notes to the Schedules of Expenditures of State Financial Assistance June 30, 2017

NOTE 1. GENERAL

The accompanying schedules of expenditures of state financial assistance include state award activity of the Longport School District. The Board of Education is defined in Note 1 to the Board's general-purpose financial statements. All state awards received directly from federal and state agencies, as well as state financial assistance passed through other government agencies is included on the schedule of expenditures of federal awards and state financial assistance.

NOTE 2. BASIS OF ACCOUNTING

The accompanying schedules of expenditures of state financial assistance are presented on the budgetary basis of accounting. These bases of accounting are described in Note 1 to the Board's general-purpose financial statements. The District has elected not to use the 10% de minimus indirect cost rate.

NOTE 3. RELATIONSHIP TO GENERAL-PURPOSE FINANCIAL STATEMENTS

The general-purpose financial statements present the general fund on a GAAP basis. Budgetary comparison statements or schedules (RSI) are presented for the general fund to demonstrate finance-related legal compliance in which certain revenue is permitted by law or grant agreement to be recognized in the audit year, whereas for GAAP reporting, revenue is not recognized until the subsequent year or when expenditures have been made.

The general fund is presented in the accompanying schedules on the modified accrual basis with the exception of the revenue recognition of the last state aid payment in the current budget year, which is mandated pursuant to P.L. 2003, c.97 (A3521). For GAAP purposes that payment is not recognized until the subsequent budget year due to the state deferral and recording of the last state aid payment in the subsequent year.

The net adjustment to reconcile from the budgetary basis to the GAAP basis is \$93 for the general fund. See Note 1 for a reconciliation of the budgetary basis to the modified accrual basis of accounting for the general fund. Awards and financial assistance revenues are reported in the Board's general-purpose financial statements on a GAAP basis as follows:

Longport School District Notes to the Schedules of Expenditures of State Financial Assistance June 30, 2017

	 General
State Assistance:	
Actual amounts (budgetary) "revenues" from the Schedule of Expenditures of State Financial Assistance	\$ 93,370
Difference-budget to "GAAP"	
State aid payment recognized for GAAP statements in the current year, previously recognized for budgetary purposes	9,169
The last state aid payment is recognized as revenue for budgetary purposes, and differs from GAAP wihic does not recognized this revenue wuntil the subsequent year when the State recognozes the related expense (GASB 33)	(9,262)
Total State revenue as reported on the statement of revenues, expenditures and changes in fund balances	\$ 93,277

NOTE 4. RELATIONSHIP TO STATE FINANCIAL REPORTS

Amount reported in the accompanying schedules agree with the amounts reported in the related state financial reports.

LONGPORT SCHOOL DISTRICT SCHEDULE OF FINDINGS AND RESPONSES FOR THE FISCAL YEAR ENDED JUNE 30, 2017

SCHEDULE OF FINANCIAL STATEMENT FINDINGS

NONE

STATUS OF PRIOR YEAR FINDINGS

NONE