#### **HUDSON ARTS AND SCIENCE CHARTER SCHOOL**

## COMPREHENSIVE ANNUAL FINANCIAL REPORT

FISCAL YEAR ENDED JUNE 30, 2017

# HUDSON ARTS AND SCIENCE CHARTER SCHOOL

Hudson Arts and Science Charter School Board of Trustees Elmwood Park, New Jersey

Comprehensive Annual Financial Report For The Fiscal Year Ended June 30, 2017

### COMPREHENSIVE ANNUAL

#### FINANCIAL REPORT

**OF THE** 

HUDSON ARTS AND SCIENCE CHARTER SCHOOL

ELMWOOD PARK, NEW JERSEY

FOR THE FISCAL YEAR ENDED JUNE 30, 2017

### Prepared by

Hudson Arts and Science Charter School Finance Department

And

Barre & Company LLC, CPAs

#### STATE BOARD OF EDUCATION

ARCELIO APONTEPresident	. Middlesex
ANDREW J. MULVIHILLVice President	.Sussex
RONALD K. BUTCHER	.Gloucester
JACK FORNARO	.Warren
EDITHE FULTON	.Ocean
ERNEST P. LEPORE	.Hudson

Kimberley Harrington, Commissioner Secretary, State Board of Education

### HUDSON ARTS AND SCIENCE CHARTER SCHOOL TABLE OF CONTENTS


	Paç	ge No
INTRO	DUCTORY SECTION	1
Orga Rost	er of Transmittal nizational Charter of Officials sultants and Advisors	. 11 . 12
FINAN	CIAL SECTION	. 14
Inde	pendent Auditor's Report	. 15
REQUI	RED SUPPLEMENTARY INFORMATION – PART I	. 18
MANA	GEMENT'S DISCUSSION AND ANALYSIS	. 19
SECTIO	ON A - BASIC FINANCIAL STATEMENTS	. 26
A-1 A-2	Statement of Net Position	
SECTIO	ON B – FUND FINANCIAL STATEMENTS	. 29
GOVE	RNMENTAL FUNDS	. 30
B-1 B-2 B-3	Balance SheetStatement of Revenues, Expenditures, and Changes in Fund Balances  Reconciliation of the Statement of Revenues, Expenditures, and Changes	
	in Fund Balances of Governmental Funds to the Statement of Activities	. 33
PROPE	RIETARY FUNDS	. 34
B-4	Statement of Fund Net Position	. 35
B-5	Statement of Revenues, Expenses, Changes in Net Position	
B-6	Statement of Cash Flows	
	ARY FUNDS	
B-7	Statement of Fiduciary Net Position	. 39
NOTES	TO THE FINANCIAL STATEMENTS	. 40
REQUI	RED SUPPLEMENTARY INFORMATION – PART II	. 74
SECTIO	ON C – BUDGETARY COMPARISON SCHEDULE	. 75
C-1 C-2	General Fund – Budgetary Comparison Schedule  Special Revenue Fund – Budgetary Comparison Schedule	

### HUDSON ARTS AND SCIENCE CHARTER SCHOOL TABLE OF CONTENTS

FINANCIAL SECTION (CONTINUED)  NOTES TO THE REQUIRED SUPPLEMENTAL INFORMATION
C-3 Budget-to-GAAP Reconciliation
REQUIRED SUPPLEMENTARY INFORMATION - PART III
SCHEDULE L - SCHEDULES RELATED TO ACCOUNTING AND REPORTING FOR PENSIONS (GASB 68)
PENSIONS (GASB 68)
Liability - PERS
L-2 Schedules of Charter School Contributions - PERS
OTHER SUPPLEMENTAL INFORMATION
SECTION E – SPECIAL REVENUE FUND
E-1 Combining Schedule of Revenues and Expenditures 86  SECTION G – PROPRIETARY FUNDS 87  SECTION H – FIDUCIARY FUNDS 88  H-1 Combining Statement of Fiduciary Net Position 89  H-3 Student Activity Agency Fund Schedule of Receipts and Disbursements 90  H-4 Payroll Agency Fund Schedule of Receipts and Disbursements 91  SECTION I – LONG-TERM DEBT SCHEDULE 92
SECTION G – PROPRIETARY FUNDS
SECTION H – FIDUCIARY FUNDS
H-1 Combining Statement of Fiduciary Net Position
H-3 Student Activity Agency Fund Schedule of Receipts and Disbursements
i-1 Schedule of Serial Bonds 93
The Confedence of Confedence o
STATISTICAL SECTION (UNAUDITED)94
INTRODUCTION TO THE STATISTICAL SECTION95
FINANCIAL TRENDS
J-1 Net Assets/Position by Component
J-4 Changes in Fund Balances – Governmental Funds

### HUDSON ARTS AND SCIENCE CHARTER SCHOOL TABLE OF CONTENTS

	Page No.
STATIS	TICAL SECTION (UNAUDITED) (CONTINUED)
OPERA	TING INFORMATION 102
J-16	Full-time Equivalent Charter School Employees by Function/Program 103
J-17	Operating Statistics
J-18	School Building Information
J-20	Insurance Schedule
J-21	Charter School Performance Framework, Financial Performance, Fiscal
	Ratios
SINGLE	AUDIT SECTION 111
K-1	Report on Internal Control over Financial Reporting and on Compliance and
	Other Matters Based on an Audit of Financial Statements Performed in
	Accordance With Government Auditing Standards
K-2	Report on Compliance for Each Major Federal and State Program and
	Report on Internal Control over Compliance in Accordance with Uniform
	Guidance and New Jersey Circular 15-08-OMB
K-3	Schedule of Expenditures of Federal Awards – Schedule A
K-4	Schedule of Awards of State Financial Assistance – Schedule B
K-5	Notes to the Schedules of Expenditures of Awards and Financial
	Assistance
K-6	Schedule of Findings and Questioned Costs
K-7	Summary Schedule of Prior Year Audit Findings and Questioned Costs as
	Prepared by Management
K-8	Summary Schedule of Prior Year Audit Findings



### HUDSON ARTS AND SCIENCE CHARTER SCHOOL 465 MOLA BOULEVARD ELMWOOD PARK, NEW JERSEY 07407

November 28, 2017

Honorable President and Members of the Board of Trustees Hudson Arts and Science Charter School County of Hudson Elmwood Park, New Jersey

#### **Dear Board Members:**

The comprehensive annual financial report of the Hudson Arts and Science Charter School (the "Charter School") for the fiscal year ended June 30, 2017, is hereby submitted. Responsibility for both the accuracy of the data and completeness and fairness of the presentation, including all disclosures, rests with the management of the Board of Trustees (the "Board"). To the best of our knowledge and belief, the data presented in this report is accurate in all material respects and is reported in a manner designed to present fairly the basic financial statements and results of operations of the various funds of the Charter School. All disclosures necessary to enable the reader to gain an understanding of the Charter School's financial activities have been included.

The Comprehensive Annual Financial Report is presented in four sections as follows:

- The Introductory Section contains a table of contents, Letter of Transmittal, List of Principal Officials, and an Organizational Chart of the Charter School;
- ➤ The Financial Section begins with the Independent Auditors' Report and includes the Management's Discussion and Analysis, the Basic Financial Statements and Notes providing an overview of the Charter School's financial position and operating results, and other schedules providing detailed budgetary information;
- The Statistical Section includes selected economic and demographic information, financial trends, and the fiscal capacity of the Charter School, generally presented on a multi-year basis;

➤ The Single Audit Section — The Charter School is required to undergo an annual single audit in conformity with the provisions of the *Uniform Administrative Requirements, Cost Principles, and Audit Requirements for Federal Awards* (U.S. Uniform Guidance) and New Jersey OMB Circular 15-08, *Single Audit Policy for Recipients of Federal Grants, State Grants and State Aid.* Information related to this single audit, including the independent auditor's report on the internal control and compliance with applicable laws, regulations, contracts and grants, along with findings and questioned costs, are included in the single audit section of this report.

#### **Charter School Organization**

An appointed five member Board of Trustees (the "Board") serves as the policy maker for the Charter School. The Board adopts an annual budget and directly approves all expenditures which serve as the basis for control over and authorization for all expenditures of Charter School tax money.

The Lead-Person is the chief executive officer of the Charter School, responsible to the Board for total educational and support operations. The School Business Administrator is the chief financial officer of the Charter School, responsible to the Board for maintaining all financial records, issuing warrants in payment of liabilities incurred by the Charter School, acting as custodian of all Charter School funds, and investing idle funds as permitted by New Jersey law.

1. <u>REPORTING ENTITY AND ITS SERVICES</u>: Hudson Arts and Science Charter School is an independent reporting entity within the criteria adopted by the Government Auditing Standards Board (GASB) as established by Statement No. 14. All funds and account groups of the school are included in this report. Hudson Arts and Science Charter School Board of Trustees constitutes the Charter School's reporting entity.

Hudson Arts and Science Charter School provides a full range of educational services appropriate to Grades K-6. These services include regular, as well as special education and basic skills instruction. The Charter School completed the 2016-2017 school year with an enrollment of 346 students. The following details the student enrollment of the Charter School.

#### **Average Daily Enrollment**

Fiscal	Student	Percent
<u>Year</u>	Enrollment	<u>Change</u>
2016-2017	346	0.00%

- 2. <u>ECONOMIC CONDITION AND OUTLOOK:</u> Hudson Arts and Science Charter School continues to experience a period of development and expansion that is expected to continue through the Twenty-First Century. The increasing number of businesses within the community results in an increase in the employment level which results in an increased tax base, both residential and industrial. This expansion is expected to continue which suggests Hudson Arts and Science Charter School will continue to prosper.
- **MAJOR INITIATIVES:** The Hudson Arts and Science Charter School Mission is to provide the ideal environment for the intellectual and social development for its students by utilizing a combined effort of students, educators, families, and the community as a whole.

#### **Mission and Educational Program in Practice**

Paterson Arts and Science Charter School aims to provide the ideal environment for the intellectual and social development of its students, utilizing the combined effort of students, educators, families, and the community as a whole, by providing boundless academic and co-curricular opportunities for individual skills and talents to develop. From the inception of the school, students have been provided a multitude of opportunities extended to them that have guided them on a path to success. Our mission and vision considers the educational goals that the New Jersey Department of Education has established for *all* students. This is evidenced in the four areas identified below, which are in direct correlation to the "Building Blocks of Education" outlined by Governor Christie.

- 1. Academic Achievement concentration is placed on providing a multidimensional curriculum, research-based "best practices" instructional strategies, and student/program assessments. Literacy objectives within the NJSLS must be met to better prepare students for PARCC assessments, college acceptance, and workforce readiness. Summary writing, analysis of rich and varied literature and non-fiction text, critical research skills, and opinions supported by text-based evidence are the cornerstone elements of the NJSLS. In mathematics, lessons are aligned to the NJSLS and the content prioritized and supported with online programs for student instruction and assignments. Teachers and students have access to rich, NJSLS-aligned, engaging content, and embedded assessments with instant data.
- 2. **Digital Learning Environment** concentration is placed on classroom organization, integration of technology, teacher development, and effective instructional programs. This allows the district to provide the most relevant, research-based educational experience to our students. The design of the program currently embraces technological literacy and integration, and in the absence of these resources, curricula cannot be delivered as designed. The rigors of the Common Core State Standards and the next-generation digital assessments require us to adjust both the method and mode of instruction to prepare our students for college and careers. We fully expect student assessment data to evidence student growth as a result, in part, of digital instruction.

- 3. **Co-curricular Programs** concentration is placed on academic and non-academic programs that are designed to meet the needs of the **whole child** (academically, socially and emotionally). Paterson Arts and Science Charter School has a vibrant arts education model, which includes multiple performances including full-length theatrical productions, concerts, cultural dances and festivals. The school is often the host location for a variety of educational presentations, educational guest speakers, science fairs and Olympiads, and math competitions. Additionally, the district hosts a summer learning institute, whereby all instructional staff come together in the form of a professional learning community in order to explore best practices in education.
- 4. **Community Involvement** concentration is placed on parent programs, community outreach, and fostering school, family and community collaboration/involvement. The students of Paterson ASCS are afforded the benefits of partnerships currently established with local universities, businesses, and community leaders. Paterson ASCS recognizes a school as an anchor in a community and believes the school is the anchor that the community needs. All children deserve the opportunity to be educated in a rich, nurturing environment that promotes inquiry-based learning and innovation in an equitable, culturally-sensitive environment.

#### **CURRICULUM ALIGNMENT TO STANDARDS**

In order to ensure that Hudson Arts and Science Charter School's curricula is aligned to state standards Hudson Arts and Science Charter School developed a high quality curriculum that is based on state standards. The curricula framework is well thought out and embodies the state standards and goals for which teachers and students are held accountable.

The standards-based curriculum governs the way that instructional programs are run and the way that teachers teach. The curricula framework considers the need for proper implementation of the state standards and therefore provides adequate time for implementation, monitoring, and evaluation of the standards.

At Hudson Arts and Science Charter School, the curricula is considered a living document which allows for ongoing critiquing and opportunities for reflection and revision so that the curriculum is updated and improved on a regular basis.

Specifically, NJ Student Learning Standards for English Language Arts (ELA) and Literacy in History/Social Studies in grades kingergarten-6<sup>th</sup> grade were adopted in May 2016. Most recently, kindergarten through 6<sup>th</sup> grade ELA and Literacy in History/Social Studies was revised during the summer of 2016.

NJ Student Learning Standards for Mathematics was adopted in August 2012 and most recently revised during the summer of 2016.

Science curricula for grades kindergarten to 12 were revised most recently during the summer of 2016.

#### SCHOOL ENGAGEMENT OF FAMILIES / GUARDIANS

Hudson ASCS believes that family involvement is an integral component of our school culture. Our objective is to continue fostering close and positive relationships and constant communication between school, family and community. Our Parent-Teacher Organization (PTO) is a committee that maintains a strong presence at the school, and they are a vital component of enriching the experience of students. They make the purchase of sports equipment, musical instruments, yearbooks and classroom materials a reality for our Charter School. Additionally, the PTO organizes fundraisers to defray the cost of field trips for the students.

In the 2016-2017 Academic Year, Hudson ASCS campuses reached out to both families and the community-at-large with myriad programs and activities to enhance the experience of the students and school community as a whole. Parents are not only invited to attend, but asked to contribute to the planning and implementation programs and offerings. We look to continue to grow in terms of these opportunities, with expanded programs, meetings, and events to foster not only individual and whole student growth, but a continued support of our parent organization. With the 2016-2017 year seeing expansion to a third school, and the long-awaited debut of a high school grade (9<sup>th</sup>), these programs and activities are needed more than ever to ensure alignment with the Charter School's mission and vision.

Hudson ASCS cultivates and maintains steady school/family interaction through an array of activities. A selection of programs and events is provided below:

- ORIENTATION FOR STUDENTS AND PARENTS
- BACK-TO-SCHOOL NIGHT
- HISPANIC HERITAGE CELEBRATION
- WEEKLY PARENT/TEACHER/ADMINISTRATOR BREAKFAST
- GRANDPARENT'S NIGHT
- ANNUAL PTO PARENT PICNIC
- HALLOWEEN COSTUME PARADE/CONTEST
- PARENT TEACHER CONFERENCES STUDENT
- TEACHER SPORTING EVENTS
- OPERATION GOODY BAG A 9/11 REFLECTION AND ACTION EVENT
- VETERAN'S DAY REMEMBRANCE
- QUARTERLY AWARDS CERMONIES
- HOLIDAY DINNER/COMMUNITY FOOD DRIVE
- HOLIDAY CAROLING
- BLACK HISTORY MONTH CELEBRATIONS
- PARCC SOCIAL AND PI DAY
- SPRING AND WINTER CONCERTS THEATRE PROGRAM/ART FAIR
- ANNUAL MUFFINS WITH MOMS/DONUTS WITH DADS
- QUALITY IN EDUCATION SUMMIT
- SCHOOL CHOICE WEEK
- READ ACROSS AMERICA CELEBRATION
- DISTRICT SCIENCE FAIR/SCIENCE FAIR FUN NIGHT
- GARDEN STATE INTERNATIONAL HERITAGE FESTIVAL
- FEAST OF GIVING
- MATH CONTEST
- SCIENCE OLYMPIAD
- MAKE THINGS HAPPEN FESTIVAL

#### PARTNERSHIP PROGRAMS

iLearn Schools have partnered with the organizations and institutions of higher learning listed below in order to improve teaching and learning across school campuses.

#### **Rutgers University**

iLearn Schools have partnered with Rutgers, The State University of New Jersey for the School System Improvement (SSI) Project. Funded through the U.S. Department of Education Teacher Incentive Fund (TIF) Grant Program, teachers and administrators participate in the school-wide development and implementation of the educator and principal evaluation systems, professional development, and coaching via master mentor teachers. The program is anticipated to span 3-5 years.

#### **Grand Canyon University**

Students of Grand Canyon University may participate in Student Teaching Internships, practicum, and observations at Bergen, Passaic, and Paterson Arts and Science Charter schools. A stipend per sixteen (16) week session of full-time student teaching for Special Education/General Education Credential candidates is paid by Grand Canyon University to cooperating teachers. Additionally, site supervisors located on the school campus are compensated for their participation in the program.

#### **Fairleigh Dickinson University**

FDU's Middle College program gives college-bound juniors and seniors the opportunity to experience university-style learning before they graduate high school. Qualifying students are high school juniors and seniors in advanced and honors sections in subjects such as literature, science, art, mathematics and other courses. Founded in 1984, the Middle College program is now affiliated with more than 100 high schools throughout New Jersey, including iLearn Schools. The university's Faculty Advisory Committee reviews submitted curricula and high school staff members for inclusion in the program.

#### **New Jersey's Science and Technology University**

iLearn Schools and NJIT share the common goals of raising student interest, participation, and performance in science, mathematics, and technology so that all students can meet challenging national and state standards. The goals of the partnership are to work collaboratively to create and implement a coherent approach for improving teaching and learning in science, mathematics, and technology, to build capacity to sustain and continuously improve science, mathematics, and technology teaching and learning at scale, and to provide professional development for teachers of science, mathematics, and technology.

#### **Jefferson Awards Foundation**

Launched in 2006 by the Jefferson Awards Foundation and Deloitte, Students in Action develops high school students into community leaders. Currently active in 300 high schools in communities across the U.S., the no-cost high school leadership training and

#### **Jefferson Awards Foundation (Continued)**

public service program encourages students to positively impact their schools, communities and world. At Bergen ASCS High, Students in Action trains students to choose their own service passion, create a service project, and engage the entire school community and the broader community to generate maximum impact.

#### **College of Saint Elizabeth**

The partnership between iLearn Schools and the College of Saint Elizabeth was established for the purpose of providing eligible iLearn Schools employees the opportunity to pursue undergraduate and graduate degrees, certificates, and professional continuing education courses through the College on campus, at agreed upon off-sites, and/or through blended on-line and fully online learning formats at a reduced tuition rate. Additionally, college faculty members spends 1-2 days per week supervising student teachers and working with other novice teachers in areas identified by iLearn Schools, and collaborating with school administration on projects deemed appropriate.

COMMUNITY INVOLVEMENT	Т:
	The panel discussions serve as a platform to raise awareness of, and highlight, the positive role of charter schools in New Jersey and the need for further support and development. These forums will continue to address macro issues confronting public education in the 21st Century.
Quality In Education Summit Panel Discussion	Panelists were: 1)Heather Tedesco, New Jersey Regional Director for Jefferson Awards Students in Action 2)Assemblyman Benjie Wimberly, Legislative District #35–3) Allison Scott-Williams, NJPAC Arts Director. Approximately 200 parents and community members attended this event which took place at our Paterson Arts and Science Charter School.
	This year's topic was ATHLETICS, ARTS, AND MUSIC: THREE ELEMENTS NECESSARY FOR A COMPLETE PUBLIC EDUCATION
	Community leaders (VIP Guest) were invited to give inspirational speeches to students regarding leadership and core values. (VIP Invitations were extended to but not limited to: Mayors, Freeholders, Assemblymen and women, Prosecutors, Police chiefs, Senators, CEOs, NJ DOE Staff, NJ Charter School Assn. Staff
VIP Visitor Program	VIP guests were scheduled monthly. Fifth through ninth grade students, family members attended VIP Ceremonies. In most cases, VIP guests made connections with students that would afford them (students) opportunities to visit establishments and facilities that would enhance their knowledge of government/judicial systems and servant leadership.

#### PARTNERSHIP PROGRAMS (CONTINUED)

	Determined by grade and/or department Teachers planned outreach activities and/or projects for the classes
Garden State International Heritage Festival	The Garden State International Heritage Festival is the blending of the multidisciplinary content areas to recognize and celebrate diversity in the classroom throughout the year. Students, families, elected officials and community members.  The GSIHF has been a project of the NJASCS organization for the last 4 years. The festival enables students, participants and visitors to experience a wide range of activities: performances, art displays, to sampling from a wide array of food from other vendors.

4. INTERNAL ACCOUNTING CONTROLS: Management of the Board of Trustees is responsible for establishing and maintaining an internal control structure designed to ensure that the assets of the Charter School are protected from loss, theft or misuse and to ensure that adequate accounting data are compiled to allow for the preparation of financial statements in conformity with generally accepted accounting principles (GAAP). The internal control structure is designed to provide reasonable, but not absolute assurance that these objectives are met. The concept of reasonable assurance recognizes that: (1) the cost of a control should not exceed the benefits likely to be derived; and (2) the valuation of costs and benefits requires estimates and judgments by management.

As a recipient of federal and state financial assistance, the Charter School is also responsible for ensuring that an adequate internal control structure is in place to ensure compliance with applicable laws and regulations related to those programs. This internal control structure is also subject to periodic evaluation by the School's management.

As part of the Charter School's single audit described earlier, tests are made to determine the adequacy of the internal control structure, including that portion related to federal and state financial assistance programs, as well as to determine that the Charter School has complied with applicable laws and regulations.

**5. BUDGETARY CONTROLS:** In addition to internal accounting controls, the Charter School maintains budgetary controls. The objective of these budgetary controls is to ensure compliance with legal provisions embodied in the annual appropriated budget. Annual appropriated budgets are adopted for the general fund and the special revenue fund. The final budget amount as amended for the fiscal year is reflected in the financial section.

An encumbrance accounting system is used to record outstanding purchase commitments on a line item basis. Open encumbrances at year-end are either canceled or are included as re-appropriations of fund balance in subsequent year. Those amounts to be reappropriated are reported as reservations of fund balance at June 30, 2017.

- 6. <u>CASH MANAGEMENT</u>: The investment policy of the Charter School is guided in large part by state statute as detailed in "Notes to the Financial Statement" Note 3. The Charter School had adopted a cash management plan which requires it to deposit funds in public depositories protected from loss under the provisions of the Governmental Unit Deposit Protection Act ("GUDPA"). GUDPA was enacted in 1970 to protect Government Units from a loss of funds on deposits with a failed banking institution in New Jersey. The law requires governmental units to deposit public funds only in public depositories located in New Jersey, where the funds are secured in accordance with the Act.
- 7. RISK MANAGEMENT: The Charter School carries various forms of insurance, including but not limited to general liability, automobile liability and comprehensive collision, hazard and theft insurance on property and contents, and fidelity bonds.

#### 8. OTHER INFORMATION:

Independent Audit - State statutes require an annual audit by independent certified public accountants or registered municipal accountants. The accounting firm of Barre & Company LLC, CPA's, was appointed by the Board. In addition to meeting the requirements set forth in State statutes, the audit also was designed to meet the requirements of Title 2 U.S. Code of Federal Regulations Part 200, Uniform Administrative Requirements, Cost Principles, and Audit Requirements for Federal Awards ("Uniform Guidance") and New Jersey's Circular 15-08-OMB, Single Audit Policy for Recipients of Federal Grants, State Grants, and State Aid. The auditors' report on the basic financial statements and specific required supplemental information is included in the financial section of this report. The auditors' reports, related specifically to the single audit, are included in the single audit section of this report.

- **9. ANTI-BULLYING:** On January 5, 2011, Governor Chris Christie signed into law P.L. 2010, Chapter 122, known as the Anti-Bullying Bill of Rights. The Anti-Bullying Bill of Rights Act ("Act") requires initial and on-going training for all staff members, Anti-Bullying Specialists, Anti-Bullying Coordinators, administrative staff and Board members. N.J.S.A. 18A:37-22(d) requires every teacher to complete at least two hours of instruction on harassment, intimidation, and bullying prevention in each professional development period. In 2016-2017, training was provided for harassment, intimidation and bullying prevention to comply with the training requirements of the Act.
- **10. ACKNOWLEDGMENTS:** We would like to express our appreciation to the members of the Hudson Arts and Science Charter School Board of Trustees for their concern in providing fiscal accountability to the citizens and taxpayers of the Charter School and thereby contributing their full support to the development and maintenance of our financial operation. The preparation of this report could not have been accomplished without the efficient and dedicated services of our staff.

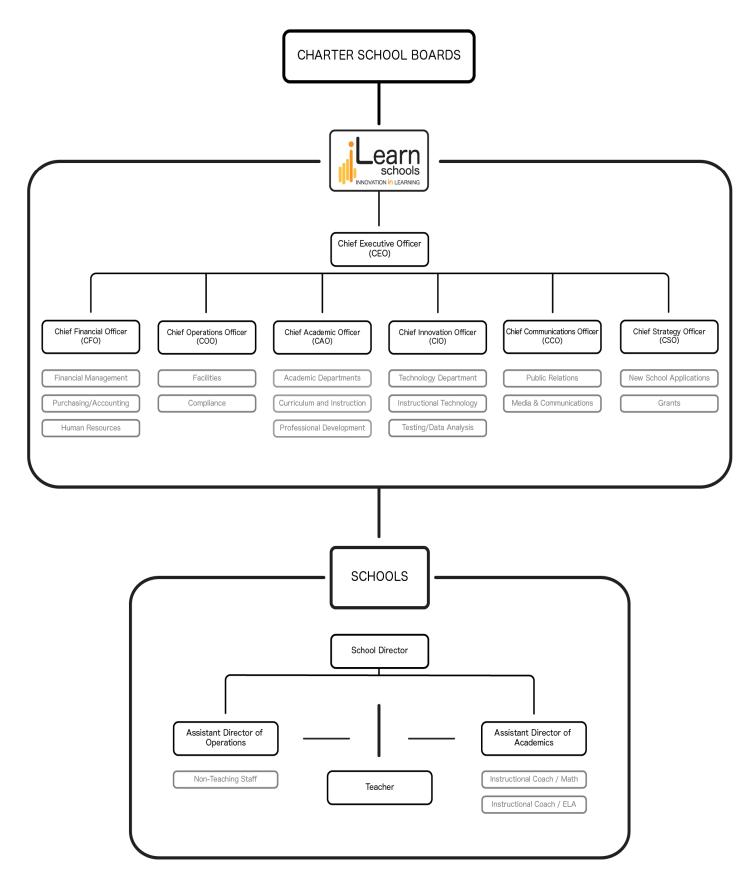
Respectfully submitted,

Wullet lokar

Mustafa Coban

School Business Administrator/Board Secretary

### HUDSON ARTS AND SCIENCE CHARTER SCHOOL ORGANIZATIONAL CHART



#### ROSTER OF OFFICIALS JUNE 30, 2017

Members of the Board of Trustees Position

Ozgur Dogru President

Julian Cabrera Vice President

Ozlem Yasar Avcioglu Trustee

Maribeth Magallanes Trustee

Erin Fallon Trustee

**Other Officials** 

Nihat Guvercin Lead Person

Mustafa Coban Business Administrator/

**Board Secretary** 

Christopher Lessard Treasurer

#### **CONSULTANTS AND ADVISORS**

#### **Audit Firm**

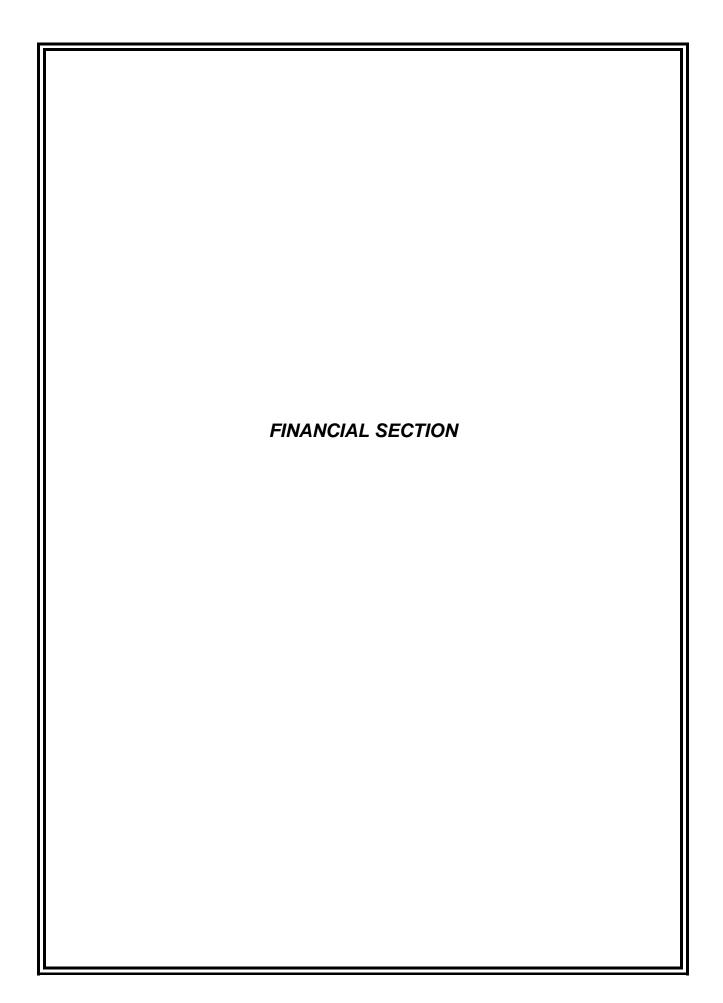
Barre & Company LLC Certified Public Accountants 2204 Morris Avenue, Suite 206 Union, NJ 07083

#### Attorney

Riker Danzig Scherer Hyland Perretti LLP Headquarters Plaza One Speedwell Avenue Morristown, NJ 07962

#### Official Depository

North Jersey Federal Credit Union 711 Union Boulevard Totowa, NJ 07512



### BARRE & COMPANY LLC CERTIFIED PUBLIC ACCOUNTANTS & CONSULTANTS

2204 Morris Avenue, Suite 206 Union, New Jersey 07083 908-686-3484 FAX – 908-686-6055 www.cpa-bc.com • info@cpa-bc.com

#### **Independent Auditor's Report**

Honorable President
Members of the Board of Trustees
Hudson Arts and Science Charter School
465 Mola Boulevard
County of Hudson
Elmwood Park, New Jersey

#### **Report on the Financial Statements**

We have audited the accompanying financial statements of the governmental activities, the business-type activities, each major fund, and the aggregate remaining fund information of the Hudson Arts and Science Charter School (Charter School), in the County of Hudson, State of New Jersey, as of and for the fiscal year ended June 30, 2017, and the related notes to the financial statements, which collectively comprise the Charter School's basic financial statements as listed in the table of contents.

#### Management's Responsibility for the Financial Statements

The Charter School's management is responsible for the preparation and fair presentation of these financial statements in accordance with accounting principles generally accepted in the United States of America; this includes the design, implementation, and maintenance of internal control relevant to the preparation and fair presentation of financial statements that are free from material misstatement, whether due to fraud or error.

#### Auditor's Responsibility

Our responsibility is to express opinions on these financial statements based on our audit. We conducted our audit in accordance with auditing standards generally accepted in the United States of America and the standards applicable to financial audit contained in <u>Government Auditing Standards</u>, issued by the Comptroller General of the United States; and in compliance with audit requirements as prescribed by the Division of Finance, Department of Education, State of New Jersey. Those standards require that we plan and perform the audit to obtain reasonable assurance about whether the financial statements are free from material misstatement.

An audit involves performing procedures to obtain audit evidence about the amounts and disclosures in the financial statements. The procedures selected depend on the auditor's judgment, including the assessment of the risks of material misstatement of the financial statements, whether due to fraud or error. In making those risk assessments, the auditor considers internal control relevant to the entity's preparation and fair presentation of the financial statements in order to design audit procedures that are appropriate in the circumstances, but not for the purpose of expressing an opinion on the effectiveness of the entity's internal control. Accordingly, we express no such opinion. An audit also includes evaluating the appropriateness of accounting policies used and the reasonableness of significant accounting estimates made by management, as well as evaluating the overall presentation of the financial statements.

We believe that the audit evidence we have obtained is sufficient and appropriate to provide a basis for our audit opinions.

#### **Opinions**

In our opinion, the financial statements referred to above present fairly, in all material respects, the respective financial position of the governmental activities, the business-type activities, each major fund, and the aggregate remaining fund information of the Hudson Arts and Science Charter School, in the County of Hudson, State of New Jersey, as of June 30, 2017, and the respective changes in the financial position and, where applicable, cash flows thereof for the year then ended in accordance with accounting principles generally accepted in the United States of America.

#### Other Matters

#### Required Supplementary Information

Accounting principles generally accepted in the United States of America require that the Management's Discussion and Analysis, Budgetary Comparison Information and District's Proportionate Share of the Net Pension Liability to TPAF and PERS and District's PERS Contributions and the related notes starting on pages 19, 74 and 84, respectively, be presented to supplement the basic financial statements. Such information, although not a part of the basic financial statements, is required by the Governmental Accounting Standards Board who considers it to be an essential part of financial reporting for placing the basic financial statements in an appropriate operational, economic, or historical context. We have applied certain limited procedures to the required supplementary information in accordance with auditing standards generally accepted in the United States of America, which consisted of inquiries of management about the methods of preparing the information and comparing the information for consistency with management's response to our inquiries, the basic financial statements, and other knowledge we obtained during our audit of the basic financial statements. We do not express an opinion or provide any assurance on the information because the limited procedures do not provide us with sufficient evidence to express an opinion or provide any assurance.

#### Supplementary and Other Information

Our audit was conducted for the purpose of forming opinions on the financial statements that collectively comprise the Charter School's basic financial statements. The accompanying supplementary information such as the combining and individual non-major fund financial statements and the schedules of expenditures of federal and state awards, as required by Title 2 U.S. Code of Federal Regulations Part 200, Uniform Administrative Requirements, Cost Principles, and Audit Requirements for Federal Awards; and New Jersey's OMB Circular 15-08, Single Audit Policy for Recipients of Federal Grants, State Grants and State Aid, and the other information, such as the introductory and statistical sections are presented for purposes of additional analysis and are not a required part of the basic financial statements.

The combining and individual fund financial statements and schedules of expenditures of federal awards and state financial assistance are the responsibility of management and were derived from and relate directly to the underlying accounting and other records use to prepare the basic financial statements. Such information has been subjected to the auditing procedures applied in the audit of the basic financial statements and certain additional procedures, including comparing and reconciling such information directly to the underlying accounting and other records used to prepare the basic financial statements or to the basic financial statements themselves, and other additional procedures in accordance with auditing standards generally accepted in the United States of America. In our opinion, the combining and individual fund financial statements and schedules of expenditures of federal awards and state financial assistance are fairly stated, in all material respects, in relation to the basic financial statements as a whole.

The introductory and statistical sections have not been subjected to the auditing procedures applied in the audit of the basic financial statements, and accordingly, we do not express an opinion or provide any assurance on it.

#### Other Reporting Required by Government Auditing Standards and the Division of Finance, Department of Education, State of New Jersey

In accordance with Government Auditing Standards and the Division of Finance, Department of Education, State of New Jersey, we have also issued our report dated November 28, 2017 on our consideration of the Hudson Arts and Science Charter School's internal control over financial reporting and our tests of its compliance with certain provisions of laws, regulations, contracts, and grant agreements and other matters. The purpose of that report is to describe the scope of our testing of internal control over financial reporting and compliance and the results of that testing, and not to provide an opinion on internal control over financial reporting or on compliance. That report is an integral part of an audit performed in accordance with Government Auditing Standards and the Division of Finance, Department of Education, State of New Jersey in considering the Charter School's internal control over financial reporting and compliance.

BARRE & COMPANY LLC
Certified Public Accountants

**Public School Accountants** 

Richard M. Barre

Public School Accountant PSA Number CS-01181

Union. New Jersev November 28, 2017 REQUIRED SUPPLEMENTARY INFORMATION – PART I

#### MANAGEMENT'S DISCUSSION AND ANALYSIS FOR THE FISCAL YEAR ENDED JUNE 30, 2017 UNAUDITED

The discussion and analysis of Hudson Arts and Science Charter School's financial performance provides an overall review of the Charter School's financial activities for the fiscal year ended June 30, 2017. The intent of this discussion and analysis is to look at the Charter School's financial performance as a whole; readers should also review the basic financial statements and notes to enhance their understanding of the Charter School's financial performance. Certain comparative information between the current year (2016-2017) and the prior year (2015-2016) is required to be presented in the MD&A.

#### **Financial Highlights**

Key financial highlights for 2017 are as follows:

- General revenues accounted for \$4,401,661 in revenue or 98% percent of all revenues. Program specific revenues in the form of charges for services and operating grants and contributions accounted for or 2% of total revenues of .
- ❖ The Charter School had \$3,885,018 in expenses; of these expenses were offset by program specific charges for services, grants or contributions. General revenues of \$4,401,661 were not adequate to provide for these programs.
- Among governmental funds, the General Fund had \$4,014,779 in revenues and \$3,402,035 in expenditures. The General Fund's fund balance increased \$612,744 over 2016. This increase was anticipated by the Board of Trustees.

#### **Using this Comprehensive Annual Financial Report (CAFR)**

This annual report consists of a series of financial statements and notes to those statements. These statements are organized so the reader can understand Hudson Arts and Science Charter School as a financial whole, an entire operating entity. The statements then proceed to provide an increasingly detailed look at specific financial activities.

The Statement of Net Position and Statement of Activities provide information about the activities of the whole Charter School, presenting both an aggregate view of the Charter School's finances and a longer-term view of those finances. Fund financial statements provide the next level of detail. For governmental funds, these statements tell how services were financed in the short-term as well as what remains for future spending.

#### MANAGEMENT'S DISCUSSION AND ANALYSIS FOR THE FISCAL YEAR ENDED JUNE 30, 2017 UNAUDITED (CONTINUED)

#### **Using this Comprehensive Annual Financial Report (CAFR) (Continued)**

The fund financial statements also look at the Charter School's most significant funds with all other non-major funds presented in total in one column. In the case of Hudson Arts and Science Charter School, the General Fund is by far the most significant fund.

#### Reporting the Charter School as a Whole

#### Statement of Net Position and the Statement of Activities

While this document contains the large number of funds used by the Charter School to provide programs and activities, the view of the Charter School as a whole looks at all financial transactions and ask the question, "How did we do financially during 2017?" The Statement of Net Position and the Statement of Activities answer this question. These statements include all assets and liabilities using the accrual basis of accounting similar to the accounting used by most private-sector businesses. This basis of accounting takes into account all of the current year's revenues and expenses regardless of when cash is received or paid.

These two statements report the Charter School's net position and changes in that position. This change in net position is important because it tells the reader that, for the Charter School as a whole, the financial position of the Charter School have improved or diminished. The causes of this change may be the result of many factors, some financial and some not. Non-financial factors include current laws in New Jersey restricting revenue growth, facility condition, required educational programs and other factors.

In the Statement of Net Position and the Statement of Activities, the Charter School is divided into two distinct kinds of activities:

- Governmental Activities All of the Charter School's programs and services are reported here including instruction, administration, support services, and capital outlay.
- Business-Type Activities These services are provided on a charge for goods or services basis to recover all the expenses of the goods or services provided. The Food Service enterprise fund is reported as a business activity.

#### MANAGEMENT'S DISCUSSION AND ANALYSIS FOR THE FISCAL YEAR ENDED JUNE 30, 2017 UNAUDITED (CONTINUED)

#### Reporting the Charter School's Most Significant Funds

#### **Fund Financial Statements**

Fund financial reports provide detailed information about the Charter School's funds. The Charter School uses many funds to account for a multitude of financial transaction. The Charter School's governmental funds are the General Fund and Special Revenue Fund.

#### **Governmental Funds**

The Charter School's activities are reported in governmental funds, which focus on how money flows into and out of those funds and the balances left at year-end available for spending in the future years. These funds are reported using an accounting method called modified accrual accounting, which measures cash and all other financial assets that can readily be converted to cash. The governmental fund statements provide a detailed short-term view of the Charter School's general government operations and the basic services it provides. Governmental fund information helps the reader determine whether there are more or fewer financial resources that can be spent in the near future to finance educational programs. The relationship (or differences) between governmental activities (reported in the *Statement of Net Position* and the *Statement of Activities*) and governmental funds is reconciled in the financial statements.

#### **Enterprise Fund**

The enterprise fund uses the same basis of accounting as business-type activities; therefore, these statements are essentially the same.

#### **Notes to the Financial Statements**

The notes provide additional information that is essential to a full understanding of the data provided in the Charter School-wide and fund financial statements. The notes to the financial statements can be found starting on page 40 of this report.

#### MANAGEMENT'S DISCUSSION AND ANALYSIS FOR THE FISCAL YEAR ENDED JUNE 30, 2017 UNAUDITED (CONTINUED)

#### The Charter School as a Whole

Recall that the *Statement of Net Position* provides the perspective of the Charter School as a whole. Net position may serve over time as a useful indicator of a government's financial position.

The Charter School's financial position is the product of several financial transactions including the net results of activities.

The Charter School's combined net position were \$625,860 for 2017 and \$0 for 2016.

#### **Governmental Activities**

The Charter School's total revenues were \$4,482,800 for 2017 and \$0 for 2016, this includes \$97,994 for 2017 of state reimbursed TPAF social security and pension contributions and \$0 for 2016 of state reimbursed TPAF social security contributions.

The total cost of all program and services was \$3,885,018 for 2017 and \$0 for 2016. Instruction comprises 44% for 2017 and 0% for 2016 of Charter School expenses.

The Statement of Activities shows the cost of program services and the charges for services and grants offsetting those services. Instruction expenses include activities directly dealing with the teaching of pupils and the interaction between teacher and student, including extracurricular activities.

Administration includes expenses associated with administrative and financial supervision of the Charter School.

Support services include the activities involved with assisting staff with the content and process of teaching to students, including curriculum and staff development and the costs associated with operating the facility.

Capital Outlay represents instructional and/or non-instructional equipment purchased and is capitalized when such equipment is over the \$2,000 threshold.

#### MANAGEMENT'S DISCUSSION AND ANALYSIS FOR THE FISCAL YEAR ENDED JUNE 30, 2017 UNAUDITED (CONTINUED)

#### **Business-Type Activities**

Revenues for the Charter School's business-type activities (food service program, school store and aftercare program) were comprised of charges for services and federal and state reimbursements.

- ❖ Proprietary Fund operating revenues exceeded operating expenses by \$28,078 for 2017 and by \$0 for 2016.
- Charges for services represent \$16,942 for 2017 and \$0 for 2016. This represents amounts paid by patrons.
- ❖ Federal and state reimbursements for meals, including payments for free and reduced lunches were \$145,855 for 2017 and \$0 for 2016.

#### The Charter School's Funds

All governmental funds (i.e., general fund and special revenue fund presented in the fund-based statements) are accounted for using the modified accrual basis of accounting. Total revenues amounted to \$4,482,800 for 2017 and \$0 for 2016 and expenditures were \$3,870,056 for 2017 and \$0 for 2016. The net change in fund balance for fiscal years 2017 and 2016 was most significant in the general fund, a decrease of 612,744 in 2017 and an increase of \$0 in 2016.

As demonstrated by the various statements and schedules included in the financial section of this report, the Charter School continues to meet its responsibility for sound financial management. The following schedules present a summary of the revenues of the governmental funds for the fiscal year ended June 30, 2017.

Revenues	Amount	Percent of Total	Increase/ (Decrease) From 2016	Percent of Increase/ (Decrease)
Local Sources Intermediate Sources State Sources Federal Sources	\$ 2,191,936 73,673 1,822,843 394,348	48.90% 1.64% 40.66% 8.80%	\$ 2,191,936 73,673 1,822,843 394,348	0.00% 0.00% 0.00% 0.00%
Total	\$ 4,482,800	100.00%	\$ 4,482,800	

#### MANAGEMENT'S DISCUSSION AND ANALYSIS FOR THE FISCAL YEAR ENDED JUNE 30, 2017 UNAUDITED (CONTINUED)

#### The Charter School's Funds (Continued)

The following schedule represents a summary of general fund and special revenue fund expenditures for the fiscal year ended June 30, 2017.

Expenditures	Amount	Percent of Total	Increase/ (Decrease) From 2016	Percent of Increase/ (Decrease)
Instruction Administration Support Services Capital Outlay	\$ 1,710,771 874,709 1,117,955 166,621	44.20% 22.60% 28.89% 4.31%	\$ 1,710,771 874,709 1,117,955 166,621	0.00% 0.00% 0.00% 0.00%
Total	\$ 3,870,056	100.00%	\$ 3,870,056	

#### **General Fund Budgeting Highlights**

The Charter School's budget is prepared according to New Jersey law, and is based on accounting for certain transactions on a basis of cash receipts, disbursements, and encumbrances. The most significant budgeted fund is the General Fund.

Over the course of the year, the Charter School revised the annual operating budget several times. Revisions in the budget were made to recognize revenues that were not anticipated and to prevent over-expenditures in specific line item accounts.

#### **Capital Assets (Net of Depreciation)**

The Charter School had \$226,014 invested in machinery and equipment at the end of the fiscal year 2017 and \$0 for 2016.

#### MANAGEMENT'S DISCUSSION AND ANALYSIS FOR THE FISCAL YEAR ENDED JUNE 30, 2017 UNAUDITED (CONTINUED)

#### For the Future

The Hudson Arts and Science Charter School is in good financial condition presently. The Charter School is proud of its community support. A major concern is the continued enrollment growth of the Charter School with the increased reliance on federal and state funding.

In conclusion, Hudson Arts and Science Charter School has committed itself to financial stability for many years. In addition, the Charter School's system for financial planning, budgeting, and internal financial controls are well regarded. The Charter School plans to continue its sound fiscal management to meet the challenge of the future.

#### **Contacting the Charter School's Financial Management**

This financial report is designed to provide our citizens, taxpayers, investors, and creditors with a general overview of the Charter School's finances and to show the Charter School's accountability for the money it receives. If you have questions about this report or need additional information, contact Mr. Nihat Guvercin, CEO at iLearn Schools, 465 Mola Boulevard, Elmwood Park, New Jersey 07407.

#### **SECTION A - BASIC FINANCIAL STATEMENTS**

The statement of net position and the statement of activities display information about the Charter School. These statements include the financial activities of the overall Charter School, except for fiduciary activities. Eliminations have been made to minimize the double-counting of internal activities. These statements distinguish between the governmental and business-type activities of the Charter School.

#### **HUDSON ARTS AND SCIENCE CHARTER SCHOOL**

Statement of Net Position June 30, 2017 (Initial Year)

	vernmental Activities	ness-Type ctivities	Total
ASSETS:	 _	_	 _
Cash and Cash Equivalents	\$ 554,329	\$ 6,035	\$ 560,364
Interfund Receivables	126,126		126,126
Receivables	290,208	15,989	306,197
Inventories		2,783	2,783
Prepaid Expenses	15,000		15,000
Capital Assets, Net	 226,014	 25,205	 251,219
Total Assets	 1,211,677	50,012	 1,261,689
LIABILITIES:			
Interfund Payable	101,811	21,934	123,745
Payable to State Government	6,523	,	6,523
Payable to District	211,628		211,628
Accounts Payable	52,957		52,957
Noncurrent Liabilities:	, , , ,		- ,
Due Within One Year	119,623		119,623
Due Beyond One Year	 121,353		 121,353
	 _	 	 _
Total Liabilities	 613,895	 21,934	 635,829
NET POSITION (DEFICIT):			
Net Investment in Capital Assets	_		_
Unassigned	 597,782	 28,078	625,860
Total Net Position (Deficit)	\$ 597,782	\$ 28,078	\$ 625,860

The accompanying Notes to Basic Financial Statements are an integral part of this statement.

597,782

Net Position - Beginning

Net Position - Ending

HUDSON ARTS AND SCIENCE CHARTER SCHOOL
Statement of Activities
For The Fiscal Year Ended June 30, 2017
(Initial Year)

				Program Revenues			Net (Expense) Revenue and Changes In Net Position	SS	
Functions/Programs	Expenses	Indirect Expenses Allocation	Charges for Services	Operating Grants and Contributions	Capital Grants and Contributions	Governmental Activities	Business-Type Activities	·	Total
GOVERNMENTAL ACTIVITIES: Instruction	\$ 1,627,103	\$ 72,782	· •	\$ 81,139	. ↔	\$ (1,618,746)	· &	↔	(1,618,746)
Administration	916,887	10,895				(927,782)			(927,782)
Support Services	1,117,955	14,317				(1,132,272)			(1,132,272)
Capital Outlay	125,079					(125,079)			(125,079)
Total Governmental Activities	3,787,024	\$ 97,994		81,139		(3,803,879)			(3,803,879)
BUSINESS-TYPE ACTIVITIES: Food Service	134,719		16,942	145,855			28,078		28,078
Total Business-Type Activities	134,719		16,942	145,855	-	•	28,078		28,078
Total Primary Government	\$ 3,921,743		\$ 16,942	\$ 226,994		\$ (3,803,879)	\$ 28,078	မှာ	(3,775,801)
			GENERAL REVENUES General Purposes Federal and State Aid I	ENERAL REVENUES General Purposes Federal and State Aid Not Restricted		\$ 3,583,209 645,173	. ↔	↔	3,583,209 645,173
			Investment Earnings Miscellaneous Income	ngs come		2 773,277			2 173,277
			Total General Revenues	Revenues		4,401,661			4,401,661
			Change in Net Position	sition		597,782	28,078		625,860

The Individual Fund statements and schedules present more detailed information for the individual fund in a format that segregates information by fund type.

GOVERNMENTAL FUNDS

Governmental Funds Balance Sheet June 30, 2017 (Initial Year)

	General Fund		Special Revenue Fund		Total
ASSETS:					
Current Assets:					
Cash and Cash Equivalents	\$	529,329	\$	-	\$ 529,329
Cash - Restricted		25,000			25,000
Receivables:					
Interfund Receivables		126,126			126,126
Receivables From Other Governments		27,514		106,153	133,667
		156,541		100,100	
Receivables, Net					156,541
Security Deposits		15,000			 15,000
			_		
Total Assets	\$	879,510	\$	106,153	\$ 985,663
LIABILITIES AND FUND BALANCES: Liabilities:					
Interfund Payables	\$	-	\$	101,811	\$ 101,811
Payable to State Government		6,523			6,523
Payable to District		211,628			211,628
Accounts Payable		48,615		4,342	52,957
·					
Total Liabilities		266,766		106,153	 372,919
Fund Balances:					
Unassigned:					
General Fund		612,744			 612,744
Total Fund Balances		612,744		-	612,744
Total Liabilities and Fund Balances	\$	879,510	\$	106,153	
Amounts reported for <i>governmental activities</i> in the statem which are different:	ent of	net position	(A-1)		
Capital assets used in governmental activities are not resources and therefore are not reported in the gove funds. The cost of the assets is \$282,518 and the accumulated depreciation is \$56,504.					226,014
Long-term liabilities, including capital leases, are not of	due an	nd			
payable in the current period and therefore are not re					
as liabilities in the funds.	-	-			(240,976)
as induitios in the rando.					 (2-10,010)
Net Position of Governmental Activities					\$ 597,782

Governmental Funds
Statement of Revenues, Expenditures and Changes in Fund Balance
For the Fiscal Year Ended June 30, 2017
(Initial Year)

	General Fund	Special Revenue Fund	Total
REVENUES:			
Local Sources:			
Local Tax Levy	\$ 2,092,330	\$ -	\$ 2,092,330
Tuition	88,508		88,508
Interest on Investments	2		2
Miscellaneous	 11,096	 	 11,096
Total Local Sources	2,191,936		2,191,936
Intermediate Sources	2,101,000	73,673	73,673
State Sources	1,822,843	. 0,0.0	1,822,843
Federal Sources	 	394,348	 394,348
Total Revenues	 4,014,779	 468,021	 4,482,800
EXPENDITURES:			
Current:			
Instruction	1,570,599	140,172	1,710,771
Administration	874,709	•	874,709
Support Services	796,240	321,715	1,117,955
Capital Outlay	 160,487	 6,134	 166,621
Total Expenditures	 3,402,035	 468,021	 3,870,056
NET CHANGE IN FUND BALANCES	612,744		612,744
FUND BALANCES, JULY 1			
FUND BALANCES, JUNE 30	\$ 612,744	\$ -	\$ 612,744

597,782

#### **HUDSON ARTS AND SCIENCE CHARTER SCHOOL**

Reconciliation of the Statement of Revenues, Expenditures
And Changes in Fund Balances of Governmental Funds
To the Statement of Activities
For the Fiscal Year Ended June 30, 2017
(Initial Year)

Total net change in fund balances - governmental fund (from B-2) 612,744 Amounts reported for governmental activities in the statement of activities (A-2) which are different: Capital outlays are reported in governmental funds as expenditures. However, on the statement of activities, the cost of those assets which are capitalized are allocated over their estimated useful lives as depreciation expense. This is the amount by which capital outlays exceeded depreciation in the current fiscal year. Depreciation Expense (56,504)Capital Outlay 282,518 226,014 Repayment of capital lease principal is an expenditure in the governmental funds, but the repayment reduces long-term liabilities in the statement of net assets and is not reported in the statement of activities. 116,043 Proceeds from capital lease are a financing source in the governmental funds. They are not revenue in the statement of activities; issuing debt increases long-term liabilities in the statement of net assets; Proceeds of long-term debt (357,019)

Change in net position of governmental activities



# Proprietary Fund Statement of Fund Net Position June 30, 2017 (Initial Year)


	A	ess Type - ctivities
	Foo	d Service
ASSETS: Current Assets:		
Cash and Cash Equivalents Intergovernmental Accounts Receivable:	\$	6,035
Federal State		11,384 205
Other Receivables		4,400
Inventories		2,783
Total Current Assets		24,807
Noncurrent Assets:		20.004
Machinery and Equipment		30,864
Less Accumulated Depreciation		(5,659)
Total Noncurrent Assets		25,205
Total Assets	_\$	50,012
LIABILITIES AND NET POSITION		
Liabilities: Interfund Accounts Payable	\$	21,934
Total Liabilities		21,934
Net Position:		
Unassigned	\$	28,078
Total Net Position		28,078
Total Liabilities and Net Position	\$	50,012

Proprietary Fund
Statement of Revenues, Expenses, and Changes in Net Position
For the Fiscal Year Ended June 30, 2017
(Initial Year)

		ess Type - ctivities
	Foo	d Service
OPERATING REVENUES:		
Charges for Services:	Φ	40.045
Daily Sales Reimbursable Program	\$	16,615
Daily Sales Non-reimbursable Program		327
Total Operating Revenues		16,942
OPERATING EXPENSES:		
Salaries		58,616
Management Fees		7,200
Supplies and Materials		7,706
Depreciation Expense		5,659
Cost of Sales - Reimbursable Programs		36,380
Cost of Sales - Non-Reimbursable Programs		8,448
Miscellaneous Expenses		10,710
Total Operating Expenses		134,719
OPERATING (LOSS)		(117,777)
NONOPERATING REVENUES:		
State Source:		0.400
State School Breakfast/Lunch Program		2,128
Federal Source: National School Breakfast/Lunch/Snack Program/FFVP		133,777
USDA Commodities		9,950
CODA Commodities		3,300
Total Nonoperating Revenues		145,855
CHANGE IN NET POSITION		28,078
TOTAL NET POSITION, JULY 1		
TOTAL NET POSITION, JUNE 30	\$	28,078

Proprietary Fund Statement of Cash Flows For the Fiscal Year Ended June 30, 2017 (Initial Year)

(Illidal Fear)	/	ness Type - Activities od Service
CASH FLOWS FROM OPERATING ACTIVITIES: Cash Received from Customers Cash Payments to Suppliers and Employees	\$	953 (109,909)
Net Cash Used In Operating Activities		(108,956)
CASH FLOWS FROM NONCAPITAL FINANCING ACTIVITIES: Cash Received From State And Federal Reimbursements USDA Commodities		135,905 9,950
Net Cash Provided By Noncapital Financing Activities		145,855
CASH FLOWS FROM CAPITAL AND RELATED FINANCING		
ACTIVITIES: Acquisition And Construction Of Capital Assets		(30,864)
Net Cash Used for Capital and Related Financing Activities		(30,864)
Net Increase In Cash And Cash Equivalents		6,035
Cash And Cash Equivalents, Beginning Of Year		
Cash And Cash Equivalents, End Of Year	\$	6,035
Reconciliation of Operating Loss to Net Cash Used by Operating Activities: Operating (Loss) Used for Operating Activities Depreciation Change In Assets And Liabilities:	\$	(117,777) 5,659
(Increase) Decrease In Receivables (Increase) Decrease In Other Receivables (Increase) Decrease In Inventories Increase (Decrease) In Interfund Payable		(11,589) (4,400) (2,783) 21,934
Net Cash Used In Operating Activities	\$	(108,956)



Fiduciary Funds
Statement of Fiduciary Net Position
June 30, 2017
(Initial Year)

		gency Fund
ASSETS: Cash and Cash Equivalents	_\$	5,195
Total Assets	\$	5,195
LIABILITIES: Interfund Accounts Payable Accounts Payable Due to Student Groups	\$	2,381 159 2,655
Total Liabilities	\$	5,195

NOTES TO THE FINANCIAL STATEMENTS

## NOTE I: SUMMARY OF SIGNIFICANT ACCOUNTING POLICIES

## A. Basis of Presentation

The financial statements of Hudson Arts and Science Charter School have been prepared in conformity with generally accepted accounting principles generally (GAAP) as applied to governmental units. The Governmental Accounting Standards Board (GASB) is the accepted standard-setting body responsible for establishing governmental accounting and financial reporting principles. In its accounting and financial reporting, the Charter School follows the pronouncements of the Governmental Accounting Standards Board (GASB). The more significant accounting policies of the Charter School are described below.

For fiscal year 2017, the Charter School implemented the Governmental Accounting Standards Board (GASB) Statement No. 68, "Accounting and Financial Reporting for Pensions" and GASB Statement No. 71, "Pension Transition for Contributions Made Subsequent to the Measurement Date – an amendment of GASB Statement No. 68." GASB 68 established standards for measuring and recognizing pension liabilities, deferred outflows of resources and expense/expenditure.

## **B.** Reporting Entity

The Charter School is a non-profit corporation organized under the laws of the State of New Jersey, established in 2002 to operate and maintained a public school under a charter granted by the State of New Jersey. The Charter School consists of seven members and must comply with the Charter School Program Act of 1995 and regulations promulgated thereunder.

The primary criterion for including activities within the Charter School's reporting entity are set forth in Statement No. 14 of the Governmental Accounting Standards Board entitled "The Financial Reporting Entity" (GASB 14) as codified in Section 2100 of the GASB Codification of Governmental Accounting and Financial Reporting Standards. Under GASB Statement No. 14, the financial reporting entity is determined by the degree of oversight responsibility maintained by the Charter School. Oversight responsibility includes financial interdependency, selection of governing authority, designation of management, ability to significantly influence operations and accountability for fiscal matters. The combined financial statements include all funds and account groups of the Charter School over which it exercises

## NOTE I: <u>SUMMARY OF SIGNIFICANT ACCOUNTING POLICIES (CONTINUED)</u>

### **Reporting Entity (Continued)**

operating control. The operations of the Hudson Arts and Science Charter School includes one school a Grade K-5. There are no additional entities required to be included in the reporting entity under the criteria as described above, in the current fiscal year. Furthermore, the Charter School is not includable in any other reporting entity on the basis of such criteria.

# C. <u>Basic Financial Statements – Government-Wide Statements</u>

The statement of net position and the statement of activities display information about the Charter School. These statements include the financial activities of the Charter School, except for fiduciary activities. Eliminations have been made to minimize the double counting of internal activities. These statements distinguish between the governmental and business-type activities of the Charter School. Governmental activities generally are financed through taxes, intergovernmental revenues, and other nonexchange transactions. Business-type activities are financed in whole or in part by fees charged to external parties.

The statement of activities presents a comparison between direct expenses and program revenues for each segment of the business-type activities of the Charter School and for each function of the Charter School's governmental activities. Direct expenses are those that are specifically associated with a program or function and, therefore, are clearly identifiable to a particular function. Indirect expenses are allocated to the functions using an appropriate allocation method or association with the specific function. Indirect expenses include health benefits, employer's share of payroll taxes, compensated absences and tuition reimbursements.

Program revenues include (a) charges paid by the recipients of goods or services offered by the programs and (b) grants and contributions that are restricted to meeting the operational or capital requirements of a particular program. Revenues that are not classified as program revenues, including all taxes, are presented as general revenues. The comparison of direct expenses with program revenues identifies the extent to which each government function or business segment is self-financing or draws from the general revenues of the Charter School.

The financial transactions of the Charter School are reported in individual funds in the fund financial statements. Each fund is accounted for by providing a separate set of self-balancing accounts that comprises its assets, liabilities, reserves, fund equity, revenues and expenditures/expenses. The various funds are reported by generic classification within the financial statements.

## NOTE I: SUMMARY OF SIGNIFICANT ACCOUNTING POLICIES (CONTINUED)

## D. Basic Financial Statements – Fund Financial Statements

The financial transactions of the Charter School are reported in individual funds in the fund financial statements. Each fund is accounted for by providing a separate set of self-balancing accounts that comprises its assets, liabilities, reserves, fund equity, revenues and expenditures/expenses. The various funds are reported by generic classification within the financial statements.

The following fund types are used by the Charter School:

## Governmental Fund Types

The focus of the governmental funds' measurement (in the fund statements) is upon determination of financial position and changes in financial position (sources, uses, and balances of financial resources) rather than upon net income. The following is a description of the governmental funds of the Charter School.

General Fund – The general fund is the general operating fund of the Charter School. It is used to account for all financial resources except those required to be accounted for in another fund. Included are certain expenditures for vehicles and movable instructional or noninstructional equipment which are classified in the Capital Outlay subfund.

As required by the New Jersey State Department of Education, the Charter School includes budgeted Capital Outlay in this fund. Generally accepted accounting principles as they pertain to governmental entities state that General Fund resources may be used to directly finance capital outlays for long-lived improvements as long as the resources in such cases are derived exclusively from unrestricted revenues.

Resources for budgeted capital outlay purposes are normally derived from State of New Jersey Aid, charter school taxes and appropriated fund balance. Expenditures are those that result in the acquisition of or additions to fixed assets for land, existing buildings, improvements of grounds, construction of buildings, additions to or remodeling of buildings and the purchase of built-in equipment. These resources can be transferred from and to Current Expense by board resolution.

<u>Special Revenue Fund</u> – The Special Revenue Fund is used to account for the proceeds of specific revenue from State and Federal Government, (other than major capital projects, Debt Service or the Enterprise Funds) and local appropriations that are legally restricted to expenditures for specified purposes.

## NOTE I: SUMMARY OF SIGNIFICANT ACCOUNTING POLICIES (CONTINUED)

### **Basic Financial Statements – Fund Financial Statements (Continued)**

<u>Capital Projects Fund</u> – The Capital Projects Fund is used to account for all financial resources to be used for the acquisition or construction of major capital facilities (other than those financed by Proprietary Funds). The financial resources are derived from temporary notes or serial bonds that are specifically authorized by the voters as a separate question on the ballot either during the annual election or at a special election.

<u>Debt Service Fund</u> – The Debt Service Fund is used to account for the accumulation of resources for, and the payment of principal and interest on bonds issued to finance major property acquisition, construction and improvement programs.

<u>Proprietary Fund Type</u> - The focus of Proprietary Fund measurement is upon determination of net income, changes in net position, financial position and cash flows. The generally accepted accounted principles applicable are those similar to businesses in the private sector. The following is a description of the Proprietary Funds of the Charter School:

<u>Enterprise Funds</u> – The Enterprise Funds are utilized to account for operations that are financed and operated in a manner similar to private business enterprises – where the intent of the Charter School is that the costs (i.e. expenses including depreciation and indirect costs) of providing goods or services to the students on a continuing basis be financed or recovered primarily through user charges; or, where the Charter School has decided that the periodic determination of revenues earned, expenses incurred, and/or net income is appropriate for capital maintenance, public policy, management control, accountability or other purposes.

Governments should establish a policy that defines operating revenues and expenses that is appropriate to the nature of the activity being reported, and use it consistently from period to period. Transactions for which cash flows are reported as capital and related financing activities, non-capital financing activities, or investing activities normally would not be reported as components of operating income.

The Charter School's Enterprise Fund are comprised of the Food Service Fund operations.

## NOTE I: SUMMARY OF SIGNIFICANT ACCOUNTING POLICIES (CONTINUED)

### **Basic Financial Statements – Fund Financial Statements (Continued)**

Depreciation of all exhaustive fixed assets used by proprietary funds is charged as an expense against their operations. Accumulated depreciation is reported on proprietary fund balance sheets. Depreciation has been provided over the estimated useful lives using the straight-line method. The estimated useful lives are as follows:

Food Service Fund:

Equipment 12 Years Light Trucks and Vehicle 4 Years Heavy Trucks and Vehicle 6 Years

In its accounting and financial reporting, the Charter School follows the pronouncements of the GASB and the pronouncements of the Financial Accounting Standards Board (FASB) and its predecessor organizations issued on or before November 30, 1989, unless they conflict with or contradict GASB pronouncements. The Charter School's business-type activities and enterprise funds have elected not to apply the standards issued by the FASB after November 30, 1989.

As a general rule the effect of interfund activity has been eliminated from the government-wide financial statements; however, interfund services provided and used are not eliminated in the process of consolidation.

Amounts reported as program revenues include (1) charges to customers or applicants for goods, services, or privileges provided, (2) operating grants and contributions, and (3) capital grants and contributions. Internally dedicated resources are reported as general revenues rather than program revenues. Likewise, general revenues include all taxes.

Proprietary funds distinguish operating revenue and expenses from non-operating items. Operating revenues and expenses generally result from providing services and producing and delivering goods in connection with a proprietary fund's principal ongoing operations. The principal operating revenues of the Charter School enterprise funds are charges for daily sales of food, special functions and miscellaneous receipts. Operating expenses for proprietary funds include the cost of sales, administrative expenses, and depreciation on capital assets. All revenues and expenses not meeting this definition are reported as non-operating revenues and expenses.

Fiduciary Fund Types - Fiduciary Funds are sued to report assets held in a trustee or agency capacity for others and therefore are not available to support Charter School programs. The reporting focus is on net position and changes in net position and are reported using accounting principles similar to proprietary funds.

## NOTE I: <u>SUMMARY OF SIGNIFICANT ACCOUNTING POLICIES (CONTINUED)</u>

### **Basic Financial Statements – Fund Financial Statements (Continued)**

The emphasis in fund financial statements is on the major funds in either the governmental or business-type activities categories. Nonmajor funds by category are summarized into a single column. GASBS No. 34 sets forth minimum criteria (percentage of the assets, liabilities, revenues or expenditures/expense of either fund category or the governmental and enterprise combined) for the determination of major funds. The nonmajor funds are combined in a column in the fund financial statements.

The District's fiduciary funds are presented in the fiduciary fund financial statements by type (Unemployment Compensation and Agency). Since by definition these assets are being held for the benefit of a third party (other local governments, private parties, pension participants, etc.) and cannot be sued to address activities or obligations of the government, these funds are not incorporated into the government-wide statements.

<u>Trust Funds</u> – The unemployment compensation fund is used to account for contributions from the Charter School and employees and interest earned on the balance as well as payments to the State for reimbursement of unemployment claims. Although there is no formal trust agreement, the State of New Jersey requires charter schools to include the unemployment compensation trust as a private-purpose trust fund in the fiduciary fund. The principal and income deposited into this fund are for the sole benefit of the specific individuals or former employees. The management of the Charter School is not involved in determining the amounts current employees contribute to the fund or amounts paid out by the fund. That determination is made by the State of New Jersey. The Unemployment Compensation Fund is recorded as a trust fund because there is no debt issued related to unemployment compensation claims.

Agency Funds (*Payroll, Payroll Agency and Student Activity*): The agency funds are used to account for the assets that the Charter School holds on behalf of others as their agent. These are custodial in nature and do not involve measurement of results of operations.

In accordance with GASB Statement 34, fiduciary funds are not included in the government-wide financial statements.

## NOTE I: <u>SUMMARY OF SIGNIFICANT ACCOUNTING POLICIES (CONTINUED)</u>

### E. Measurement Focus and Basis of Accounting

The government-wide proprietary and fiduciary fund financial statements are reported using the economic resources measurement focus and the accrual basis of accounting. Revenues are recorded when earned and expenses are recorded at the time liabilities are incurred, regardless of when the related cash flows take place. Nonexchange transactions, in which the Charter School gives (or receives) value without directly receiving (or giving) equal value in exchange, include state and federal aid, property taxes, grants, entitlements and donations.

Government funds are reported using the current financial resources measurement focus and the modified accrual basis of accounting. Under this method, revenues are recognized when measurable and available.

The Charter School considers all revenues reported in the governmental funds to be available if the revenues are collected within sixty days after year-end. Expenditures are recorded when the related fund liability is incurred, except for principal and interest on general long-term debt, claims and judgments and compensated absences which are recognized as expenditures to the extent they have matured. General capital asset acquisitions are reported as expenditures in governmental funds. Proceeds of general long-term debt and acquisitions under capital leases are reported as other financing sources.

#### F. <u>Budgets/Budgetary Control</u>

Formal budgetary integration into the accounting system is employed as a management control device during the year. For governmental funds there are no substantial differences between the budgetary basis of accounting and generally accepted accounting principles with the exception of legally mandated revenue recognition of the last state aid payment for budgetary purposes only and the special revenue fund as noted below. Encumbrance accounting is also employed as an extension of formal budgetary integration in the governmental fund types. Unencumbered appropriations lapse at fiscal year-end.

The accounting records of the special revenue fund are maintained on the grant accounting budgetary basis. The grant accounting budgetary basis differs from GAAP in that the grant accounting budgetary basis recognizes encumbrances as expenditures and also recognizes the related revenues, whereas the GAAP basis does not. Sufficient supplemental records are maintained to allow for the presentation of GAAP basis financial reports.

## NOTE I: <u>SUMMARY OF SIGNIFICANT ACCOUNTING POLICIES (CONTINUED)</u>

### **Measurement Focus and Basis of Accounting (Continued)**

The following presents a reconciliation of the special revenue funds from the budgetary basis of accounting to the GAAP basis of accounting:

Total Revenues & Expenditures	
(Budgetary Basis)	\$ 468,021
Adjustments:	
Less Encumbrances at June 30, 2017	-
Plus Encumbrances at June 30, 2016	-
Total Revenues and Expenditures	
(GAAP Basis)	\$ 468,021

### G. Budgets/Budgetary Control (Continued)

The General Fund budgetary revenue differs from GAAP revenue due to a difference in recognition of the June state aid payments for the current year. Since the State is recording the June state aid payments in the subsequent fiscal year, the Charter School cannot recognize these payments on the GAAP financial statements.

The reconciliation of the general and special revenue funds from the budgetary basis of accounting to the GAAP basis of accounting is presented on Note A in the Required Supplementary Information Section.

The Capital Projects Fund budgetary revenue differs from GAAP revenue due to a difference in the recognition of SDA grants receivable. SDA grants are recognized on the budgetary basis in full when they are awarded but are recognized on the GAAP basis as they are expended and requested for reimbursement.

# H. <u>Assets, Liabilities, Deferred Outflow/Inflows of Resources, Net Position and Fund Equity</u>

#### 1. Deposits and Investments

Deposits are cash and cash equivalents including petty cash, change funds, cash in banks and all highly liquid investments with a maturity of three months or less at the time of purchase and are stated at cost plus accrued interest. Other than Certificates of Deposit, deposits with maturities of greater than three months are considered to be Investments. U.S. Treasury and agency obligations and certificates of deposit with maturities of one year or less when purchased are stated at cost. All other investments are stated at fair value.

## NOTE I: SUMMARY OF SIGNIFICANT ACCOUNTING POLICIES (CONTINUED)

# Assets, Liabilities, Deferred Outflow/Inflows of Resources, Net Position and Fund Equity (Continued)

Deposits and Investments (Continued)

New Jersey charter schools are limited as to the types of investments and types of financial institutions they may invest in. New Jersey statute 18A:20-37 provides a list of permissible investments that may be purchased by New Jersey charter schools.

Additionally, the Charter School had adopted a cash management plan that requires it to deposit public funds in public depositories protected from loss under the provision of the Governmental Unit Deposit Protection Act (GUDPA). GUDPA was enacted in 1970 to protect Governmental Units from a loss of funds on deposit with a failed banking institution in New Jersey.

## 2. Short-term Interfund Receivables/Payables

Short-term interfund receivables/payables represents amounts that are owed, other than charges for goods or services rendered to/from a particular fund in the Charter School and that are due within one year.

#### 3. Inventories

Inventories, which benefit future periods, other than those recorded in the enterprise fund are recorded as expenditure during the year of purchase.

#### 4. Capital Assets

Capital assets purchased or acquired with an original cost of \$2,000 or more are reported at historical cost or estimated historical cost. Contributed assets are reported at fair market value as of the date received. Additions, improvements and other capital outlays that significantly extend the useful life of an asset are capitalized. Other costs incurred for repairs and maintenance are expensed as incurred. Depreciation on the following assets is provided on the straight-line basis over the following estimated useful lives:

Buildings	20-50 years
Machinery and Equipment	5-10 years
Land Improvements	10-20 years
Other Infrastructure	10-50 years

## NOTE I: <u>SUMMARY OF SIGNIFICANT ACCOUNTING POLICIES (CONTINUED)</u>

# <u>Assets, Liabilities, Deferred Outflow/Inflows of Resources, Net Position and Fund Equity (Continued)</u>

Land and Construction in Progress are not depreciated.

GASB No. 34 requires the Charter School to report and depreciate new infrastructure assets include roads, parking lots, underground pipe, etc. Neither their historical cost nor related depreciation has historically been reported in the financial statements. The Charter School has included all infrastructure assets in the current fiscal year.

## 5. Fund Equity

Reserves represent those portions of fund equity not appropriable for expenditure or legally segregated for a specific future use. Designated fund balances represent plans for future use of financial resources.

#### Use of Estimates

The preparation of financial statements in conformity with generally accepted accounting principles requires management to make estimates and assumptions that affect certain reports, amounts and disclosures. Accordingly, actual results could differ from those estimates.

#### 7. Net Position/Fund Balance

The Charter School implemented GASB Statement No. 63, Financial Reporting of Deferred Outflows of Resources, Deferred Inflows of Resources, and Net Position, during the current fiscal year. This statement defines net position as the residual of all other elements presented in statement of financial position. It is the difference between (1) assets and deferred outflows of resources and (2) liabilities and deferred inflows of resources. This Statement provides guidance for reporting net position within a framework that includes deferred outflows of resources and deferred inflows of resources, in addition to assets and liabilities.

In the Government-Wide Statements, there are three classes of net position:

Net Investment in Capital Assets – consists of net capital assets (cost less accumulated depreciation) reduced by outstanding balances of related debt obligations from the acquisition, construction or improvement of those assets. Deferred outflows of resources and

## NOTE I: <u>SUMMARY OF SIGNIFICANT ACCOUNTING POLICIES (CONTINUED)</u>

# <u>Assets, Liabilities, Deferred Outflow/Inflows of Resources, Net Position</u> and Fund Equity (Continued)

deferred inflows of resources attributable to the acquisition, construction, or improvement of those assets or related debt also should be included.

<u>Restricted Net Position</u> – reports net position when constraints placed on the residual amount of noncapital assets are either imposed by creditors (such as debt covenants), grantors, contributors, or laws or regulations of other governments, or imposed by law through constitutional provisions or enabling legislation.

<u>Unrestricted Net Position</u> – any portion of net position not already classified as either net investment in capital assets or net position-restricted.

### I. Fund Balance Reserves

In the fund financial statements, governmental funds report the following classifications of fund balance:

<u>Unassigned</u> – Includes amounts that have not been assigned to other funds or restricted, committed, or assigned to a specific purpose within the General Fund. The Charter School reports all amounts that meet the unrestricted General Fund Balance Policy described below as unassigned:

When an expenditure is incurred for purposes for which both restricted and unrestricted fund balance is available, the Charter School considers restricted funds to have been spent first. When an expenditure is incurred for which committed, assigned, or unassigned fund balance are available, the Charter School considers amounts to have been spent first out of committed funds, then assigned funds, and finally unassigned funds, as needed.

## J. Impact of Recently Issued Accounting Principles

During fiscal year 2017, the District adopted the following GASB statements as required:

• GASB No. 73, Accounting and Financial Reporting for Pensions and Related Assets that Are Not Within the Scope of GASB Statement 68, and Amendments to Certain Provisions of GASB Statements 67 and 68. The

## NOTE I: SUMMARY OF SIGNIFICANT ACCOUNTING POLICIES (CONTINUED)

## **Impact of Recently Issued Accounting Principles (Continued)**

objective of this Statement is to improve the usefulness of information about pensions included in the general purpose external financial reports of state and local governments for making decisions and assessing accountability.

- GASB No. 77, Tax Abatement Disclosures. The requirements of this Statement will improve financial reporting by providing disclosure of information about the nature and magnitude of tax abatements that will make these transactions more transparent to financial statement users. As a result, users will be better equipped to understand (1) how tax abatements affect a government's future ability to raise resources and meet its financial obligations and (2) the impact those abatements have on a government's financial position and economic condition.
- GASB No. 80, Blending Requirements for Certain Component Units- An Amendment of GASB Statement No. 14. The objective of this Statement is to improve financial reporting by clarifying the financial statement presentation requirements for certain component units. This Statement amends the blending requirements established in paragraph 53 of Statement No. 14. The Financial Reporting Entity, as amended.
- GASB No. 82, Pension Issues -An Amendment of GASB Statements No. 67, No. 68, and No. 73. The objective of this Statement is to address certain issues that have been raised with respect to Statements No. 67, Financial Reporting for Pension Plans, No. 68, Accounting and Financial Reporting for Pension, and No. 73, Accounting and Financial Reporting for Pensions and Related Assets That are Not Within the Scope of GASB Statement 68, and Amendments to Certain Provisions of GASB Statements 67 and 68. Specifically, this Statement addresses issues regarding (1) the presentation of payroll-related measures in required supplementary information, (2) the selection of assumptions and the treatment of deviations from the guidance in an Actuarial Standard of Practice for financial reporting purposes, and (3) the classification of payments made by employers to satisfy employee (plan member) contribution requirements.

# Other accounting standards that the District is currently reviewing for applicability and potential impact on the financial statements include:

• GASB No. 75, Accounting and Financial Reporting for Postemployment Benefits Other Than Pensions, will be effective beginning with the fiscal year ending June 30, 2018. The primary objective of this Statement is to improve accounting and financial reporting by state and local

## NOTE I: <u>SUMMARY OF SIGNIFICANT ACCOUNTING POLICIES (CONTINUED)</u>

## Impact of Recently Issued Accounting Principles (Continued)

governments for postemployment benefits other than pensions (other postemployment benefits or OPEB). It also improves information provided by state and local governmental employers about financial support for OPEB that is provided by other entities.

- GASB No. 84, Fiduciary Activities, will be effective with the fiscal year ending June 30, 2020. The objective of this Statement is to improve guidance regarding the identification of fiduciary activities for accounting and financial reporting purposes and how those activities should be reported. This Statement established criteria for identifying fiduciary activities of all state and local governments.
- GASB No. 85, Omnibus 2017, will be effective with the fiscal year ending June 30, 2018. The objective of this Statement is to address practice issues that have been identified during implementation and application of certain GASB Statements. This Statement addresses a variety of topics including issues related to blending component units, goodwill, fair value measurement and application, and post-employment benefits (pensions and other postemployment benefits (OPEB)).
- GASB No. 86, Certain Debt Extinguishment Issues, will be effective with the fiscal year ending June 30, 2018. The primary objective of this Statement is to improve consistency in accounting and financial reporting for in-substance defeasance of debt by providing guidance for transactions in which cash and other monetary assets acquired with only existing resources resources other than the proceeds of refunding debt are placed in an irrevocable trust for the sole purpose of extinguishing debt. This Statement also improves accounting and financial reporting for prepaid insurance on debt that is extinguished and notes to financial statements for debt that is defeased in substance.
- GASB No. 87, Leases, will be effective with the fiscal year ending June 30, 2021. The objective of this Statement is to better meet the information needs of financial statement users by improving accounting and financial reporting for leases by governments. This Statement increases the usefulness of governments' financial statements by requiring recognition of certain lease assets and liabilities for leases that previously were classified as operating leases and recognized as inflows of resources or outflows of resources based on the payment provisions of the contract.

## NOTE I: <u>SUMMARY OF SIGNIFICANT ACCOUNTING POLICIES (CONTINUED)</u>

### K. Pensions

For purposes of measuring the net pension liability, deferred outflows of resources and deferred inflows of resources related to pensions, and pension expense, information about the fiduciary net pension of the State of New Jersey Public Employees' Retirement System (PERS) and the State of New Jersey Teachers' Pension and Annuity Fund (TPAF) and additions to/deductions from the PERS's and TPAF's net position have been determined on the same basis as they are reported by the PERS and the TPAF. For this purpose, benefit payments (including refunds of employee contributions) are recognized when due and payable in accordance with the benefit terms. Pension Plan investments are reported at fair value.

## NOTE II: DETAILED DISCLOSURE REGARDING ASSETS AND REVENUES

#### A. Deposits and Investments

### **Deposits**

New Jersey statutes permit the deposit of public funds in institutions located in New Jersey which are insured by the Federal Deposit Insurance Corporation (FDIC), the Savings Association Insurance Fund or by any other agencies of the United States that insure deposits or the State of New Jersey Cash Management Fund.

N.J.S.A. 17:9-41 et. Seq. establishes the requirements for the security of deposits of governmental units. The statute requires that no governmental unit shall deposit public funds in a public depository unless such funds are secured in accordance with the Governmental Unit Deposit Protection Act. Public depositories include savings and loan institutions, banks (both state and national banks) and savings banks of which the deposits are federally insured. All public depositories must pledge collateral, having a market value at least equal to five percent of the average daily balance of collected public funds, to secure the deposits of Governmental Units. If a public depository fails, the collateral it has pledged, plus the collateral of all other public pledged, plus the collateral of all other public depositories, is available to pay the full amount of their deposits to the Governmental Units.

# NOTE II: <u>DETAILED DISCLOSURE REGARDING ASSETS AND REVENUES</u> (CONTINUED)

Deposits and Investments (Continued)

## Deposits (Continued)

As of June 30, 2017, cash and cash equivalents of the Charter School consisted of the following:

	•	General Fund	 ecial venue	Proprietary Funds				Total	
Operating Account	\$	554,329	\$ -	\$	6,035	\$	5,230	\$	565,594

The Charter School had no investments at June 30, 2017.

The carrying amount of the Board's cash and cash equivalents at June 30, 2017 was \$565,594 and the bank balance was \$778,114. All bank balances were covered by federal depository insurance (FDIC) and/or by a collateral pool maintained by the banks as required by GUDPA.

Pursuant to GASB Statement No. 40, *Deposit and Investment Risk Disclosures* ("GASB 40"), the Charter School's operating cash accounts are profiled in order to determine exposure, if any, to Custodial Credit Risk (risk that in the event of failure of the counterparty the Charter School would not be able to recover the value of its deposits and investments). Deposits are considered to be exposed to Custodial Credit Risk if they are: uncollaterized (securities not pledged to the depositor), collateralized with securities held by a pledging financial institution, or collateralized with securities held by the financial institution's trust department or agent but not in the government's name.

As of June 30, 2017, none of the cash and cash equivalents for Hudson Arts and Science Charter School were exposed to custodial credit risk.

The Charter School does not have a policy for the management of custodial credit risk, except as noted above, other than depositing all of its funds in banks covered by GUDPA.

# NOTE II: <u>DETAILED DISCLOSURE REGARDING ASSETS AND REVENUES</u> (CONTINUED)

Deposits and Investments (Continued)

#### <u>Investments</u>

New Jersey statutes (N.J.S.A.18A:20-37) permit the Charter School to purchase the following types of securities:

- a. When authorized by resolution adopted by a majority vote of all its board members, the Charter School may use moneys which may be in hand for the purchase of the following types of securities, which, if suitable for registry, may be registered in the name of the Charter School;
  - (1) Bonds or other obligations of the United States of America or obligations guaranteed by the United States of America;
  - (2) Government money market mutual funds;
  - (3) Any obligation that a federal agency or a federal instrumentality has issued in accordance with an act of Congress, which security has a maturity date not greater than 397 days from the date of purchase, provided that such obligation bears a fixed rate of interest no dependent on any index or other external factor;
  - (4) Bonds or other obligations of the charter school or bonds or other obligations of local unit or units within which the charter school is located:
  - (5) Bonds or other obligations, having a maturity date not more than 397 days from the date of purchase, approved by the Division of Investment of the Department of the Treasury for investment by charter schools;
  - (6) Local government investment pools; Deposits with the State of New Jersey Cash Management Fund established pursuant to section 1 of P.L. 1977, c.281 (C.52:18A-90.4) or
  - (7) Agreements for the repurchase of fully collateralized securities, if:
    - a. the underlying securities are permitted investments pursuant to paragraphs (1) and (3) of this subsection a;
    - b. the custody of collateral is transferred to a third party;
    - c. the maturity of the agreement is not more than 30 days; and
    - d. the underlying securities are purchased through a public depository as defined in Section 1 of P.L. 1970, c.236 (C.17:9-41) and for which a master repurchase agreement providing for the custody and security of collateral is executed.

# NOTE II: <u>DETAILED DISCLOSURE REGARDING ASSETS AND REVENUES</u> (CONTINUED)

Deposits and Investments (Continued)

#### <u>Investments</u> (Continued)

<u>Credit Risk</u>: The Charter School does not have an investment policy regarding the management of credit risk. GASB 40 requires that disclosures be made as to the credit rating of all debt security investments except for obligations of the U.S. government or investments guaranteed by the U.S. government. The Charter School did not have any investments at June 30, 2017.

<u>Interest Rate Risk</u>: The Charter School does not have a formal policy that limits investment maturities as a means of managing its exposure to fair value losses arising from increasing interest rates. The Charter School did not have any investments at June 30, 2017.

<u>Concentration of Credit Risk</u>: The Charter School places no limit on the amount they may invest in any one issuer. The Charter School did not have any investments at June 30, 2017.

#### Receivables

Receivables at June 30, 2017, consisted of accounts, intergovernmental, grants, and miscellaneous.

All receivables are considered collectible in full. A summary of the principal items of intergovernmental receivables follows:

	Gov	ernmental	Governmental			
		Fund	Wide			
	F	inancial	Financial			
	St	atements	Statements			
State Aid	\$	249,490	\$	249,695		
Federal Aid		-		11,384		
Other		166,844		166,844		
Gross Receivables		416,334		427,923		
Less: Allowance for Uncollectibles		-				
Total Receivables, Net	\$	416,334	\$	427,923		

# NOTE II: <u>DETAILED DISCLOSURE REGARDING ASSETS AND REVENUES</u> (CONTINUED)

**Deposits and Investments (Continued)** 

Receivables (Continued)

## A. Interfund Receivables and Payables

Transfers between funds are used to repay expenses paid by another fund.

The following interfund balances remained on the fund financial statements at June 30, 2017:

	l I	nterfund	Interfund			
Fund	Re	eceivable		Payable		
General Fund	\$ 126,126		\$	-		
Proprietary Fund				21,934		
Fiduciary Fund				2,381		
		_				
Total	\$	126,126	\$	126,126		

## B. Capital Assets

Capital asset activity for the fiscal year ended June 30, 2017 was as follows:

	Beginning Balance		Α	dditions	Retirements		Ending Balance	
Governmental Activities:								
Capital Assets Being Depreciated:								
Machinery and Equipment	\$	-	\$	282,518	\$	-	\$	282,518
Total Capital Assets Being Depreciated		-		282,518		-		282,518
Less Accumulated Depreciation For:								
Machinery and Equipment		-		56,504				56,504
Total Accumulated Depreciation		-		56,504		-		56,504
Total Capital Assets Being Depreciated,								
Net of Accumulated Depreciation		-		226,014		-		226,014
Government Activity Capital Assets, Net	\$	-	\$	226,014	\$	-	\$	226,014
Business-Type Activities:								
Capital Assets Being Depreciated:								
Machinery and Equipment	\$	-	\$	30,864	\$	-	\$	30,864
Less Accumulated Depreciation		-		(5,659)		-		(5,659)
Enterprise Fund Capital Assets, Net	\$	-	\$	25,205	\$	-	\$	25,205
			=				=	

Depreciation expense of \$56,504 was charged as follows:

Total	56,504
Total <u>\$</u>	56,504

# NOTE II: <u>DETAILED DISCLOSURE REGARDING ASSETS AND REVENUES</u> (CONTINUED)

Deposits and Investments (Continued)

## Receivables (Continued)

On January 11, 2001, the NJ State Department of Education announced that effective July 1, 2001, the capitalization threshold used by charter schools in the State of New Jersey is increased to \$2,000. The previous threshold was \$500. Applying the higher capitalization threshold retroactively (removal of old assets from the General Fixed Assets Account Group) will be permitted by the State regulations in situations where (1) the assets have been fully where (1) the assets have been fully depreciated, or (2) the assets have exceeded their useful lives. The retirement of machinery and equipment is due to the retroactive application of the higher threshold of equipment capitalization. That is, the Charter School has removed from their records assets with a historical cost greater than \$500 but not greater than \$2,000 that were fully depreciated or had exceeded their useful lives.

# NOTE III: <u>DETAILED DISCLOSURES REGARDING LIABILITIES AND EXPENSES/</u> EXPENDITURES

#### Rental Leases

	2017
Total Rental Lease	
Rental of Land and Building	\$200,000
(11-000/999-262-441)	

#### Capital Lease Payable

The charter school is leasing furniture, cafeteria, and school equipment totaling \$357,019 under a three year capital lease. The following is a schedule of minimum lease payments under this capital lease, and the present value of the net minimum lease payments at June 30, 2017.

Year Ended June 30,	Amount
2018	\$ 139,767
2019	128,119
Total future minimum lease payments	\$ 267,886
Less: Amount Representing Interest	 (26,910)
Present Value of Net Minimum Lease Payments	\$ 240,976
Present Value of Net Minimum Lease Payments	\$ 240,976

## NOTE IV: PENSION PLANS

Substantially all the Board's employees participate in one of the two contributory, defined benefit public employee systems: the Teachers' Pension and Annuity Fund (TPAF) or the Public Employee's Retirement System (PERS) of New Jersey; or the Defined Contribution Retirement Program (DCRP).

## A. Public Employees' Retirement System (PERS)

## **Plan Description**

The State of New Jersey, Public Employees; Retirement System (PERS) is a cost-sharing multiple-employer defined benefit pension plan administered by the State of New Jersey, Division of Pensions and Benefits (the Division). For additional information about the PERS, please refer to the Division's Comprehensive Annual Financial Report (CAFR) which can be found at www.state.nj.us/treasury/pensions/annrpts.shtml.

## **Benefits Provided**

The vesting and benefit provisions are set by N.J.S.A. 43:15A. PERS provides retirement, death and disability benefits. All benefits vest after ten years of service, except for medical benefits, which vest after 25 years of service or under the disability provisions of PERS. The following represents the membership tiers for PERS:

Tier	Descriptions
1	Members who were enrolled prior to July 1, 2007
2	Members who were eligible to enroll on or after July 1, 2007 and prior to November 2, 2008
3	Members who were eligible to enroll on or after November 2, 2008, 2010 and prior to May 22, 2010
4	Members who were eligible to enroll on or after May 22, 2010 and prior to June 28, 2011
5	Members who were eligible to enroll on or after June 28, 2011

Service retirement benefits of 1/55<sup>th</sup> of final average salary for each year of service credit is available to Tiers 1 and 2 members upon reaching age 60 and to Tier 3 members upon reaching 62. Service retirement benefits of 1/60<sup>th</sup> of final average salary for each year of service credit is available to Tier 4 members upon reaching age 62 and to tier 5 members upon 65. Early retirement benefits are available to Tiers 1 and 2 members before reaching age 60, to Tiers 3 and 4 before age 62 with 25 or more years of service credit and Tier 5 with 30 more years of service credit before age 65.

## NOTE IV: PENSION PLANS (CONTINUED)

## **Benefits Provided (Continued)**

Benefits are reduced by a fraction of a percent for each month that a members retires prior to the age of which a member can receive full early retirement benefits in accordance with their respective tier. Tier 1 members can receive an unreduced benefit from age 50 to age 60 if they have at least 25 years of service. Deferred retirement is available to members who have at least 10 years of service credit and have not reached the service retirement age for the respective tier.

## Allocation Methodology and Reconciliation to Financial Statements

GASB Statement No. 68, Accounting and Financial Reporting for Pensions, requires participating employers in PERS to recognize their proportionate share of the collective net pension liability, collective deferred outflows of resources, collective deferred inflows of resources and collective pension expense. The employer allocation percentages presented in the schedule of employer allocations and applied to amounts presented in the schedule of pension amounts by employer are based on the ration of the contributions of an individual employer to the total contributions to PERS during the measurement period July 1, 2015 through June 30, 2016. Employer allocation percentages have been rounded for presentation purposes, therefore amounts presented in the schedule of pension amounts by employer may result in immaterial differences.

Although the Division administers one cost-sharing multiple-employer defined benefit pension plan, separate (sub) actuarial valuations are prepared to determine the actuarially determined contribution rate by group. Following this method, the measurement of the collective net pension liability, deferred outflows of resources, deferred inflows of resources, and pension expense are determined separately for each individual employer of the State and local groups of the plan.

To facilitate the separate (sub) actuarial valuations, the Division maintains separate accounts to identify additions, deductions, and fiduciary net position applicable to each group. The allocation percentages presented for each group in the schedule of employer allocations are applied to amounts presented in the schedule of pension amounts by employer. The allocation percentages for each group as of June 30, 2016 are based on the ratio of each employer's contributions to total employer contributions of the group for the fiscal year ended June 30, 2016.

## NOTE IV: PENSION PLANS (CONTINUED)

# Allocation Methodology and Reconciliation to Financial Statements (Continued)

The contribution policy for PERS is set by N.J.S.A. 43:15A and requires contributions by active members and contributing employers. State legislation has modified the amount that is contributed by the State. The state's pension contributions is based on an actuarially determined amount, which includes the employer portion of the normal cost and an amortization of the unfunded accrued liability. Funding for noncontributory group insurance benefits is based on actual claims paid. For fiscal year 2016, the State's pension contribution was less than the actuarial determined amount.

The local employers' contribution amounts are based on an actuarially determined rate, which includes the normal cost and unfunded accrued liability. Chapter 19, P.L. 2009 provided an option for local employers of PERS to contribute 50% of the normal and accrued liability contribution amounts certified for payments due in State fiscal year 2009. Such employers will be credited with the full payment amounts certified for payments due not be included in their unfunded liability will be paid by the employer in level annual payments over a period of 15 years beginning with the payments due in the fiscal year ended June 30, 2012 and will be adjusted by the rate of return on the actuarial value of assets.

The actuaries will determine the unfunded liability of those retirement systems, by employer, for the reduced normal and accrued liability contributions provided under this law. This unfunded liability will be paid by the employer in level annual payments over a period of 15 years beginning with the payments due in the fiscal year ended June 30, 2012 and will be adjusted by the rate of return on the actuarial value of assets. There were no charter School contributions to PERS fiscal year 2017.

# <u>Pension Liabilities Pension Expense, and Deferred Outflows of</u> Resources and Deferred Inflows of Resources Related to Pensions

At June 30, 2017, the Charter School did not report a liability for its proportionate share of the net pension liability.

For the fiscal year ended June 30, 2016, the Charter School recognized no pension expense. At June 30, 2016, the Charter School reported no deferred outflows of resources and deferred related to pensions from the following sources.

## NOTE IV: PENSION PLANS (CONTINUED)

## **Actuarial Assumptions**

Pre-retirement mortality rates were based on the RP-2000 Employees Preretirement Mortality Table for male and female active participants. For State employees, mortality tables are set back 4 years for males and addition, the tables provide for future improvements in mortality from the base year of 2013 using a generational approach based on the plan actuary's modified MP-2014 projection scale. Post-retirement mortality rates were based on the RP-2000 Combines Healthy male and Female Mortality Tables (set back 3 years for males and set forward 1 year for females).

The actuarial assumptions used in the July 1, 2015 valuation were based on the results of an actuarial experience study for the period July 1, 2011 to June 30, 2014. It is like that future experience will not exactly conform to these assumptions. To the extent that actual experience deviates from these assumptions, the emerging liabilities may be higher or lower than anticipated. The more the experience deviates, the larger the impact on future financial statements.

## **Long Term Expected Rate of Return**

In accordance with State statute, the long-term expected rate of return on plan investments (7.66% at June 30, 2016) is determined by the State Treasurer, after consultation with the Directors of the Division of Investment and Division of Pensions and Benefits, the board of trustees and the actuaries. The long term expected future real rates of return (expected returns, net of pension plan investments expense and inflation) are developed for each major asset class. These ranges are combined to produce the long-term expected rate of return by weighing the expected future real rates of return by the target asset allocation percentage and by adding expected inflation. Best estimates of arithmetic rates of return for each major asset class included in PERS's target asset allocation as of June 30, 2016 are summarized in the following table:

## NOTE IV: <u>PENSION PLANS (CONTINUED)</u>

## Long Term Expected Rate of Return (Continued)

Asset Class	Target Allocation	Long Term Expected Real Rate of Return
Cash	5.00%	0.87%
Core Bonds	1.50%	1.74%
Intermediate-Term Bonds	8.00%	1.79%
Mortgage	2.00%	1.67%
High Yield Bonds	2.00%	4.56%
Inflation-Indexed Bonds	1.50%	3.44%
Broad U.S. Equities	26.00%	8.53%
Developed Foregn Equities	13.25%	6.83%
Emerging Market Equities	6.50%	9.95%
Private Equity	9.00%	12.40%
Hedge Funds/Absolute Return	12.50%	4.68%
Real Estate (Property)	2.00%	6.91%
Commodities	0.50%	5.45%
Global Debt ex US	5.00%	-0.25%
REIT	5.25%	5.63%

#### **Discount Rate**

The discount rate used to measure the total pension liability was 3.98% as of June 30, 2016. The single blended discount rate was based on the longterm expected rate of return on pension plan investment of 7.65% and a municipal bond rate of 2.85% as of June 30, 2016 based on the Bond Buyer Go 20-Bond Municipal Bond index, which includes tax-exempt general obligation municipal bonds with an average rating of AA/Aa or higher. The projection of cash flows used to determine the discount rate assumed that contributions from plan members will be made at the current member rates and that contributions from employers will be made based on the contributions rate in the most recent fiscal year. The State employer contributed 30% of the actuarially determined contributions and the local employers contributed 100% of their actuarially determined contributions. Based on those assumptions, the plan's fiduciary net position was projected to be available to make projected future benefit payments of current plan investments was applied to projected benefit payment through 2034 and the municipal bond rate was applied to projected benefit payments after the date in determining the total pension liability.

## NOTE IV: <u>PENSION PLANS (CONTINUED)</u>

# <u>Sensitivity of the Charter School's Proportionate Share of the Net Pension Liability to Changes in the Discount Rate</u>

The Charter School's proportionate share of the collective net pension liability as of June 30, 2016 calculated using the discount rate as disclosed below, as well as what the Charter School's proportionate share of the net pension liability would be if it were calculated using a discount rate that is 1 percentage point lower or 1 percentage point higher than the current rate: The charter school has not yet been assigned a proportionate share of the net pension liability therefore the tables below are illustrational only.

	1%	Current	1%
	Decrease	Discount Rate	Increase
	(2.98%)	(3.98%)	(4.98%)
Charter School's proportionate share of the Net			
Pension Liability	\$ -	- \$ -	\$ -
Fiscal	Year Ended June 30	), 2015	
	1%	Current	1%
	1% Decrease	Current Discount Rate	1% Increase
Charter School's proportionate share of the Net	Decrease	Discount Rate	Increase

# NOTE IV: PENSION PLANS (CONTINUED)

## Pension Plan Fiduciary Net Position

Detailed information about the pension plan's fiduciary net position is available in the separately issued PERS financial statements.

## B. Teacher's Pension Annuity Fund (TPAF)

# Pension Description

The State of New Jersey, Teacher's Pension and Annuity Fund (TPAF), is a cost-sharing multiple-employer defined benefit pension plan with a special funding situation, by which the State of New Jersey (the State) is responsible fund 100% of the employer contributions, excluding any local employer early retirement incentive (ERI) contributions. The TPAF is administered by the

# NOTE IV: PENSION PLANS (CONTINUED)

# **Pension Description (Continued)**

State of New Jersey Division of Pensions and Benefits (the Division). For additional information about the TPAF, please refer to the Division's Comprehensive Annual Financial Report (CAFR) which can be found at <a href="https://www.state.nj.us/treasury/pensions/annrpts.shtml">www.state.nj.us/treasury/pensions/annrpts.shtml</a>.

# **Benefit Provided**

The vesting and benefit provision are set by N.J.S.A. 18A:66. TPAF provides retirement, death and disability benefits. All benefits vest after ten years of service, except for medical benefits, which vest after 25 years of service or under the disability provisions of TPAF. Members are always fully vested for their own contributions and, after three years of service credit, become vested of 2% of related interest earned on the contributions. In the case of death before retirement, member's beneficiaries are entitled to full interest credited to the member's accounts. The following represents the membership tiers for TPAF:

Tier	Descriptions
1	Members who were enrolled prior to July 1, 2007
2	Members who were eligible to enroll on or after July 1, 2007 and prior to November 2, 2008
3	Members who were eligible to enroll on or after November 2, 2008, 2010 and prior to May 22, 2010
4	Members who were eligible to enroll on or after May 22, 2010 and prior to June 28, 2011
5	Members who were eligible to enroll on or after June 28, 2011

Service retirement benefits of 1/55<sup>th</sup> of final average salary for each year of service credit is available to Tier 1 and 2 members upon reaching age 60 and to Tier 3 members upon reaching 62. Service retirement benefits of 1/60<sup>th</sup> of final average salary for each year of service credit is available to Tier 4 members upon reaching age 62 and to Tier 5 members upon 65. Early retirement benefits are available to Tier 1 and 2 members before reaching age 60, to Tier 3 and 4 before age 62 with 25 or more years of service credit and Tier 5 with 30 or more years of service credit before age 65. Benefits are reduced by a fraction of a percent for each month that a member retires prior to the age of which a member can receive full early retirement benefits in accordance with their respective tier. Deferred retirement is available to members who have at least 10 years of service credit and have not reached the service retirement age for the respective tier.

# NOTE IV: PENSION PLANS (CONTINUED)

#### **Allocation Methodology**

GASB Statement No. 68, Accounting and Financial Reporting for Pensions, requires participating employers in TPAF to recognize their proportionate share of the collective net pension liability, collective deferred outflows of resources, collective deferred inflows in resources and collective pension expense excluding that attributable to employer-paid member contributions. The employer and nonemployer allocation percentages presented in the schedule of employer and nonemployer allocations and applied to amounts presented in the schedule of pension amounts by employer and nonempoyer are based on the ratio of the State's actual contributions made as an employer and nonemployer adjusted for unpaid early retirement incentives to total contributions to TPAF during the year ended June 30, 2016. Employer and nonemployer allocation percentages have been rounded for presentation purposes, therefore amounts presented in the schedule of pension amounts by employer and nonemployer may result in immaterial differences.

The contributions policy for TPAF is set by N.J.S.A. 18A:66 and requires contributions by active members and contributing employers. State legislation has modified the amount that is contributed by the State. The State's pension contribution is based on an actuarially determined amount, which includes the employer portion of the normal cost and an amortization of the unfunded accrued liability. Funding for noncontributory group insurance benefits is based on actual claims paid. For fiscal year 2016, the State's pension contribution was less than the actuarial determined amount.

#### **Special Funding Situation**

The employer contributions for local participating employers are legally required to be funded by the State in accordance with N.J.S.A. 18:66-33. Therefore, these local participating employers are considered to be in a special funding situation as defined by GASB Statement No. 68 and the State is treated as a nonemployer contributing entity. Since the local participating employers do not contribute directly to the plan (except for employer specific finance amounts), there is no net pension liability or deferred outflows or inflows to report in the financial statements of the local participating employers. However, the notes to the financial statements of the local participating employers must disclose the portion of the nonemployer contribution was less than the actuarial determined amount.

This note discloses the portion of the Charter School total proportionate share of the net pension liability that is associated with the Charter School. During the fiscal year ended 2017, the State of New Jersey did not make a contribution to the TPAF for normal pension benefits on behalf of the Charter School, which is less than the contractually required contribution of \$0.

# NOTE IV: PENSION PLANS (CONTINUED)

# <u>Pension Liabilities, Pension Expense, and Deferred Outflows of</u> Resources and Deferred Inflows of Resources Related to Pensions

As June 30, 2017, the State's proportionate share of the net pension liability associated with the Charter School was \$0 as of June 30, 2016.

For the fiscal year ended June 30, 2016, the State recognized pension expense on behalf of the Charter School in the amount of \$0 and the Charter School recognized pension expense and revenue for that same amount in the fiscal year ended June 30, 2017 financial statements.

The State reported collective deferred outflows of resources and deferred inflows of resources related to pensions from the following sources:

	Deferred Outflows of Resources	Deferred Inflows of Resources
Changes in Assumptions	\$ 15,702,750,875	\$ -
Difference Between Expected and Actual Experience	277,221,464	-
Changes in Proportion and differences between employer contributions and proportionate share of contributions	1,434,728,663	134,532,594
Net Difference Between Projected and Actual Investment Earnings on Pension Plan Investments		
	\$ 17,414,701,002	\$ 134,532,594

The \$17,414,701,002 reported as deferred outflows of resources related to pensions resulting from changes in assumptions will be amortized over a period of 8.5 years. The \$134,532,594 reported as a deferred inflow of resources resulting from the difference between projected and actual.

# NOTE IV: PENSION PLANS (CONTINUED)

Pension Liabilities, Pension Expense, and Deferred Outflows of Resources and Deferred Inflows of Resources Related to Pensions (Continued)

Fiscal Year	
Ending June 30,	Total
2017	\$ 2,538,535,636 2,538,535,636
2019	2,973,844,781
2020	2,781,202,718
2021 Thereafter	2,349,347,527 4,098,702,110
Thereafter	4,030,702,110
	\$ 17,280,168,408

# **Actuarial Assumptions**

The total pension liability for the June 30, 2016 measurement date was determined by an actuarial valuation as of July 1, 2015 which was rolled forward to June 30, 2016. This actuarial valuation used the following actuarial assumptions, applied to all periods in the measurement.

Inflation Rate 2.50%

Salary Increases:

2012-2021 Varies based on experience Thereafter Varies based on experience

Investment Rate of Return 7.65%

Pre-retirement, post-retirement and disabled mortality rates were based on the experience of TPAF members reflecting mortality reflecting mortality improvement on a generational basis based on a 60-year average of Social Security data from 1953 to 2013.

The actuarial assumptions used in the July 1, 2015 valuation were based on the results of an actuarial experience study for the period July 1, 2012 to June 30, 2015.

# NOTE IV: PENSION PLANS (CONTINUED)

#### **Long Term Expected Rate of Return**

In accordance with State statute, the long-term expected rate of return on plan investments (7.65% at June 30, 2016) is determined by the State Treasurer, after consultation with the Directors of the Division of Investment and Division of Pensions and Benefits, the board of trustees and the actuaries. The long-term expected rate of return was determined using a building block method which best-estimate ranges of expected future real rates of return (expected returns, net of pension plan investment expense and inflation) are developed for each major asset class. These ranges are combined to produce the long-term expected rate of return by weighting the expected future real rates of return by the target asset allocation percentage and by adding expected inflation. Best estimates of arithmetic real rates of return for each major asset class included in TPAF's target asset allocation as of June 30, 2016 are summarized in the following table:

		Long-Term
		Expected Real
	Target	Rate of
Asset Class	Allocation	Return
US Cash	5.00%	0.39%
US Government Bonds	1.50%	1.28%
US Credit Bonds	13.00%	2.76%
US Mortgages	2.00%	2.38%
US Inflation-Indexed Bonds	1.50%	1.41%
US High Yield Bonds	2.00%	4.70%
U.S. Equity Markets	26.00%	5.14%
Foreign Developed Equity	13.25%	5.91%
Emerging Market Equities	6.50%	8.16%
Private Real Estate Property	5.25%	3.64%
Timber	1.00%	3.86%
Farmland	1.00%	4.39%
Private Equity	9.00%	8.97%
Commodities	0.50%	2.87%
Hedge Funds- Multi Strategy	5.00%	3.70%
Hedge Funds- Equity Hedge	3.75%	4.72%
Hedge Funds- Distressed	3.75%	3.49%

#### Pension Plan Fiduciary Net Position - TPAF

Detailed information about the TPAF's fiduciary net position is available in the separately issued TPAF financial statements.

# NOTE IV: PENSION PLANS (CONTINUED)

# C. <u>Defined Contribution Retirement Program (DCRP)</u>

Prudential Financial jointly administers the DCRP investments with the NJ Division of Pensions and Benefits. If an employee is ineligible to enroll in the PERS or TPAF, the employee may be eligible to enroll in the DCRP. DCRP provides eligible members with a tax-sheltered, defined contribution retirement benefit, along with life insurance and disability coverage. Vesting is immediate upon enrollment for members of the DCRP.

The State of New Jersey, Department of the Treasury, Division of Pensions and Benefits, issues publicly available financial reports that include the financial statements and required supplementary information of the DCRP. The financial reports may be obtained by writing to the State of New Jersey, Department of the Treasury, Division of Pensions and Benefits, PO Box 295, Trenton, New Jersey 08625-0295.

The contribution policy is set by the New Jersey Statutes and, in most retirement systems, contributions are required by active members and contributing employers. Plan member and employer contributions may be amended by the State of New Jersey regulation. Employers are required to contribute at an actuarially determined rate. Employee contributions are based on percentages of 5.50% for DCRP of employees' annual compensation, as defined. The expanded under the provisions of Chapter 89, P.L. 2008. Employee contributions for DCRP are matched by a 3% employer contribution.

The actuarially determined employer contribution includes funding for costof-living adjustments and noncontributory death benefits, and post-retirement medical premiums.

For DCRP, the Charter School recognized no pension expense for the fiscal year ended June 30, 2017. There were no employee contributions to DCRP for the fiscal year ended June 30, 2017.

#### NOTE V: <u>POST-RETIREMENT BENEFITS</u>

P.L. 1987, c.384 and P.L. 1990, c.6 required Teachers' Pensions and Annuity Fund (TPAF) and the Public Employees' Retirement System (PERS), respectively, to fund post-retirement medical benefits for those state employees who retire after accumulating 25 years of credited service or on a disability retirement. P.L. 2007, c.103 amended the law to eliminate the funding of post-retirement medical benefits through the TPAF and PERS. It

#### NOTE V: <u>POST-RETIREMENT BENEFITS (CONTINUED)</u>

created separate funds outside of the pension plans for the funding and payment of post-retirement medical benefits for retired state employees and retired educational employees. As of June 30, 2016, there were 110,512 retirees receiving post-retirement medical benefits, and the State contributed \$1.37 billion on their behalf. The cost of these benefits is funded through contributions by the State in accordance with P.L. 1994, c.62. Funding of post-retirement medical benefits changed from a prefunding basis to a pay-as-you-go basis beginning in Fiscal Year 1994.

The State is also responsible for the cost attributable to P.L. 1992 c.126, which provides employer paid health benefits to members of PERS and the Alternate Benefit Program (APB) who retired from a board of education or county college with 25 years of service. The State paid \$231.2 million toward Chapter 126 benefits for 20,045 eligible retired members in Fiscal Year 2016.

The School Employees Health Benefits Program (SEHBP) Act is found in New Jersey Statutes Annotated, Title 52, Article 17.25 et. seq. Rules governing the operation and administration of the program are found in Title 17, Chapter 9 of the New Jersey Administrative Code. The State of New Jersey Division of Pensions and Benefits issues a publicly available financial report that includes financial statements and required supplementary information for SEHBP. That report may be obtained from the Treasury website at:

http://www.nj.gov/treasury/pensions/pdf/financial/2015divisioncombined.pdf

#### NOTE VI: RISK MANAGEMENT

The Charter School is exposed to various risks of loss related to torts; theft of, damage to, and destruction of assets; errors and omissions; injuries to employees; and natural disasters.

The Charter School is a member of the New Jersey School Boards Association Insurance Group, Educational Risk and Insurance Consortium (the Consortium). The Consortium is both an insured and self-administered group of school districts established for the purpose of providing certain low-cost workers' compensation, employees' liability, automobile and equipment liability, general liability and boiler and machinery insurance coverage for member school districts in order to keep local property taxes at a minimum. The Charter School pays an annual assessment to the Consortium and should it be determined that payments received by the Consortium are

# NOTE VI: RISK MANAGEMENT (CONTINUED)

deficient, additional assessments may be levied. Additionally, the Consortium maintains a contract of excess insurance with a commercial reinsuror to secure the payment of benefits.

The Charter School continues to carry commercial insurance coverage for all other risks of loss, including health and accident insurance. Settled claims resulting from these risks have not exceeded commercial coverage in any of the past three fiscal years.

# New Jersey Unemployment Compensation Insurance

The Charter School has elected to fund its New Jersey Unemployment Compensation Insurance under the "Benefit Reimbursement Method." Under this plan, the Charter School is required to reimburse the New Jersey Unemployment Trust Fund for benefits paid to its former employees and charged to its account with the State. The Charter School is billed quarterly for amounts due to the State.

# NOTE VII: <u>DETAILED DISCLOSURE REGARDING FUND EQUITY</u>

#### General Fund

General Fund balance at June 30, 2017, is \$612,744 and unassigned.

#### NOTE VIII: SUBSEQUENT EVENTS

The Hudson Arts and Science Charter School's management has informed us that there are no significant events that need to be disclosed after the balance sheet date through the date of audit.

REQUIRED SUPPLEMENTARY INFORMATION – PART II

SECTION C – BUDGETARY COMPARISON SCHEDULE

General Fund Budgetary Comparison Schedule For the Fiscal Year Ended June 30, 2017 (Initial Year)

	Original Budget	Budget Transfers	Final Budget	Actual	Variance Final to Actual
REVENUES:					
Local Levy Budget: Equalization Aid Local Share-Charter School Aid	\$ 1,881,167	\$ 211,163	\$ 2,092,330	\$ 2,092,330	\$ -
Total Local Levy Budget	1,881,167	211,163	2,092,330	2,092,330	
Categorical Aid: Equalization Aid State Share-Charter School Aid Special Education Categorical Aid Security Aid Other State Aid	1,894,821 220,997 58,692	(403,942) (139,858) (24,781) 118,920	1,490,879 81,139 33,911 118,920	1,490,879 81,139 33,911 118,920	
Total Categorical Aid	2,174,510	(449,661)	1,724,849	1,724,849	
Revenues From Other Sources: Tuition Miscellaneous Revenue On-Behalf TPAF(Non-Budget) Social Security Payments	43,200	(32,144)	11,056	88,508 11,096 97,994	88,508 40 97,994
Total Revenues From Other Sources	43,200	(32,142)	11,058	197,600	186,542
Total Revenues	4,098,877	(270,640)	3,828,237	4,014,779	186,542
EXPENDITURES: Instruction: Salaries of Teachers Other Salaries for Instruction Purchased Prof/Tech Services Other Purchased Services General Supplies	1,264,495 101,896 13,000 43,684 337,321	47,059 (6,806) (4,676) (22,259) (12,199)	1,311,554 95,090 8,324 21,425 325,122	1,215,685 92,692 3,719 8,975 233,188	95,869 2,398 4,605 12,450 91,934
Miscellaneous	43,000	(26,345)	16,655	16,340	315
Total Instruction	1,803,396	(25,226)	1,778,170	1,570,599	207,571
Administration: Salaries - General Administration Salaries of Secretarial/Clerical Assistants Total Benefits Cost Purchases Prof/Tech Services Communications/Telephone Supplies and Materials Miscellaneous Expenses	81,750 109,957 393,651 419,234 17,030 12,000 8,500	10,000 (82,173) (70,817) 13,000 (645)	81,750 119,957 311,478 348,417 30,030 11,355 8,500	81,750 114,096 245,629 290,915 26,643 11,335 6,347	5,861 65,849 57,502 3,387 20 2,153
Total Administration	1,042,122	(130,635)	911,487	776,715	134,772

General Fund Budgetary Comparison Schedule For the Fiscal Year Ended June 30, 2017 (Initial Year)

	Original Budget		Budget Transfers			Final Budget	Actual		Variance Final to Actual	
(Continued from Prior Page)										
Support Services:										
Salaries	\$	262,861	\$	3,106	\$	265,967	\$	257,371	\$	8,596
Purchased Prof/Ed Services		79,100		(23,504)		55,596		46,007		9,589
Purchased Prof/Tech Services		9,160		(2,336)		6,824		1,558		5,266
Maintenance Services		65,400		36,235		101,635		91,827		9,808
Rental of Land and Buildings		215,000		(15,000)		200,000		200,000		
Other Purchased Services		13,200		-		13,200		13,200		
Transportation-Other Than To/From School		25,000		(5,364)		19,636		10,648		8,988
Insurance for Property, Liability and Fidelity		41,369		355		41,724		41,724		
Supplies and Materials		41,000		21,762		62,762		59,351		3,411
Energy Costs (Heat and Electricity)		45,696		24,429		70,125		70,125		
Travel		1,000		-		1,000				1,000
Miscellaneous Expenses		15,000		(4,971)		10,029		4,429		5,600
Total Support Services		813,786		34,712		848,498		796,240		52,258
Capital Outlay:										
Miscellaneous Expenses		209,954		(21,000)		188,954		94,479		94,475
Wildelianeous Expenses		200,004		(21,000)		100,004		04,470		04,470
Total Capital Outlay		405,607		(35,304)		370,303		160,487		209,816
On-Behalf TPAF (Non-Budgeted) Social Security Payments								97,994		(97,994)
Total Expenditures		4,064,911		(156,453)		3,908,458		3,402,035		506,423
Excess (Deficiency) of Revenues Over (Under) Expenditures		33,966		(114,187)		(80,221)		612,744		692,965
FUND BALANCE, JULY 1								-		
FUND BALANCE, JUNE 30	\$	33,966	\$	(114,187)	\$	(80,221)	\$	612,744	\$	692,965
Recapitulation of Excess (Deficiency) of Revenues Over (Under) Expenditures		00.05	•	(44445=`		(00.05.)	•	242 = : :	•	
Budgeted Fund Balance	\$	33,966	\$	(114,187)	\$	(80,221)	\$	612,744	\$	692,965
Total	\$	33,966	\$	(114,187)	\$	(80,221)	\$	612,744	\$	692,965

Special Revenue Fund
Budgetary Comparison Schedule
For the Fiscal Year Ended June 30, 2017
(Initial Year)

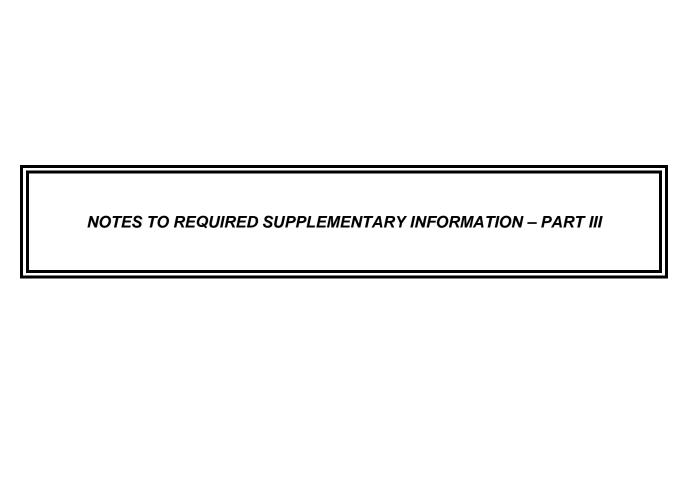
	Original Budget		Budget ransfers	 Final Budget	Actual	Variance Final to Actual	
REVENUE SOURCES: Intermediate Federal	\$ 68,000 325,000	\$	5,673 69,348	\$ 73,673 394,348	\$ 73,673 394,348	\$	-
Total Revenues	 393,000		75,021	 468,021	 468,021		
EXPENDITURES: Instruction: Salaries			15,666	15,666	15,666		
Other Salaries for Instruction			96,916	96,916	96,916		
Purchased Prof/Tech Services	4 000		1,530	1,530	1,530		
Other Purchased Services General Supplies	1,993 67,169		- (43,102)	1,993 24,067	1,993 24,067		-
General Supplies	 07,109	-	(43,102)	 24,007	 24,007	-	
Total Instruction	 69,162		71,010	 140,172	 140,172		
Support Services:							
Salaries	95,840			95,840	95,840		
Personal Services - Employee Benefits	6,501		13,057	19,558	19,558		
Purchased Technical Services	65,177		4,462	69,639	69,639		
Other Purchased Prof/Tech Services	50,046			50,046	50,046		
Other Purchased Services	76,746		(951)	75,795	75,795		
Supplies and Materials	 12,543		(1,706)	 10,837	 10,837		
Total Support Services	306,853		14,862	321,715	321,715		
5 11 A 1 A 1 A 1 A 1 A 1 A 1 A 1 A 1 A 1							
Facilities Acquisition and Construction Services: Instructional Equipment	 21,357		(15,223)	 6,134	 6,134		
Total Facilities Acquisition and Construction Services	 21,357		(15,223)	 6,134	 6,134		
Total Expenditures	 397,372		70,649	 468,021	 468,021		-
Excess (Deficiency) of Revenues Over (Under) Expenditures	\$ (4,372)	\$	4,372	\$ -	\$ 	\$	-

NOTES TO THE REQUIRED SUPPLEMENTAL INFORMATION

Required Supplementary Information Budgetary Comparison Schedule Note to RSI Fiscal Year Ended June 30, 2017 (Initial Year)

# Note A - Explanation of Differences between Budgetary Inflows and Outflows and GAAP Revenues and Expenditures

	General Fund	Special Revenue Fund		
Sources/Inflows of Resources Actual amounts (budgetary) "revenues" from the budgetary comparison schedules	[C-1] \$ 4,014,779 [C-2]	\$ 468,021		
Difference - Budget to GAAP Grant accounting budgetary basis differs from GAAP in that encumbrances are recognized as expenditures, and the related revenue is recognized				
Total revenues as reports on the statement of revenues, expenditures and changes in fund balance - governmental funds.	[B-2] <u>\$ 4,014,779</u> [B-2]	\$ 468,021		
Uses/Outflows of resources Actual amounts (budgetary basis) "total outflows" from the budgetary comparison schedule	[C-1] \$ 3,402,035 [C-2]	\$ 468,021		
Differences - Budget to GAAP: Encumbrances for supplies and equipment ordered but not received are reported in the year the order is placed for budgetary purposes, but in the year the supplies are received for financial accounting purposes.				
Total expenditures as reported on the statement of revenues, expenditures and changes in fund balances - governmental funds.	[ <b>B-2</b> ] <u>\$ 3,402,035</u> [ <b>B-2</b> ]	\$ 468,021		



# HUDSON ARTS AND SCIENCE CHARTER SCHOOL NOTES TO REQUIRED SUPPLEMENTARY INFORMATION PUBLIC EMPLOYEES RETIREMENT SYSTEM FOR FISCAL YEAR ENDED JUNE 30, 2017

# A. Benefit Changes

There were none.

# B. Changes in Assumptions

The discount rate changed from 5.39% as of June 30, 2015 to 4.90% as of June 30, 2016 in accordance with Paragraph 44 of GASB Statement No. 67.

# HUDSON ARTS AND SCIENCE CHARTER SCHOOL NOTES TO REQUIRED SUPPLEMENTARY INFORMATION TEACHER'S PENSION AND ANNUITY FUND FOR FISCAL YEAR ENDED JUNE 30, 2017

# A. Benefit Changes

There were none.

# B. Changes in Assumptions

The discount rate changed from 4.68 % as of June 30, 2015 to 4.13% as of June 30, 2016 in accordance with Paragraph 44 of GASB Statement No. 67.

OTHER SUPPLEMENTAL INFORMATION

# SECTION E - SPECIAL REVENUE FUND

The Special Revenue Fund is used to account for the proceeds of specific sources (other than expandable trusts or major capital projects) that are legally restricted to expenditures for specific purposes.

HUDSON ARTS AND SCIENCE CHARTER SCHOOL
Special Revenue Fund
Combining Schedule of Program Revenues and Expenditures - Budgetary Basis
For the Fiscal Year Ended June 30, 2017
(Initial Year)

	F	Local Projects estricted		NCLB Title I		I.D.E.A. Part B	7	NCLB Other Title II Fede Part A Proje		al Grand	
REVENUE SOURCES: Intermediate Federal	\$	73,673	\$	70,339	\$	- 59,992	\$	- 345	\$ - 263,672	\$	73,673 394,348
Total Revenues		73,673		70,339		59,992		345	263,672		468,021
EXPENDITURES: Instruction: Salaries				15,666					27,840		43,506
Other Salaries for Instruction				41,187		55,729			27,840		96,916
Purchased Prof/Tech Services				1,530		-			-		1,530
Other Purchased Services						-			1,993		1,993
General Supplies			-		-				24,067		24,067
Total Instruction		-		58,383		55,729			53,900		168,012
Support Services: Salaries Personal Services - Employee Benefits Other Purchased Prof/Tech Services Purchased Property Services		68,000 5,673		7,494 4,462		4,263			2,128 65,177 50,046		68,000 19,558 69,639 50,046
Other Purchased Services								345	75,450		75,795
Supplies and Materials									10,837		10,837
Total Support Services		73,673		11,956		4,263		345	203,638		293,875
Facilities Acquisition and Construction Services: Instructional Equipment									6,134		6,134
Total Facilities Acquisition and Construction Services									6,134		6,134
Total Expenditures		73,673		70,339		59,992		345	263,672		468,021
Total Outflows		73,673		70,339		59,992		345	263,672		468,021
Excess (Deficiency) of Revenues Over (Under) Expenditures	\$		\$	-	\$		\$	_	\$ -	\$	

#### **SECTION G – PROPRIETARY FUNDS**

Proprietary Funds are used to account for operations that are financed and operated in a manner similar to private business enterprises – where the intent of the district's board is that the costs of providing goods or services be financed through user charges.

Food Services Fund – The fund provides for the operation of food services in all schools within the school district.

THIS SECTION HAS ALREADY BEEN INCLUDED IN STATEMENTS B-4, B-5, AND B-6.

#### SECTION H - FIDUCIARY FUNDS

Fiduciary Funds are used to account for funds received by the school for a specific purpose.

Unemployment Insurance Compensation Trust Fund – This expendable trust fund is used to account for deduction from employee's salaries which are utilized to pay unemployment compensation claims as they arise.

Agency Funds are used to account for assets held by the school district as an agent for individuals, private organizations, other governments and/or other funds.

Student Activity Fund – This agency fund is used to account for student funds held at the schools.

Payroll Fund – this agency fund is used to account for payroll transactions of the school district.

Fiduciary Funds
Combining Statement of Fiduciary Net Position
As of June 30, 2017
(Initial Year)

					Α	gency				
	Payroll Agency		F	Net Payroll	Student Activities		GUDPA Account		Д	Total gency Fund
ASSETS:										
Cash and Cash Equivalents	\$	331	\$	2,000	\$	2,864	\$	35	\$	5,230
Total Assets	\$	331	\$	2,000	\$	2,864	\$	35	\$	5,230
LIABILITIES: Interfund Accounts Payable Accounts Payable	\$	331	\$	2,000	\$	50 159	\$	-	\$	2,381 159
Miscellaneous Expenses Due to Student Activity						2,655		35		35 2,655
Total Liabilities	\$	331	\$	2,000	\$	2,864	\$	35	\$	5,230

Fiduciary Funds
Student Activity Agency Fund
Schedule of Receipts and Disbursements
For the Fiscal Year Ended June 30, 2017
(Initial Year)

	Bala July 1,		A	dditions	D	eletions	alance 30, 2017
ASSETS: Cash and Cash Equivalents	\$		\$	21,550	\$	18,686	\$ 2,864
Total Assets	\$		\$	21,550	\$	18,686	\$ 2,864
LIABILITIES: Interfund Accounts Payable Accounts Payable Due to Student Activity	\$	-	\$	50 159 21,341	\$	- 18,686	\$ 50 159 2,655
Total Liabilities	\$		\$	21,550	\$	18,686	\$ 2,864

Fiduciary Funds
Payroll Agency Fund
Schedule of Receipts and Disbursements
For the Fiscal Year Ended June 30, 2017
(Initial Year)

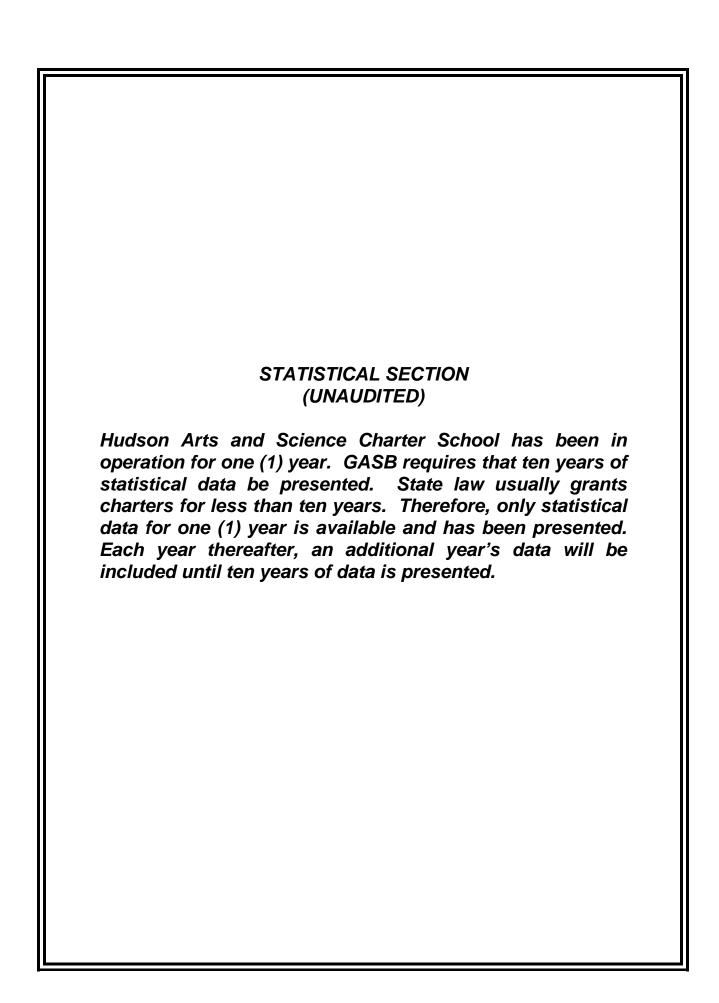
	 lance 1, 2016	 Additions	 Deletions	lance 30, 2017
ASSETS: Cash and Cash Equivalents	\$ 	\$ 743,637	\$ 743,306	\$ 331
Total Assets	\$ -	\$ 743,637	\$ 743,306	\$ 331
LIABILITIES: Interfund Accounts Payable Payroll Deductions and Withholdings	\$ -	\$ 331 743,306	\$ - 743,306	\$ 331 -
Total Liabilities	\$ 	\$ 743,637	\$ 743,306	\$ 331

# **SECTION I – LONG-TERM DEBT SCHEDULES**

The Long-Term Debt Schedules are used to reflect the outstanding principal balances of the general long-term liabilities of the School District. This includes serial bonds outstanding, obligations under capital leases, and early retirement program.

HUDSON ARTS AND SCIENCE CHARTER SCHOOL Schedule of Notes Payable June 30, 2017

	Date of Issue	Amount of Issue	Interest Rate	Balance June 30, 2016		lssued		Retired	Jun	Balance June 30, 2017
7/1/16	(0	N/A	10.76%	· &	↔	357,019	↔	116,043	<del>⇔</del>	240,976
				\$	₩	357,019	\$	116,043	\$	240,976



# Hudson Arts and Science Charter School Statistical Section

J series

#### Contents

#### **Financial Trends**

These schedules contain trend information to help the reader understand how the charter school's financial performance and well-being have changed over time.

#### Revenue Capacity (Not Applicable To Charter School)

These schedules contain information to help the reader assess the district's most significant local revenue source, the property tax.

#### **Debt Capacity**

These schedules present information to help the reader assess the affordability of the charter school's current levels of outstanding debt and the charter school's ability to issue additional debt in the future.

#### **Demographic and Economic Information**

These schedules offer demographic and economic indicators to help the reader understand the environment within which the charter school's financial activities take place.

#### **Operating Information**

These schedules contain service and infrastructure data to help the reader understand how the information in the charter school's financial report relates to the services the district provides and the activities it performs.

**Sources:** Unless otherwise noted, the information in these schedules is derived from the comprehensive annual financial reports (CAFR) for the relevant year. The charter school implemented GASB Statement 34 in the fiscal year ending June 30, 2008; schedules presenting charter school-wide information include information beginning in that year.



Net Position by Component (Accrual Basis of Accounting) (Unaudited) Last Fiscal Year (Initial Year)

Cay componental Activities	2017
Governmental Activities	
Net Investment in Capital Assets	\$ -
Unassigned (Deficit)	597,782
Total Governmental Activities Net Position (Deficit)	\$ 597,782
Business-Type Activities Unassigned Total Business-Type Activities Net Position	\$ 28,078 28,078
Charter School-wide	
Net Investment in Capital Assets	\$ -
Unassigned	625,860
Total Charter School Net Position	\$ 625,860

**Source: Comprehensive Annual Financial Report** 

Changes in Net Position
(Accrual Basis of Accounting)
(Unaudited)
Last Fiscal Year
(Initial Year)

	2017
Expenses	
Governmental Activities:	Ф 4 000 00E
Instruction Administration	\$ 1,699,885
Administration Support Services	927,782 1,132,272
Capital Outlay	125,079
Total Governmental Activities Expenses	3,885,018
Total Covernmental / totavitics Expenses	
Business-Type Activities:	
Food Service	134,719
Total Business-Type Activities Expenses	134,719
Total Charter School Expenses	\$ 4,019,737
Day was Day and	
Program Revenues Governmental Activities:	
Operating Grants and Contributions	\$ 81,139
Total Governmental Activities Program Revenues	\$ 81,139 81,139
Total Governmental Activities i Togram Nevenues	01,139
Business-Type Activities:	
Charges for Services	16,942
Operating Grants and Contributions	145,855
Total Business-Type Activities Program Revenues	162,797
	\$ 243,936
Not /Franco//Parague	
Net (Expense)/Revenue	Ф (2.002.0 <b>7</b> 0)
Governmental Activities	\$ (3,803,879)
Business-Type Activities Total Charter School-wide Net Expense	28,078 \$ (3,775,801)
Total Charter School-wide Net Expense	\$ (3,773,801)
General Revenues and Other Changes in Net Position	
Governmental Activities:	
General Purposes	\$ 3,583,209
Federal and State Aid Not Restricted	645,173
Investment Earnings	2
Miscellaneous Income	173,277
Total Charter School-wide	\$ 4,401,661
Change in Not Position	
Change in Net Position Governmental Activities	\$ 597,782
Business-Type Activities	28,078
Total Charter School	\$ 625,860
. 316. 3.16.101 3011301	Ψ 320,000

Fund Balances - Governmental Funds (Modified Accrual Basis of Accounting)
(Unaudited)
Last Fiscal Year
(Initial Year)

	,	,	Yea	Fiscal ar Ending une 30,
Con and Fund				2017
General Fund Unassigned			\$	612,744
Total General Fund			\$	612,744

**Source: Comprehensive Annual Financial Report** 

Changes in Fund Balances - Governmental Funds
(Modified Accrual Basis of Accounting)
(Unaudited)
Last Fiscal Year
(Initial Year)

	2017
Revenues:	
Local Sources:	
Local Tax Levy	\$ 2,092,330
Tuition	88,508
Interest In Investments	2
Miscellaneous	11,096
Intermediate Sources	73,673
State Sources	1,822,843
Federal Sources	394,348
Total Revenues	4,482,800
Expenditures:	
Instruction	1,710,771
Administration	874,709
Support Services	1,117,955
Capital Outlay	166,621
Total Expenditures	3,870,056
Net Change in Fund Balance	\$ 612,744

Source: Comprehensive Annual Financial Report

General Fund - Other Local Revenue by Source
(Modified Accrual Basis of Accounting)
(Unaudited)
Last Fiscal Year
(Initial Year)

Fiscal Year					
Ending			Mis	cellaneous	Annual
June 30,	•	Tuition	F	Revenue	Total
				_	 
2017	\$	88,508	\$	11,096	\$ 99,604

**Source: Charter School records** 

OPERATING INFORMATION

Full-Time Equivalent Charter School Employees by Function (Unaudited)

Last Fiscal Year

(Initial Year)

Function	2017
Instruction	25
Administrative	3
Support Services	15
Total	43

**Source: Charter School Personnel Records** 

HUDSON ARTS AND SCIENCE CHARTER SCHOOL
Operating Statistics
(Unaudited)
Last Fiscal Year
(Initial Year)

				Ì
	Student	Attendance	Percentage	0.00%
Percent	Change in	Average Daily	Enrollment	0.00%
Average	Daily	Attendance	(ADA) °	346
Average	Daily	Enrollment	(ADE) <sup>c</sup>	346
	Pupil/	Teacher	Ratio	10:1
		Teaching	Staff <sup>b</sup>	25
		Percentage	Change	0.00%
		Cost Per	Pupil	10,704
		Operating	Expenditures <sup>a</sup>	3,703,435 \$
			Enrollment	346
		Fiscal	Year	2017

Sources: Charter School records

Note: Enrollment based on annual final Charter School count.

- a Operating expenditures equal total expenditures less debt service and capital outlay.

  b Teaching staff includes only full-time equivalents of certified staff.

  c Average daily enrollment and average daily attendance are obtained from School Register Summary (SRS).

School Building Information (Unaudited) Last Fiscal Year (Initial Year)

	2017
Charter School Building	
Square Feet	40,000
Capacity (students)	360
Enrollment	357

Number of Schools at June 30, 2017 Elementary School = 1

**Source: Charter School Facilities Office** 

**Note:** Increases in square footage and capacity are the result of additions. Enrollment is based on the annual October Charter School count.



### New Jersey Schools Insurance Group North Jersey Educational Insurance Fund

#### Workers' Compensation and Employers' Liability Declarations Page

Policy Number: W1006AH Premium: \$51,863.67

Named Insured:

Hudson Arts & Science Charter School

465 Boulevard

Elmwood Park, NJ 07407

Agent:

Arthur J. Gallagher Risk Mgt. Serv.,Inc.

707 State Road

P.O. Box 83

Princeton, NJ 08540

Policy Term: 07/01/2016 to 07/01/2017 12:01 AM Eastern Standard Time

Estimated Professional & Clerical Payroll \$4,681,000.00

Estimated Non-Professional Payroll \$93,000.00

Experience Modifier 1.0000

NJSIG Discount 0.5390

The limits of our liability under Part One: Statutory

The limits of our liability under Part Two, Employers' Liability Agreement are:

Bodily Injury by Accident\$2,000,000each accidentBodily Injury by Disease\$2,000,000each employeeBodily Injury by Disease\$2,000,000aggregate limit

**Policy Forms:** NJSIG-W1 (7/03); NJSIG-W2 (7/03)

In witness whereof, the New Jersey Schools Insurance Group has caused this agreement to be signed by its Executive Director.

NJSIG Executive Director

Xellan M Maye

NJSIG-D-WC (7/16)

Page 2 of 4

# New Jersey Schools Insurance Group North Jersey Educational Insurance Fund Schedule of Properties

Named Insured: Hudson Arts & Science Charter School

Policy No.: 1006AH-01

Policy Period: 07/01/2016 to 07/01/2017

EDP Value:

Business Income Value

Fine Arts Value:

\$3,000,000

\$500,000

Loss of Rents Value:

Extra Expense Value (\$50,000,000 -Pool OCC Limit):

Valuable Papers Value (\$10,000,000 -Pool OCC Limit):

Total In	value	\$450,000	
Builders Risk Value	Misc Prop Value		
Building Value	Expiration Contents Value Misc Prop Value Date	0\$	\$450,000
Effective Date	Expiration Date	40000 07/01/2016	1990 07/01/2017
Square Feet	Year Built	40000	1990
Protection Class Square Effective Building Value Builders Risk Feet Date Value	Construction Type	1	Brick/Joisted Masonry
Territory	Valuation Basis Construction Type	Inland	Replacement Cost
Flood	7oue		
Address		131 Midland	Avenue Kearny, NJ 07032
3ldg # Description		K-8 School	
Bldg #		_	

\$450,000

\$0

\$450,000

Policy Totals

Page 1



# New Jersey Schools Insurance Group North Jersey Educational Insurance Fund Package Policy Declarations

Policy Number: P1006AH

Premium: \$26,059.54

Named Insured: Agent:

Hudson Arts & Science Charter School Arthur J. Gallagher Risk Mgt. Serv.,Inc.

465 Boulevard 707 State Road Elmwood Park, NJ 07407 P.O. Box 83

Princeton, NJ 08540

Policy Term: 07/01/2016 to 07/01/2017 12:01 AM Eastern Standard Time

Article I - Property

Real and Personal Property \$450,000,000 per occurrence NJSIG Limit
Extra Expense \$50,000,000 per occurrence NJSIG Limit
Valuable Papers and Records \$10,000,000 per occurrence NJSIG Limit
Demolition and Increased Cost of Construction \$25,000,000 per occurrence NJSIG Limit
Loss of Rents Not Covered
Loss of Business Income/Tuition \$3,000,000.00
Limited Builders Risk \$5,000,000 per occurrence NJSIG Limit

Fire Department Service Charge \$10,000 per occurrence
Arson Reward \$10,000 per occurrence

Pollutant Cleanup and Removal \$250,000 per occurrence

Fine Arts Not Covered

Sublimits: Special Flood Hazard Area Flood Zones \$25,000,000 per occurrence/ NJSIG annual

aggregate

Accounts Receivable \$250,000 per occurrence

All Flood Zones \$75,000,000 per occurrence /NJSIG annual

aggregate

Earthquake \$50,000,000 per occurrence /NJSIG annual

aggregate

Terrorism \$1,000,000 per occurrence /NJSIG annual

aggregate

Deductibles: Real & Personal \$5,000 per occurrence

Extra Expense \$5,000 per occurrence

Extra Expense \$5,000 per occurrence
Valuable Papers \$5,000 per occurrence

Special Flood Hazard Area Flood Deductibles: \$500,000 per building

\$500,000 per building contents

All Other Flood Zones Flood Deductible: \$10,000 per member/per occurrence

NJSIG-D-PKG (7/16) Page 1 of 5



#### New Jersey Schools Insurance Group North Jersey Educational Insurance Fund School Leaders Errors & Omissions Liability Policy Declarations

Policy Number: E1006AH Premium: \$11,414.50

Named Insured: Agent:

Hudson Arts & Science Charter School Arthur J. Gallagher Risk Mgt. Serv.,Inc.

465 Boulevard 707 State Road Elmwood Park, NJ 07407 P.O. Box 83

Princeton, NJ 08540

Policy Term: July 1, 2016 to July 1, 2017 12:01 AM Eastern Standard Time

Coverage A

Limit of Liability \$11,000,000 each policy period

Deductible \$10,000 each claim

Coverage B

Limit of Liability \$100,000 each claim

\$300,000 each policy period

Deductible \$10,000 each claim

This is a claims-made and reported policy. By acceptance of this policy, the Insured agrees that the statements in the Declarations and the application and any attachments hereto are the Insured's agreements and representations and that this policy embodies all agreements existing between the Insured and the Company or any of its agents relating to this insurance.

#### Retroactive Dates for Coverages A & B

It is agreed that notwithstanding any provision of the policy to the contrary, this policy does not apply, as respects Coverages A & B, to claims made against the Insured arising out of a single act, error, omission, misstatement or misleading statement which occurred prior to:

Retro Date for Coverage A July 1, 1986 Retro Date for Coverage B July 1, 1986

Policy Forms: NJSIG-E1 (7/15)

In witness whereof, the New Jersey Schools Insurance Group has caused this agreement to be signed by its Executive Director.

NJSIG Executive Director

Xellow M Mayo

NJSIG-D-EO (7/15)


HUDSON ARTS AND SCIENCE CHARTER SCHOOL
Charter School Performance Framework Financial Indicators
Fiscal Ratios
Last Three Fiscal Years
(Initial Year)

Financial Statements/Audit Workpapers Financial Statements/Audit Workpapers Financial Statements/Audit Workpapers Financial Statements/Audit Workpapers DOE Enrollment Reports Charter School Budget Audit: Exhibit A-1 Audit: Exhibit A-1 Audit: Exhibit A-1 Audit: Exhibit A-2 Audit: Exhibit A-2 Audit: Exhibit A-1 Audit: Exhibit A-2 Audit: Exhibit A-1 Source 560,364 1,010,470 1,261,689 394,853 635,829 625,860 346.00 56,504 4,019,737 625,860 360 4,645,597 2017 Audit 0.00 2016 Audit 0.00 2015 Audit Final Average Daily Enrollment March 30th Budgeted Enrollment Total Expenses Change in Net Assets Depreciation Expense Principal Payments Interest Payments **Current Liabilities** Interest Expense Fotal Liabilities Total Revenue Total Assets Net Assets

		RATIO	OS ANALYSIS	I S			
lear Ter	Near Term Indicators	2015	2016	2017	3 YR CUM	Source:	Target
a.	Current Ratio	#DIV/0i	#DIV/0i	2.56		Current Assets/Current Liabilities	> 1.1
b.	Unrestricted Days Cash	#DIV/0i	#DIV/0i	50.88		Cash/(Total Expenses/365)	30-60
c.	Enrollment Variance	%0	%0	%96		Average Daily Enrollment/Budgeted Enrollment	%56<
d.*	Default	N/A	N/A	#NAME?		Audit	not in default
ustaina	ustainability Indicators						
a.	Total Margin	#DIV/0i	#DIV/0i	13%	13%	Change in Net Assets/Total Revenue	positive
þ.	Debt to Asset	#DIV/0i	#DIV/0i	0.50		Total Liabilities/Total Assets	6:>
2c. **	Cash Flow	0	0	560,364	560,364	Net change in cash flow from prior years	3 yr cum positive
ģ.	Debt Service Coverage Ratio	ΝA	N/A	2.90		(Change in Net Assets+Depreciation+Interest Expense)/(Principal & Interest Payments)	>1.10

Changes

Is school in default of loan covenant(s) and/or is deliquent with debt service payments? Yes or No	ACCOL TOO
'n	ç
ŝ	,
٣	3
ć.	C
Ë	2
πe	Š
ā	
ã	2
<u>8</u>	č
Š	ı,
ŝ	7
ğ	č
ŏ	ż
돺	Ì
≥	
E E	2
ž	Č
ĕ	۷
g	3
<u></u>	
ç	7
ŭ	č
<u>(6</u>	H 2016 Cash 2016 Cash 2016 Cash 2016 Cash
ξ̈	2
٦g	č
ē	2
S	č
Ē	ú
<u>ö</u>	5
₽	C
≒	4
¥	2
ŏ	,
.⊑	Š
ē	400 CF00 CF00
Š	1
Ś	5
3,	C
	**
*	*



# BARRE & COMPANY LLC CERTIFIED PUBLIC ACCOUNTANTS & CONSULTANTS

2204 Morris Avenue, Suite 206
Union, New Jersey 07083
908-686-3484
FAX – 908-686-6055
www.cpa-bc.com \* info@cpa-bc.com

K-1 Page 1

# REPORT ON INTERNAL CONTROL OVER FINANCIAL REPORTING AND ON COMPLIANCE AND OTHER MATTERS BASED ON AN AUDIT OF FINANCIAL STATEMENTS PERFORMED IN ACCORDANCE WITH GOVERNMENT AUDITING STANDARDS

#### INDEPENDENT AUDITOR'S REPORT

The Honorable President and Members of the Board of Trustees Hudson Arts and Science Charter School County of Hudson Elmwood Park, New Jersey

We have audited, in accordance with the auditing standards generally accepted in the United States of America; the standards applicable to financial audits contained in *Government Auditing Standards* issued by the Comptroller General of the United States; and in compliance with audit requirements as prescribed by the Office of School Finance, Department of Education, State of New Jersey, the financial statements of the governmental activities, the business-type activities, each major fund, and the aggregate remaining fund information of Hudson Arts and Science Charter School (Charter School), in the County of Hudson, State of New Jersey, as of and for the fiscal year ended June 30, 2017, and the related notes to the financial statements, which collectively comprise the Charter School's basic financial statements and have issued our report thereon dated November 28, 2017.

#### Internal Control over Financial Reporting

In planning and performing our audit of the financial statements, we considered the Charter School's internal control over financial reporting (internal control) to determine the audit procedures that are appropriate in the circumstances for the purpose of expressing our opinions on the financial statements, but not for the purpose of expressing an opinion on the effectiveness of the Charter School's internal control. Accordingly, we do not express an opinion on the effectiveness of the Charter School's internal control.

A deficiency in internal control exists when the design or operation of a control does not allow management or employees, in the normal course of performing their assigned functions, to prevent, or detect and correct misstatements on a timely basis. A material weakness is a deficiency, or a combination of deficiencies, in internal control, such that there is a reasonable possibility that a material misstatement of the entity's financial statements will not be prevented, or detected and corrected on a timely basis. A significant deficiency is a deficiency, or a combination of deficiencies, in internal control that is less severe than a material weakness, yet important enough to merit attention by those charged with governance.

Our consideration of internal control over financial reporting was for the limited purpose described in the first paragraph of this section and was not designed to identify all deficiencies in internal control over financial reporting that might be material weaknesses or significant deficiencies. Given these limitations, during our audit we did not identify any deficiencies in internal control over financial reporting that we consider to be material weaknesses. However, material weaknesses may exist that have not been identified.

#### **Compliance and Other Matters**

As part of obtaining reasonable assurance about whether the Charter School's financial statements are free from material misstatement, we performed tests of its compliance with certain provisions of laws, regulations, contracts, and grant agreements, noncompliance with which could have a direct and material effect on the determination of financial statement amounts. However, providing an opinion on compliance with those provisions was not an objective of our audit and, accordingly, we do not express such an opinion. The results of our tests disclosed no instances of noncompliance or other matter that are required to be reported under *Government Auditing Standards* and audit requirements as prescribed by the Office of School Finance, Department of Education, State of New Jersey.

#### Purpose of this Report

The purpose of this report is solely to describe the scope of our testing of internal control and compliance and the results of that testing, and not to provide an opinion on the effectiveness of the entity's internal control or on compliance. This report is an integral part of an audit performed in accordance with *Government Auditing Standards* and audit requirements as prescribed by the Office of School Finance, Department of Education, State of New Jersey in considering the entity's internal control and compliance. Accordingly, this communication is not suitable for any other purpose.

BARRE & COMPANY LLC

Certified Public Accountants Public School Accountants

Richard M. Barre Richard M. Barre

Public School Accountant PSA Number CS-01181

Union, New Jersey November 28, 2017

# BARRE & COMPANY LLC CERTIFIED PUBLIC ACCOUNTANTS & CONSULTANTS

2204 Morris Avenue, Suite 206
Union, New Jersey 07083
908-686-3484
FAX – 908-686-6055
www.cpa-bc.com • info@cpa-bc.com

K-2 Page 1

# REPORT ON COMPLIANCE FOR EACH MAJOR STATE PROGRAM AND REPORT ON INTERNAL CONTROL OVER COMPLIANCE IN ACCORDANCE WITH NEW JERSEY CIRCULAR 15-08 OMB

#### INDEPENDENT AUDITOR'S REPORT

The Honorable President and Members of the Board of Trustees Hudson Arts and Science Charter School County of Hudson Elmwood Park, New Jersey

#### Report on Compliance for Each Major State Program

We have audited the Hudson Arts and Science Charter School's (Charter School) compliance with the types of compliance requirements described in the New Jersey Circular 15-08 OMB State Aid/Grant Compliance Supplement that could have a direct and material effect on each of its major federal and state programs for the fiscal year ended June 30, 2017. The Charter School's federal and state programs are identified in the Summary of Auditor's Results section of the accompanying Schedule of Findings and Questioned Costs.

#### Management's Responsibility

The Charter School's management is responsible for compliance with the requirements of laws, regulations, contracts, and grants applicable to its state programs.

#### Auditor's Responsibility

Our responsibility is to express an opinion on compliance for each of the Charter School's state programs based on our audit of the types of compliance requirements referred to above. We conducted our audit of compliance in accordance with auditing standards generally accepted in the United States of America; the standards applicable to financial audits contained in *Government Auditing Standards*, issued by the Comptroller General of the United States; the audit requirements of Title 2 U.S. Code of Federal Regulations (CFR) Part 200, *Uniform Administrative Requirements, Cost Principles, and Audit Requirements for Federal Awards* (Uniform Guidance) and the audit requirements as prescribed by the Office of School Finance, Department of Education, State of New Jersey; New Jersey Circular 15-08 OMB, *Single Audit Policy for Recipients of Federal Grants, State Grants and State Aid.* Those standards, Uniform Guidance and New Jersey Circular 15-08 OMB require that we plan and perform the audit to obtain reasonable assurance about whether noncompliance with the types of compliance requirements referred to above that could have a direct and material effect on a major federal or state program occurred

An audit includes examining, on a test basis, evidence about the Charter School's compliance with those requirements and performing such other procedures as we considered necessary in the circumstances.

We believe that our audit provides a reasonable basis for our opinion on compliance for each major federal and state program. However, our audit does not provide a legal determination of the Charter School's compliance.

#### Opinion on Each Major Federal and State Program

In our opinion, the Hudson Arts and Science Charter School, in the County of Hudson, State of New Jersey, complied, in all material respects, with the types of compliance requirements referred to above that could have a direct and material effect on each of its major federal and state programs for the year ended June 30, 2017.

#### Report on Internal Control over Compliance

Management of the Hudson Arts and Science Charter School is responsible for establishing and maintaining effective internal control over compliance with the types of compliance requirements referred to above. In planning and performing our audit of compliance, we considered the Charter School's internal control over compliance with the types of requirements that could have a direct and material effect on each major federal or state program to determine the auditing procedures that are appropriate in the circumstances for the purpose of expressing an opinion on compliance for each major federal and state program and to test and report on internal control over compliance in accordance with Uniform Guidance and New Jersey Circular 15-08 OMB, but not for the purpose of expressing an opinion on the effectiveness of internal control over compliance. Accordingly, we do not express an opinion on the effectiveness of the Charter School's internal control over compliance.

A deficiency in internal control over compliance exists when the design or operation of a control over compliance does not allow management or employees, in the normal course of performing their assigned functions, to prevent, or detect and correct noncompliance with a type of compliance requirement of a federal or state program on a timely basis. A material weakness in internal control over compliance is a deficiency, or combination of deficiencies in internal control over compliance, such that there is a reasonable possibility that material noncompliance with a type of compliance requirement of a federal or state program will not be prevented, or detected and corrected on a timely basis. A significant deficiency in internal control over compliance is a deficiency, or a combination of deficiencies, in internal control over compliance with a type of compliance requirement of a federal or state program that is less severe than a material weakness in internal control over compliance, yet important enough to merit attention by those charged with governance.

Our consideration of internal control over compliance was for the limited purpose described in the first paragraph of this section and was not designed to identify all deficiencies in internal control over compliance that might be material weaknesses or significant deficiencies. We did not identify any deficiencies in internal control over compliance that we consider to be material weaknesses. However, material weaknesses may exist that have not been identified.

The purpose of this report on internal control over compliance is solely to describe the scope of our testing of internal control over compliance and the results of that testing based on the requirements of the Uniform Guidance and New Jersey Circular 15-08 OMB. Accordingly, this report is not suitable for any other purpose.

### Report on Schedule of Expenditures of State Financial Assistance as Required by New Jersey Circular 15-08-OMB

We have audited the financial statements of the governmental activities, the business-activities, each major fund, and the aggregate remaining fund information of the Hudson Arts and Science Charter School, as of and for the fiscal year ended June 30, 2017 and the related notes to the financial statements, which collectively comprise the Charter School's basic financial statements. We issued our report thereon dated November 28, 2017, which contained unmodified opinions on those financial statements. Our audit was conducted for the purpose of forming opinions on the financial statements that collectively comprise the basic financial statements. The accompanying schedule of expenditures of state financial assistance as required by New Jersey Circular 15-08-OMB are presented for purposes of additional analysis and are not a required part of the basic financial statements. Such information is the

responsibility of management and was derived from and relates directly to the underlying accounting and other records used to prepare basic financial statements. The information has been subjected to the auditing procedures applied in the audit of the financial statements and certain additional procedures, including comparing and reconciling such information directly to the underlying accounting and other records used to prepare the basic financial statements or to the basic financial statements themselves, and other additional procedures in accordance with auditing standards generally accepted in the United States of America. In our opinion, the schedule of expenditures and schedule of expenditures of state financial assistance are fairly stated in all material respects in relation to the basic financial statements as a whole.

BARRE & COMPANY LLC

Certified Public Accountants
Public School Accountants

Richard M. Barre

Public School Accountant PSA Number CS-01181

Union, New Jersey November 28, 2017

HUDSON ARTS AND SCIENCE CHARTER SCHOOL Schedule of Expenditures of Federal Awards For the Fiscal Year Ended June 30, 2017 (Initial Year)

	Federal	Federal	Grant or State	Program or				Carryover/				Repayment	Bala	Balance at June 30, 2017	_
Federal Grantor/Pass-through Grantor/ Program Title	CFDA Number	FAIN Number	Project Number	Award Amount	Grant	Grant Period rom To	Balance at June 30, 2016	(Walkover) Amount	Cash Received	Budgetary Expenditures	Adjustments	Of Prior Years' Balances	Accounts Receivable	Deferred Revenue	Due to Grantor
U.S. Department of Education Passed-through State Department of Education															
Special Revenue Fund: No Child Left Behind Cluster:															
Title I Part A	84.010A	S010A150030	NCLB 17	\$ 89,235		6/30/17	•	· •	\$ 46,364	\$ (70,339)	· •	· \$	\$ (23,975)	•	· •
Title I Part A Carryover	84.010A		NCLB 16	•	7/1/15	6/30/16									
Title I Part A Carryover	84.010A		NCLB 15	•	7/1/14	6/30/15									
Title III	84.365A	S365A150030	NCLB 17			8/31/17									
Title II Part A	84.367A	S367A150029	NCLB 17	345	9/1/16	8/31/17				(342)			(345)		
Total No Child Left Behind Cluster							•		46,364	(70,684)	•		(24,320)		
Individuals with Disabilities Cluster:															
I.D.E.A. Part B Basic	84.027	H027A150100	IDEA 17	59,992		6/30/17			39,010	(26,63)			(20,982)		
I.D.E.A. Part B Basic Carryover	84.027		IDEA 16		9/1/15	8/31/16									
I.D.E.A. Preschool	84.173	H173A150114	IDEA 17		9/1/16	8/31/17									
Total Individuals with Disabilities Cluster							•		39,010	(59,992)	•		(20,982)		,
Other Special Revenue Funds:									!						
Public Charter Schools (CSP Grant) Total Other Special Revenue Funds	84.282	U282A120015	∢ Ž	150,000	9/1/16	8/31/17	٠	٠	150,000 222,627	(150,000) (263,672)	٠	٠	(41,045)	٠	
Total Special Revenue Fund						1			308 001	(394.348)			(86.347)		
						1				(2.01.00)					
U.S. Department of Agriculture Passed-through State Department of Agriculture															
Enterprise Fund:	10 552	474N 1204N14000	V/N	14.000	7/4/46	6/30/17			12 002	(44,003)			(1 101)		
National School Lingth Diogram	10.555	171N 1304N1099	V/N	200,41		6/30/17			88 460	(02,52)			(0,101)		
Child Care Food Program	10.558	171NJ304N1099	Z/A	21,799		6/30/17			20,941	(21,799)			(858)		
													:		
Total Enterprise Fund						ı			122,393	(133,777)			(11,384)		

Sub-Total Federal Financial Awards

430,394 \$ (528,125) \$

HUDSON ARTS AND SCIENCE CHARTER SCHOOL.
Schedule of Expendures of State Financial Assistance
For the Fiscal Year Ended June 30, 2017
(Initial Year)

					Balance	Balance at June 30, 2016	116				Adinetmente/		Balance at June 30, 2017	30, 2017		Σ	MEMO	
	Grant or State Project	Program or Award	Gra	Grant Period	Revenue	Due to	ą	Carryover/ (Walkover)	Cash	Budgetary	Repayment of Prior Year's	(Account		/ Due to		Budgetary	Cumulative Total	,e
State Grantor/Program Title	Number	Amount	From	To	Receivable)		tor	Amount	Received	s	Balance	Receivable)				Receivable	Expenditures	,es
State Department of Education General Fund: State Att - Public Cluster																		
Equalization Aid Special Education Categorical Aid	17-495-034-5120-071 17-495-034-5120-089	\$ 1,490,879 81,139		6/30/17 6/30/17	<del>69</del>	€	,	· ·	\$ 1,490,879 81,139	\$ (1,490,879) (81,139)	· &	₩	€9	€9	* *		\$ 1,490,879 81,139	.90,879 81,139
Security Aid Adjustment Aid	17-495-034-5120-084 17-495-034-5120-085	33,911 118,920	7/1/16						33,911 118,920	(33,911) (118,920)					* *		33,	33,911 118,920
Total State Aid - Public Cluster Reimbursed TPAF - Social Security	17-495-034-5095-002	97,994	7/1/16	6/30/17					1,724,849 89,006	(1,724,849) (97,994)		8)	(8,988)		*	8,988	1	724,849 97,994
Total General Fund									1,813,855	(1,822,843)		(8	(8,988)			8,988	1,822,843	843
State Department of Agriculture Enterprise Fund:															٠٠,			
National School Lunch Program (State Share)	17-100-010-3350-023	2,128	7/1/16	6/30/17					1,923	(2,128)			(205)		* *	205		2,128
Total Enterprise Fund									1,923	(2,128)			(205)			205		2,128
Total All Funds					₩.	9	1	,	\$ 1,815,778	\$ (1,824,971)		\$ (9,	(9,193) \$	φ.	*	9,193	\$ 1,824,971	971
State Financial Assistance Not Required to Major Program Determination: General Funds: On-Behalf TPAF Pension Contributions	17-495-034-5095-006		7/1/16	6/30/17					,									

Total State Financial Assistance Subject to Single Audit

9,193 \$ 1,824,971

(9,193) \$

\$ 1,815,778 \$ (1,824,971) \$

Notes to the Schedules of Expenditures of Awards and Financial Assistance
June 30, 2017

#### **NOTE 1. GENERAL**

The accompanying schedules of expenditures of federal awards and state financial assistance include federal and state award activity of the Board of Trustees, Hudson Arts and Science Charter School. The Board of Trustees is defined in Note 1 to the board's basic financial statements. All federal and state awards received directly from federal and state agencies, as well as federal awards and state financial assistance passed through other government agencies is included on the schedule of expenditures of federal awards and state financial assistance.

#### **NOTE 2. BASIS OF ACCOUNTING**

The accompanying schedules of expenditures of awards and financial assistance are presented on the budgetary basis of accounting with the exception of programs recorded in the food service fund, which are presented using the accrual basis of accounting. These basis of accounting are described in Note 1 to the board's basic financial statements. The information in this schedule is presented in accordance with the requirements of the New Jersey OMB Circular 15-08, "Single Audit Policy for Recipients of Federal Grants, State Grants, and State Aid".. Therefore, some amounts presented in this schedule may differ from amounts presented in, or used in the presentation of, the basic financial statements.

#### NOTE 3. RELATIONSHIP TO BASIC FINANCIAL STATEMENTS

The basic financial statements present the general fund and special revenue fund on a GAAP basis. Budgetary comparison statements or schedules (RSI) are presented for the general fund and special revenue fund to demonstrate finance-related legal compliance in which certain revenue is permitted by law or grant agreement to be recognized in the audit year, whereas for GAAP reporting, revenue is not recognized until the subsequent year or when expenditures have been made.

The general fund is presented in the accompanying schedules on the modified accrual basis with the exception of the revenue recognition of the one or more deferred June state aid payments in the current budget year, which is mandated pursuant to *N.J.S.A.* 18A:22-44.2. For GAAP purposes payments are not recognized until the subsequent

Notes to the Schedules of Expenditures of Awards and Financial Assistance
June 30, 2017

\_\_\_\_\_

#### NOTE 3. RELATIONSHIP TO BASIC FINANCIAL STATEMENTS (CONTINUED)

budget year due to the state deferral and recording of the one or more June state aid payments in the subsequent year. The special revenue fund is presented in the accompanying schedules on the grant accounting budgetary basis which recognizes encumbrances as expenditures and also recognizes the related revenues, whereas the GAAP basis does not. The special revenue fund also recognizes the one or more June state aid payment in the current budget year, consistent with *N.J.S.A.* 18A:22-44.2.

The net adjustment to reconcile from the budgetary basis to the GAAP basis is none for the general fund and none for the special revenue fund. See Notes to the Required Supplementary Information for a reconciliation of the budgetary basis to the modified accrual basis of accounting for the general and special revenue funds. Awards and financial assistance revenues are reported in the board's basic financial statements on a GAAP basis as presented below:

	Federal	State	Total
General Fund	\$ -	\$ 1,822,843	\$ 1,822,843
Special Revenue Fund	394,348		394,348
Food Service Fund	133,777	2,128	135,905
Total Awards & Financial Assistance	\$ 528,125	\$ 1,824,971	\$ 2,353,096

#### NOTE 4. RELATIONSHIP TO FEDERAL AND STATE FINANCIAL REPORTS

Amounts reported in the accompanying schedules agree with the amounts reported in the related federal and state financial reports.

#### NOTE 5. FEDERAL AND STATE LOANS OUTSTANDING

Hudson Arts and Science Charter School has no loan balances outstanding at June 30, 2017.

Notes to the Schedules of Expenditures of Awards and Financial Assistance
June 30, 2017

\_\_\_\_\_

#### NOTE 6. OTHER

Revenues and expenditures reported under the Food Distribution Program represent current year value received and current year distributions respectively. The amount reported as TPAF Pension Contributions, TPAF Post-Retirement Medical Benefits Contributions and TPAF Long-Term Disability Insurance represents the amount paid by the state on behalf of the Charter School for the year ended June 30, 2017. TPAF Social Security Contributions represents the amount reimbursed by the state for the employer's share of social security contributions for TPAF members for the year ended June 30, 2017.

#### NOTE 7. ON-BEHALF PROGRAMS NOT SUBJECT TO STATE SINGLE AUDIT

On-behalf State Programs for TPAF Pension and Post-Retirement Medical Benefits Contributions payments are not subject to a State single audit and, therefore, are excluded from major program determination. The Schedule of State Financial Assistance provides a reconciliation of State financial assistance reported in the Charter School's basic financial statements and the amount subject to State single audit and major program determination.

#### NOTE 8. SCHOOLWIDE PROGRAM FUNDS

Schoolwide programs are not separate federal programs as defined in *Uniform Administrative Requirements, Cost Principles, and Audit Requirements of Federal Awards;* amounts used in schoolwide programs are included in the total expenditures of the program contributing the funds in the Schedule of Expenditures of Federal Awards. The following funds by program are included in schoolwide programs in the charter school.

Program	 Total
Title I, Part A: Grants to Local Education Agencies	\$ 70,339
Title II, Part A: Teacher and Principal Training and Recruiting	 345
	_
Total	\$ 70,684

Schedule of Findings and Questioned Costs For the Fiscal Year Ended June 30, 2017

\_\_\_\_\_

#### Section I – Summary of Auditor's Results

Section 1 – Summary of A	dullor 3 Nesu	iits	
Financial Statements Type of auditors' report issued on financial statements			Unmodified
Internal control over financial reporting: 1) Material weakness(es) identified?		Yes	X No
2) Significant deficiencies identified that are not conside to be material weaknesses?	ered	Yes	None <u>X</u> Reported
Noncompliance material to basic financial statements noted?		Yes	<u>X</u> No
State Awards			
Dollar threshold used to distinguish between Type A and Type B programs:			\$750,000
Auditee qualified as low-risk auditee?		Yes	<u>X</u> No
Internal control over major programs:			
1) Material weakness(es) identified?		Yes	<u>X</u> No
2) Significant deficiencies identified that are not conside be material weaknesses?	ered to	Yes	None X Reported
Type of auditors' report issued on compliance for major p	orograms		<u>Unmodified</u>
Any audit findings disclosed that are required to be report accordance with NJ Circular 15-08-OMB, as applicable		Yes	X No
Identification of major state programs:			
GMIS Number(s)	Name o	of State Progra	m
	STATE AID	– PUBLIC CLU	STER
17-495-034-5120-078 17-495-034-5120-089 17-495-034-5120-084 17-495-034-5120-085	Equalization . Special Educ Security Aid_ Adjustment	ation Categori	cal Aid

Schedule of Findings and Questioned Costs as Prepared by Management For the Fiscal Year Ended June 30, 2017

#### Section II -Financial Statement Findings

The section identifies the significant deficiencies, material weaknesses, fraud, illegal acts, violations of provisions of contracts and grant agreements, and abuse related to the basic financial statements that are required to be reported in accordance with *Government Auditing Standards* and with audit requirements prescribed by the Division of Administration and Finance, Department of Education, State of New Jersey.

No Current Year Findings

#### Section III –State Financial Assistance Findings and Questioned Costs

This section identifies the significant deficiencies, material weaknesses, and instances of noncompliance, including questioned costs, related to the audit of major state programs as required by New Jersey OMB's Circular Letter 15-08.

#### **CURRENT YEAR STATE AWARDS**

No Current Year Findings

Summary Schedule of Prior Year Audit Findings For the Fiscal Year Ended June 30, 2017

#### **STATUS OF PRIOR-YEAR FINDINGS**

This section identifies the status of prior-year findings related to the basic financial statements and federal and state awards that are required to be reported in accordance with U.S. Uniform Guidance and New Jersey OMB's Circular 15-08, as amended.

NONE