COMPREHENSIVE ANNUAL FINANCIAL REPORT OF THE PHILIP'S ACADEMY CHARTER SCHOOL OF PATERSON OF NEW JERSEY FOR THE FISCAL PERIOD ENDED JUNE 30, 2018

PHILIPS ACADEMY CHARTER SCHOOL OF PATERSON JUNE 30, 2018 TABLE OF CONTENTS

INTRODUCTORY SECTION	
Letter of Transmittal	1
Roster of Trustees and Officers.	5
Consultants and Advisors	6

Basic Financial Statements:

A. School-wide Financial Statements

A 1 C.		
A-1 Statemer	nt of Net Position	20

B. Fund Financial Statements:

Governmental Funds:

B-1	Balance Sheet	22
	Statement of Revenues, Expenditures and Changes in Fund Balances	
	Reconciliation of the Statement of Revenues Expenditures, and Changes	

B-3	Reconciliation of the Statement of Revenues, Expenditures, and Changes
	in Fund Balances of Governmental Funds to the Statement of Activities24

Prop	prietary Funds:	
B-4	Statement of Net Position	25
B-5	Statement of Revenues, Expenses, and Changes in Fund Net Position	26
B-6	Statement of Cash Flows	27

Fiduciary Funds:		
B-7	Statement of Fiduciary Net Position	28
B-8	Statement of Changes in Fiduciary Net Position	29

Notes to Financial Statements	••••••	30

Required Supplementary Information - Part II

C. Budgetary Comparison Schedules:

C-1	Budgetary Comparison Schedule General Fund	59
C-2	Budgetary Comparison Schedule Special Revenue Fund	62

PHILIPS ACADEMY CHARTER SCHOOL OF PATERSON JUNE 30, 2018 TABLE OF CONTENTS

Note	es to Required Supplementary Information:	
C-3	Budget to GAAP Reconciliation	64
Req	uired Supplementary Information - Part III	
L. S	Schedules Related to Accounting and Reporting for Pensions (GASB 68):	
L-2 L-3 L-4	Schedule of the Charter School's Proportionate Share of the Net Pension Liability-PERS	66 67 68
Oth	er Supplementary Information	
E. S	Special Revenue Fund:	
E-1	Combining Schedule of Program Revenues and Expenditures, Special Revenue Fund - Budgetary Basis	70
G. 1	Proprietary Funds:	
G-1 G-2	Combining Statement of Net Position	72
	Combining Statement of Cash Flows	13
H-1 H-2 H-3 H-4	Combining Statement of Fiduciary Net Position	75 76 77
J. F	Financial Trends:	
J-1 J-2 J-3 J-4	Net Position by Component	80 81
J. R	Revenue Capacity:	
J-5 I-6	General Fund - Other Local Revenue by Source	83 84

PHILIPS ACADEMY CHARTER SCHOOL OF PATERSON JUNE 30, 2018 TABLE OF CONTENTS

	Direct and Overlapping Properties	85
J-8	Principal Property Taxpayers	86
J. D	Debt Capacity:	
J-9	Property Tax Levies and Collections	87
J-10		
J-11	ϵ	
J-12	Direct and Overlapping Governmental Activities Debt	90
J. D	Demographic and Economic Information:	
J-13	Legal Debt Margin Information	91
J-14		
J. C	Operating Information:	
J-15	1 1 7	
J-16		
J-17	-1	
J-18	ϵ	
J-19 J-20	1	
J- 20	lisurance Schedule	90
J. C	Charter School Performance Framework Financial Indicators:	
J-21	Near Term Indicators	99
J-22	Sustainability Indicators	100
SIN	IGLE AUDIT SECTION K.	
K-1	Report on Compliance and on Internal Control over Financial Reporting Based on an Audit of	
	Financial Statements Performed in Accordance with Government Auditing Standards	101
K-2	Report on Compliance with Requirements Applicable to Each Major Program and Internal	
	Control Over Compliance in Accordance with The Uniform Guidance and New Jersey	102
V 2	OMB Circular letter 15-08	
K-3 K-4	Schedule of Expenditures of State Financial Assistance, Schedule B	
K-4	Notes to the Schedule of Awards and Financial Assistance	
K-6	Schedule of Findings of Noncompliance	
K-7	Summary Schedule of Prior Audit Findings	



February 7, 2019

Commissioner New Jersey Department of Education 100 Riverview Executive Plaza CN 500 Trenton, NJ 08625

Dear Commissioner:

The Comprehensive Annual Financial Report of the Philip's Academy Charter School of Paterson for the fiscal period ended June 30, 2018, is hereby submitted. Responsibility for both the accuracy of the data and completeness and fairness of the presentation, including all disclosures, rests with the management of the school. To the best of our knowledge and belief, the data presented in this report are accurate in all material respects and are reported in a manner designed to present fairly the financial position and results of operations of the various funds and account groups of the school. All disclosures necessary to enable the reader to gain an understanding of the school's financial activities have been included.

The Comprehensive Annual Financial Report is presented in four sections: introductory, financial, statistical and single audit. The introductory section includes this transmittal letter and list of principal officials. The financial section includes the general-purpose financial statements and schedules, as well as the auditor's report. The statistical section includes audited data from the school's first six fiscal years. The school is required to undergo an annual single audit in conformity with the requirements of 2 CFR 200-Uniform Administrative Requirements, Cost Principles and Audit Requirements for Federal Awards (U.S. Uniform Guidance), "Audits of State and Local Governments and Non-Profit Organizations," and the State Treasury Circular Letter 15-08 OMB, "Single Audit Policy for Recipients of Federal Grants, State Grants and State Aid Payments." Information related to this single audit, including the auditors' reports on internal control and compliance with applicable laws and regulations and findings and recommendations is included in the single audit section of this report.

1) <u>REPORTING ENTITY AND ITS SERVICES</u> The Philip's Academy Charter School of Paterson constitutes an independent reporting entity within the criteria adopted by the Governmental Accounting Standards Board (GASB). All funds and account groups of the entity are included in this report.

Philip's Academy Charter School of Paterson commenced the 2016/2017 school year with 60 Kindergarten students.

- 2) ENROLLMENT OUTLOOK: Philip's Academy Charter School of Paterson projected 220 students for the 2017/2018 school year. As of October 15, 2018, enrollment for the 2017/2018 school year is 216 students.
- 3) MAJOR ACCOMPLISHMENTS We successfully launched our 1st Grade in addition to welcoming 80 new kindergarten students. We continued to hold monthly parent meetings as well as quarterly family events that were highly attended, and successfully launched our Response to Intervention program. We retained 90% of our teachers from Year 2 to Year 3. We launched our student choir, and our students performed at local nursing facilities, Winter celebration, and June graduation. In addition, we comprehensively implemented EcoSpaces education into the weekly curriculum for all students in the building.
- 4) INTERNAL ACCOUNTING CONTROLS: Management of the Charter School is responsible for establishing and maintaining an internal control structure designed to ensure that the assets of the school are protected from loss, theft or misuse and to ensure that adequate accounting data are compiled to allow for the preparation of financial statements in conformity with generally accepted accounting principles (GAAP). The internal control structure is designed to provide reasonable, but not absolute, assurance that these objectives are met. The concept of reasonable assurance recognizes that: (1) the cost of a control should not exceed the benefits to be derived: and (2) the valuation of costs and benefits requires estimates and judgments by management.

As a recipient of federal and state financial assistance, the school also is responsible for ensuring that an adequate control structure is in place to ensure compliance with applicable laws and regulations related to those programs. This internal control structure is also subject to periodic evaluation by the school management.

As part of the school's single audit described earlier, tests are made to determine the adequacy of the internal control structure, including that portion related to federal and state financial assistance programs, as well as to determine that the school has complied with applicable laws and regulations.

5) <u>BUDGETARY CONTROLS:</u> In addition to internal accounting controls, the school maintains budgetary controls. The objective of these budgetary controls is to ensure compliance with legal provisions embodied in the annual appropriated budget approved by the school and the State of New Jersey. Annual appropriated budgets are adopted for the general fund and the special revenue fund. The final budget amount as amended for the fiscal period is reflected in the financial section.

An encumbrance accounting system is used to record outstanding purchase commitments on a line item basis. Open encumbrances at year-end are either canceled or are included as reappropriations of fund balance in the subsequent year. Those amounts to be reappropriated are reported as reservations of fund balances at June 30, 2018.

- 6) ACCOUNTING SYSTEM AND REPORTS: The Charter Schools' accounting records reflect generally accepted accounting principles, as promulgated by the Government Accounting Standards Board (GASB). The accounting system of the school is organized on the basis of funds and account groups. These funds and account groups are explained in "Notes to the Financial Statements," Note 1.
- 7) <u>FINANCIAL INFORMATION AT FISCAL PERIOD–END:</u> As demonstrated by the various statements and schedules included in the financial section of report, the school has met its responsibility for sound financial management. The following schedule presents a summary of the General Fund and Special Revenue Fund for the fiscal period ended June 30, 2018.

Revenue	Amount	Percent of Total
Local and State Aid	\$1,604,498	76%
Special Revenue	176,737	8%
State Sources	153,693	7%
Misc.	162,736	9%
Total	\$2,097,664	100%

The following schedule presents a summary of the General Fund and Special Revenue Fund expenditures for the fiscal period ended June 30, 2018.

Expenditures	Amount	Percent of Total
Current - General Fund	\$1,806,701	85%
Special Revenue	326,737	15%
Total	\$2,133,438	100%

- 8) <u>CASH MANAGEMENT:</u> The investment policy of the school is guided in large part by the state Statute as detailed in "Notes to the Financial Statements," Note 2. The school had adopted a cash management plan, which requires it to deposit public funds in public depositories protected from loss under the provisions of the Governmental Unit Deposit Protection Act (GUDPA). GUDPA was enacted in 1970 to protect Governmental Units from a loss of funds on deposit with failed banking institutions in New Jersey. The law requires governmental units to deposit funds only in public depositories located in New Jersey, where the funds are secured in accordance with the Act.
- 9) <u>RISK MANAGEMENT:</u> The school carries various forms of insurance, including but not limited to general liability, automobile liability and comprehensive/collision, and hazard and theft insurance on property and contents.

10) OTHER INFORMATION:

<u>Independent Audit</u> – State statutes require an annual audit by an Independent Certified Public Accountant or Registered Municipal Accountant. The Accounting firm of Gerald D. Longo, CPA was selected by the Charter School.

In addition to meeting the requirements set forth in the state statutes, the Charter School is required to undergo an annual single audit in conformity with the provisions of the *Title 2 U.S. Code of Federal Regulations (CFR) Part 200, Uniform Administrative Requirements, Cost Principles, and Audit Requirements for Federal Awards* (Uniform Guidance), and the New Jersey OMB's Circular 15-08, "Single Audit Policy for Recipients of Federal Grants, State Grants, and State Aid. Information related to this single audit, including the auditor's report on internal control and compliance with applicable laws and regulations and findings and recommendations are included in the single audit section of this report.

The auditor's report on the basic financial statements and specific required supplementary information is included in the financial section of this report. The auditors' reports related specifically to the single audit are included in the single audit section of this report.

Respectfully submitted,

Regina Lauricella

Principal

ROSTER OF TRUSTEES JUNE 30, 2018

BOARD OF TRUSTEES	TERM EXPIRES
Gigo H. Lee - Taylor, President, Voting	6/2019
Debra Anderson, Vice President, Voting	6/2019
Antoinette Booker, Voting	6/2021
Hector Jimenez, Voting	6/2019
Madelka Osiecki, Voting	6/2019
Nelson Rodriguez, Voting	6/2018
Yeshima Bennett Walker, Voting	6/2019
Regina Lauricella, Principal, Non-voting	
Migdalia Dale, School Business Administrator, Non-voting	

CONSULTANTS AND ADVISORS June 30, 2018

AUDIT FIRM

Gerald D. Longo, CPA 62 Old Queens Blvd. Manalapan, NJ 07726-3648

ATTORNEYS

Isabel Machado Machado Law Group, LLC 136 Central Avenue, 2nd Fl Clark, NJ 07066

OFFICIAL DEPOSITORY

Santander Bank 4261 Route 9 North Howell, NJ 07731



GERALD D. LONGO

CERTIFIED PUBLIC ACCOUNTANT 62 OLD QUEENS BLVD. MANALAPAN, NEW JERSEY 07726-3648

TELEPHONE 732 446-4768

FAX 732 792-0868

Independent Auditor's Report

The Honorable Chairman and Members of the Board of Trustees Philip's Academy Charter School of Paterson County of Passaic Paterson, New Jersey

Report on the Financial Statements

I have audited the accompanying financial statements of the governmental activities, the business-type activities, each major fund and the aggregate remaining fund information of the Board of Trustees of the Philip's Academy Charter School of Paterson, County of Passaic, State of New Jersey, as of and for the fiscal year ended June 30, 2018, and the related notes to the financial statements, which collectively comprise the Philip's Academy Charter School of Paterson's basic financial statements as listed in the table of contents.

Management's Responsibility for the Financial Statements

Management is responsible for the preparation and fair presentation of these financial statements in accordance with accounting principles generally accepted in the United States of America; this includes the design, implementation, and maintenance of internal control relevant to the preparation and fair presentation of financial statements that are free from material misstatement, whether due to fraud or error.

Auditor's Responsibility

My responsibility is to express an opinion on these financial statements based on my audit. I conducted my audit in accordance with auditing standards generally accepted in the United States of America and the standards applicable to financial audits contained in *Government Auditing Standards*, issued by the Comptroller General of the United States and audit requirements as prescribed by the Office of School Finance, Department of Education, State of New Jersey. Those standards require that I plan and perform the audit to obtain reasonable assurance about whether the financial statements are free from material misstatement.

An audit involves performing procedures to obtain audit evidence about the amounts and disclosures in the financial statements. The procedures selected depend on the auditor's judgment, including the assessment of the risks of material misstatement of the financial statements, whether due to fraud or error. In making those risk assessments, the auditor considers internal control relevant to the entity's preparation and fair presentation of the financial statements in order to design audit procedures that are appropriate in the circumstances, but not for the purpose of expressing an opinion on the effectiveness of the entity's internal control. Accordingly, I express no such opinion. An audit also includes evaluating the appropriateness of

accounting policies used and the reasonableness of significant accounting estimates made by management, as well as evaluating the overall presentation of the financial statements. I believe that the audit evidence I have obtained is sufficient and appropriate to provide a basis for my audit opinions.

Opinion

In my opinion, the financial statements referred to above present fairly, in all material respects, the respective financial position of the governmental activities, the business-type activities, each major fund, and the aggregate remaining fund information of the Philip's Academy Charter School of Paterson as of June 30, 2018, and the respective changes in financial position and, where applicable, cash flows, thereof for the year then ended in conformity with accounting principles generally accepted in the United States of America.

Emphasis of Matter

As discussed in Note 7 to the basic financial statements, the Charter School implemented Governmental Accounting Standards Board ("GASB") Statement No. 75, Accounting and Financial Reporting for Postemployment Benefits Other than Pensions, during the fiscal year ended June 30, 2018. My opinions are not modified with respect to this matter.

Other Matters

Required Supplementary Information

Accounting principles generally accepted in the United States of America require that the management's discussion and analysis, which follows this report, the pension and post-employment benefits schedules in Exhibits L-1 through L-5 and the related notes and the budgetary comparison information in Exhibits C-1 through C-3 be presented to supplement the basic financial statements. Such information, although not a part of the basic financial statements, is required by the Governmental Accounting Standards Board who considers it to be an essential part of financial reporting for placing the basic financial statements in an appropriate operational, economic, or historical context. I have applied certain limited procedures to the required supplementary information in accordance with auditing standards generally accepted in the United States of America, which consisted of inquiries of management about the methods of preparing the information and comparing the information for consistency with management's responses to my inquiries, the basic financial statements, and other knowledge I obtained during my audit of the basic financial statements. I do not express an opinion or provide any assurance on the information because the limited procedures do not provide us with sufficient evidence to express an opinion or provide any assurance.

Supplementary and Other Information

My audit was conducted for the purpose of forming opinions on the financial statements that collectively comprise the Charter School basic financial statements, The accompanying supplementary information such as the combining and individual fund financial statements and the schedules of expenditures of federal and state awards, as required by the Title 2 U.S. Code of Federal Regulations Part 200, Uniform Administrative Requirements, Cost Principles, and Audit Requirements for Federal Awards; and New Jersey's OMB Circular 15-08, Single Audit Policy for Recipients of Federal Grants, State Grants and State Aid, and the other information, such as the introductory and statistical sections are presented for purposes of additional analysis and are not a required part of the basic financial statements.

The accompanying supplementary schedules such as the combining and individual fund financial statements and the schedules of expenditures of federal and state awards are the responsibility of management and were derived from and relate directly to the underlying accounting and other records used to prepare the basic financial statements. Such information has been subjected to the auditing procedures applied in the audit of the basic financial statements and certain additional procedures, including comparing and reconciling such information directly to the underlying accounting and other records used to prepare the basic financial statements or to the basic financial statements themselves, and other additional procedures in accordance with auditing standards generally accepted in the United States of America. In my opinion, the supplementary schedules and the schedules of expenditures of federal and state awards are fairly stated, in all material respects, in relation to the basic financial statements as a whole.

The accompanying other information such as the introductory and statistical sections has not been subjected to the auditing procedures applied in the audit of the basic financial statements, and accordingly, I do not express an opinion or provide any assurance on it.

Other Reporting Required by Government Auditing Standards

In accordance with *Government Auditing Standards*, I have also issued my report dated February 7, 2019 on my consideration of the Philip's Academy Charter School of Paterson's internal control over financial reporting and on my tests of its compliance with certain provisions of laws, regulations, contracts and grant agreements and other matters.

The purpose of that report is to describe the scope of my testing of internal control over financial reporting and compliance and the results of that testing, and not to provide an opinion on the internal control over financial reporting or on compliance. That report is an integral part of an audit performed in accordance with *Government Auditing Standards* in considering the Philip's Academy Charter School of Paterson's internal control over financial reporting and compliance.

Licensed Public School Accountant No. 20CS00206400

Gerald D. Longo

Certified Public Accountant

herall longo

February 7, 2019

REQUIRED SUPPLEMENTARY INFORMATION MANAGEMENT'S DISCUSSION AND ANALYSIS

Management's Discussion and Analysis For the Fiscal Year Ended June 30, 2018 (Unaudited)

This section of Philip's Academy Charter School of Paterson's annual financial report presents its discussion and analysis of the Board's financial performance during the fiscal period that ended on June 30, 2018. Please read it in conjunction with the transmittal letter at the front of this report and the Board's financial statements, which immediately follows this section.

FINANCIAL HIGHLIGHTS

Key financial highlights for the 2017-18 fiscal period include the following:

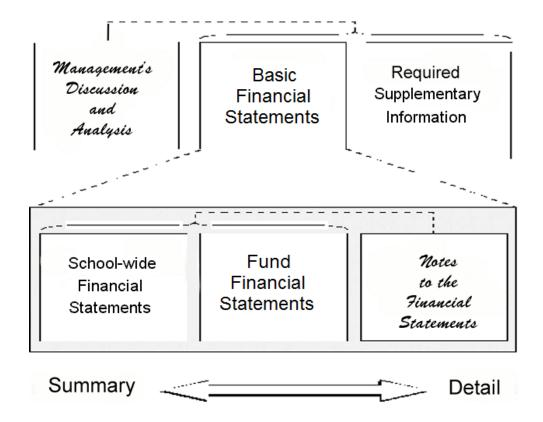
- Total Net Position was \$20,682.
- The unrestricted General Fund balance at June 30, 2018 is \$20,682.

OVERVIEW OF THE FINANCIAL STATEMENTS

The financial section of the annual report consists of four parts – Independent Auditor's Report, required supplementary information that includes the management's discussion and analysis (this section), the basic financial statements, and supplemental information. The basic financial statements include two kinds of statements that present different views of the Philip's Academy Charter School of Paterson.

Management's Discussion and Analysis For the Fiscal Year Ended June 30, 2018 (Unaudited)

Figure A-1. Required Components of the Board's Annual Financial Report



- The first two statements are school-wide financial statements that provide both short-term and long-term information about the Philip's Academy Charter School of Paterson's overall financial status.
- The remaining statements are fund financial statements that focus on individual parts of the Philip's Academy Charter School of Paterson, reporting the Philip's Academy Charter School of Paterson's operation in more detail than the school-wide statements.
- The governmental funds statements tell how basic services such as regular and special education were financed in short term as well as what remains for future spending.
- Proprietary funds statements offer short- and long-term financial information about the Food Service activities. Philip's Academy Charter School of Paterson does not operate a food service.

Management's Discussion and Analysis For the Fiscal Year Ended June 30, 2018 (Unaudited)

The financial statements also include notes that explain some of the information in the statements and provide data that are more detailed. Figure A-1 summarizes the major features of the Philip's Academy Charter School of Paterson's financial statements, including the portion of the Philip's Academy Charter School of Paterson's activities they cover and the types of information they contain. The remainder of this overview section of management's discussion and analysis highlights the structure and contents of each of the statements.

Figure A-2 - Major Features of the School-wide and Financial Statements

	School-wide <u>Statement</u> s	Fund Financial St	atements
	 	Governmental Funds	Proprietary Funds
Scope	Entire school (except fiduciary funds)	The activities of the Philip's Academy Charter School of Paterson that are for the school operations and not proprietary or fiduciary, such as teachers' salaries, special education and building maintenance, food service, and community education	Activities the Philip's Academy Charter School of Paterson operates similar to private businesses: Internal service fund
Required financial statements	Statement of net position Statement of activities	Balance sheet	Statement of net position
	Statement of activities	Statement of revenue expenditures and changes in fund balances	Statement of revenue, expenses, and changes in fund net position
Accounting Basis and measurement focus	Accrual accounting and economic resources focus	Modified accrual accounting and current financial focus	Statement of cash flows Accrual accounting and economic resources focus
Type of asset/liability information	All assets and liabilities, both financial and capital, short-term and long-term	Generally assets expected to be used up and liabilities that come due during the year or soon there after; no capital assets or long-term liabilities included	All assets and liabilities, both financial and capital, and short-term and long- term
Type of inflow/out flow information	All revenues and expenses during year, regardless of when cash is received or paid	Revenues for which cash is received during or soon after the end of the year; expenditures when goods or services have been received and the related liability is due and payable	All revenues and expenses during the year, regardless of when cash is received or paid

Management's Discussion and Analysis For the Fiscal Year Ended June 30, 2018 (Unaudited)

School-wide Statements

The school-wide statements report information about the Philip's Academy Charter School of Paterson as a whole using accounting methods similar to those used by private-sector companies. The statement of net position includes all of the Philip's Academy Charter School of Paterson's assets and liabilities. All of the current year's revenue and expenses are accounted for in the statement of activities regardless of when cash is received or paid.

The two school-wide statements report the Philip's Academy Charter School of Paterson's net position and how they have changed. Net position – the difference between the Philip's Academy Charter School of Paterson's assets and liabilities – are one way to measure the Philip's Academy Charter School of Paterson's financial health or position.

In the school-wide financial statements, the Philip's Academy Charter School of Paterson's activities are shown in two categories:

- Governmental activities- Most of the Philip's Academy Charter School of Paterson's basic services are included here, such as regular and special education, transportation, administration, and community education. Property taxes and state aid finance most of these activities
- Business-type activities- This is not applicable to Philip's Academy Charter School of Paterson.

Fund Financial Statements

The fund financial statements provide more detailed information about the Philip's Academy Charter School of Paterson's funds – focusing on its most significant or "major" funds – not the Philip's Academy Charter School of Paterson as a whole.

Funds are accounting devices the Philip's Academy Charter School of Paterson uses to keep track of specific sources of funding and spending on particular programs:

• Some funds are required by State law.

Management's Discussion and Analysis For the Fiscal Year Ended June 30, 2018 (Unaudited)

The Philip's Academy Charter School of Paterson uses other funds, established in accordance with the State of New Jersey Uniform Chart, to control and manage money for particular purposes (e.g., repaying its long-term debts) or to show that it is properly using certain revenues (e.g., federal funds).

The Philip's Academy Charter School of Paterson has three kinds of funds:

- Governmental funds- Most of the Philip's Academy Charter School of Paterson's basic services are included in governmental funds, which generally focus on (1) how cash and other financial assets that can readily be converted to cash flow in and out and (2) the balances left at year-end that are available for spending. Consequently, the governmental funds statements provide a detailed short-term view that helps to determine whether there are more or fewer financial resources that can be spent in the near future to finance the Philip's Academy Charter School of Paterson's programs. Because this information does not encompass the additional long-term focus of the school-wide statements, we provide additional information at the bottom of the governmental funds statements that explain the relationship (or differences) between them.
- **Proprietary funds** Services for which the Philip's Academy Charter School of Paterson charges a fee are generally reported in proprietary funds. Proprietary funds are reported in the same way as the school-wide statements.
- **Fiduciary funds** The Philip's Academy Charter School of Paterson is the trustee, or *fiduciary*, for assets that belong to others such as scholarship fund, payroll and payroll agency funds, and student activity funds. The Philip's Academy Charter School of Paterson is responsible for ensuring that the assets reported in these funds are used for their intended purposes. All of the Philip's Academy Charter School of Paterson's fiduciary activities are reported in a separate statement of fiduciary net position and a statement of changes in fiduciary net position. I exclude these activities from the Philip's Academy Charter School of Paterson's government-wide financial statements because the Philip's Academy Charter School of Paterson cannot use these assets to finance its operations.

FINANCIAL ANALYSIS OF THE PHILIPS ACADEMY CHARTER SCHOOL AS A WHOLE

Net position. The Philip's Academy Charter School of Paterson's net position is \$20,682 as of June 30, 2018. (See Table A-1).

Governmental

\$20,682

Management's Discussion and Analysis For the Fiscal Year Ended June 30, 2018 (Unaudited)

The Philip's Academy Charter School of Paterson's financial position is the product of these factors:

- Special Revenue Fund Federal Aid Revenues and expenditures were \$176,737
- General Fund Revenues were \$1,770,927.
- General Fund Expenditures were \$1,806,701.

Table A-1 PHILIPS ACADEMY CHARTER SCHOOL OF PATERSON Statement of Net Position As of June 30, 2018

	<u>Total</u>
Current and Other Assets	\$235,928
Capital Assets (Including Business Activities)	0
Total Assets	\$235,928
Current Liabilities	\$ 215,246
Other Liabilities	0
Total Liabilities	215,246
Net Assets:	
Invested In Capital Assets, Net	0
Unrestricted	 20,682
Total Net Position	\$20,682

Total Governmental Revenues and beginning assets are adjusted by net adjusted expenditures resulting in a calculation of net position of \$20,682 as of June 30, 2018.

Management's Discussion and Analysis For the Fiscal Year Ended June 30, 2018 (Unaudited)

Table A-2 PHILIPS ACADEMY CHARTER SCHOOL OF PATERSON Statement of Net Position - School Wide For the Fiscal Year Ended June 30, 2018

Revenues	Total	Percent
Program revenues		
Charges for services		
Operating grants and contributions		
General revenues		
Local Share	\$ 145,902	7%
State Aid-Unrestricted	1,458,596	70%
Federal Aid	176,737	8%
Federal and State Aid-Restricted	153,693	7%
Other	162,736	8%
Total revenues	\$ 2,097,664	100%
Expenses	 	
Regular Instruction	1,179,510	55%
General Administrative	361,042	17%
School Administrative	526,184	25%
On-behalf TPAF Social Security/Pension/Medical	66,702	2%
Capital Outlay	 	
	\$ 2,133,438	99%
(Decrease) in net position	(35,774)	
Beginning Fund balance 07/01/17	 56,456	
FundBalance 06/30/2018	\$ 20,682	
Net Pension Adjustment	 0	
Net Position 06/30/2018	\$ 20,682	

Management's Discussion and Analysis For the Fiscal Year Ended June 30, 2018 (Unaudited)

Table A-3 (See Exhibit A-2) PPHILIPS ACADEMY CHARTER SCHOOL OF PATERSON Statement of Cost of Serivces Total and Net - School Wide For the Fiscal Year Ended June 30, 2018

Functions/Programs	Source	_	otal Cost of Services	Net Cost of Services			
Governmental Activities							
Instruction Regular	B-2	\$	1,179,510	\$	1,179,510		
Support Services							
General Administrative Services	B-2		361,042		361,042		
School Administrative Services	B-2		526,184		526,184		
On-behalf TPAF Social Security	B-2		66,702		66,702		
Capital Outlay	B-2		-		-		
Total Governmental Activities		\$	2,133,438	\$	2,133,438		

FINANCIAL ANALYSIS OF THE PHILIP'S ACADEMY CHARTER SCHOOL FUNDS

The financial performance of the Philip's Academy Charter School of Paterson as a whole is reflected in its governmental activities Exhibit A-2. As the Philip's Academy Charter School of Paterson completed the year, its general funds reported a combined fund balance of \$20,682.

Revenues for the Philip's Academy Charter School of Paterson's governmental funds were \$2,097,664 while total expenses were \$2,133,438. (Table A-4) (Exhibit B-2)

GENERAL FUND

The General Fund includes the primary operations of the Philip's Academy Charter School of Paterson in providing educational services to students for Kindergarten to First Grade.

PHILIP'S ACADEMY CHARTER SCHOOL OF PATERSON Management's Discussion and Analysis For the Fiscal Year Ended June 30, 2018 (Unaudited)

The following presents a summary of Revenues - Schoolwide

Table A-4 (See Exhibit B-2) PHILIPS ACADEMY CHARTER SCHOOL OF PATERSON Changes in Revenues - School Wide For the Fiscal Year Ended June 30

Revenues - School Wide	Year Ended June 30, 2018		_	Year Ended ine 30, 2017	Amount of Increase (Decrease)		
Local Sources:							
Local Share	\$	145,902	\$	634,622	\$	780,524	
State Share		1,458,596		-		1,458,596	
Misc Revenue		162,736		599,053		761,789	
Total Local Revenue	\$	1,767,234	\$	1,233,675	\$	3,000,909	
Intergovernmental							
State Sources	\$	153,693	\$	71,798	\$	225,491	
Federal Sources		176,737		276,821		453,558	
Total Intergovernmental Sources	\$	330,430	\$	348,619	\$	679,049	
Total Revenue	\$	2,097,664	\$	1,582,294	\$	3,679,958	

The following presents a summary of Expenditures – Schoolwide.

Table A-5 (See Exhibit B-2) PHILIPS ACADEMY CHARTER SCHOOL OF PATERSON Changes in Expenditures - School Wide For the Fiscal Year Ended June 30

Amount of Year Ended Year Ended Increase **Expenditures - School Wide** June 30, 2018 June 30, 2017 (Decrease) **Current:** 1,179,510 \$ 794,750 \$ 384,760 Regular Instruction General Administrative Services 361,042 438,215 (77,173)School Administration 526,184 258,851 267,333 On-behalf TPAF Social Security 34,022 32,680 66,702 Capital outlay **Total Expenditures** 2,133,438 1,525,838 607,600

Management's Discussion and Analysis For the Fiscal Year Ended June 30, 2018 (Unaudited)

UNRESERVED-UNDESIGNATED FUND BALANCE AS A PERCENTAGE OF EXPENDITURES

The following table shows the General Fund unreserved-undesignated fund balance.

Table A-6 PHILIPS ACADEMY CHARTER SCHOOL OF PATERSON Changes in Unreserved/Undesignated Fund Balance - School wide For the Fiscal Year Ended June 30

General Fund	<u>2018</u>	<u>2017</u>
Unreserved-Undesignated		
Fund Balance	20,682	56,456
Expenditures	2,133,438	1,525,838
Percentage	1.0%	3.0%

The Philip's Academy Charter School of Paterson values its fund balances as a vehicle for addressing unbudgeted and emergent needs that occur during the school year. The fund balance designated to support the subsequent years budget is \$20,682 for the 2018-19 school year.

FACTORS BEARING ON THE SCHOOL'S FUTURE

While many factors influence the Charter School's future, the availability of State funding and the economy will have the most impact on educational and fiscal decisions in the future.

These and many other factors were considered by the Charter School's administration during the process of developing the fiscal year 2018-19 budget. The primary factors were the Charter School's projected student population, anticipated state and federal aid as well as increasing salary and related benefit costs. These indicators were considered when adopting the budget for fiscal year 2018-2019.

CONTACTING THE PHILIP'S ACADEMY CHARTER SCHOOL'S FINANCIAL MANAGEMENT

This financial report is designed to provide our citizens, taxpayers, customers, and investors and creditors with a general overview of the Philip's Academy Charter School of Paterson's finances and to demonstrate the Philip's Academy Charter School of Paterson's accountability for the money it receives. If you have questions about this report or need additional financial information, contact the Business Office, Philip's Academy Charter School of Paterson, 342 Central Avenue, Newark, NJ 07103

BASIC FINANCIAL STATEMENTS The basic financial statements provide a financial overview of the Philip's Academy Charter School of Paterson's operations. These financial statements present the financial position and operating results of all funds as of June 30, 2018.



PHILIPS ACADEMY CHARTER SCHOOL OF PATERSON Statement of Net Position As of June 30, 2018

	Governmental Activities				
ASSETS					
Cash and cash equivalents	\$	85,479	-	\$	85,479
Accounts Receivable		150,449	-		150,449
Capital assets, net		_			-
Total Assets		235,928			235,928
Deferred outflows of resources					
Pension deferred outflows		-	-		-
Total assets and deferred outflows of resources	\$	235,928	\$ -	\$	235,928
LIABILITIES					
Accounts payable		215,246	-		215,246
Net pension liability		-	-		-
Total liabilities		215,246	-		215,246
Deferred inflows of resources					
Pension deferred inflows					
NET POSITION					
Invested in capital assets, net		-	-		-
Unrestricted		20,682	-		20,682
Total net position	\$	20,682	\$ -	\$	20,682
Fund Balance June 30, 2018 - B-1	\$	20,682			
Cost of capital assets net accumulated depreciation		0			
Net position before pension adjustments		20,682			
Less pension adjustments net		0			
Total net position - June 30, 2018	\$	20,682			

The accompanying Notes to the Basic Financial Statements are an integral part of this statement.

Exhibit A-2

Statement of Activities

For the Fiscal Year Ended June 30, 2018

Punctions/Programs Punctions Puncti					Program Revenues				Cha	anges in Net Po	sitio	n
Regular \$ (1,179,510) \$ (326,737) \$ (852,773) \$ (852,773) Support services: Ceneral administration (361,042) - (361,042) (361,042) School administrative services/ operations plant serv. (526,184) (526,184) (526,184) (526,184) On - behalf TPAF Social Security (66,702) (66,702) (66,702) (66,702) (66,702) Capital Outlay -	Functions/Programs		Expenses	Charges for Grants and		Grants and					Total	
Regular \$ (1,179,510) \$ (326,737) \$ (852,773) Support services: General administatrion (361,042) - (361,042) (526,184) School administrative services/ operations plant serv. (526,184) (526,184) (526,184) (526,184) On - behalf TPAF Social Security (66,702) (66,702) (66,702) (66,702) (66,702) (70,002) <td></td>												
Support services: General administatrion (361,042) - (361,042) (361,042) (361,042) (361,042) (361,042) (361,042) (361,042) (361,042) (526,184) (526,18	Instruction:											
General administatrion (361,042) - (361,042) (361,042) School administrative services/ operations plant serv. (526,184) (526,184) (526,184) On - behalf TPAF Social Security (66,702) (66,702) (66,702) Capital Outlay -	Regular	\$	(1,179,510)		\$	(326,737)		\$	(852,773)		\$	(852,773)
School administrative services/ operations plant serv. (526,184) (526,184) (526,184) On - behalf TPAF Social Security (66,702) (66,702) (66,702) (66,702) Capital Outlay -	Support services:											
On - behalf TPAF Social Security (66,702) (66,702) (66,702) (66,702) (66,702) (66,702) (66,702) (7 - 1 - 2 - 2 - 2 - 2 - 2 - 2 - 2 - 2 - 2	General administatrion		(361,042)			-			(361,042)			(361,042)
Capital Outlay -			(526,184)						(526,184)			(526,184)
Total governmental activities (2,133,438) (326,737) (1,806,701) (1,806,701)	On - behalf TPAF Social Security		(66,702)						(66,702)			(66,702)
Business-type activities: -<	Capital Outlay		_						-			-
Food Service - <	Total governmental activities		(2,133,438)			(326,737)			(1,806,701)			(1,806,701)
Total business-type activities	Business-type activities:											
Total primary government \$ (2,133,438) \$ 0 \$ (326,737) \$ (1,806,701) \$ - \$ (1,806,701) \$	Food Service											
Ceneral revenues: Local Share	Total business-type activities											
Local Share \$ 145,902 \$ 145,902 State Share 1,458,596 - 1,458,596 State and Federal Aid 153,693 - 153,693 Miscellaneous Income 12,736 - 12,736 Total general revenues, special items 1,770,927 - 1,770,927 Change in Net Position (Decrease) (35,774) 0 (35,774) Net Pension Adjustment Exhibit B-1 0 0 Net Position - June 30, 2017 56,456 0 56,456	Total primary government	\$	(2,133,438)	\$ 0	\$	(326,737)		\$	(1,806,701)	\$ -	\$	(1,806,701)
State Share 1,458,596 - 1,458,596 State and Federal Aid 153,693 - 153,693 Miscellaneous Income 12,736 - 12,736 Total general revenues, special items 1,770,927 - 1,770,927 Change in Net Position (Decrease) (35,774) 0 (35,774) Net Pension Adjustment Exhibit B-1 0 0 Net Position - June 30, 2017 56,456 0 56,456		Ge	neral revenues:									
State and Federal Aid 153,693 - 153,693 Miscellaneous Income 12,736 - 12,736 Total general revenues, special items 1,770,927 - 1,770,927 Change in Net Position (Decrease) (35,774) 0 (35,774) Net Pension Adjustment Exhibit B-1 0 0 0 Net Position - June 30, 2017 56,456 0 56,456				Local Share				\$	145,902		\$	145,902
Miscellaneous Income 12,736 - 12,736 Total general revenues, special items 1,770,927 - 1,770,927 Change in Net Position (Decrease) (35,774) 0 (35,774) Net Pension Adjustment Exhibit B-1 0 0 0 Net Position - June 30, 2017 56,456 0 56,456				State Share					1,458,596	-		1,458,596
Total general revenues, special items 1,770,927 - 1,770,927 Change in Net Position (Decrease) (35,774) 0 (35,774) Net Pension Adjustment Exhibit B-1 0 0 Net Position - June 30, 2017 56,456 0 56,456				State and Feder	al Aic	l			153,693	-		153,693
Change in Net Position (Decrease) (35,774) 0 (35,774) Net Pension Adjustment Exhibit B-1 0 0 Net Position - June 30, 2017 56,456 0 56,456				Miscellaneous	Incom	e			12,736	-		12,736
Net Pension Adjustment Exhibit B-1 0 0 Net Position - June 30, 2017 56,456 0 56,456		To	tal general reve	nues, special iten	ıs				1,770,927	-		1,770,927
Net Position - June 30, 2017			Change in N	et Position (Decr	ease)				(35,774)	0		(35,774)
		Ne	t Pension Adjus	stment Exhibit B-	1				0			0
Net Position - June 30, 2018 \$ 20,682 \$ - \$ 20,682		Ne	t Position - June	e 30, 2017					56,456	0		56,456
		Ne	t Position - June	e 30, 2018				\$	20,682	\$ -	\$	20,682

The accompanying Notes to the Basic Financial Statements are an integral part of this document.





Balance Sheet Governmental Funds As of June 30, 2018

		General Fund		Special Revenue Fund			Total ernmental Funds
ASSETS							
Cash and cash equivalents	\$	73,615	\$	11,864			85,479
Receivables, net	Ψ	130,918	Ψ	19,531			150,449
Total assets	\$	204,533	\$	31,395		\$	235,928
LIABILITIES AND FUND BALANCES	<u> </u>	- ,	<u> </u>			_	
Liabilities:							
Accounts payable	\$	183,851	\$	31,395		\$	215,246
Total liabilities	-	183,851		31,395			215,246
Fund Balances:				<u> </u>			
Unreserved, reported in:							
General fund		20,682					20,682
Total Fund balances		20,682		-			20,682
Total liabilities and fund balances	\$	204,533	\$	31,395			
Capital assets used in governmental activities a therefore are not reported in the funds. The cosaccumulated depreciation					- -		
Net position of governmental activities							\$20,682
Deferred Outflows related to pension contribut Liability measurement date and other deferred resources and therefore, are not reported in the	items	are not curr	ent fir	nancial			
Deferred Inflows related to pension actuarial g in actual returns and assumed returns and othe liabilities in the fund statements. (See Note 5)							
Long-term liabilities, including net pension lia current period and therefore are not reported as (See Note 5)				ayable in the			
Net position of governmental activities - June	30, 20	018				\$	20,682

The accompanying Notes to the Basic Financial Statements are an integral part of this document.

PHILIPS ACADEMY CHARTER SCHOOL OF PATERSON Statement of Revenues, Expenditures, And Changes in Fund Balances Governmental Funds

For the Fiscal Year Ended June 30, 2018

	General Fund		Special Revenue Fund	Total Governmental Funds			
REVENUES							
Local sources:							
Local Share	\$	145,902	\$	\$	145,902		
State Share		1,458,596			1,458,596		
Miscellaneous		12,736	150,000		162,736		
Total - Local Sources		1,617,234			1,617,234		
State Sources		153,693	-		153,693		
Federal Sources			176,737		176,737		
Total Revenues	\$	1,770,927	\$ 326,737	\$	2,097,664		
EXPENDITURES							
Current:							
Regular instruction	\$	852,773	\$ 326,737	\$	1,179,510		
Support services- General Administrative		361,042	-		361,042		
Support Services- School Admin/ operations plant se		526,184			526,184		
On-behalf TPAF Social Security/Pension/Medical		66,702			66,702		
Capital outlay		-			-		
Total Expenditures		1,806,701	 326,737		2,133,438		
Excess (Deficiency) of revenues							
over expenditures		(35,774)	 		(35,774)		
OTHER FINANCING SOURCES (USES)							
Transfers in		_			_		
Transfers out		_			_		
Total other financing sources and uses		-			-		
Net change in fund balances (Decrease)		(35,774)			(35,774)		
Fund balance - July 1, 2017		56,456	 		56,456		
Fund balance - June 30, 2018	\$	20,682		\$	20,682		

The accompanying Notes to the Basic Financial Statements are an integral part of this document.

Reconciliation of the Statement of Revenues, Expenditures, and Changes in Fund Balances of Governmental Funds to the Statement of Activities For the Fiscal Year Ended June 30, 2018

Total net change in fund balances (Decrease) - governmental funds (from B-2)		\$	(35,774)
Amounts reported for governmental activities in the statement			
of activities (A-2) are different because:			
Capital outlays are reported in governmental funds as expenditures.			
However, in the statement of activities, the cost of those assets is			
allocated over their estimated useful lives as depreciation expense. This is			
the amount by which capital outlays exceeded depreciation in the period. (Note 2)			
Depreciation expense	\$ -		
Capital outlays	-		
		-	
		\$	-
Pension contributions are reported in governmental funds as expenditures; however, in the statement of			
activities, the contributions are adjusted for actuarial valuation adjustments, including service and			
interest costs, administrative costs, investment returns, and experience/assumption. This is the amount			
by which net pension liability and deferred inflows/outflows related to pension changed during the period.			
		Φ.	(25.77.4)
Change in net position of governmental activities (Decrease)		<u> </u>	(35,774)

The accompanying Notes to the Basic Financial Statements are an integral part of this statement.

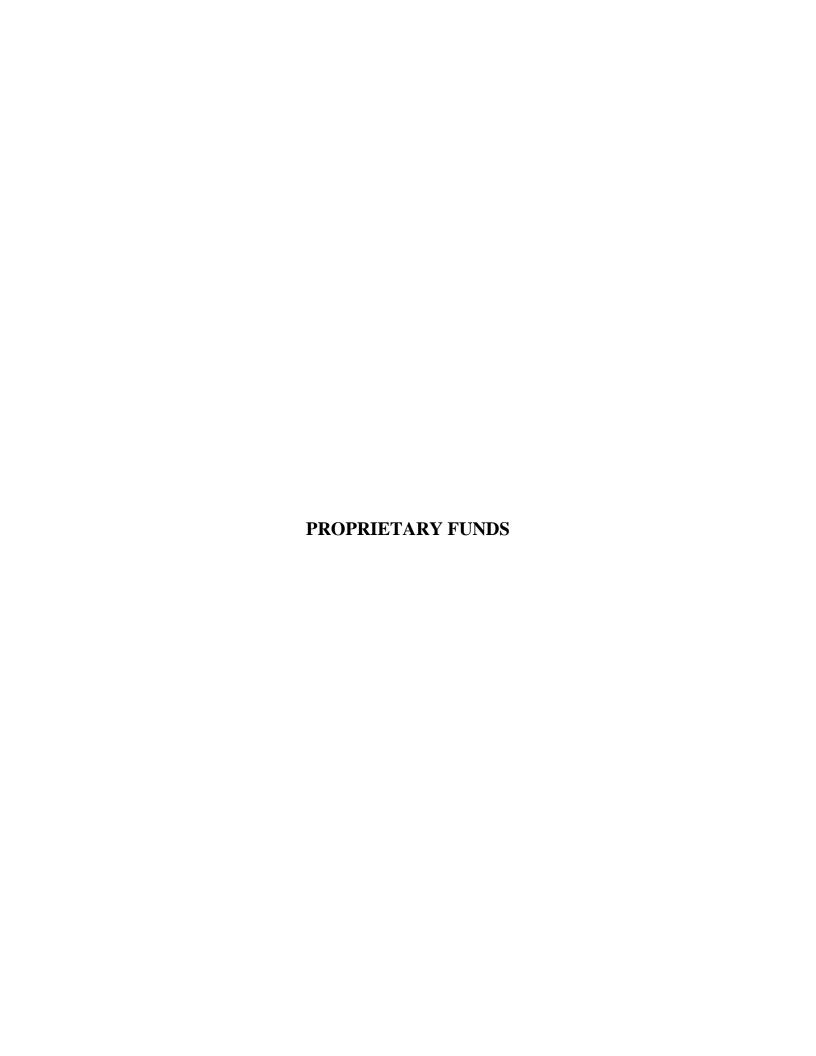


EXHIBIT B-4

PHILIPS ACADEMY CHARTER SCHOOL OF PATERSON

Statement of Net Assets Proprietary Funds As of June 30, 2018

NOT APPLICABLE

Exhibit B-5

PHILIPS ACADEMY CHARTER SCHOOL OF PATERSON Statement of Revenues, Expenses, and Changes in Net Position Proprietary Funds For the Year Ended June 30, 2018

EXHIBIT B-6

PHILIPS ACADEMY CHARTER SCHOOL OF PATERSON Statement of Cash Flows Proprietary Funds For the Fiscal Year Ended June 30, 2018

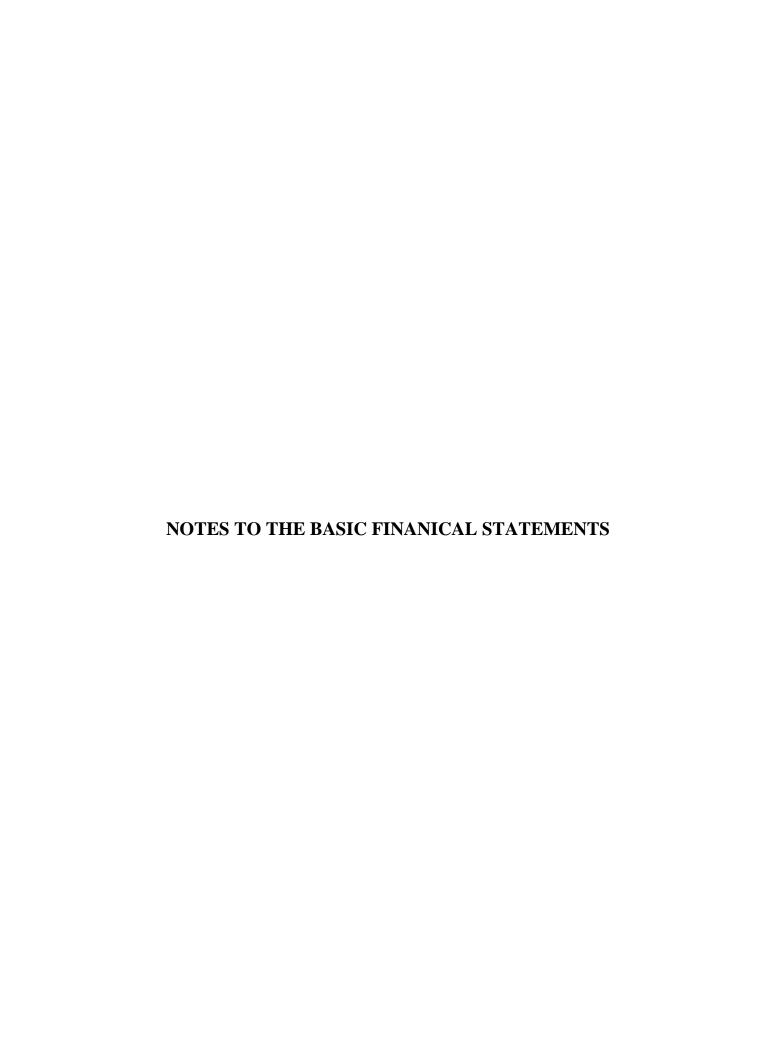


Exhibit B-7

PHILIPS ACADEMY CHARTER SCHOOL OF PATERSON Statement of Fiduciary Net Position Fiduciary Funds As of June 30, 2018

Exhibit B-8

PHILIPS ACADEMY CHARTER SCHOOL OF PATERSON Statement of Changes in Fiduciary Net Position Fiduciary Funds For the Fiscal Year Ended June 30, 2018



Notes to the Basic Financial Statements For the Fiscal Year Ended June 30, 2018

1. DESCRIPTION OF THE CHARTER SCHOOL AND REPORTING ENTITY

Philip's Academy Charter School of Paterson ("Charter School") is an instrumentality of the State of New Jersey, established to function as an education institution. The Board of Trustees (the 'Board") consists of appointed officials and are responsible for the fiscal control of the Charter School. A Principal is appointed by the Board and is the administrative control of the Charter School.

A reporting entity is comprised primary government, component units and other organizations that are included to insure that the financial statements of the Charter School are not misleading. The primary government consists of all funds, departments, boards and agencies that are not legally separate from the Charter School. For the Charter School, this includes general operations, food service and student related activities for the Charter School.

The primary criterion for including activities within the Charter School's reporting entity, as set forth in Section 2100 of the GASB Codification of Governmental Accounting and Financial Reporting Standards, is the degree of oversight responsibility maintained by the Charter School. Oversight responsibility includes financial interdependency, section of governing authority, designation of management, ability to significantly influence operations and accountability for fiscal matters. The combined financial statements include all funds of the Charter School over which the Board exercises operating control. There were no additional entities required to be included in the reporting entity under the criteria as described above, in the current fiscal year. Furthermore, the Charter School is not includable in any other reporting entity on the basis of such criteria.

2. SUMMARY OF SIGNIFICANT ACCOUNTING POLICIES

The financial statements of the Charter School have been prepared in conformity with generally accepted accounting principles (GAAP) as applied to governmental units. The Governmental Accounting Standards Board (GASB) is the accepted standard-setting body for establishing governmental accounting and financial reporting principles. The Charter School also applies Financial Accounting Standards Board (FASB) Statements and Interpretations issued on or before November 30, 1989, to its governmental activities provided they do no conflict with or contradict GASB pronouncements. The most significant of the Charter School's accounting policies are described below.

A. Basis of Presentation

The Charter School's basic financial statements consists of government-wide statements, including a statement of net assets and a statement of activities, and fund financial statements that provide a more detailed level of financial information.

Notes to the Basic Financial Statements For the Fiscal Year Ended June 30, 2018

2. <u>SUMMARY OF SIGNIFICANT ACCOUNTING POLICIES (continued)</u>

Government-Wide Statements

The statement of net position and the statement of activities display information about the Charter School as a whole. These statements include the financial activities of the primary government, except for fiduciary funds.

The statement of net position presents the financial condition of the governmental activities of the Charter School at fiscal year-end. The statement of activities presents a comparison between direct expenses and program revenues for each program or function of the Charter School's governmental activities. Direct expenses are those that are specifically associated with a service, program or department and therefore clearly identifiable to a particular function. Program revenues include charges paid by the recipient of the goods or services offered by the program, grants and contributions that are restricted to meeting the operational or capital requirements of a particular program. Revenues that are not classified as program revenues are presented as general revenues of the Charter School, with certain limited expectations. The comparison of direct expenses with program revenues identifies the extent to which each governmental function is self-financing or draws from the general revenues of the Charter School.

GASB Pronouncements

GASBS Implemented in the 2018 Fiscal Year

The GASB issued Statement No. 75, Accounting and Financial Reporting/or Postemployment Benefits Other Than Pensions. This Statement replaces the requirements of Statement 45 and requires governments to report a liability on the face of the financial statements for the OPEB that they provide. Statement No. 75 requires governments in all types of OPEB plans to present more extensive note disclosures and required supplementary information (RSI) about their OPEB liabilities. The requirements of this Statement are effective for financial statements for reporting periods beginning after June 15, 2017. The Charter School has adopted GASB Statement No. 75 during the year ended June 30, 2018, which resulted in the recording of full accrual revenues and expenses and additional financial statement disclosures.

In March 2017, GASB issued Statement No. 85, *Omnibus 2017*. This Statement establishes accounting and financial reporting requirements for blending component units, goodwill, fair value measurement and application, and postemployment benefits (pensions and other postemployment benefits). The requirements of this Statement are effective for periods beginning after June 15, 2017. The Charter School has adopted GASB Statement No. 85 during the year ended June 30, 2018 and it did not have a significant impact on the financial statements.

Notes to the Basic Financial Statements For the Fiscal Year Ended June 30, 2018

Recently Issued and Adopted Accounting Principles

The GASB issued Statement No. 84, Fiduciary Activities in January 2017. This Statement establishes standards of accounting and financial reporting for fiduciary activities. The requirements of this Statement are effective for periods beginning after December 15, 2018. Management has not yet determined the impact of this statement on the financial statements. The GASB issued Statement No. 87, Leases in June 2017. This Statement establishes standards of accounting and financial reporting for leases by lessees and lessors. The requirements of this Statement are effective for periods beginning after December 15, 2019. Management has not yet determined the impact of this statement on the financial statements.

Fund Financial Statements

During the fiscal year, the Charter School segregates transactions related to certain Charter School functions or activities in separate funds in order to aid financial management and to demonstrate legal compliance. Fund financial statements are designed to present financial information of the Charter School at this more detailed level. The focus of governmental and enterprise fund financial statements is on major funds. Each major fund is presented in a separate column.

B. Fund Accounting

The Charter School uses funds to maintain its financial records during the fiscal year. A fund is defined as a fiscal and accounting entity with a self-balancing set of accounts.

Governmental Funds

Government funds are those through which most governmental functions typically are financed. Governmental fund reporting focuses on the sources, uses and balances of current financial resources. Expendable assets are assigned to the various governmental funds according to the purposes for which they may or must be used. Current liabilities are assigned to the fund from which they will be paid. The difference between governmental fund assets and liabilities is reported as fund balance. The following are the Charter School's major governmental funds:

<u>General Fund</u> - The General Fund is the general operating fund of the Charter School. It is used to account for all financial resources except those required to be accounted for in another fund. Included are certain expenditures for vehicles and movable instructional or noninstructional equipment that are classified in the Capital Outlay subfund.

As required by the New Jersey State Department of Education, the Charter School included budgeted capital outlay in this fund. Generally accepted accounting principles as they pertain to governmental entities state that General Fund resources may be used to directly finance capital outlays for long-lived improvements as long as the resources in such cases are derived exclusively from unrestricted revenues.

Notes to the Basic Financial Statements For the Fiscal Year Ended June 30, 2018

2. <u>SUMMARY OF SIGNIFICANT ACCOUNTING POLICIES (continued)</u>

Resources for budgeted capital outlay purposes are normally derived from State of New Jersey Aid, district taxes and appropriated fund balance. Expenditures are those that result in the acquisition of or additions to fixed assets for land, existing buildings, improvements of grounds, construction of buildings, additions to or remodeling of buildings that the purchase of built-in equipment. These resources can be transferred from and to Current Expense by board resolution.

Special Revenue Fund - The Special Revenue Fund is used to account for the proceeds of specific revenue from State and Federal Government, (other than major capital projects, Debt Service of the Enterprise Funds) and local appropriations that are legally restricted to expenditures for specified purposes.

Proprietary Funds

The focus of Proprietary Fund measurement is upon determination of net income, financial position and cash flows. The generally accepted accounting principles applicable are those similar to businesses in the private sector. The following is a description of the proprietary fund of the Charter School:

Enterprise Fund - The Enterprise Fund is utilized to account for operations that were financed and operated in a manner similar to private business enterprises - where the intent of the Charter School is that the costs (i.e. expenses including depreciation and indirect costs) of providing goods or services to the students on a continuing education basis be financed or recovered primarily through user charges; or, where the Charter School has decided that periodic determination of revenues earned, expenses incurred, and/or net income is appropriate for capital maintenance, public policy, management control, accountability or other purposes.

All proprietary funds are accounted for on a cost of services or "capital maintenance" measurement focus. This means that all assets and all liabilities, whether current or noncurrent, associated with their activity are included on their balance sheets. Their reported fund equity (net position) is segregated into invested in capital assets net of related debt and unrestricted net position, if applicable. Proprietary fund type operating statements present increases (revenues) and decreases (expenses) in net total position.

Depreciation of fixed assets used by proprietary funds is charged as an expense against their operations.

Fiduciary Funds

<u>Trust and Agency Funds</u> - The Trust and Agency Funds are used to account for assets held by the Charter School in a trustee capacity or as an agent for individuals, private organizations, other governments and/or other funds.

Notes to the Basic Financial Statements For the Fiscal Year Ended June 30, 2018

2. <u>SUMMARY OF SIGNIFICANT ACCOUNTING POLICIES (continued)</u>

<u>Agency Funds</u> - Agency Funds are used to account for the assets that the Charter School holds on behalf of others as their agent. Agency Funds are custodial in nature and do not involve measurement of results of operations. Agency Funds include payroll and student activities funds.

C. Measurement Focus

Government-Wide Financial Statements

The government-wide financial statements are prepared using the economic resources measurement focus. All assets and liabilities associated with the operation of the Charter School are included on the Statement of Net Position.

Fund Financial Statements

All governmental funds are accounted for using a flow of current financial resources measurement focus. With this measurement focus, only current assets and current liabilities generally are included on the balance sheet. The statement of revenues, expenditures and changes in fund balances reports on the sources (i.e., revenues and other financing sources) and uses (i.e., expenditures and other financing uses) of current financial resources. This approach differs from the manner in which the governmental activities of the government-wide financial statements are prepared. Governmental fund financial statements therefore include a reconciliation with brief explanations to better identify the relationship between the government-wide statements and the statements for governmental funds.

All proprietary funds are accounted for on a flow of economic resources measurement focus. With this measurement, all assets and all liabilities associated with the operation of these funds are included on the balance sheet. Proprietary fund-type operating statements present increases (i.e., revenues) and decreases (i.e., expenses) in net total position.

Fiduciary funds are reported using the economic resources measurement focus.

D. Basis of Accounting

The modified accrual basis of accounting is used for measuring financial position and operating results of all governmental funds types, expendable trust funds and agency funds. Under the modified accrual basis of accounting, revenues are recognized when they become both measurable and available. "Measurable" means the amount of the transaction can be determined and "available" means collectible within the current period or soon enough thereafter to be used to pay liabilities of the current period. State equalization monies are recognized as revenue during the period in which they are appropriated. A one-year availability period is used for revenue recognition for all other governmental fund revenues. Expenditures are recognized in the accounting period in which the fund liability is incurred, except for principal and interest on general long-term debt which are recorded when due.

Notes to the Basic Financial Statements For the Fiscal Year Ended June 30, 2018

2. SUMMARY OF SIGNIFICANT ACCOUNTING POLICIES (continued)

The Charter School receives a portion of the local tax levy and state aid from school districts based upon the number of enrolled students. The State Department of Education in conjunction with the local Charter School revises the amounts to be received by the Charter School three times a year based upon the enrollment counts on June 1, October 15, and the last day of the school year. The local tax levy and state aid are susceptible to accrual. The Charter School records the entire anticipated local tax levy to be received at the start of the fiscal year based upon the June 1 enrollment count and certification from the New Jersey State Department of Education, since the revenue is both measurable and available. The Charter School is entitled to receive monies under the established payment schedule, which is revised after each enrollment count date, and the unpaid amount is considered to be an "accounts receivable".

At June 30, 2018, the Charter School will have an accounts receivable or accounts payable based upon the current year final enrollment count.

In its accounting and final reporting, the Charter School follows the pronouncements of the Governmental Accounting Standards Board (GASB) and the pronouncements of the Financial Accounting Standards Board (FASB) and its predecessor organizations issued on or before November 30, 1989, unless they conflict with or contradict GASB pronouncements. The Charter School's proprietary funds have elected not to apply the standards issued by FASB after November 30, 1989.

The accrual basis of accounting is used for measuring financial position and operating results of proprietary fund types and nonexpendable trust funds. Under this method, revenues are recognized in the accounting period in which they are earned and expenses are recognized when they are incurred.

E. Budgets/Budgetary Control

Annual appropriated budgets are prepared in the spring of each year for the general and special revenue funds. The budgets are submitted to the county office for approval. Budgets are prepared using the modified accrual basis of accounting, except for the special revenue fund as described later. The legal level of budgetary control is established at line item accounts within each fund. Line item accounts are defined as the lowest (most specific) level of detail as established pursuant to the minimum chart of accounts referenced in N.J.A.C. 6:20-2A.2(m)1. Transfers of appropriations may be made by School Board resolution at any time during the fiscal year subject to the limitation of P.L 2004 c73 (S 1701).

Formal budgetary integration into the accounting system is employed as a management control device during the year. For governmental funds, there are no substantial differences between the budgetary basis of accounting and accounting principles generally accepted in the United States of America (GAAP) with the exception of the legally mandated revenue recognition of the last state aid payment for budgetary purposes only and the special revenue fund as noted below.

Notes to the Basic Financial Statements For the Fiscal Year Ended June 30, 2018

2. SUMMARY OF SIGNIFICANT ACCOUNTING POLICIES (continued)

Encumbrance accounting is also employed as an extension of formal budgetary integration in the governmental fund types. Unencumbered appropriations lapse at fiscal year end.

The accounting records of the special revenue fund are maintained on the grant accounting budgetary basis. The grant accounting budgetary basis differs from GAAP in that the grant accounting budgetary basis recognizes encumbrances as expenditures and also recognizes the related revenues, whereas the GAAP basis does not. Sufficient supplemental records are maintained to allow for the presentation of GAAP basis financial reports.

Exhibit C-3 represents a reconciliation of the General Fund revenues and Special Revenue Fund revenues and expenditures from the budgetary basis of accounting as presented in the Budgetary Comparison Schedule - General Fund and Special Revenue Fund to the GAAP basis of accounting as presented in Exhibit B-2.

F. Encumbrances

Under encumbrance accounting purchase orders, contracts and other commitments for the expenditure of resources are recorded to reserve a portion of the applicable appropriation. Open encumbrances in governmental funds, other than the special revenue fund, are reported as reservations of fund balances at fiscal year end as they do not constitute expenditures or liabilities but rather commitments related to unperformed contracts for goods and services.

Open encumbrances in the special revenue fund, for which the Charter School has received advances, are reflected in the balance sheet as deferred revenues at fiscal year end. There were \$0 of encumbrances at June 30, 2018

The encumbered appropriation authority carries over into the next fiscal year. An entry will be made at the beginning of the next fiscal year to increase the appropriation reflected in the certified budget by the outstanding encumbrance amount as of the current fiscal year end.

G. Cash, Cash Equivalents and Investments

Cash and cash equivalents include petty cash, cash in banks and all highly liquid investments with a maturity of three months or less at the time of purchase and are stated at cost plus accrued interest. U.S. Treasury and agency obligations and certificates of deposit with maturities of one year or less when purchased are stated at cost. All other investments are stated at fair value.

New Jersey Charter Schools are limited as to the types of investments and types of financial institutions they may invest in. New Jersey statute 18A:20-37 provides a list of permissible investments that may be purchased by New Jersey Charter Schools.

Notes to the Basic Financial Statements For the Fiscal Year Ended June 30, 2018

2. SUMMARY OF SIGNIFICANT ACCOUNTING POLICIES (continued)

Additionally, the Charter School has adopted a cash management plan that requires it to deposit public funds in public depositories protected from loss under the provisions of the Governmental Unit Deposit Protection Act ("GUDPA"). GUDPA was enacted in 1970 to protect Governmental Units from a loss of funds on deposit with a failed banking institution in New Jersey.

N.J.S.A. 17:9-41 et. seq. establishes the requirements for the security of deposits of governmental units. The statute requires that no governmental unit shall deposit public funds in a public depository unless such funds are secured in accordance with the Act.

Public depositories include Savings and Loan institutions, banks (both state and national banks) and savings banks, the deposits of which are federally insured. All public depositories must pledge collateral, having a market value at least equal to five percent of the average daily balance of collected public funds, to secure the deposits of Governmental Units. If a public depository fails, the collateral it has pledged, plus the collateral of all other public depositories, is available to pay the full amount of their deposits to the Governmental Units.

H. Inventories and Prepaid Expenses

Inventories and prepaid expenses, which benefit future periods, other than those recorded in the enterprise fund are recorded as an expenditure during the year of purchase.

Inventories in the Proprietary Funds are valued at cost, which approximates market, using the first-in-first-out (FIFO) method.

I. Short-Term Interfund Receivables/Payables

Short-term interfund receivables/payables represent amounts that are owed, other than charges for goods or services rendered to/from a particular fund in the Charter School and that are due within one year.

J. Capital Assets

General capital assets result from expenditures in the governmental funds. These assets are reported in the governmental activities column of the government-wide statement of net position but are not reported in the fund financial statements.

All capital assets are capitalized at cost (or estimated historical cost) and updated for additions and retirements during the year. Donated fixed assets are recorded at their fair market value as of the date received. The Charter School maintains a capitalization threshold of \$2,000. Improvements are capitalized; the costs of normal maintenance and repairs that do not add to the value of the asset or materially extend an asset's life are not.

Notes to the Basic Financial Statements For the Fiscal Year Ended June 30, 2018

2. <u>SUMMARY OF SIGNIFICANT ACCOUNTING POLICIES (continued)</u>

All reported capital assets except for land are depreciated. Improvements are depreciated over the remaining useful lives of the related capital assets. Depreciation is computed using the straight-line method over the following useful lives:

Description of Capital Cost	Estimated Lives (Years)
Building and Building improvements	N/A
Furniture and Equipment	N/A

There are no capital assets recorded.

K. Compensated Absences

Compensated absences are those absences for which employees will be paid, such as vacation and sick leave. A liability for compensated absences that are attributable to services already rendered, and that are not contingent on a specific event that is outside the control of the Charter School and its employees, is accrued as the employees earn the rights to the benefits. Compensated absences that relate to future services, or that are contingent on a specific event that is outside the control of the Charter School and its employees, are accounted for in the period in which such services are rendered or in which such events take place.

The entire sick leave and vacation liabilities are reported on the government-wide financial statements.

For governmental fund financial statements, the current portion of unpaid compensated absences is in the amount expected to be paid using expendable available resources. These amounts are recorded in the account "compensated absences payable" in the fund from which the employees who have accumulated unpaid leave are paid. The noncurrent portion of the liability is not reported. The Charter School had a compensated absence liability of \$0 at June 30, 2018.

L. Accrued Liabilities and Long-Term Obligations

All payables, accrued liabilities and long-term obligations are reported in the government-wide financial statements.

In general, payables and accrued liabilities those, once incurred, are paid in a timely manner and in full from current financial resources are reported as obligations of the governmental funds. However, the noncurrent portion of compensated absences and mortgage payable that will be paid from governmental funds are reported as a liability in the fund financial statements only to the extent that they are normally expected to be paid with expendable, available financial resources.

Notes to the Basic Financial Statements For the Fiscal Year Ended June 30, 2018

2. <u>SUMMARY OF SIGNIFICANT ACCOUNTING POLICIES (continued)</u>

M. Net Position

Net position represents the difference between assets and liabilities. Net investment in capital assets consists of capital assets, net of accumulated depreciation, reduced by the outstanding balances of any borrowings used for the acquisition, construction or improvement of those assets. Net position is reported as restricted when there are limitations imposed on their use either through the enabling legislation adopted by the Charter School or through external restrictions imposed by creditors, grantors, or laws or regulations of other governments.

N. Unearned/Deferred Revenue

Unearned/Deferred revenue in the special revenue fund represents cash that has been received but not yet earned.

O. Fund Equity

Reserves represent those portions of fund equity not available for appropriation for expenditure or legally segregated for a specific future use. Designated fund balances represent plans for future use of financial resources.

P. Use of Estimates

The preparation of financial statements in conformity with generally accepted accounting principles require management to make estimates and assumptions that affect reported amounts and disclosures. Actual results could differ from those estimates.

3. CASH, CASH EQUIVALENTS AND INVESTMENTS

Custodial Credit Risk Related to Deposits - Custodial credit risk is the risk that, in the event of a bank failure, the Charter School's deposits might not be recovered. Although the Charter School does not have a formal policy regarding custodial credit risk, N.J.S.A. 17:9-41 et seq. requires that governmental units shall deposit public funds in public depositories protected from loss under the provisions of the Governmental Unit Deposit Protection Act (GUDPA). Under the Act, the first \$250,000.00 of governmental deposits in each insured depository is protected by the Federal Deposit Insurance Corporation (FDIC). Public funds owned by the Charter School in excess of FDIC insured amounts are protected by GUDPA. However, GUDPA does not protect intermingled agency funds such as salary withholdings, and student activity funds, or funds that may pass to the Charter School relative to the happening of a future condition. Such funds are classified as uninsured and uncollateralized. As of June 30, 2018, none of the Charter School's bank balances of \$251,671 were exposed to custodial risk.

Notes to the Basic Financial Statements For the Fiscal Year Ended June 30, 2018

3. CASH, CASH EQUIVALENTS AND INVESTMENTS (continued)

<u>Investments (continued)</u>

The Board is permitted to invest public funds in accordance with the types of securities authorized by N.J.S.A. 18A:20-37. Examples of the allowable investments are bonds or other obligations of the United States or obligations guaranteed by the United States of America, Government Money Market Mutual Funds, bonds or other obligations of the Charter School or bonds or other obligations of the local unit or units within which the Charter School is located, Local Government investment pools, and agreements or the repurchase of fully collateralized securities, if transacted in accordance with the above statute.

As of June 30, 2018, the Charter School had no investments.

4. <u>RELATED PARTY TRANSACTIONS</u>

The school leases its premises under the terms of the renewable annual lease from Philip's Education Partners, Inc. a not for profit organization formed to support Philip's Academy Charter School. The rent expense for the current year was \$120,000. The rent covered the school premises. In the opinion of school management, this amount approximates fair market value for the rent charged. In addition, the school received a \$150,000 grant from Philips Education Partners, Inc. to subsidize the school operations. They are in the process of filing their current lease on the building.

5 PENISON PLANS

<u>Description of Plans</u> - Substantially all of the employees of the School are covered by either the Public Employee's Retirement System or the Teacher's Pension and Annuity Fund (both of which are contributory defined benefits plans). Both were established by state statute and are administered by the New Jersey Division of Pension and Benefit (Division). According to the State of New Jersey Administrative Code, all obligations of both Systems will be assumed by the State of New Jersey should the Systems terminate. The Division issues a publicly available financial report that includes the financial statements and required supplementary information for the Public Employees Retirements System and the Teacher's Pension and Annuity Fund. These reports may be obtained by writing to the Division of Pensions and Benefits, PO Box 295, Trenton, New Jersey, 08625.

<u>Teachers' Pension and Annuity Fund (TPAF)</u> - The Teachers' Pension and Annuity Fund was established as of January 1,1955, under the provisions of N.J.S.A. 18A:66 to provide coverage including post-retirements health care to substantially all full time certified teachers or professional staff of the public school systems in the State.

The Teachers' Pension and Annuity Fund is considered a cost-sharing multiple-employer plan with a special funding situation, as under current statute, all employer contributions are made by the State of New Jersey on behalf of the School and the systems other related non-contributing employers. Membership is mandatory for substantially all teachers or members of the professional staff certified by the State Board of Examiners, and employees of the Department of Education who have titles that are unclassified, professional and certified.

Notes to the Basic Financial Statements For the Fiscal Year Ended June 30, 2018

5 PENISON PLANS (continued)

<u>Public Employees' Retirement System (PERS)</u> - The public Employees' Retirement Systems (PERS) was established as of January 1, 1955 under the provisions of N.J.S.A. 43:15A to provide coverage including post-retirement health care to substantially all full time employees of the State or any county municipality, School, or public agency provided the employee is not a member of another state-administered retirement system. The public Employees' Retirement System is a cost-sharing multiple-employer plan. Membership is mandatory for substantially all full time employees of the State of New Jersey or any county, municipality, School, or public agency, provided the employee is not required to be a member of another state administered retirement system or other state or local jurisdiction.

<u>Defined Contribution Retirement Program (DCRP)</u> - The Defined Contribution Retirement Program (DCRP) was established under the provision of Chapter 92, P.L. 2007 and Chapter 103, P.L. 2007 to provide coverage to elected and certain appointed officials, effective July 1, 2007. Membership is mandatory for such individuals with vesting occurring after one year of membership.

<u>Vesting and Benefit Provisions</u> - The vesting and benefit provisions for PERS are set by N.J.S.A 43:15a and 43:03B and N.J.S.A. 18A: for TPAF. All benefits vest after eight to ten years of service, except for medical benefits that vest after 25 years of service. Retirements benefits for age and service are available at age 55 and are generally determine to be 1/55 of the final average salary for each year of service credit as defined.

Final average salary equals the average salary for the final three years of service prior to retirement (or highest three years' compensation if other than the final three years). Members may seek early retirement after achieving 25 years of service credit or they may elect deferred retirement after achieving eight to ten years of service in which case benefits would begin the first day of the month after the member attains normal retirement age.

The TPAF and PERS provides for specified medical benefits for member who retire after achieving 25 years of qualified service, as defined, or under the disability provisions of the System.

Members are always fully vested for their own contributions and, after three years of service credit, become vested for 2% of related interest earned on the contributions. In the case of death before retirement, members' beneficiaries are entitled to full interest credited to the member's accounts.

<u>Significant Legislation</u> - Effective June 28, 2011, P.L. 2011, c. 78 enacted certain changes in the operations and benefit provisions of the TPAF and the PERS systems.

<u>Pension Plan Design Changes</u> - Effective June 28, 2011, P.L. 2011, c. 78, new members of TPAF and PERS, hired on or after June 28, 2011, will need 30 years of creditable service and have attained the age of 65 for receipt of the early retirement benefit without a reduction of 1/4 of 1% for receipt of the early retirement benefit without a reduction of 1/4 of 1% for each month that the member is under age 65. New members will be eligible for a service retirement benefit at age 65.

Notes to the Basic Financial Statements For the Fiscal Year Ended June 30, 2018

5 PENISON PLANS (continued)

<u>Funding Changes</u> - Under the new legislation, the methodology for calculating the unfunded accrued liability payment portion of the employer's annual pension contribution to the PERS, and TPAF. The unfunded actuarial accrued liability (UAAL) will be amortized for each plan over an open-ended 30 year period and paid in level dollars. Beginning with the July 1, 2019 actuarial valuation (July 1, 2018 for PERS), the UAAL will be amortized over a closed 30 year period until the remaining period reaches 20, when the amortization period will revert to an open-ended 20 year period.

COLA Suspension

The payment of automatic cost-of-living adjustment to current and future retirees and beneficiaries are suspended until reactivated as permitted by this law.

Contribution Requirements

The contribution policy is set by N.J.S.A. 43:15A and N.J.S.A. 18:66, and requires contributions by active members and contributing employers. Plan member and employer contributions may be amended by State of New Jersey legislation.

Effective June 28, 2011, P.L. 2001, c. 78 provides for increases in the employee contribution rates: from 5.5% to 6.5% plus an additional 1% phased-in over 7 years beginning in the first year, meaning after 12 months, after the law's effective date for TPAF and PERS.

Employers are required to contribute at an actuarially determined rate in both TPAF and PERS. The actuarially determined contribution includes funding for cost-of-living adjustments, non-contributory death benefits, and post-retirement medical premiums. Under current statute the School is a non-contributing employer of TPAF (i.e., the State of New Jersey makes the employer contribution on behalf of public school districts and Schools).

Annual Pension Costs (APC)

Per the requirements of GASB Statement No. 27 for the year ended June 30, 2011 for TPAF, which is a cost sharing plan with special funding situations, annual pension cost differs from the annual required contribution. For PERS, which is a cost sharing multi-employer defined benefit pension plan, the annual pension cost equals contributions made. TPAF employer contributions are made annually by the State of New Jersey to the pension system on behalf of the School.

PERS employer contributions are made annually by the School to the pension system in accordance with Chapter 114, P.L. 1997. In the DCRP, which is a defined contribution plan, member contributions are matched by a 3% employer contribution.

The School's contribution to PERS for the year ended June 30, 2017 was \$0.

Notes to the Basic Financial Statements For the Fiscal Year Ended June 30, 2018

5 PENISON PLANS (continued)

In accordance with N.J.S.A 18A:66-66 the School recorded as revenue \$66,702 for the year ended June 30, 2017 for the employer's share of social security contributions for TPAF members, as calculated on their base salaries. Also the State paid \$0 into the TPAF pension representing on-behalf employer's portion of the TPAF Pension System Contributions, TPAF Post-Retirement Medical Benefits Contributions and TPAF Long Term Disability Insurance Premium Contributions for the School. These amounts have been included in the school wide financial statements and the fund financial statements as a revenue and expenditure in accordance with GASB No. 24.

6 PENSION PLANS – GASB 68 DISCLOSURES

Teachers' Pension and Annuity Fund (TPAF)

Summary of Significant Accounting Policies

For purposes of measuring the net pension liability, deferred outflows of resources and deferred inflows of resources related to pensions, and pension expense, information about the fiduciary net position of the Teachers' Pension and Annuity Fund (TPAF) and additions to/deductions from the TPAF's fiduciary net position have been determined on the same basis as they are reported by the TPAF.

For this purpose, benefit payments (including refunds of employee contributions) are recognized when due and payable in accordance with the benefit terms. Investments are reported at fair value.

Pension Liabilities, Pension Expense, and Deferred Outflows of Resources and Deferred Inflows of Resources Related to Pension

The employer contributions for the Charter School are legally required to be funded by the State in accordance with N.J.S.A 18:66-33. Therefore, the Charter School (employer) is considered to be in a special funding situation as defined by GASB Statement No. 68 and the State is treated as a non-employer contributing entity. Since the Charter School (employer) does not contribute directly to the plan (except for employer specific financed amounts), there is no net pension liability or deferred outflows or inflows to report in the financial statements of the Charter School. However, the state's portion of the net pension liability that was associated with the Charter School was \$0 as measured on June 30, 2017 and \$0 as measured on June 30, 2016.

For the year ended June 30, 2018, the Charter School recognized pension expense of \$0 and revenue of \$0 for support provided by the State. The measurement period for the pension expense and revenue reported in the Charter School's financial statements (A-2) at June 30, 2018 is based upon changes in the collective net pension liability with a measurement period of June 30, 2016 through June 30, 2017. Accordingly, the pension expense and the related revenue associated with the support provided by the State are based upon the changes in the collective net pension liability between July 1, 2016 and June 30, 2017.

Notes to the Basic Financial Statements For the Fiscal Year Ended June 30, 2018

6 PENSION PLANS – GASB 68 DISCLOSURES (continued)

Although the Charter School does not report net pension liability or deferred outflows or inflows related to the TPAF, the following schedule illustrates the collective net pension liability and deferred items and the State's portion of the net pension liability associated with the Charter School. The collective amounts are the total of all New Jersey local governments participating in the TPAF plan.

	<u>6/30/2016</u>	<u>6/30/2017</u>
Collective deferred outflows of resources	\$17,414,701,002	\$14,251,854,934
Collective deferred inflows of resources	\$134,532,594	\$11,807,238,433
Collective net pension liability (Nonemployer- State of New Jersey)	\$78,666,367,052	\$67,423,605,859
State's portion of the net pension liability that was associated with the Charter School	-0-	-0-
State's portion of the net pension liability that was associated with the Charter School as a percentage of the collective net pension liability	.0%	.0%

Actuarial Assumptions

The total pension liability for the June 30, 2017 measurement date was determined by an actuarial valuation as of July 1, 2016, which was rolled forward to June 30, 2017. This actuarial valuation used the following actuarial assumptions, applied to all periods in the measurement:

Inflation rate: 2.25%

Salary Increases: 2012-2021: Varies based on experience

Thereafter Varies based on experience

Investment Rate of Return: 7.00%

Pre-retirement, post retirement and disabled mortality rates were based on the experience of TPAF members reflecting mortality improvement on a generational basis based on a 60-year average of Social Security data from 1953 to 2013.

The actuarial assumptions used in the July 1, 2016 valuation were based on the results of an actuarial experience study for the period July 1, 2012 to June 30, 2015.

Long-Term Expected Rate of Return

In accordance with State statute, the long-term expected rate of return on plan investments (7.00% at June 30, 2017) is determined by the State Treasurer, after consultation with the Directors of the Division of Investment and Division of Pensions and Benefits, the board of trustees and the actuaries. The long-term expected rate of return was determined using a building block method in which best-

Notes to the Basic Financial Statements For the Fiscal Year Ended June 30, 2018

6 PENSION PLANS – GASB 68 DISCLOSURES (continued)

estimate ranges of expected future real rates of return (expected returns, net of pension plan investment expense and inflation) are developed for each major asset class. These ranges are combined to produce the long-term expected rate of return by weighting the expected future real rates of return by the target asset allocation percentage and by adding expected inflation. Best estimates of arithmetic real rates of return for each major asset class included in TPAF's target asset allocation as of June 30, 2017 are summarized in the following table:

		Long Term
Asset Class	Target Allocation	Expected Real Rate of Return
Absolute return/risk mitigation	5.00%	5.51%
Cash equivalents	5.50%	1.00%
U.S. Treasuries	3.00%	1.87%
Investment grade credit	10.00%	3.78%
Public high yield	2.50%	6.82%
Global diversified credit	5.00%	7.10%
Credit oriented hedge funds	1.00%	6.60%
Debt related private equity	2.00%	10.63%
Debt related real estate	1.00%	6.61%
Private real asset	2.50%	11.83%
Equity related real estate	6.25%	9.23%
U.S. equity	30.00%	8.19%
Non-U.S. developed markets equity	11.50%	9.00%
Emerging markets equity	6.50%	11.64%
Buyouts/venture capital	8.25%	13.08%

Discount Rate

The discount rate used to measure the total pension liability was 4.25% as of June 30, 2017. This single blended discount rate was based on the long-term expected rate of return on pension plan investments of 7.00% and a municipal bond rate of 3.58% as of June 30, 2017 based on the Bond Buyer GO 20-Bond Municipal Bond Index, which includes tax-exempt general obligation municipal bonds with an average rating of AA/Aa or higher. The projection of cash flows used to determine the discount rate assumed that contributions from plan members will be made at the current member contribution rates and that contributions from employers will be made based on the contribution rate in the most recent fiscal year.

The State contributed 40% of the actuarially determined contributions. Based on those assumptions, the plan's fiduciary net position was projected to be available to make projected future benefit payments of current plan members through 2036. Therefore, the long-term expected rate of return on plan investments was applied to projected benefit payments through 2036 and the municipal bond rate was applied to projected benefit payments after that date in determining the total pension liability.

Notes to the Basic Financial Statements For the Fiscal Year Ended June 30, 2018

6 PENSION PLANS – GASB 68 DISCLOSURES (continued)

Sensitivity of the Charter School's Proportionate Share of the Net Pension Liability to Changes in the Discount Rate

Since the Charter School's has no proportionate share of the net pension liability because of the special funding situation, the Charter School would not be sensitive to any changes in the discount rate. Detailed information about the pension plan's sensitivity of the collective net pension liability to changes in the discount rate is available in the separately issued State of New Jersey Divisions of Pensions and Benefits financial report at: http://www.nj.gov/treasury/pensions/pdf/financial/gasb68-tpaf16.pdf

Pension Plan Fiduciary Net Position

Detailed information about the pension plan's fiduciary net position is available in the separately issued State of New Jersey Divisions of Pensions and Benefits financial report at: http://www.nj.gov/treasury/pensions/financial-rprts-home.shtml.

Public Employees' Retirement System (PERS)

Summary of Significant Accounting Policies

For purposes of measuring the net pension liability, deferred outflows of resources and deferred inflows of resources related to pensions, and pension expense, information about the fiduciary net position of the PERS and additions to/deductions from PERS fiduciary net position have been determined on the same basis as they are reported by PERS. For this purpose, benefit payments (including refunds of employee contributions) are recognized when due and payable in accordance with the benefit terms. Investments are reported at fair value.

Pension Liabilities, Pension Expense, and Deferred Outflows of Resources and Deferred Inflows of Resources Related to Pension

For the year ended June 30, 2018, the Charter School recognized pension expense of \$0 and revenue of \$0 for support provided by the State. The measurement period for the pension expense and revenue reported in the Charter School's financial statements (A-2) at June 30, 2018 is based upon changes in the collective net pension liability with a measurement period of June 30, 2016 through June 30, 2017. Accordingly, the pension expense and the related revenue associated with the support provided by the State are based upon the changes in the collective net pension liability between July 1, 2016 and June 30, 2017.

For the year ended June 30, 2017, the Charter School recognized pension expense of \$0. At June 30, 2017, the Charter School reported deferred outflows of resources and deferred inflows of resources related to PERS from the following sources:

Notes to the Basic Financial Statements For the Fiscal Year Ended June 30, 2018

6 PENSION PLANS – GASB 68 DISCLOSURES (continued)

	Deferred Outflows of Resources	Deferred Inflows of Resources
Differences between expected and actual experience		
Changes of assumptions	\$-0-	\$-0-
Net difference between projected and actual earnings on pension plan investments	-0-	-0-
Changes in proportion and differences between Charter School contributions and proportionate share of contributions	-0-	-0-
Charter School contributions subsequent to the measurement date.	-0-	-0-
Total	\$-0-	\$-0-

A total of \$0 is reported as deferred outflows of resources related to pensions resulting from school Charter School contributions subsequent to the measurement date (i.e. for the school year ended June 30, 2018, the plan measurement date was June 30, 2017) will be recognized as a reduction of the net pension liability measured as of June 30, 2018. Other amounts reported as deferred outflows of resources and deferred inflows of resources related to pensions will be recognized in pension expense as follows:

	Year Ended June 30:
2018	\$0
2019	\$0
2020	\$0
2021	\$0
2022	\$0
Thereafter	\$0
Total:	\$0

	6/30/16	6/30/17
Collective deferred outflows of resources	\$8,685,338,380	\$6,424,455,842
Collective deferred inflows of resources	\$870,133,595	\$5,700,625,891
Collective net pension liability (Non State- Local	\$29,617,131,759	\$23,278,401,588
Group)		
Charter schools proportion of net pension liability	0	0
Charter School proportion percentage	0%	0%

Notes to the Basic Financial Statements For the Fiscal Year Ended June 30, 2018

6 PENSION PLANS – GASB 68 DISCLOSURES (continued)

Actuarial Assumptions

The collective total pension liability for the June 30, 2017 measurement date was determined by an actuarial valuation as of July 1, 2016, which was rolled forward to June 30, 2017. This actuarial valuation used the following actuarial assumptions:

Inflation 2.25%

Salary Increases:

Through 2026 1.65 - 4.15% based on age

Thereafter 2.65 - 5.15% based on age

Investment Rate of Return: 7.00%

Preretirement mortality rates were based on the RP-2000 Employee Preretirement Mortality Table for male and female active participants. For State employees, mortality tables are set back 4 years for males and females. For local employees, mortality tables are set back 2 years for males and 7 years for females. In addition, the tables provide for future improvements in mortality from the base year of 2013 using a generational approach based on the plan actuary's modified MP-2014 projection scale. Postretirement mortality rates were based on the RP-2000 Combined Healthy Male and Female Mortality Tables (set back 1 year for males and females) for service retirements and beneficiaries of former members and a one-year static projection based on mortality improvement Scale AA. In addition, the tables for service retirements and beneficiaries of former members provide for future improvements in mortality from the base year of 2013 using a generational approach based on the plan actuary's modified MP-2014 projection scale. Disability retirement rates used to value disabled retirees were based on the RP-2000 Disabled Mortality Table (set back 3 years for males and set forward 1 year for females).

The actuarial assumptions used in the July 1, 2016 valuation were based on the results of an actuarial experience study for the period July 1, 2011 to June 30, 2014. It is likely that future experience will not exactly conform to these assumptions. To the extent that actual experience deviates from these assumptions, the emerging liabilities may be higher or lower than anticipated. The more the experience deviates, the larger the impact on future financial statements.

In accordance with State statute, the long-term expected rate of return on plan investments (7.00% at June 30, 2017) is determined by the State Treasurer, after consultation with the Directors of the Division of Investment and Division of Pensions and Benefits, the board of trustees and the actuaries. The long-term expected rate of return was determined using a building block method in which best-estimate ranges of expected future real rates of return (expected returns, net of pension plan investment expense and inflation) are developed for each major asset class.

These ranges are combined to produce the long-term expected rate of return by weighting the expected future real rates of return by the target asset allocation percentage and by adding expected inflation. Best estimates of arithmetic rates of return for each major asset class included in PERS's target asset allocation as of June 30, 2017 are summarized in the following table:

Notes to the Basic Financial Statements For the Fiscal Year Ended June 30, 2018

6 PENSION PLANS – GASB 68 DISCLOSURES (continued)

		Long Term
Asset Class	Target Allocation	Expected Real Rate of Return
Absolute return/risk mitigation	5.00%	5.51%
Cash equivalents	5.50%	1.00%
U.S. Treasuries	3.00%	1.87%
Investment grade credit	10.00%	3.78%
Public high yield	2.50%	6.82%
Global diversified credit	5.00%	7.10%
Credit oriented hedge funds	1.00%	6.60%
Debt related private equity	2.00%	10.63%
Debt related real estate	1.00%	6.61%
Private real asset	2.50%	11.83%
Equity related real estate	6.25%	9.23%
U.S. equity	30.00%	8.19%
Non-U.S. developed markets equity	11.50%	9.00%
Emerging markets equity	6.50%	11.64%
Buyouts/venture capital	8.25%	13.08%

Discount Rate

The discount rate used to measure the total pension liability was 5.00% as of June 30, 2017. This single blended discount rate was based on the long-term expected rate of return on pension plan investments of 7.00% and a municipal bond rate of 3.58% as of June 30, 2017 based on the Bond Buyer GO 20-Bond Municipal Bond Index, which includes tax-exempt general obligation municipal bonds with an average rating of AA/Aa or higher. The projection of cash flows used to determine the discount rate assumed that contributions from plan members will be made at the current member contribution rates and that contributions from employers will be made based on the contribution rate in the most recent fiscal year. The State employer contributed 40% of the actuarially determined contributions and the local employers contributed 100% of their actuarially determined contributions. Based on those assumptions, the plan's fiduciary net position was projected to be available to make projected future benefit payments of current plan members through 2040.

Therefore, the long-term expected rate of return on plan investments was applied to projected benefit payments through 2040 and the municipal bond rate was applied to projected benefit payments after that date in determining the total pension liability.

Sensitivity of the Collective Net Pension Liability to Changes in the Discount Rate

The following presents the collective net pension liability of the participating employers as of June 30, 2017, calculated using the discount rate as disclosed above as well as what the collective net pension liability would be if it was calculated using a discount rate that is 1-percentage point lower or 1-percentage-point higher than the current rate:

Notes to the Basic Financial Statements For the Fiscal Year Ended June 30, 2018

6 PENSION PLANS – GASB 68 DISCLOSURES (continued)

	At 1% decrease (4.00%)	At current discount rate (5.00%)	At 1% increase (6.00%)
State	\$29,818,581,732	\$25,645,622,797	\$22,179,578,513
Local	28,878,437,027	23,278,401,588	18,612,878,069
Total	\$58,697,018,759	\$48,924,024,385	\$40,792,456,582

Sensitivity of the Charter School's Proportionate Share of the Net Pension Liability to Changes in the Discount Rate

The following presents the Charter School's proportionate share of the net pension liability measured as of June 30, 2017 and 2016, respectively, calculated using the discount rate of 5% and 3.98%, respectively, as well as what the Charter School's proportionate share of the net pension liability would be if it were calculated using a discount rate that is 1-percentage-point lower or 1-percentage-point higher than the current rate:

		2016	
	1% Decrease (2.98%)	Current Discount Rate (3.98%)	1% Increase (4.98%)
Charter School's proportionate share of the net pension liability	\$0	\$0 2017	\$0
	1% Decrease (4%)	Current Discount Rate (5%)	1% Increase (6%)
Charter School's proportionate share of the net pension liability	\$0	\$0	\$0

Pension Plan Fiduciary Net Position

Detailed information about the pension plan's fiduciary net position is available in the separately issued State of New Jersey Divisions of Pensions and Benefits financial report at: http://www.nj.gov/treasury/pensions/financial-rprts-home.shtml

Notes to the Basic Financial Statements For the Fiscal Year Ended June 30, 2018

7 <u>POST RETIREMENT BENEFITS</u>

<u>State Health Benefit Program Fund - Local Education Retired (including Prescription Drug Program Fund)</u>

General Information about the OPEB Plan

Plan Description and Benefits Provided

The Charter School is in a "special funding situation", as described in GASB Statement No. 75, in that OPEB contributions and expenses are legally required to be made by and are the sole responsibility of the State of New Jersey, not the Charter School.

The State of New Jersey reports a liability as a result of its statutory requirements to pay other post-employment (health) benefits for the State Health Benefit Local Education Retired Education Plan. The State Health Benefit Local Education Retired Employees Plan is a multiple-employer defined benefit OPEB plan that is administered on a pay-as-you-go basis. Accordingly, no assets are accumulated in a qualifying trust that meets the criteria in paragraph 4 of GASB Statement 75, Accounting and Financial Reporting for Postemployment Benefits Other Than Pensions. The State Health Benefits Local Education Retired Employees Plan provides medical, prescription drug, and Medicare Part B reimbursement to retirees and their covered dependents of local education employers.

The employer contributions for the participating local education employers are legally required to be funded by the State of New Jersey in accordance with N.J.S.A. 52:14-17.32f. According to N.J.S.A. 52: 14-17.32f, the State provides employer-paid coverage to employees who retire from a board of education or county college with 25 years or more of service credit in, or retires on a disability pension from, one or more of the following plans: the Teachers' Pension and Annuity Fund (TPAF), the Public Employees' Retirement System (PERS), the Police and Firemen Retirement System (PFRS), or the Alternate Benefit Program (ABP). Pursuant to Chapter 78, P.L. 2011, future retirees eligible for postretirement medical coverage who have less than 20 years of creditable service on June 28, 2011 will be required to pay a percentage of the cost of their health care coverage in retirement provided they retire with 25 years or more of pension service credit.

The percentage of the premium for which the retiree will be responsible will be determined based on the retiree's annual retirement benefit and level of coverage.

The total nonemployer OPEB liability does not include certain other postemployment benefit obligations that are provided by the local education employers. The reporting of these benefits, if any, is the responsibility of the individual education employers.

At June 30, 2016, the plan membership consisted of the following:

Notes to the Basic Financial Statements For the Fiscal Year Ended June 30, 2018

7 POST RETIREMENT BENEFITS (continued)

Inactive Plan Members or Beneficiaries Currently Receiving Benefit Payments	142,331
Active Plan Members	223,747
Total	366,078

Total Nonemployer OPEB Liability

The total nonemployer OPEB liability as of June 30, 2017 was determined by an actuarial valuation as of June 30, 2016, which was rolled forward to June 30, 2017. The total nonemployer OPEB liability as of June 30, 2016 was determined by an actuarial valuation as of June 30, 2016.

Actuarial Assumptions and Other Inputs

The actuarial assumptions vary for each plan member depending on the pension plan the member is enrolled in. This actuarial valuation used the following actuarial assumptions, applied to all periods in the measurement.

Inflation Rate	2.50%

	TPAF/ABP	PERS	PFRS
Salary Increases:			
Through 2026	1.55 - 4.55%	2.15-4.15%	2.10-8.98%
	based on years of service	based on age	based on age
Thereafter	2.00 - 5.45%	3.15 - 5.15%	3.10 - 9.98%
	based on years of service	based on age	based on age

Preretirement mortality rates were based on the RP-2014 Headcount-Weighted Healthy Employee Male/Female Mortality Table with fully generational mortality improvement projections from the central year using MP-2017 scale.

Postretirement mortality rates were based on the RP-2014 Headcount-Weighted Health Annuitant Male/Female mortality table with fully generational improvement projections from the central year using the MP-2017 scale. Disability mortality was based on the RP-2014 Headcount-Weighted Disabled Male/Female mortality table with fully generational improvement projections from the central year using the MP-2017 scale.

The actuarial assumptions used in the June 30, 2016 valuation were based on the results of actuarial experience studies for the periods July 1, 2012 - June 30, 2015, July 1, 2010 - June 30, 2013, and July 1, 2011 - June 30, 2014 for TPAF, PFRS and PERS, respectively.

Notes to the Basic Financial Statements For the Fiscal Year Ended June 30, 2018

7 POST RETIREMENT BENEFITS (continued)

Health Care Trend Assumptions

For pre-Medicare preferred provider organization (PPO) medical benefits, this amount initially is 5.9% and decreases to a 5.0% long term trend rate after nine years. For self-insured post 65 PPO medical benefits, the trend rate is 4.5%, For health maintenance organization (HMO) medical benefits, the trend rate is initially 5.9% and decreases to a 5.0% long term rate after nine years. For prescription drug benefits, the initial trend rate is 10.5% and decreases to a 5.0% long term rate after eight years. For the Medicare Part B reimbursement, the trend rate is 5.0%. The Medicare Advantage trend rate is 4.5% and will continue in all future years.

Discount Rate

The discount rate for June 30, 2017 and 2016 was 3.58% and 2.85%, respectively. This represents the municipal bond rate as chosen by the State of New Jersey Division of Pensions and Benefits. The source is the Bond Buyer Go 20-Bond Municipal bond Index, which includes tax-exempt general obligation municipal bonds with an average rating of AA/Aa or higher.

Changes in the State's Total OPEB Liability

	Total OPEB Liability
Balance at June 30, 2016	\$57,831,784,184
Changes for Year:	
Service Cost	2,391,878,884
Interest on the Total OPEB Liability	1,699,441,736
Changes of Assumptions	(7,086,599,129)
Gross Benefit Payments by the State	(1,242,412,566)
Contributions from Members	45,748,749
Net Changes	(4,191,942,326)
Balance at June 30, 2017	\$53,639,841,858

<u>Sensitivity of the Total Nonemployer OPEB Liability Attributable to the Charter School to Changes in the Discount Rate</u>

The following presents the total nonemployer OPEB Liability attributable to the Charter School as of June 30, 2017 and 2016, respectively, calculated using the discount rate as disclosed in this note, as well as what the total nonemployer OPEB liability attributable to the Charter School would be if it were calculated using a discount rate that is I-percentage-point lower or 1 -percentage-point higher than the current rate:

Notes to the Basic Financial Statements For the Fiscal Year Ended June 30, 2018

7 POST RETIREMENT BENEFITS (continued)

	June 30, 2017		
	At 1%	At	At 1%
	Decrease	Discount Rate	Increase
	(2.58%)	(3.58%)	(4.58%)
Total OPEB Liability Attributable to			
the Charter School	\$0	\$0	\$0
	June 30, 2016		
	At 1%	At	At 1%
	Decrease	Discount Rate	Increase
	(1.58%)	(2.85%)	(3.85%)
Total OPEB Liability Attributable to			
the Charter School	\$0	\$0	\$0

<u>Sensitivity of the Total Nonemployer OPEB Liability Attributable to the Charter School to Changes in the Healthcare Trend Rate</u>

The following presents the total nonemployer OPEB Liability attributable to the Charter School as of June 30, 2017 and 2016, respectively, calculated using the healthcare trend rate as disclosed in this note, as well as what the total nonemployer OPEB liability attributable to the Charter School would be if it were calculated using a healthcare trend rate that is I -percentage-point lower or 1 - percentage-point higher than the current rate:

	June 30, 2017		
	1%	Healthcare	1%
	Decrease	Cost Trend Rate	Increase
Total OPEB Liability Attributable to			
the Charter School	\$0	\$0	\$0
	June 30, 2016		
	1%	Healthcare	1%
	Decrease	Cost Trend Rate	Increase
Total OPEB Liability Attributable to			
the Charter School	\$0	\$0	\$0

Notes to the Basic Financial Statements For the Fiscal Year Ended June 30, 2018

7 POST RETIREMENT BENEFITS (continued)

OPEB Expense and Deferred Outflows of Resources and Deferred Inflows of Resources Related to OPEB

For the fiscal year ended June 30, 2018 the Charter School recognized OPEB expense of \$-0- as determined by the State of New Jersey Division of Pensions and Benefits. This expense and the related offsetting revenue are for benefits provided by the State through a defined benefit OPEB plan that meets the criteria in GASB Statement 75, in which there is a special funding situation.

In accordance with GASB Statement 75, as the Charter School's proportionate share of the OPEB liability is \$-0, there is no recognition of the allocation of the proportionate share of the deferred inflows and outflows of resources. At June 30, 2017 the State had deferred outflows of resources and deferred inflows of resources related to OPEB from the following sources:

	Deferred Outflows of	Deferred Inflows of
	Resources	Resources
Assumption Changes Contributions Made in Fiscal Year Ending 2018 After		(\$6,343,769,032)
June 30, 2017 Measurement Date	\$1,190,373,242	
	\$1,190,373,242	(\$6,343,769,032)

Amounts reported as deferred outflows of resources and deferred inflows of resources related to OPEB will be recognized in OPEB expense as follows:

Fiscal Year Ending June 30,	Total
2018	\$ (742,830,097)
2019	(742,830,097)
2020	(742,830,097)
2021	(742,830,097)
2022	(742,830,097)
Thereafter	(2,629,618,547)
	\$ (6,343,769,032)

Notes to the Basic Financial Statements For the Fiscal Year Ended June 30, 2018

8. <u>COMPENSATED ABSENCES</u>

The Charter School accounts for compensated absences (e.g., unused vacation, sick leave) as directed by Governmental Accounting Standards Board Statement No. 16 (GASB 16), "Accounting for Compensated Absences". A liability for compensated absences attributable to services already rendered and not contingent on a specific event that is outside the control of the employer and employee is accrued as employees earn the rights to the benefits.

Charter School employees are granted varying amounts of vacation and sick leave in accordance with the Charter School's personnel policy.

Upon termination or upon retirement, employees are currently not paid for accrued vacation or unused sick and personal days. The Board of the Charter School is currently reviewing the exiting compensated absences policies with the intent of addressing the issues of accumulation and payments upon termination.

As of June 30, 2018, Charter School-wide compensated absences amounted to \$-0-.

9. ECONOMIC DEPENDENCY

The Charter School receives a substantial amount of its support from federal and state governments. A significant reduction in the level of support, if it were to occur, could have an effect on the Charter School's programs and activities.

10. CONTINGENT LIABILITIES

The Charter School participates in a number of federal and state programs that are fully or partially funded by grants received from other governmental units. Expenditures financed by grants are subject to audit by the appropriate grantor government.

If expenditures are disallowed due to noncompliance with grant program regulations, the Charter School may be required to reimburse the grantor government. As of June 30, 2018, significant amounts of grant expenditures have not been audited by the various grantor agencies but the Charter School believes that disallowed expenditures, if any, based on subsequent audits will not have a material effect on any of the individual governmental funds or the overall financial position of the Charter School.

The Charter School's attorney's letter advises that there is no litigation, pending litigation claims, contingent liabilities, unasserted claims for assessments or statutory violations which involved the Charter School and which might materially affect the Charter School's financial position.

11. RISK MANAGEMENT

The Charter School is exposed to various risks of loss related to torts; theft of, damage to, and destruction of assets; errors and omissions; injuries to employees; and natural disasters.

Notes to the Basic Financial Statements For the Fiscal Year Ended June 30, 2018

11. RISK MANAGEMENT (continued)

Property and Liability Insurance - The Charter School maintains commercial insurance coverage for property, liability and surety bonds. A complete schedule of insurance coverage can be found in the Statistical Section (UNAUDITED) of this Comprehensive Annual Financial Report.

New Jersey Unemployment Compensation - The Charter School has not elected to fund its New Jersey Unemployment Compensation Insurance under the "Benefit Reimbursement Method". Under this plan, the Charter School would be required to reimburse the New Jersey Unemployment Trust Fund For benefits paid to its former employees and charged to its account with the State. Under that method, the Charter School is billed quarterly for amounts due to the State.

12. RECEIVABLES

Receivables as of June 30, 2018 consisted of accounts, intergovernmental, grants and miscellaneous. All receivables are considered collectible in full. A summary of the principal items of intergovernmental receivables are as follows:

	General	Special <u>Revenue</u>	<u>Total</u>
Receivables:			
Accounts	<u>\$130,918</u>	<u>\$19,531</u>	<u>\$150,449</u>
Gross Receivables	<u>\$130,918</u>	<u>\$19,531</u>	<u>\$150,449</u>

13 <u>CAPITAL ASSETS</u>

The school has no Capital Assets recorded; such as furniture, fixtures and equipment.

14. SUBSEQUENT EVENTS

The school has evaluated subsequent events occurring in the Independent Auditors Report of February 7, 2019, which is the date the financial statements were available to be issued. Based on this evaluation, the school has determined no subsequent events require disclosure in the financial statements.

Notes to the Basic Financial Statements For the Fiscal Year Ended June 30, 2018

15. RECONCILIATION OF GOVERNMENT-WIDE AND FUND FINANCIAL STATEMENTS

Explanation of Certain Differences Between the Governmental Fund Balance Sheet (B-1) and the Government-wide Statement of Net Position (A-1).

The governmental fund balance sheet includes reconciliation between fund balance - total governmental funds and net position - governmental activities as reported in the Government-wide statement of net position. One element of that reconciliation explains that long-term liabilities, including deferred pension liability are not due and payable in the current period and therefore are not reported in the funds.

The reconciliation is as follows:

Fund balance per B-1 as of June 30, 2018	\$20,682
Cost of capital assets net accumulated depreciation	-0-
Pension deferred outflows	-0-
Pension deferred inflows	-0-
Deferred pension liability as of June 30, 2018	-0-
Net position (per A-1) as of June 30, 2018	\$20,682

REQUIRED SUPPLEMENTARY INFORMATION PART II



Budgetary Comparison Schedule General Fund For the Fiscal Year Ended June 30, 2018

	Original Budget	Budget ransfers	Final Budget	Actual	Variance al to Actual
REVENUES:			_		
Local Sources:					
Local Share	\$ 152,290	\$ (6,388)	\$ 145,902	\$ 145,902	\$ -
State Share	1,455,666	2,930	1,458,596	1,458,596	-
Other Miscellaneous Revenues	-	\$ -	0	12,736	(12,736)
Miscellaneous	-	-	0	-	-
Total - Local Sources	1,607,956	(3,458)	1,604,498	1,617,234	(12,736)
Nonpublic Aid	-	-	-	-	-
Special Education	57,095	(28,547)	28,548	28,548	-
Security Aid	59,025	(582)	58,443	58,443	-
Categorical Aid	-	-	-	-	-
Targeted At- Risk Aid		-	-	-	-
Bilingual Education	-	-	-	-	-
Demonstrably Effective	-	-	-	-	-
TPAF Pension (On-Behalf - Non-Budgeted)	-		-		
TPAF Social Security (Reimbursed - Non-Budgeted)				66,702	(66,702)
Total State Sources	116,120	(29,129)	86,991	153,693	(66,702)
Federal Sources:					
Impact Aid					
Medical Assistance Program					
Total - Federal Sources					
Total Revenues	1,724,076	(32,587)	1,691,489	1,770,927	(79,438)
EXPENDITURES:					
Current Expense:					
Regular Programs - Instruction					
Teachers Salary	841,350	(55,660)	785,690	785,690	\$ -
Other Salaries	57,000	5,047	62,047	62,047	-
Prof/Tech Services	-	-	-	-	-
Other Purchased Services (400-500 series)	1,000	(1,000)	-	-	-
General Supplies	9,000	(6,980)	2,020	1,875	145
Textbooks	6,075	(6,075)	-	-	-
Other Objects	2,000	1,161	 3,161	 3,161	 <u> </u>
TOTAL REGULAR PROGRAMS - INSTRUCTION	916,425	(63,507)	852,918	852,773	145

Budgetary Comparison Schedule General Fund

For the Fiscal Year Ended June 30, 2018

	Original Budget	Budget Transfers	Final Budget	Actual	Variance Final to Actual
Support Services - General Administrative					
Salaries of Administative Salaries	155,000	(1,667)	153,333	153,333	-
Salaries of Secretarial and Clerical Assistants	32,400	20,315	52,715	52,715	-
Cost of Benefits	109,099	26,643	135,742	135,478	264
Consultants	17,475	(5,580)	11,895	11,832	63
Other Purchased Services (400-500 series)	3,445	(3,445)	-	-	-
Communications/Telephone	10,000	(3,025)	6,975	2,755	4,220
Supplies and Materials	9,000	(3,543)	5,457	3,309	2,148
Other Objects	1,350	270	1,620	1,620	-
,	337,769	29,968	367,737	361,042	6,695
Support Services - School Admin/Operation Plant Services	<u> </u>			·	· · · · · · · · · · · · · · · · · · ·
Salaries	173,190	16,057	189,247	189,247	-
Purchased Professional and Technical Services	58,590	6,084	64,674	64,674	-
Other Purchased Services	71,662	(659)	71,003	71,003	-
Rental of Land and Building- other than Lease Purchase Agreements	178,750	-	178,750	178,750	-
Insurance	34,442	(19,516)	14,926	5,726	9,200
General Supplies	2,000	1,823	3,823	3,823	-
Transportation- Trips	1,200	4,125	5,325	5,325	-
Energy (Energy and Electricity)	21,945	(17,782)	4,163	4,163	-
Other Objects	2,940	533	3,473	3,473	-
Total Undist. Expend Other Oper. & Maint. Of Plant	544,719	(9,335)	535,384	526,184	9,200
Food Service and After Care Program		,			
Other Purchased Services		-	-	-	
Total Food Services	-			-	-
On-behalf TPAF pension and medical contributions (non-budgeted)	-			-	-
Reimbursed TPAF Social Security Contributions (non-budgeted)				66,702	(66,702)
TOTAL ON-BEHALF CONTRIBUTIONS			-	66,702	(34,022)
TOTAL UNDISTRIBUTED EXPENDITURES					
	882,488	20,633	903,121	953,928	(50,807)
TOTAL GENERAL CURRENT EXPENSE	1,798,913	(42,874)	1,756,039	1,806,701	(50,662)

Budgetary Comparison Schedule General Fund

For the Fiscal Year Ended June 30, 2018

	Original Budget	Budget Transfers	Final Budget	Actual	Variance Final to Actual
CAPITAL OUTLAY					
Equipment					
Regular Programs - Instruction: Instructional Equipment					
Instructional Equipment Interest Expense- Mortgages	-	-	-	-	-
Building Improvements		_	_	<u>-</u>	-
Lease paymernts	-	-	-	_	-
Total Equipment	-				-
TOTAL EXPENDITURES- GENERAL FUND	1,798,913	(42,874)	1,756,039	1,806,701	(50,662)
Excess (Deficiency) of Revenues Over (Under) Expenditures	(74,837)		(64,550)	(35,774)	(28,776)
Other Financing Sources: Operating Transfer In:	_	_	_	_	-
Total Other Financing Sources:	-		-		-
Excess (Deficiency) of Revenues and Other Financing Sources Over (Under) Expenditures and Other Financing Sources (Uses)	(74,837)		-	(35,774)	(28,776)
F 101 114 404				-	
Fund Balance, July 1, 2017 Fund Balance, June 30, 2018		<u>-</u>	\$ 56,456 \$ 56,456	\$ 20,682	\$ (28,776)
i una Daminee, dune 50, 2010		Ψ -	Ψ 50,450	Ψ 20,002	ψ (20,770)

Exhibit C-2 Page 1

PHILIPS ACADEMY CHARTER SCHOOL OF PATERSON

Budgetary Comparison Schedule Special Revenue Fund For the Fiscal Year Ended June 30, 2018

	Budget	Transfers	Budget	Actual	Variance Final to Actual
REVENUES:					
Local Sources	\$ 150,000		\$ 150,000	\$ 150,000	
State Sources	-		-	-	
Federal Sources	176,737		176,737	176,737	
Total Revenues	326,737		326,737	326,737	
EXPENDITURES:					
Instruction					
Salaries of Teachers	66,114		66,114	66,114	
Other Salaries for Instruction					
Purchased Professional -Educational Services	69,503		69,503	69,503	
Purchased Professional and Technical Services	-		-	-	
Food Service Subsidy	-		-	-	
Other Purchased Services (400-500 series)	77,556		77,556	77,556	
Textbooks	-		-	-	
General Supplies	81,153		81,153	81,153	
Personal Services- Employee Benefits	14,229		14,229	14,229	
Instructional services	-		-	-	
Equipment- Non instructional	-		-	-	
Miscellaneous Expenditures	18,182		18,182	18,182	
Total Instruction	326,737		326,737	326,737	
Support Services					
Salaries of Supervisor of Instruction	-		-	-	
Salaries of Program Directors					
Salaries of Other Professional Staff	-		-	-	
Salaries of Secretaries & Clerical Assistants					
Other Salaries					
Personal Services - Employee Benefits	-		-	-	
Purchased Professional - Educational Services	-		-	-	
Other Purchased Professional Services					
Supplies	-			-	
Rent	-			-	
Scholarships					
Tuition					
Travel					
Other purchased Services (400-500 series)	-		-	-	
Building Improvements					
Total Support Services	-		-	-	

Budgetary Comparison Schedule Special Revenue Fund For the Fiscal Year Ended June 30, 2018

	Original Budget	Budget Transfers	Final Budget	Actual	Variance Final to Actual
Buildings Improvements					
Instructional Equipment Noninstructional Equipment					
Total Facilities Acquisition and Construction Services					
Transfer to Charter School					
Total Expenditures	326,737		326,737	326,737	
Other Financing Sources (Uses) Transfer in from General Fund Transfer Out to Whole School Reform (General Fund)					
Total Other Financing Sources (Uses)					
Total Outflows					
Excess (Deficiency) of Revenues Over (Under) Expenditures and Other Financing Sources (Uses)	\$		\$	\$	

NOTES TO REQUIRED SUPPLEMENTARY INFORMATION

Required Supplementary Information
Budgetary Comparison Schedule
Note to RSI
For the Fiscal Year Ended June 30, 2018

Note A - Explanation of Differences between Budgetary Inflows and Outflows and GAAP Revenues and Expenditures

The general fund budget and the special revenue budget basis are GAAP, therefore no reconciliation is required

PHILIPS ACADEMY CHARTER SCHOOL OF PATERSON SCHEDULE OF CHARTER SCHOOL CONTRIBUTIONS - PERS FOR THE FISCAL YEAR ENDED JUNE 30* (UNAUDITED)

Public Employees' Retirement System (PERS)

	<u>2016</u>	<u>2017</u>
Charter School Proportion of the net pension liability (asset)	N/A	N/A
Charter School Proportionate share of the net pension liability (asset)	N/A	N/A
Charter School Covered employee payroll	N/A	N/A
Charter School Proportionate share of the net pension liability (asset) as a		
percentage of its covered-employee payroll	N/A	N/A
Plan fiduciary net position as a percentage of the total pension liability	N/A	N/A

^{*}Until a full ten year trend is compiled, information will be presented for those years for which the information is available.

PHILIPS ACADEMY CHARTER SCHOOL OF PATERSON SCHEDULE OF CHARTER SCHOOL CONTRIBUTIONS - PERS FOR THE FISCAL YEAR ENDED JUNE 30* (UNAUDITED)

Public Employees' Retirement System (PERS)

	<u>2016</u>	<u>2017</u>
Contractually required contribution	N/A	N/A
Contributions in relation to the contractually required contribution	N/A	N/A
Contribution deficiency (excess)	N/A	N/A
Charter School Covered employee payroll	N/A	N/A
Contributions as a percentage of covered employee payroll	N/A	N/A

^{*}Until a full ten year trend is compiled, information will be presented for those years for which the information is available.

PHILIPS ACADEMY CHARTER SCHOOL OF PATERSON SCHEDULE OF THE CHARTER SCHOOL PROPORTIONATE SHARE OF NET PENSION LIABILITY - TPAF FOR THE FISCAL YEAR ENDED JUNE 30 (UNAUDITED)

Teachers' Pension and Annuity Fund (TPAF)

	<u>2016</u>	<u>2017</u>
Charter School Proportion of the net pension liability (asset)**	N/A	N/A
Charter School Proportionate share of the net pension liability (asset)**	N/A	N/A
State's proportionate share of the net pension liability		
(asset) associated with the Charter School	N/A	N/A
Total	N/A	N/A
Charter School Covered employee payroll	N/A	N/A
Charter School Proportionate share of the net pension liability (asset) as a		
percentage of its covered-employee payroll	N/A	N/A
Plan fiduciary net position as a percentage of the total pension liability	N/A	N/A

^{**}NOTE: TPAF is a special funding situation as defined by GASB Statement No. 68 in 100% which the State of New Jersey is responsible for contributions to the plan. Since the charter school (employer) does not contribute directly to the plan there is no net pension liability to report in the financial statements of the charter school.

PHILIPS ACADEMY CHARTER SCHOOL OF PATERSON NOTES TO REQUIRED SUPPLEMENTARY INFORMATION PENSION SCHEDULES FOR THE FISCAL YEAR ENDED JUNE 30, 2018 (UNAUDITED)

Public Employees' Retirement System (PERS)

Changes of benefit terms. The vesting and benefit provisions are set by N.J.S.A. 43:15A. PERS provides retirement, death and disability benefits. All benefits vest after ten years of service, except for medical benefits, which vest after 25 years of service or under the disability provisions of PERS.

Changes of assumptions. Mortality rates were based on the RP-2000 Combined Healthy Male and Female Mortality Tables (setback 1 year for females) with adjustments for mortality improvements from the base year of 2012 Based on Projection Scale AA.

Teachers' Pension and Annuity Fund (TPAF)

Changes of benefit terms. The vesting and benefit provisions are set by N.J.S.A. 18A:66. TPAF provides retirement, death and disability benefits. All benefits vest after ten years of service, except for medical benefits, which vest after 25 years of service or under the disability provisions of TPAF. Members are always fully vested for their own contributions and, after three years of service credit, become vested for 2% of related interest earned on the contributions. In the case of death before retirement, members' beneficiaries are entitled to full interest credited to the members' accounts.

Changes of assumptions. Mortality rates were based on the RP-2000 Health Annuitant Mortality Table for Males or Females, as appropriate, with adjustments for mortality improvements based on Scale AA. Preretirement mortality improvements for active members are projected using Scale AA from the base year of 2000 until the valuation date plus 15 years to account for future mortality improvement. Post-retirement mortality improvements for non-disabled annuitants are projected using Scale AA from the base year of 2000 for males and 2003 for females until the valuation date plus 7 years to account for future mortality improvement.

2017

PHILIPS ACADEMY CHARTER SCHOOL OF PATERSON REQUIRED SUPPLEMENTARY INFORMATION SCHEDULE OF CHANGES IN THE CHARTER SCHOOL'S PROPORTIONATE SHARE OF

TOTAL OPEB LIABILITY (UNAUDITED)

Postemployment Health Benefit Plan

Last One Fiscal Year*

Total OPEB Liability Service Cost \$0 Interest on Total OPEB Liability 0 Changes of Assumptions Gross Benefit Payments 0 Contribution from the Member **Net Change in Total OPEB Liability** 0 **Total OPEB Liability - Beginning** 0 **Total OPEB Liability - Ending** \$0 Charter School Proportionate Share of OPEB Liability \$0 State's Proportionate Share of OPEB Liability 0 Total OPEB Liability - Ending \$0 Charter School Covered-Employee Payroll \$0 Proportionate Share of the Total OPEB Liability as a Percentage of its Covered-Employee Payroll 0%

Note: No assets are accumulated in a trust that meets the criteria in paragraph 4 of GASB 75.

This schedule is presented to illustrate the requirement to show information for 10 years in accordance with GASB Statement No. 75. However, until a full 10-year trend is compiled, the Charter School will only present information for those years for which information is available.

^{*}The amounts presented for each fiscal year were determine as of the previous fiscal year end.

SPECIAL REVENUE FUND
Special Revenue Funds are used to account for the proceeds of special revenue resources (other than expendable trusts or major capital projects) that are legally restricted to expenditures for specific purposes.

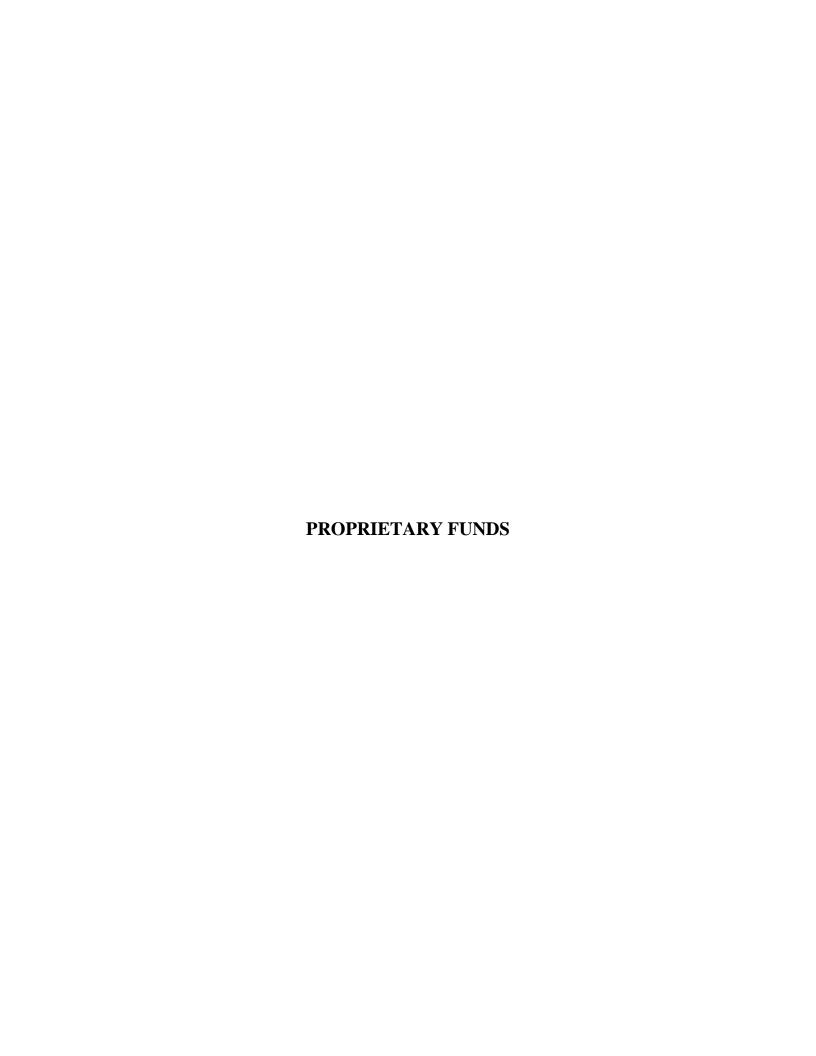
START- UP

PHILIPS ACADEMY CHARTER SCHOOL OF PATERSON

Special Revenue Fund

Combining Schedule of Revenues and Expenditures- Budgetary Basis For the Fiscal Year Ended June 30, 2018

PHILIPS IDEA IMPLEMENTATION EDUCATION GRANT PARTNERS TOTAL Title IA Title II Title III PART B REVENUES Intergovernmental State 0 0 0 10,000 \$ Federal 176,737 \$ 63,841 \$ 6,952 \$ 18,578 \$ 77,366 \$ Other Sources Miscellaneous 150,000 150,000 Total Revenues 326,737 63,841 6,952 10,000 18,578 77,366 150,000 EXPENDITURES Instruction Salaries 66,114 50,720 15,394 Other Purchased Services 77,556 3,235 74,321 Purchased Prof. and Tech.and Edu Services 69,503 10,000 2,006 57,497 General Supplies 81,153 567 6,952 73,634 Recruitment Personal Services - Employee Benefits 14.229 12.554 1,178 497 Food Service Subsidy Textbooks Instructional Equipment Equipment Non- Instructional Misccellaneous Expenditures 18.182 18.182 326,737 6,952 10,000 18,578 77,366 Total Instruction 63,841 150,000 Support Services Salaries of Supervisors of Instruction Salaries of Program Directors Salaries of Other Prof. Staff Salaries of Secretarial and Clerical Ass't Personal Services - Employee Benefits Supplies and Materials Rent Purchased Professional/Educational Services Class- room Improvements Building Improvements Non instructional Equipment Total Support Services TOTAL EXPENDITURES 326,737 \$ 63,841 \$ 6,952 \$ 10,000 18,578 \$ 150,000 77,366 \$



ENTERPRISE FUND

Enterprise Funds are used to account for operations that are financed and operated in a manner similar to private business enterprises where the intent is that the cost of providing goods and services be financed through user charges or where the board has decided that periodical determination of revenues earned, expenses incurred, and/or net income is appropriate for capital maintenance, public policy, management control, accountability or other purposes.

Food Service Fund - The fund provides for the operation of food services in all schools.

Exhibit G-1

PHILIPS ACADEMY CHARTER SCHOOL OF PATERSON

Statement of Net Assets Proprietary Funds As of June 30, 2018

Exhibit G-2

PHILIPS ACADEMY CHARTER SCHOOL OF PATERSON Statement of Revenues, Expenses, and Changes in Fund Net Assets Proprietary Fund For the Fiscal Year June 30, 2018

Exhibit G-3

PHILIPS ACADEMY CHARTER SCHOOL OF PATERSON Statements of Cash Flows Proprietary Fund For the Fiscal Year Ended June 30, 2018



PHILIPS ACADEMY CHARTER SCHOOL OF PATERSON

Combining Statement of Agency Fund Net Position Fiduciary Funds As of June 30, 2018

	Student Activity <u>Fund</u>	Agency Fund <u>Payroll</u>	<u>Total</u>
ASSETS			
Cash and cash equivalents	\$3,003	\$0	\$3,003
Total Assets	\$3,003	\$0	\$3,003
LIABILITIES AND FUND BALANCES Liabilities			
Account payable - due to students group	3,003		3,003
Total Liabilities	3,003	0	3,003
Net Position			
Total Liabilities and Net Position	\$3,003	\$0	\$3,003

PHILIPS ACADEMY CHARTER SCHOOL OF PATERSON Nonexpendable Trust Fund Combining Statement of Agency Fund Net Position Fiduciary Funds As of June 30, 2018

PHILIPS ACADEMY CHARTER SCHOOL OF PATERSON Student Activity Agency Fund Schedule of Receipts and Disbursements Fiduciary Funds For the Fiscal Year Ended June 30, 2018

PHILIPS ACADEMY CHARTER SCHOOL OF PATERSON

Payroll Agency Fund Schedule of Receipts and Disbursements Fiduciary Funds For the Fiscal Year Ended June 30, 2018

	Balance <u>July 1, 2017</u>	Additions	<u>Deletions</u>	Balance June 30, 2018
ASSETS				
Cash and Cash Equivalents		\$907,333	\$907,333	
Total Liabilities		907,333	907,333	
LIABILITIES				
Payroll Deductions and Withholdings		403,222	403,222	
Accrued Salaries and Wages		504,111	504,111	
Total Liabilities		\$907,333	\$907,333	

PHILIPS ACADEMY CHARTER SCHOOL OF PATERSON

Unemployment Compensation Insurance Trust Fund Statement of Receipts and Disbursements Fiduciary Funds For the Fiscal Year Ended June 30, 2018

STATISTICAL SECTION

This part of the Philip's Academy Charter School of Paterson comprehensive annual financial report presents detailed information as a context for understanding what the information in the financial statements, note disclosures, and required supplementary information says about the school's overall financial health.

Contents	Exhibits
Financial Trends	J-1 to J-5
These schedules contain trend information to help the reader understand how the government's financial performance and well-being have changed over time.	
Revenue Capacity	J-6 to J-9
These schedules contain information to help the reader assess the government's most significant local revenue source, the property tax.	
Debt Capacity	J-10 to J-13
These schedules present information to help the reader assess the affordability of the government's current levels of outstanding debt and the government's ability to issue additional debt in the future.	
Demographic and Economic Information	J-14 and J-15
These schedules offer demographic and economic indicators to help the reader understand the environment within which the government's financial activities take place.	
Operating Information	J-16 to J-20
These schedules contain service and infrastructure data to help the reader understand how the information in the government's financial report relates to	

Sources: Unless otherwise noted, the information in these schedules is derived from the comprehensive annual financial reports for the relevant year.

the services the government provides and the activities it performs.



PHILIPS ACADEMY CHARTER SCHOOL OF PATERSON NET POSITION BY COMPONENT FOR THE FISCAL YEAR ENDED JUNE 30 ACCRUAL BASIS OF ACCOUNTING (UNAUDITED)

	2018			2017	
Governmental activities					
Invested in capital assets	\$	_	\$	-	
Restricted					
Unrestricted		20,682		56,456	
Total governmental activities net position	\$	20,682	\$	56,456	
Business-type activities					
Invested in capital assets					
Restricted				-	
Unrestricted	\$	-	\$	-	
Total business-type activities net position					
School-wide					
Invested in capital assets		-		-	
Restricted		-		-	
Unrestricted		20,682		56,456	
Total school net position	\$	20,682	\$	56,456	

Exhibit J-2

PHILIPS ACADEMY CHARTER SCHOOL OF PATERSON CHANGES IN NET POSITION FOR THE FISCAL YEAR ENDED JUNE 30 ACCRUAL BASIS OF ACCOUNTING (UNAUDITED)

(UNAUDITED)			
	<u>2018</u>	<u>2017</u>	
Expenses			
Governmental activities			
Instruction			
Regular			
	1,179,510	794,750	
Cumport Carvigage	1,177,510	774,750	
Support Services:	261.042	120 215	
General administration	361,042	438,215	
School Administrative Services	526,184	258,851	
On-behalf TPAF Social Security/Pension/Medical	66,702	34,022	
Capital outlay			
Unallocated depreciation			
Total governmental activities expenses	2,133,438	1,525,838	
2 · · · · · · · · · · · · · · · · · · ·		-,,,,,,,,,,,,,,,,,,,,,,,,,,,,,,,,,,,,,,	
Business-type activities:			
Food service			
Total business-type activities expense	0	0	
Total school expenses	\$2,133,438	\$1,525,838	
Program Revenues			
Governmental activities:			
Operating grants and contributions	\$326,737	\$458,899	
Capital grants and contributions	Ψ320,737	φ-150,077	
	226 727	450,000	
Total governmental activities program revenues	326,737	458,899	
Business-type activities:			
Charges for services			
Food service			
Operating grants and contributions	0	0	
Capital grants and contributions	· ·	Ü	
. •	0	0	
Total business type activities program revenues			
Total school program revenues	\$326,737	\$458,899	
Net (Expense)/Revenue			
Governmental activities	(\$1,806,701)	(\$1,066,939)	
Business-type activities	0 0		
Total school-wide net expense	(\$1,806,701)	(\$1,066,939)	
r	(1 , , 1 , 1 , 1 , 1	(1) /	
Governmental activities:			
	¢1.45.002	¢624.622	
Local share	\$145,902	\$634,622	
State Share	1,458,596	0	
State and Federal Aid aid	153,693	71,798	
Miscellaneous income	12,736	416,975	
Decrease in Net Capital Outlay			
Transfers			
Total governmental activities	\$1,770,927	\$1,123,395	
Total governmental activities	φ1,770,727	ψ1,123,373	
The state of the s			
Business-type activities:			
Investment earnings			
Transfers	0	0	
Total business-type activities	0	0	
Total school-wide	\$1,770,927	\$1,123,395	
Change in Net Position Increase (Decrease)			
Governmental activities	(\$25 77A)	\$56 A56	
	(\$35,774)	\$56,456	
Business-type activities	0	0	
Total school	(\$35,774)	\$56,456	


PHILIPS ACADEMY CHARTER SCHOOL OF PATERSON FUND BALANCES - GOVERNMENTAL FUNDS FOR THE FISCAL YEAR ENDED JUNE 30 MODIFIED ACCRUAL BASIS OF ACCOUNTING (UNAUDITED)

	<u>2018</u>			<u>2017</u>
General Fund Reserved Unreserved	<u>\$</u>	20,682	\$	56,456
Total General Fund	\$	20,682	\$	56,456
All Other Governmental Funds Reserved Unreserved, reported in: Special revenue fund Capital projects fund Debt service fund				
Permanent fund				
Total all other governmental funds				

Exhibit J-4

PHILIPS ACADEMY CHARTER SCHOOL OF PATERSON GOVERNMENTAL REVENUES AND EXPENDITURES FOR THE FISCAL YEAR ENDED JUNE 30 'MODIFIED ACCRUAL BASIS OF ACCOUNTING (UNAUDITED)

	<u>2018</u>	<u>2017</u>
Revenues		
Local tax Levy	\$145,902	\$634,622
Other local revenue	162,736	599,053
State sources	1,612,289	71,798
Federal sources	176,737	276,821
Enterprise Fund	0	0
Total revenue	2,097,664	1,582,294
Expenditures		
Instruction		
Regular Instruction	1,179,510	794,750
Support Services:		
General administration	361,042	438,215
School administrative services/Plant	526,184	258,851
TPAF Social Security	66,702	34,022
Food Service		
Capital outlay	0	0
Special Revenue		
Total expenditures	2,133,438	1,525,838
Excess (Deficiency) of revenues		
over (under) expenditures	(35,774)	56,456
Other Financing sources (uses)		
Proceeds from borrowing		
Transfers in		
Transfers out		
Total other financing sources (uses)	0	0
Net change in fund balance - Increase (Decrease)	(\$35,774)	\$56,456



General Fund - Other Local Revenue By Source For the Fiscal Year Ended June 30 (UNAUDITED)

	Sale and						
	Sale of Capital			Prior Year	Leaseback of		
	Assets	Donations	Rentals	Refunds	Textbooks	Other Local	Annual Totals
					- '		
2017		415,050				1,925	416,975
2018						12,736	12,736

Source: School records


Exhibit J-6

PHILIPS ACADEMY CHARTER SCHOOL OF PATERSON Assessed Value and Actual Value of Taxable Property For the Fiscal Year Ended June 30, 2018

Exhibit J-7

PHILIPS ACADEMY CHARTER SCHOOL OF PATERSON Direct and Overlapping Property Tax Rates For the Fiscal Year Ended June 30, 2018

PHILIPS ACADEMY CHARTER SCHOOL OF PATERSON Principal Property Taxpayers For the Fiscal Year Ended June 30, 2018

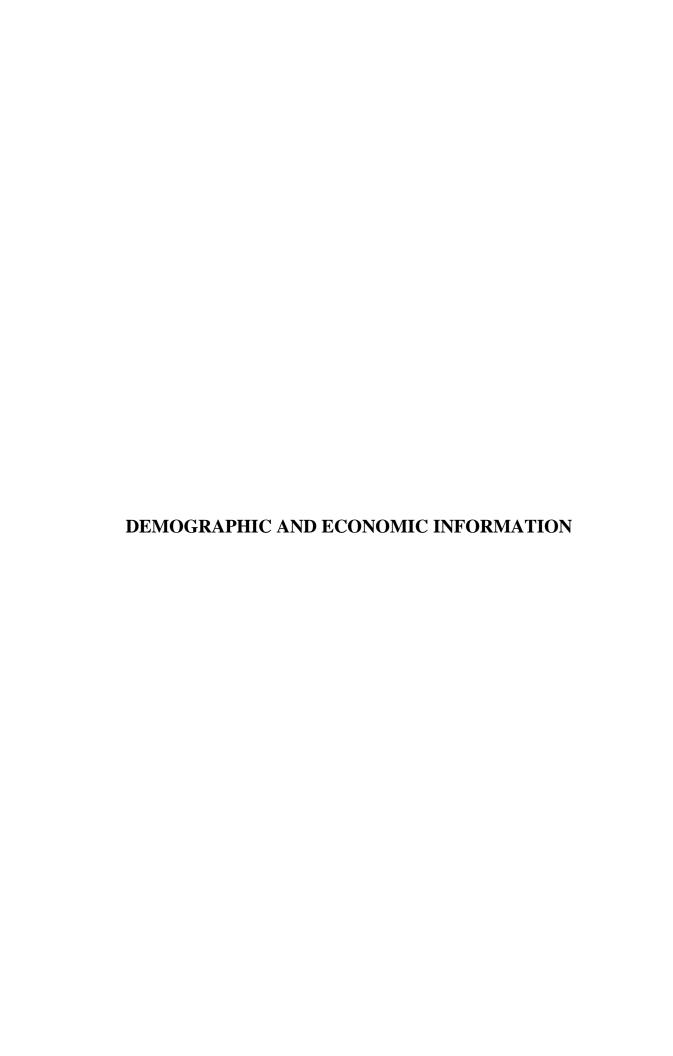


PHILIPS ACADEMY CHARTER SCHOOL OF PATERSON Property Tax Levies and Collections For the Fiscal Year Ended June 30, 2018

PHILIPS ACADEMY CHARTER SCHOOL OF PATERSON Ratios of Outstanding Debt by Type For the Fiscal Year Ended June 30, 2018

PHILIPS ACADEMY CHARTER SCHOOL OF PATERSON Ratios of Net General Bonded Debt Outstanding For the Fiscal Year Ended June 30, 2018

PHILIPS ACADEMY CHARTER SCHOOL OF PATERSON Direct and Overlapping Governmental Activities Debt For the Fiscal Year Ended June 30, 2018



PHILIPS ACADEMY CHARTER SCHOOL OF PATERSON Legal Debt Margin Information For the Fiscal Year Ended June 30, 2018

PHILIPS ACADEMY CHARTER SCHOOL OF PATERSON Demographic and Economic Statistics For the Fiscal Year Ended June 30, 2018

OPERATING INFORMATION (UNAUDITED)

PHILIPS ACADEMY CHARTER SCHOOL OF PATERSON Principal Employers For the Fiscal Year Ended June 30, 2018

PHILIPS ACADEMY CHARTER SCHOOL OF PATERSON Full-time Equivalent School Employees by Function/Program For the Fiscal Year Ended June 30 (UNAUDITED)

	2018	2017
Function/Program		
Instruction		
Regular	16	10
Special education	1	
Other special education		
Vocational		
Other instruction		
Nonpublic school programs		
Adult/continuing education programs		
Support Services:		
Student & instruction related services	5	3
General administration	1	1
School administrative services	1	1
Other administrative services		
Central services		
Administrative Information Technology		
Plant operations and maintenance	2	2
Pupil transportation		
Other support services		
Special Schools		
Food Service		
Child Care		
Total	26	17

Source: School Personnel Records

PHILIPS ACADEMY CHARTER SCHOOL OF PATERSON

Operating Statistics For the Fiscal Year Ended June 30 (UNAUDITED)

Pupil/Teacher Ratio

Fiscal Year	Enrollment	Operating Expenditures	Cost Per Pupil	Percentage Change	Teaching Staff	Elementary and Middle School	Senior High School	Average Daily Enrollment (ADE)	Average Daily Attendance (ADA)	% Change in Average Daily Enrollment	Student Attendance Percentage
2017	54	1,525,838	28,256	N/A	10	10	N/A	58	53.82	N/A	92.79%
2018	135	2,133,438	15,803	44%	16	16	N/A	135	126.84	58%	93.10%

Sources: School records

PHILIPS ACADEMY CHARTER SCHOOL OF PATERSON School Building Information For the Fiscal Year Ended June 30 (UNAUDITED)

	2018	2017
School Building		
Main Campus		
Square Feet	12,500	12,500
Capacity (students)		
Enrollment	135	54
Second Campus		
Square Feet		
Capacity (students)		
Enrollment	135	54
Number of Schools at June 30		
Elementary	1	1

Source: School Office

PHILIPS ACADEMY CHARTER SCHOOL OF PATERSON General Fund - Schedule of Required Maintenance For the Fiscal Year Ended June 30, 2018

PHILIPS ACADEMY CHARTER SCHOOL OF PATERSON

Insurance Schedule

For the Fiscal Year Ended June 30, 2018 (UNAUDITED)

	Coverage	Deductible
Commercial Package		
Blanket Building & Contents	\$250,000	\$1,000
Extra Expense	50,000,000	1,000
Valuable Papers	10,000,000	1,000
EDP	40,000	1,000
General Liability		
Bodily Injury and Property Damage	11,000,000	
Automobile	11,000,000	-
Crime Coverage		
Faithful Performance	50,000	500
Forgery & Alteration	50,000	500
Money & Securities	50,000	500
Money Orders & Counterfeit	50,000	500
Computer Fraud	50,000	500
Boiler & Machinery	100,000,000	
Environmental	1,000,000	100,000
School Leaders Errors & Omission		
Limit of Liability	11,000,000	5,000
Workers' Compensation		
Each Accident	2,000,000	_
Disease - Each Employee	2,000,000	
Disease - Policy Limit	2,000,000	
Bond		
Board Secretary	150,000	1,000
Student Accident and Medical	1,000,000	
Crisis Management		
Expenses	1,000,000	
Judgements, Settlements, Defense	1,000,000	
Death or Dismemberment	250,000	
Disappearance	100,000	
Threat	150,000	
Cyber Security		
Each Incident	1,000,000	
Policy Aggregate	10,000,000	

CHARTER SCHOOL PERFORMANCE FRAMEWORK FINANCIAL INDICATORS

PHILIPS ACADEMY CHARTER SCHOOL OF PATERSON FINANCIAL PERFORMANCE - FINANCIAL RATIOS FOR THE FISCAL YEAR ENDED JUNE 30 (UNAUDITED)

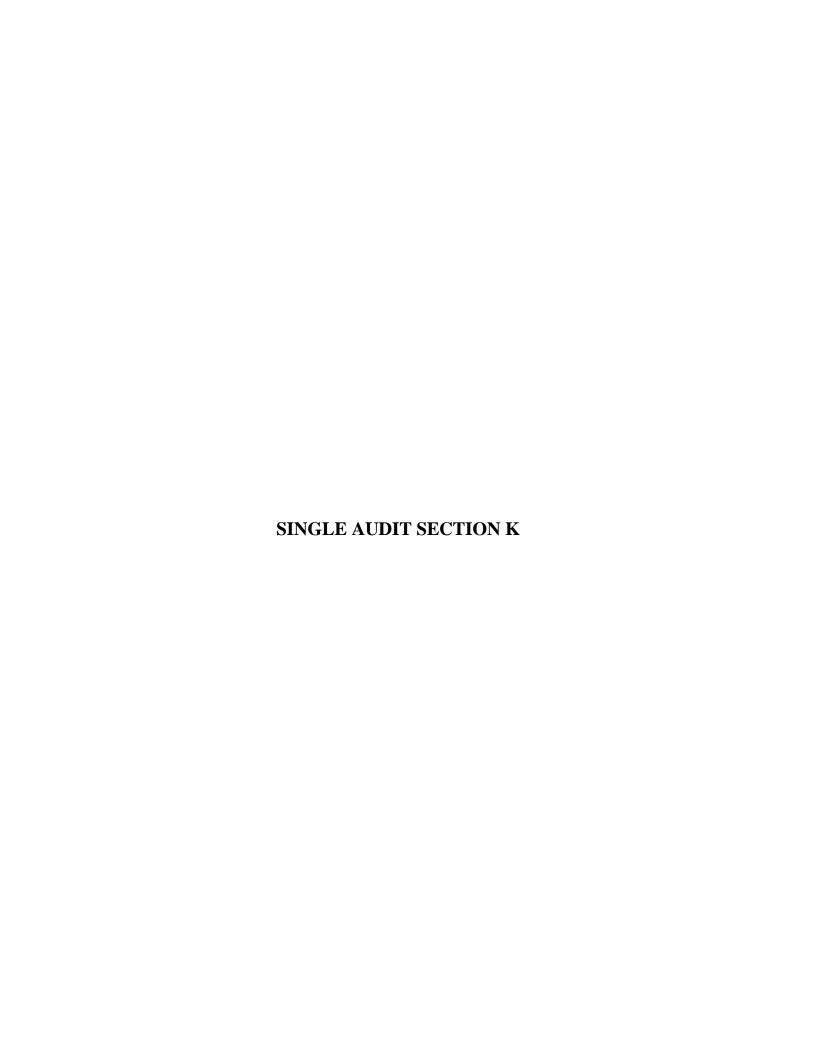
Charter School Performance Framework Financial Indicators Near Term Indicators

_	2018	2017
Cash and Cash Equivalents	85,479	72,519
Current Assets	235,928	372,185
Capital Assets-Net	0	0
Total Assets	235,928	372,185
·		
Current Liabilities	215,246	315,729
Long Term Liabilities	0	0
Total Liabilities	215,246	315,729
Net Desiries	20,692	EC 150
Net Position	20,682	56,456
Total Revenue	2,097,664	1,582,294
Total Expenses	(2,133,438)	(1,525,838)
-		
Change in Net Position (decrease)	(35,774)	56,456
·		
Depreciation	0	0
Principal Payments	0	0
Final average daily enrollment	135	54
March 30th budgeted Enrollment	135	54
March 30th budgeted Emonment	133	34
Near term indicators	2018	2017
CURRENT RATIO	1.09	1.17
Unrestricted days cash	14.62	17.3
Enrollment variance	0%	0%
Default	N/A	N/A
		- "

PHILIP'S ACADEMY CHARTER SCHOOL FINANCIAL PERFORMANCE - FINANCIAL RATIOS FOR THE FISCAL YEAR ENDED JUNE 30 (UNAUDITED)

Charter School Performance Framework Financial Indicators Sustainability Indicators

	2018	2017
Cash and Cash Equivalents		
Current Assets	85,479	72,519
Capital Assets-Net	235,928	372,185
Total Assets	0	0
	235,928	372,185
Current Liabilities		
Long Term Liabilities	215,246	315,729
Total Liabilities	0	0
	215,246	315,729
Net Position		
	20,682	56,456
Total Revenue		_
Total Expenses	2,097,664	1,582,294
	(2,133,438)	(1,525,838)
Change in Net Position (decrease)	(35,774)	56,456
Depreciation		· ·
Principal Payments	0	0
Interest payments	0	0
• •		
Final average daily enrollment	135	54
March 30th budgeted Enrollment	135	54
Sustainability Indicators	2018	2017
Total margin	0.0%	3.0%
Debt to Asset	0.00%	0.00%
Cash Flow	12,960	72,519
Debt Service Coverage ratio	N/A	N/A



GERALD D. LONGO

CERTIFIED PUBLIC ACCOUNTANT
62 OLD QUEENS BLVD.
MANALAPAN, NEW JERSEY 07726-3648

TELEPHONE 732 446-4768

FAX 732 792-0868

EXHIBIT K-1

INDEPENDENT AUDITORS' REPORT ON INTERNAL CONTROL OVER FINANCIAL REPORTING AND ON COMPLIANCE AND OTHER MATTERS BASED ON AN AUDIT OF FINANCIAL STATEMENTS PERFORMED IN ACCORDANCE WITH GOVERNMENT AUDITING STANDARDS

The Honorable Chairman and Members of the Board of Trustees Philip's Academy Charter School of Paterson County of Passaic Paterson, New Jersey

I have audited, in accordance with auditing standards generally accepted in the United States of America and the standards applicable to financial audits contained in *Government Auditing Standards*, issued by the Comptroller General of the United States and audit requirements as prescribed by the Office of School Finance, Department of Education, State of New Jersey, the financial statements of the governmental activities, the business-type activities, each major fund, and the aggregate remaining fund information of the Philip's Academy Charter School of Paterson ("the Charter School"), in the County of Passaic, State of New Jersey, as of and for the year ended June 30, 2018, and the related notes to the financial statements, which collectively comprise the Charter School's basic financial statements, and have issued my report thereon, dated February 7, 2019.

Internal Control Over Financial Reporting

In planning and performing my audit of the financial statements, I considered the Charter School's internal control over financial reporting (internal control) to determine the audit procedures that are appropriate in the circumstances for the purpose of expressing my opinions on the financial statements, but not for the purpose of expressing an opinion on the effectiveness of the Charter School's internal control. Accordingly, I do not express an opinion on the effectiveness of the Charter School's internal control.

A *deficiency in internal control* exists when the design or operation of a control does not allow management or employees, in the normal course of performing their assigned functions, to prevent, or detect and correct, misstatements on a timely basis. A *material weakness* is a deficiency, or a combination of deficiencies, in internal control, such that there is a reasonable possibility that a material misstatement of the entity's financial statements will not be prevented, or detected and corrected on a timely basis. A *significant deficiency* is a deficiency, or a combination of deficiencies, in internal control that is less severe than a material weakness, yet important enough to merit attention by those charged with governance.

My consideration of internal control was for the limited purpose described in the first paragraph of this section and was not designed to identify all deficiencies in internal control that might be material weaknesses or significant deficiencies. Given these limitations, during my audit I did not identify any deficiencies in internal control that I consider to be material weaknesses. However, material weaknesses may exist that have not been identified.

Compliance and Other Matters

As part of obtaining reasonable assurance about whether the Charter School's financial statements are free of material misstatement, I performed tests of its compliance with certain provisions of laws, regulations, contracts, and grant agreements, noncompliance with which could have a direct and material effect on the determination of financial statement amounts. However, providing an opinion on compliance with those provisions was not an objective of my audit, and accordingly, I do not express such an opinion. The results of my tests disclosed no instances of noncompliance or other matters that are required to be reported under *Government Auditing Standards and audit requirements as prescribed by the Office of School Finance, Department of Education, State of New Jersey*.

Purpose of this Report

The purpose of this report is solely to describe the scope of my testing of internal control and compliance and the results of that testing, and not to provide an opinion on the effectiveness of the Charter School's internal control or on compliance. This report is an integral part of an audit performed in accordance with Government Auditing Standards and audit requirements as prescribed by the Office of School Finance, Department of Education, State of New Jersey in considering the Charter School's internal control and compliance. Accordingly, this communication is not suitable for any other purpose.

Licensed Public School Accountant No. 20CS00206400

Gerald D. Longo

Certified Public Accountant

Seral V. Congo

February 7, 2019

GERALD D. LONGO

CERTIFIED PUBLIC ACCOUNTANT
62 OLD QUEENS BLVD.
MANALAPAN, NEW JERSEY 07726-3648

TELEPHONE 732 446-4768

FAX 732 792-0868

EXHIBIT K-2

INDEPENDENT AUDITOR'S REPORT ON COMPLIANCE FOR EACH MAJOR STATE PROGRAM AND REPORT ON INTERNAL CONTROL OVER COMPLIANCE REQUIRED BY THE STATE OF NEW JERSEY CIRCULAR LETTER 15-08-OMB

The Honorable Chairman and Members of the Board of Trustees Philip's Academy Charter School of Paterson County of Passaic Paterson, New Jersey

Compliance

I have audited the Philip's Academy Charter School of Paterson, in the County of Passaic, State of New Jersey's ("the Charter School") with the types of compliance requirements described in the State of New Jersey Department of Treasury Circular 15-08-OMB Compliance Supplement that could have a direct and material effect on each of the Charter School's major state programs for the fiscal year ended June 30, 2018. The Charter School's major state programs are identified in the Summary of Auditor's Results section of the accompanying Schedule of Findings and Questioned Costs.

Management's Responsibility

Management is responsible for compliance with the requirements of laws, regulations, contracts, and grants applicable to its federal and state programs.

Auditors' Responsibility

My responsibility is to express an opinion on compliance for each of the Charter School's major state programs based on my audit of the types of compliance requirements referred to above. I conducted my audit of compliance in accordance with auditing standards generally accepted in the United States of America; the standards applicable to financial audits contained in *Government Auditing Standards*, issued by the Comptroller General of the United States; the audit requirements of New Jersey Department of Treasury Circular 15-08-OMB *Single Audit Policy for Recipients of Federal Grants, State Grants and State Aid* and *audit requirements as prescribed by the Office of School Finance, Department of Education, State of New Jersey*.

Those standards, and State of New Jersey Circular 15- 08-OMB, and *audit requirements as prescribed by the Office of School Finance, Department of Education, State of New Jersey* require that I plan and perform the audit to obtain reasonable assurance about whether noncompliance with the types of compliance requirements referred to above that could have a direct and material effect on a major state program occurred. An audit includes examining, on a test basis, evidence about the Charter School's compliance with those requirements and performing such other procedures as I considered necessary in the circumstances.

I believe that my audit provides a reasonable basis for my opinion on compliance for each major state program. However, my audit does not provide a legal determination of the Charter School's compliance.

Opinion on Each Major State Program

In my opinion, the Charter School complied, in all material respects, with the types of compliance requirements referred to above that could have a direct and material effect on each of its major state programs for the fiscal year ended June 30, 2018.

Report on Internal Control over Compliance

Management of the Charter School is responsible for establishing and maintaining effective internal control over compliance with the types of compliance requirements referred to above. In planning and performing my audit of compliance, I considered the Charter School's internal control over compliance with the types of requirements that could have a direct and material effect on each major state program to determine the auditing procedures that are appropriate in the circumstances for the purpose of expressing an opinion on compliance for each major state program and to test and report on internal control over compliance in accordance with the State of New Jersey Circular 15-08-0MB, but not for the purpose of expressing an opinion on the effectiveness of internal control over compliance. Accordingly, I do not express an opinion on the effectiveness of the Charter School's internal control over compliance.

A deficiency in internal control over compliance exists when the design or operation of a control over compliance does not allow management or employees, in the normal course of performing their assigned functions, to prevent, or detect and correct, noncompliance with a type of compliance requirement of a state program on a timely basis. A material weakness in internal control over compliance is a deficiency, or combination of deficiencies, in internal control over compliance, such that there is a reasonable possibility that material noncompliance with a type of compliance requirement of a state program will not be prevented, or detected and corrected, on a timely basis. A significant deficiency in internal control over compliance is a deficiency, or a combination of deficiencies, in internal control over compliance with a type of compliance requirement of a state program that is less severe than a material weakness in internal control over compliance, yet important enough to merit attention by those charged with governance.

My consideration of internal control over compliance was for the limited purpose described in the first paragraph of this section and was not designed to identify all deficiencies in internal control over compliance that might be material weaknesses or significant deficiencies and therefore, material weaknesses or significant deficiencies may exist that have not been identified. I did not identify any deficiencies in internal control over compliance that I consider to be material weaknesses. However, material weaknesses may exist that have not been identified.

The purpose of this report on internal control over compliance is solely to describe the scope of my testing of internal control over compliance and the results of that testing based on the requirements of the State of New Jersey Circular 15-08-OMB. Accordingly, this report is not suitable for any other purpose.

Licensed Public School Accountant No. 20CS00206400

Gerald D. Longo

Certified Public Accountant

February 7, 2019

(\$16,952)

PHILIPS ACADEMY CHARTER SCHOOL OF PATERSON Schedule of Expenditures of Federal Awards For the Fiscal Year Ended June 30, 2018

Federal/Grantor <u>Program Title</u> ENTERPRISE FUND	FEDERAL CFDA <u>Number</u>	Federal Award Identification <u>Number</u>	Grant <u>Period</u>	Award <u>Amount</u>	Balance July 1, 2017	Prior Carry <u>over</u>	Cash <u>Received</u>	Budgetary <u>Expenditures</u>	Refund of Prior Years' <u>Balances</u>	<u>Adjustment</u>	Deferred Revenue/ (Accounts Receivable) June 30, 2018	Due to Grantor at June 30, 2018
U.S. Department of Agriculture Pass-Through Programs: Passed-Through New Jersey State Department of Education												
NOT APPLICABLE												
Special Revenue												
U.S. Department of Education Pathrough State Department of Edu Special Reserve Fund												
Title I PART A	84.010 A	S010A170030	07/01/17-06/30/18	63,841	0	6,720	\$ 57,121	\$ 63,841			0	
Title II PART A	84.367	S367A170029	07/01/17-06/30/18	6,952	0		0	6,952			(6,952)	
Title III	84.4240	S365A170030	07/01/17-06/30/18	10,000	0		0	10,000			(10,000)	
IDEA PART B	84.027	H027A170100	07/01/17-06/30/18	18,578	0	2,006	16,572	18,578			0	
IMPLEMNTATION GRANT	11.5490	S549A1700100	07/01/17-06/30/18	77,366	0		77,366	77,366			0	
Total Special Revenue Fund					\$0	8,726	\$151,059	\$176,737		_	(\$16,952)	

See accompanying notes to schedules of expenditures of Federal and State awards.

Total Federal Financial Assistance

8,726

\$151,059

\$176,737

PHILIPS ACADEMY CHARTER SCHOOL OF PATERSON

Schedule of Expenditures of State Awards For the Fiscal Year Ended June 30, 2018

State Grantor/Program Title	Grant or State	Grant	Award	Balance July 1,	Cash	Budgetary	Prior Years'	A dinat	Receivable at June 30,
NJ STATE DEPT. OF EDUCATION	<u>Project Number</u> N	<u>Period</u>	<u>Amount</u>	<u>2018</u>	Received	<u>Expenditures</u>	Balances	Adjust.	<u>2017</u>
GENERAL FUND	511								
TPAF Social Security	18-495-034-5095-003	7/1/17-06/30/18	\$66,702		\$66,702	\$66,702			
Equalization Aid - Local	18-495-034-5120-078	7/1/17-06/30/18	145,902		145,902	145,902			
Equalization Aid - State	18-495-034-5120-078	7/1/17-06/30/18	1,458,596		1,458,596	1,458,596			
Special Education Aid	18-495-034-5120-089	7/1/17-06/30/18	28,548		28,548	28,548			
Security Aid	18-495-034-5120-084	7/1/17-06/30/18	58,443		58,443	58,443			
Total General Fund/Total State	e Dept. of Education				1,758,191	1,758,191		•	
NJ STATE DEPT. OF AGRICULT ENTERPRISE FUND:	TURE - DIRECT PROGRAM	IS							
NOT APPLICABLE									
Total State Financial Assistanc	ee			0	1,758,191	1,758,191		,	0
Total State Financial Assistance subje	ect to Single Audit				\$1,758,191	\$1,758,191			

See accompanying notes to schedules of expenditures of Federal and State Awards.

PHILIP'S ACADEMY CHARTER SCHOOL OF PATERSON NOTES TO THE SCHEDULES OF EXPENDITURES OF FEDERAL AND STATE ASSISTANCE FOR THE FISCAL YEAR ENDED JUNE 30, 2018

NOTE 1. GENERAL

The accompanying schedules present the activity of all federal and state assistance programs of the Philip's Academy Charter School of Paterson. The Board of Trustees is defined in the Notes to the school's basic financial statements. All federal and state awards received directly from federal and state agencies, as well as federal assistance and state financial assistance passed through other government agencies is included on the schedule of expenditures of federal awards and state financial assistance.

NOTE 2. BASIS OF ACCOUNTING

The accompanying schedules are presented on the budgetary basis of accounting with the exception of programs recorded in the enterprise fund, which are presented using the accrual basis of accounting. These basis of accounting are described in Note 1 to the Charter School's basic financial statements. The information in these schedules is presented in accordance with the requirements of Title 2 U.S. Code of Federal Regulations Part 200, *Uniform Administrative Requirements, Cost Principles, and Audit Requirements for Federal Awards* (Uniform Guidance); and the provisions of New Jersey Department of the Treasury Circular Letter 15-08 OMB *Single Audit Policy for Recipients of Federal Grants, State Grants and State Aid.* Therefore, some amounts presented in the schedules may differ from amounts presented in, or used in the preparation of, the basic financial statements.

NOTE 3. RELATIONSHIP TO BASIC FINANCIAL STATEMENTS

The basic financial statements present the general fund and special revenue fund on a GAAP basis. Budgetary comparison statements or schedules (RSI) are presented for the general fund and special revenue fund to demonstrate finance-related legal compliance in which certain revenue is permitted by law or grant agreement to be recognized in the audit year, whereas for GAAP reporting revenue is not recognized until the subsequent year or expenditures have been made.

The general fund is presented in the accompanying schedules on the modified accrual basis. The special revenue fund is presented in the accompanying schedules on the grant account budgetary basis, which recognizes encumbrances as expenditures and also recognizes the related revenues, whereas the GAAP basis does not. The net adjustment to reconcile from the budgetary basis to GAAP basis is \$-0-. See Note 1 for a reconciliation of the budgetary basis to the GAAP basis of accounting for the special revenue fund. Awards and financial assistance revenues are reported in the school's basic financial statements on a GAAP basis as follows:

PHILIP'S ACADEMY CHARTER SCHOOL OF PATERSON NOTES TO THE SCHEDULES OF EXPENDITURES OF FEDERAL AND STATE ASSISTANCE FOR THE FISCAL YEAR ENDED JUNE 30, 2018

	Federal	State	Total
General Fund	\$ -0-	\$1,758,191	\$1,758,191
Special Revenue Fund	176,737	-0-	176,737
Total Awards and Financial Assistance	\$176,737	\$1,758,191	\$1,934,928

NOTE 4. RELATIONSHIP TO FEDERAL AND STATE FINANCIAL REPORTS

Amounts reported in the accompanying schedules agree with the amounts reported in the related federal and state financial reports.

NOTE 5. OTHER INFORMATION

The amount reported as TPAF Pension Contributions represents the amount paid by the state on behalf of the Charter School for the year ended June 30, 2018. TPAF Social Security Contributions of \$66,702 represents the amount reimbursed by the state for the employer's share of social security contributions for TPAF members for the year ended June 30, 2018.

NOTE 6. ON-BEHALF PROGRAMS NOT SUBJECT TO STATE SINGLE AUDIT

On-behalf State Programs for TPAF Pension and Post-Retirement Medical Benefits Contributions are not subject to a State single audit and, therefore, are excluded from major program determination. The Schedule of State Financial Assistance provides a reconciliation of State financial assistance reported in the schools basic financial statements and the amount subject to State single audit and major program determination.

NOTE 7. DE MINIMIS INDIRECT COST RATE

The School has not elected to use the 10 percent de minimis indirect cost rate allowed under the Uniform Guidance.

PHILIP'S ACADEMY CHARTER SCHOOL OF PATERSON COUNTY OF PASSAIC, NEW JERSEY SCHEDULE OF FINDINGS AND QUESTIONED COSTS FOR THE FISCAL YEAR ENDED JUNE 30, 2018

PART 1 – SUMMARY OF AUDITOR'S RESULTS

Financial Statement Section

Type of auditor's report issued:	Unmo	dified	
	YES	<u>NO</u>	
Internal control over financial reporting:			
Material weakness(es) identified:		X	
Significant deficiencies identified not considered to be material weakness(es)?		X	None Reported
Noncompliance material to financial statements noted?		X	
Federal Awards	N/A		

Internal control over compliance:

Material weakness(es) identified?

Significant deficiencies identified not considered to be material weakness(es)?

Type of auditor's report on compliance for major programs:

Any audit findings disclosed that are required to be Reported in accordance with 2CFR 200.156(A)?

Identification of major programs:

CDFA Number(s)	Name of Federal Program or
<u> </u>	Cluster

Dollar threshold used to distinguish between type A and type B programs (.520)

Qualified as low risk auditee:

PHILIP'S ACADEMY CHARTER SCHOOL OF PATERSON **COUNTY OF PASSAIC, NEW JERSEY** SCHEDULE OF FINDINGS AND QUESTIONED COSTS FOR THE FISCAL YEAR ENDED JUNE 30, 2018

PART 1 – SUMMARY OF AUDITOR'S RESULTS (continued)

State Awards	YES	<u>NO</u>	
Dollar threshold used to distinguish between type A and type B programs (.520)	\$750	,000	
Auditee qualified as low risk auditee:	X		
Type of auditor's report issued:	Unmo	dified	
Internal control over major programs:			
Material weakness(es) identified:		X	
Significant deficiencies identified not considered to be material weakness(es)?		X	None Reported
Type of auditor's report on compliance for major programs:	Unmo	dified	
Any audit findings disclosed that are required to be Reported in accordance with NJOMB Circular Letter 15-08?		X	

Identification of major programs:

CDFA Number(s)	Name of State Program or Cluster
18-495-034-5120-078	Equalization Aid
18-495-034-5120-089	Special Education Aid
18-495-034-5120-084	Security Aid

PHILIP'S ACADEMY CHARTER SCHOOL OF PATERSON COUNTY OF PASSAIC, NEW JERSEY SCHEDULE OF FINDINGS AND QUESTIONED COSTS FOR THE FISCAL YEAR ENDED JUNE 30, 2018

PART II – SCHEDULE OF FINANCIAL STATEMENT FINDINGS

This section identifies the significant deficiencies, material weaknesses, fraud, illegal acts, violations of provisions of contracts and grant agreements and abuse related to the financial statements in accordance with Government Auditing Standards and with audit requirements prescribed by the Division of Administration and Finance, Department of Education, State of New Jersey.

No financial statement findings noted that are required to be reported under Government Auditing Standards.

PHILIP'S ACADEMY CHARTER SCHOOL OF PATERSON COUNTY OF PASSAIC, NEW JERSEY SCHEDULE OF FINDINGS AND QUESTIONED COSTS FOR THE FISCAL YEAR ENDED JUNE 30, 2018

PART III – SCHEDULE OF FEDERAL AND STATE AWARD FINDINGS AND QUESTIONED COSTS

This section identifies the significant deficiencies, material weaknesses, and instances of noncompliance including questioned costs, related to the audit of major federal and state programs, as required by The Uniform Guidance and New Jersey OMB's Circular 15-08.

No federal and state award findings and questioned costs noted that are required to be reported in accordance of The Uniform Guidance or with NJOMB Circular 15-08.

PHILIP'S ACADEMY CHARTER SCHOOL OF PATERSON SUMMARY OF SCHEDULE OF PRIOR-YEAR AUDIT FINDINGS AND QUESTIONED COSTS FOR THE FISCAL YEAR ENDED JUNE 30, 2018

Status of Prior Year Findings

This section identifies the status of prior-year findings related to the basic financial statements and federal and state awards that are required to be reported in accordance with Chapter 6.12 of *Government Auditing Standards*, U.S. Uniform Guidance (section .315(a)(b)) and New Jersey OMB's Circular 15-08.

In accordance with government auditing standards, my procedures included a review of all prior year recommendations. There were no prior year findings.