
BOARD OF EDUCATION OF THE TOWNSHIP OF BERLIN SCHOOL DISTRICT BERLIN, NEW JERSEY



COMPREHENSIVE ANNUAL FINANCIAL REPORT FOR THE FISCAL YEAR ENDED JUNE 30, 2019

TOWNSHIP OF BERLIN SCHOOL DISTRICT

Table of Contents

	INTRODUCTORY SECTION	<u>Page</u>
	Letter of Transmittal Organizational Chart Roster of Officials Consultants and Advisors	2 6 7 8
	FINANCIAL SECTION	
	Independent Auditor's Report	10
	Required Supplementary Information - Part I Management's Discussion and Analysis	16
	Basic Financial Statements	
A.	Government-Wide Financial Statements:	
	A-1 Statement of Net Position A-2 Statement of Activities	25 26
В.	Fund Financial Statements:	
	Governmental Funds: B-1 Balance Sheet B-2 Statements of Revenues, Expenditures and Changes in Fund Balances B-3 Reconciliation of the Statement of Revenues, Expenditures and Changes in Fund Balances of Governmental Funds to the Statement of Activities	28 30 31
	Proprietary Funds: B-4 Statements of Net Position B-5 Statements of Revenues, Expenses and Changes in Fund Net Position B-6 Statements of Cash Flows	32 33 34
	Fiduciary Funds: B-7 Statement of Fiduciary Net Position B-8 Statement of Changes in Fiduciary Net Position	35 36
	Notes to the Financial Statements	37
	Required Supplementary Information - Part II	
C.	Budgetary Comparison Schedules	
	 C-1 Budgetary Comparison Schedule - General Fund C-1a Combining Schedule of Revenues, Expenditures and Changes In Fund Balance - Budget and Actual C-1b Community Development Block Grant - Budget and Actual C-2 Budgetary Comparison Schedule - Special Revenue Fund C-3 Budgetary Comparison Schedule - Note to RSI 	73 N/A N/A 87 89

TOWNSHIP OF BERLIN SCHOOL DISTRICT Table of Contents (Cont'd)


			Page
	Requ	ired Supplementary Information - Part III	
L.	Sched	lules Related to Accounting and Reporting for Pensions	
	L-1 L-2 L-3 L-4 L-5	Schedule of the School District's Proportionate Share of the Net Pension Liability – PERS Schedule of the School District's Contributions – PERS Schedule of the School District's Proportionate Share of the Net Pension Liability – TPAF Schedule of the School District's Contributions – TPAF Notes to the Required Supplementary Information - Part III GASB 68 Pension Changes	92 93 94 95
	Requ	ired Supplementary Information - Part IV	
M.	Sche	dules Related to Accounting and Reporting for OPEB	
		Schedule of Changes in the School District's Total OPEB Liability and Related Ratios Notes to the Required Supplementary Information - Part IV	98 99
	Othe	r Supplementary Information	
D.	Scho	ol Based Budget Schedules:	
	D-1 D-2	Blended Resource Fund - Schedule of Expenditures	N/A
	D-3	Allocated by Resource Type – Actual Blended Resource Fund - Schedule of Blended Expenditures - Budget and Actual	N/A N/A
E.	Spec	ial Revenue Fund:	
	E-1	Combining Schedule of Program Revenues and Expenditures - Budgetary Basis	102
	E-2	Statement of Preschool Education Aid - Budgetary Basis	103
F.	Capit	al Projects Fund:	
		Summary Schedule of Project Expenditures Summary Schedule of Revenues, Expenditures, and Changes in Fund Balances Schedule(s) of Project Revenues, Expenditures, Project Balance and Project Status Statement of Project Revenues, Expenditures, Project Balance and Project Status	N/A N/A N/A N/A

TOWNSHIP OF BERLIN SCHOOL DISTRICT Table of Contents (Cont'd)

0	ther S	Supplementary Information (Cont'd)	Page
G.	Prop	rietary Funds:	
		rprise Fund: Combining Statement of Net Position	105
		Combining Statement of Revenues, Expenditures and	
	G-3	Changes in Fund Net Position Combining Statement of Cash Flows	106 107
	Inter	nal Service Fund:	
	G-4	Combining Statement of Net Position	N/A
	G-5	Combining Statement of Revenues, Expenses and	N 1/A
	G-6	Changes in Fund Net Position Combining Statement of Cash Flows	N/A N/A
		· ·	14// (
Н.	Fidu	ciary Funds:	
	H-1	Combining Statement of Fiduciary Net Position	109
	H-2	5 ,	110
	H-3	Student Activity Agency Fund Schedule of Receipts and Disbursements	111
	H-4		111
		Disbursements	112
	H-5	Payroll Agency Fund Schedule of Receipts and Disbursements	113
I.	Long	-Term Debt:	
	I-1	Statement of Serial Bonds	115
	I-2	Schedule of Obligations under Capital Leases	N/A
	I-3	Debt Service Fund Budgetary Comparison Schedule	116
		STATISTICAL SECTION (Unaudited)	
Int	roduc	tion to the Statistical Section	
Fir	nancia	al Trends	
	J-1	Net Position by Component	119
	J-2 J-3	Changes in Net Position Fund Balances - Governmental Funds	120 122
	J-4	Changes in Fund Balances - Governmental Funds	123
	J-5	General Fund Other Local Revenue by Source	124
Re		e Capacity	400
	J-6 J-7	Assessed Value and Actual Value of Taxable Property Direct and Overlapping Property Tax Rates	126 127
	J-8	Principal Property Taxpayers	128
-	J - 9	Property Tax Levies and Collections	129
De		pacity Ratios of Outstanding Debt by Type	131
		Ratios of Outstanding Debt by Type Ratios of Net General Bonded Debt Outstanding	132
	J-12	Direct and Overlapping Governmental Activities Debt	133
	J-13	Legal Debt Margin Information	134

TOWNSHIP OF BERLIN SCHOOL DISTRICT Table of Contents (Cont'd)

	STATISTICAL SECTION (Unaudited) (Cont'd)	Page
Demogra	aphic and Economic Information	
	Demographic and Economic Statistics	136
	Principal Employers	137
	g Information	
	Full-time Equivalent District Employees by Function/Program	139
	Operating Statistics	140 141
	School Building Information Schedule of Required Maintenance Expenditures by School Facility	141
	Insurance Schedule	143
0 20		0
	SINGLE AUDIT SECTION	
K-1	Report on Internal Control Over Financial Reporting and on Compliance And Other Matters Based on an Audit of Financial Statements	
I/ 0	Performed in Accordance with Government Auditing Standards	13
K-2	Report on Compliance for Each Major Program and Report on Internal Control	147
K-3	Over Compliance Required By State of New Jersey Circular 15-08-OMB Schedule of Expenditures of Federal Awards, Schedule A	147
K-4	Schedule of Expenditures of State Financial Assistance, Schedule B	151
K-5	Notes to the Schedules of Expenditures of Federal Awards and	
	State Financial Assistance	153
	Schedule of Findings and Questioned Costs:	
K-6	Summary of Auditor's Results	156
K-7	Schedule of Current Year Findings	158
K-8	Summary Schedule of Prior Year Audit Findings and Questioned Costs as Prepared by Management	161





Dr. Edythe B. Austermuhl Superintendent

BERLIN TOWNSHIP SCHOOL DISTRICT

(856) 767-9480 Fax (856) 767-8235 225 Grove Avenue

West Berlin, NJ 08091 www.btwpschools.org

Megan Stoddart Business Administrator Dina Bottley
Supervisor of Curriculum and Instruction

Kristin Braidwood
Supervisor of Special Services

Amy Berth
Technology Coordinator

Charles Pfluger, C.E.F.M. Supervisor Buildings and Grounds

December 19, 2019

Honorable President and Members of the Board of Education Berlin Township School District West Berlin, NJ 08091

Dear Board Members:

The Comprehensive Annual Financial Report of the Berlin Township School District for the fiscal year ended June 30, 2019 is hereby submitted. Responsibility for both accuracy of the data and completeness and fairness of the presentation, including all disclosures, rests with the management of the Berlin Township Board of Education. To the best of my knowledge and belief, the data presented in this report is accurate in all material respects and reported in a manner designed to present fairly the financial position and results of operations of the various fund account groups of the District. All disclosures necessary to enable the reader to gain an understanding of the District's financial activities have been included.

The Comprehensive Annual Financial Report is presented in four sections: Introductory, Financial, Statistical, and Single Audit. The introductory section includes this transmittal letter, the District's organizational charge and a list of principal officials. The financial section includes the general-purpose financial statements and schedules, as well as the auditor's report thereon. The statistical section contains selected financial and demographic information, generally presented on a multi-year basis. The District is required to undergo an annual single audit in conformity with the provisions of the Single Audit Act and the State Treasury Circular Letter 15-08, "Single Audit Policy for Recipients of Federal Grants, State Grants, and State Aid". Information related to this single audit, including the auditor's report on the internal control structure and compliance with applicable laws and regulations and findings and recommendations, are included in the single audit section of this report.

1. REPORTING ENTITY AND ITS SERVICES:

The Berlin Township School District is an independent reporting entity within the criteria adopted by the GASB Statement No. 14. All funds and account groups of the District are included in this report. The Berlin Township Board of Education constitutes the District's reporting entity. The District provides a full range of educational services appropriate to grade levels Pre-K through 8. These include regular, as well as, special education for handicapped children. The district completed the 2018/2019 fiscal year with an average daily enrollment of 611 students which is an decrease of 9 students from the previous year. The following details the changes in the average daily student enrollment of the district over the last seven years.

AVERAGE DAILY ENROLLMENT:

Fiscal Year	Student Enrollment	Percent Change
2018-2019	611	(1.01%)
2017-2018	620	1.02%
2016-2017	610	(1.02%)
2015-2016	626	(1.01%)
2014-2015	635	.99%
2013-2014	633	(.98%)
2012-2013	640	(.99%)

[&]quot;Educating Today For Tomorrow's Success"

2. ECONOMIC CONDITION AND OUTLOOK:

The student population of Berlin Township School District was, according to the District's Long Range Plan, predicted to plateau at approximately 700 students. Enrollment varies from year to year, with minimal swings in increases and decreases. Student mobility stemming from a small transient population can be documented and accounts for most charges in student population numbers.

The Township of Berlin contains very little land for residential construction and no significant growth pattern is expected.

3. MAJOR INITIATIVES

During the 2018-2019 school year, the teaching staff of Berlin Township School District continued to receive professional development in the areas of differentiating instruction, Curriculum Development, Use of Technology in the Classroom and rubric design.

Technology upgrades continue to be made across all areas of the district, continuing with the addition of more Chromebooks in an effort to reach 1:1 status. The use of OnCourse, a student management software program, was used by teachers to communicate with parents and sharing student achievement progress. Several construction projects, including upgraded lighting and upgraded infrastructure, as well as the purchase of two new buses, have taken place by way of using excess surplus funds.

The most effective way to address student achievement is through giving the professional staff members the skills necessary to teach a diverse population of learners. The concentrated and focused professional development plan will continue training in the concept of curriculum development and implementation. Continual policy revision, cross-training, and review of regulations continue at the board office level.

4. <u>INTERNAL ACCOUNTING CONTROLS:</u>

Management of the District is responsible for establishing and maintaining an internal control structure designed to ensure that the assets of the District are protected from loss, theft or misuse and to ensure that adequate accounting data are compiled to allow for the preparation of financial statements in conformity with generally accepted accounting principles (GAAP). The internal control structure is designed to provide reasonable, but not absolute, assurance recognizing that: (1) the cost of a control should not exceed the benefits likely to be derived; and (2) the valuation of costs and benefits requires estimates and judgments by the management.

As a recipient of federal and state financial assistance, the District is also responsible for ensuring that an adequate internal control structure is in place to ensure compliance with applicable laws and regulations related to those programs. This internal control structure is also subject to periodic evaluations by the district management.

As part of the District's single audit described earlier, tests are made to determine the adequacy of the internal control structure, including that portion related to federal and state financial assistance programs, as well as to determine that the District has complied with applicable laws and regulations.

5. BUDGETARY CONTROLS:

In addition to internal accounting controls, the District maintains budgetary controls. The objective of these budgetary controls is to ensure compliance with legal provisions embodied in the annual appropriated budget approved by the voters of the municipality. Annual appropriated budgets are adopted for the general fund, the special revenue fund, and the debt service fund. Project-length budgets are approved for the capital improvements accounted for in the capital projects fund. The final budget amount as amended for the fiscal year is reflected in the financial section.

An encumbrance accounting system is used to record outstanding purchase commitments on a line item basis. Open encumbrances at year-end are either canceled or are included as re-appropriations of fund balance in the subsequent year. Those amounts are reported as reservations of fund balance at June 30, 2019.

6. ACCOUNTING SYSTEM AND REPORTS:

The District's accounting records reflect generally accepted accounting principles, as promulgated by the Governmental Accounting Standards Board (GASB). The accounting system of the District is organized on the basis of funds and account groups. These funds and account groups are explained in "Notes to the Financial Statements", Note 1.

7. <u>CASH MANAGEMENT:</u>

The investment policy of the District is guided in large part by state statute as detailed in "Notes to the Financial Statements", Note 2. The District has adopted a cash management plan, which requires it to deposit public funds in public depositories protected from loss under the provisions of the Governmental Unit Deposit Protection Act (GUDPA). GUDPA was enacted in 1970 to protect Governmental Units from a loss of funds on deposit with a failed banking institution in New Jersey. The law requires governmental units to deposit funds only in public depositories located in New Jersey, where the funds are secured in accordance with the act.

8. RISK MANAGEMENT:

The Board carries various forms of insurance, including but not limited to general liability, automobile liability and comprehensive/collision, workman's compensation, hazard and theft insurance on property and contents, and fidelity bonds. Additionally, the Board carries student accident insurance and provides the ability of parents to purchase this coverage for 24-hour wraparound coverage. The district's risk management is carried through the New Jersey School Boards Association Insurance Group for all lines of coverage.

9. <u>OTHER INFORMATION:</u>

Independent Audit – State statues require an annual audit by independent certified public accountants or registered municipal accountants. The Board selected the accounting firm of Bowman & Company LLP. In addition to meeting the requirements set forth in state statutes, the audit also was designed to meet the requirements of the Single Audit Act and State Treasury circular Letter 15-08. The auditor's report on the general-purpose financial statement and combining and individual fund statements and schedule is included in the financial section of this report. The auditor's report related specifically to the single audit in included in the single audit section of this report.

10. ACKNOWLEDGEMENTS:

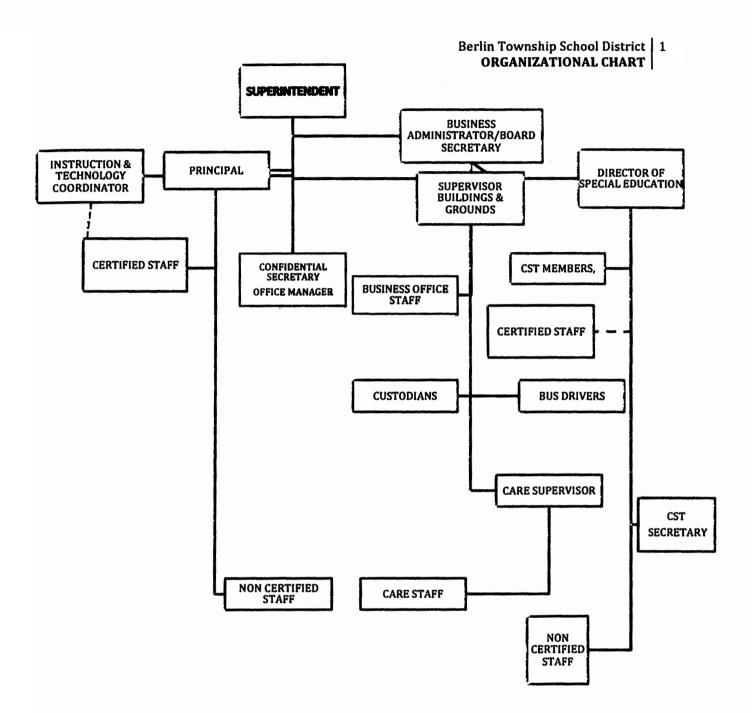
We would like to express our appreciation to the members of the Berlin Township School Board for their concern in providing fiscal accountability to the development and maintenance of our financial operation

Respectfully submitted,

Dr. Edythe Austermuhl
Superintendent of Schools

Megan Stoddart

School Business Administrator



ROSTER OF OFFICIALS June 30, 2019

MEMBERS OF THE BOARD OF EDUCATION	TERM EXPIRES
Cynthia Mozee, President	2019
Jeffrey Souza, Vice President	2019
Mary Williams	2020
Gerard Peterson	2020
Brian Davis	2021
Sol Cohen	2020
Lisa Hill-Muff	2021
Kimberly Reed	2021
Aida Figueroa-Epifanio	2019

OTHER OFFICIALS

Dr. Edythe Austermuhl, Superintendent

Megan Stoddart, Business Administrator / Board Secretary

Kathleen Forsythe, Treasurer

Charles Rizzi, Esq. Solicitor

TOWNSHIP OF BERLIN SCHOOL DISTRICT CONSULTANTS AND ADVISORS

Audit Firm

Bowman & Company LLP 601 White Horse Road Voorhees, NJ 08043-2493

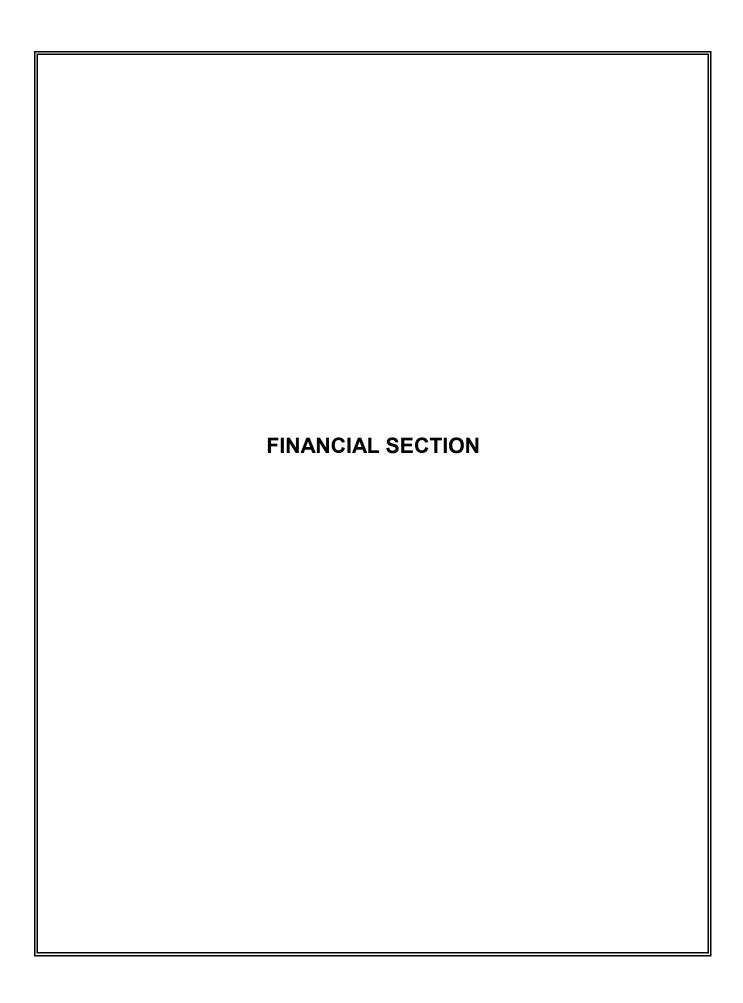
Attorney

Charles Rizzi, Jr., Esquire Acting for Capehart & Scatchard 8000 Midlantic Drive, Suite 300 Mount Laurel, New Jersey 08054

Official Depositories

Citizens Bank 79 New Jersey 73 Voorhees, New Jersey 08043

Republic Bank 200 NJ-73 Berlin Township, New Jersey 08091





INDEPENDENT AUDITOR'S REPORT

The Honorable President and Members of the Board of Education Berlin Township School District West Berlin, New Jersey 08091

Report on the Financial Statements

We have audited the accompanying financial statements of the governmental activities, the business-type activities, each major fund, and the aggregate remaining fund information of the Township of Berlin School District, in the County of Camden, State of New Jersey, as of and for the fiscal year ended June 30, 2019, and the related notes to the financial statements, which collectively comprise the School District's basic financial statements as listed in the table of contents.

Management's Responsibility for the Financial Statements

Management is responsible for the preparation and fair presentation of these financial statements in accordance with accounting principles generally accepted in the United States of America; this includes the design, implementation, and maintenance of internal control relevant to the preparation and fair presentation of financial statements that are free from material misstatement, whether due to fraud or error.

Auditor's Responsibility

Our responsibility is to express opinions on these financial statements based on our audit. We conducted our audit in accordance with auditing standards generally accepted in the United States of America; the standards applicable to financial audits contained in *Government Auditing Standards*, issued by the Comptroller General of the United States; and in compliance with audit requirements as prescribed by the Office of School Finance, Department of Education, State of New Jersey. Those standards require that we plan and perform the audit to obtain reasonable assurance about whether the financial statements are free from material misstatement.

An audit involves performing procedures to obtain audit evidence about the amounts and disclosures in the financial statements. The procedures selected depend on the auditor's judgment, including the assessment of the risks of material misstatement of the financial statements, whether due to fraud or error. In making those risk assessments, the auditor considers internal control relevant to the entity's preparation and fair presentation of the financial statements in order to design audit procedures that are appropriate in the circumstances, but not for the purpose of expressing an opinion on the effectiveness of the entity's internal control. Accordingly, we express no such opinion. An audit also includes evaluating the appropriateness of accounting policies used and the reasonableness of significant accounting estimates made by management, as well as evaluating the overall presentation of the financial statements.

We believe that the audit evidence we have obtained is sufficient and appropriate to provide a basis for our audit opinions.

Opinions

In our opinion, the financial statements referred to above present fairly, in all material respects, the respective financial position of the governmental activities, the business-type activities, each major fund, and the aggregate remaining fund information of the Township of Berlin School District, in the County of Camden, State of New Jersey, as of June 30, 2019, and the respective changes in financial position and, where applicable, cash flows thereof for the fiscal year then ended in accordance with accounting principles generally accepted in the United States of America.

22550

Other Matters

Required Supplementary Information

Accounting principles generally accepted in the United States of America require that the management's discussion and analysis, budgetary comparison information, schedule of the School District's proportionate share of the net pension liability, schedule of the School District's pension contributions, and schedule of changes in the School District's total OPEB liability and related ratios as listed in the table of contents, be presented to supplement the basic financial statements. Such information, although not a part of the basic financial statements, is required by the Governmental Accounting Standards Board who considers it to be an essential part of financial reporting for placing the basic financial statements in an appropriate operational, economic, or historical context. We have applied certain limited procedures to the required supplementary information in accordance with auditing standards generally accepted in the United States of America, which consisted of inquiries of management about the methods of preparing the information and comparing the information for consistency with management's responses to our inquiries, the basic financial statements, and other knowledge we obtained during our audit of the basic financial statements. We do not express an opinion or provide any assurance on the information because the limited procedures do not provide us with sufficient evidence to express an opinion or provide any assurance.

Other Information

Our audit was conducted for the purpose of forming opinions on the financial statements that collectively comprise the Township of Berlin School District's basic financial statements. The introductory section, combining statements and related major fund supporting statements and schedules, statistical section, and schedule of expenditures of federal awards are presented for purposes of additional analysis, as required by the Office of School Finance, Department of Education, State of New Jersey, and are not a required part of the basic financial statements. The accompanying schedule of expenditures of state financial assistance, as required by State of New Jersey Circular 15-08-OMB, Single Audit Policy for Recipients of Federal Grants, State Grants and State Aid, is also presented for purposes of additional analysis and is not a required part of the basic financial statements.

The accompanying combining statements and related major fund supporting statements and schedules and schedules of expenditures of federal awards and state financial assistance are the responsibility of management and were derived from and relate directly to the underlying accounting and other records used to prepare the basic financial statements. Such information has been subjected to the auditing procedures applied in the audit of the basic financial statements and certain additional procedures, including comparing and reconciling such information directly to the underlying accounting and other records used to prepare the basic financial statements or to the basic financial statements themselves, and other additional procedures in accordance with auditing standards generally accepted in the United States of America. In our opinion, the accompanying combining statements and related major fund supporting statements and schedules and schedules of expenditures of federal awards and state financial assistance are fairly stated, in all material respects, in relation to the basic financial statements as a whole.

The introductory section and statistical section listed in the table of contents have not been subjected to the auditing procedures applied in the audit of the basic financial statements, and accordingly, we do not express an opinion or provide any assurance on them.

22550

Other Reporting Required by Government Auditing Standards

In accordance with *Government Auditing Standards*, we have also issued our report dated December 19, 2019 on our consideration of the Township of Berlin School District's internal control over financial reporting and on our tests of its compliance with certain provisions of laws, regulations, contracts, and grant agreements and other matters. The purpose of that report is solely to describe the scope of our testing of internal control over financial reporting and compliance and the results of that testing, and not to provide an opinion on the effectiveness of the Township of Berlin School District's internal control over financial reporting or on compliance. That report is an integral part of an audit performed in accordance with *Government Auditing Standards* in considering the Township of Berlin School District's internal control over financial reporting and compliance.

Respectfully submitted,

BOWMAN & COMPANY LLP Certified Public Accountants

rowman · Company HP

& Consultants

Michael D. Cesaro Certified Public Accountant

Public School Accountant No. CS 01191

Michal D Ceras

Voorhees, New Jersey December 19, 2019



Exhibit K-1

REPORT ON INTERNAL CONTROL OVER FINANCIAL REPORTING AND ON COMPLIANCE AND OTHER MATTERS BASED ON AN AUDIT OF FINANCIAL STATEMENTS PERFORMED IN ACCORDANCE WITH GOVERNMENT AUDITING STANDARDS

INDEPENDENT AUDITOR'S REPORT

The Honorable President and Members of the Board of Education Berlin Township School District West Berlin, New Jersey 08091

We have audited, in accordance with the auditing standards generally accepted in the United States of America, the standards applicable to financial statement audits contained in *Government Auditing Standards*, issued by the Comptroller General of the United States, and in compliance with audit requirements as prescribed by the Office of School Finance, Department of Education, State of New Jersey, the financial statements of the governmental activities, the business-type activities, each major fund, and the aggregate remaining fund information of the Township of Berlin School District, in the County of Camden, State of New Jersey, as of and for the fiscal year ended June 30, 2019, and the related notes to the financial statements, which collectively comprise the School District's basic financial statements, and have issued our report thereon dated December 19, 2019.

Internal Control Over Financial Reporting

In planning and performing our audit of the financial statements, we considered the Township of Berlin School District's internal control over financial reporting (internal control) to determine the audit procedures that are appropriate in the circumstances for the purpose of expressing our opinions on the financial statements, but not for the purpose of expressing an opinion on the effectiveness of the School District's internal control. Accordingly, we do not express an opinion on the effectiveness of the Township of Berlin School District's internal control.

A deficiency in internal control exists when the design or operation of a control does not allow management or employees, in the normal course of performing their assigned functions, to prevent, or detect and correct, misstatements on a timely basis. A material weakness is a deficiency, or combination of deficiencies, in internal control, such that there is a reasonable possibility that a material misstatement of the entity's financial statements will not be prevented, or detected and corrected on a timely basis. A significant deficiency is a deficiency, or a combination of deficiencies, in internal control that is less severe than a material weakness, yet important enough to merit attention by those charged with governance.

Our consideration of internal control was for the limited purpose described in the first paragraph of this section and was not designed to identify all deficiencies in internal control that might be material weaknesses or significant deficiencies. Given these limitations, during our audit we did not identify any deficiencies in internal control that we consider to be material weaknesses. However, material weaknesses may exist that have not been identified.

Compliance and Other Matters

As part of obtaining reasonable assurance about whether the Township of Berlin School District's financial statements are free from material misstatement, we performed tests of its compliance with certain provisions of laws, regulations, contracts, and grant agreements, noncompliance with which could have a direct and material effect on the determination of financial statement amounts. However, providing an opinion on compliance with those provisions was not an objective of our audit, and accordingly, we do not express such an opinion. The results of our tests disclosed no instances of noncompliance or other matters that are required to be reported under *Government Auditing Standards*, and audit requirements as prescribed by the Office of School Finance, Department of Education, State of New Jersey.

22550 Exhibit K-1

Purpose of this Report

The purpose of this report is solely to describe the scope of our testing of internal control and compliance and the results of that testing, and not to provide an opinion on the effectiveness of the entity's internal control or on compliance. This report is an integral part of an audit performed in accordance with *Government Auditing Standards* and audit requirements as prescribed by the Office of School Finance, Department of Education, State of New Jersey, and state awarding agencies and pass-through entities, in considering the School District's internal control and compliance. Accordingly, this communication is not suitable for any other purpose.

Respectfully submitted,

BOWMAN & COMPANY LLP Certified Public Accountants

& Consultants

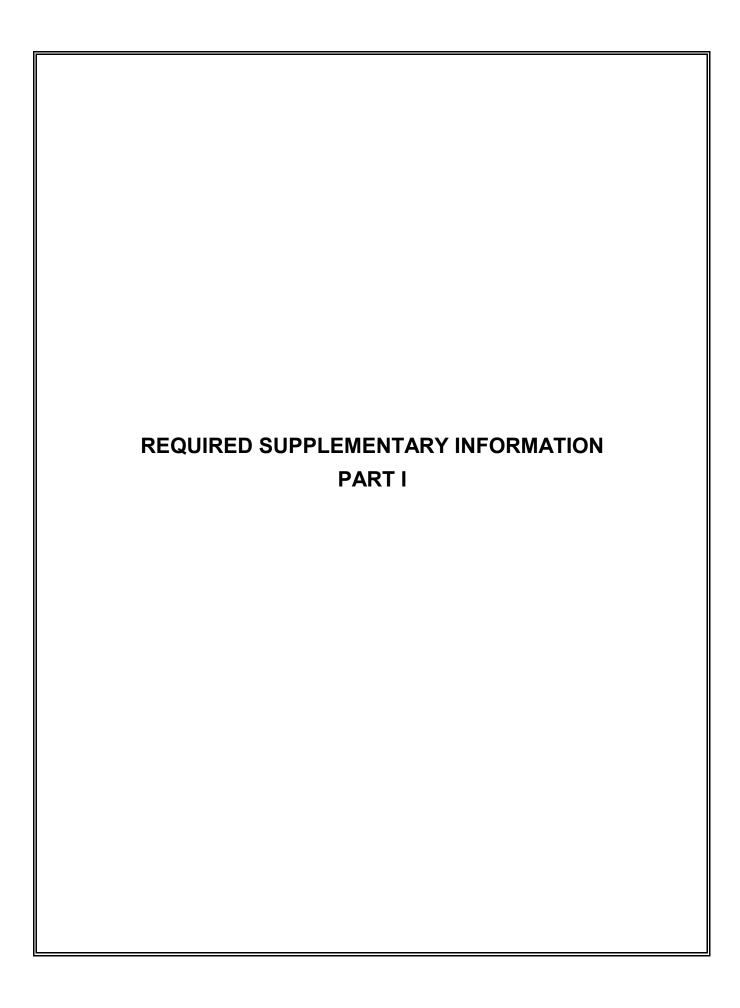
Michael D. Cesaro Certified Public Accountant

Public School Accountant No. CS 01191

Michel D Cersos

Bowman Company 41

Voorhees, New Jersey December 19, 2019



The discussion and analysis of Berlin Township School District's (the School District) financial performance provides an overall review of the School District's financial activities for the fiscal years ended June 30, 2019 and June 30, 2018. The intent of this discussion and analysis is to look at the School District's financial performance as a whole; readers should also review the notes to the basic financial statements and financial statements to enhance their understanding of the School District's financial performance.

Financial Highlights

Financial Highlights for fiscal year 2019:

The total assets and deferred outflows of resources of the School District were greater than its total liabilities and deferred inflows of resources at the close of the most recent fiscal year by \$5,533,914.20 (net position).

The School District's total net position decreased by \$835,015.55, from the prior year.

As of the close of the current fiscal year, the School District's governmental funds reported combined ending fund balances of \$2,093,552.36, a decrease of \$1,224,982.88 in comparison with the prior year.

Overview of the Financial Statements

The financial section of this annual report consists two parts: Part I, management's discussion and analysis (this section), the basic financial statements with the accompanying note disclosures; and Part II, budgetary comparison schedules, notes to the required supplementary information and other supplementary information. The basic financial statements include two kinds of statements that present different views of the School District:

The first two statements, Exhibit A-1 and A-2, are government-wide financial statements that provide both long-term and short-term information about the School District's overall financial status.

The remaining statements are fund financial statements that focus on individual parts of the School District's operations in more detail than the government-wide statements.

The governmental fund statements tell how general government services were financed in the short-term as well as what remains for future spending.

Proprietary fund statements offer short-term and long-term financial information about those types of activities that operate like a business.

Fiduciary fund statements provide information about the financial relationships in which the School District acts as a trustee or agent for the benefit of others, to whom the resources belong.

The financial statements also include notes that explain some of the information in the financial statements and provide more detailed data.

The statements are followed by another section, Part II, that contains required supplementary information that further explains and supports the information in the financial statements including; budget schedules, reconciliations and individual fund statements.

Statement of Net Position and Statement of Activities

The Statement of Net Position and the Statement of Activities include all assets and liabilities of the School District using the accrual basis of accounting similar to the accounting used by most private-sector companies. This basis of accounting takes into account all of the current year's revenues and expenses regardless of when cash is received or paid.

These two statements report the School District's net position and changes in that position. This change in net position is important because it tells the reader that, for the School District as a whole, the financial position of the School District has improved or diminished. The causes of this change may be the result of many factors, some financial, and some not. Non-financial factors include the School District's facility condition, required educational programs and other factors.

In the Statement of Net Position and the Statement of Activities, the School District reports governmental and business - type activities. Governmental activities are the activities where most of the School District's programs and services are reported including, but not limited to, instruction, support services, operation and maintenance of plant, pupil transportation and special schools.

Fund Financial Statements

A fund is a grouping of related accounts that is used to maintain control over resources that have been segregated for specific activities of objectives. The Township of Berlin School District, like other state and local governments, uses fund accounting to ensure and demonstrate compliance with finance related legal requirements. All of the funds of the School District can be divided into three categories: governmental funds, proprietary funds, and fiduciary funds.

Governmental Funds

Most of the School District's activities are reported in governmental funds, which focus on how money flows into and out of those funds and the balances left at year-end available for spending in the future periods. These funds are reported using an accounting method called modified accrual basis of accounting, which measures cash and all other financial assets that can readily be converted to cash. The governmental fund statements provide a detailed short-term view of the School District's general government operations and the basic services it provides. Governmental fund information helps you determine whether there are more or fewer financial resources that can be spent in the near future to finance educational programs. The relationship (or differences) between governmental activities (reported in the Statement of Net Position and the Statement of Activities) and governmental funds is reconciled in the financial statements.

Proprietary Funds

Enterprise funds, which are a proprietary fund type used to report an activity for which a fee is charged to an external user for goods or services, are used to report the same functions presented as business-type activities in the government-wide financial statements. The School District uses enterprise funds to account for its food service program and after school program.

Fiduciary Funds

Fiduciary funds are used to account for resources held for the benefit of parties outside the government. Fiduciary funds are not reflected in the government-wide financial statements because the resources of those funds are not available to support the School Districts' own programs. The accounting used for the fiduciary funds is much like that used for the proprietary funds.

Notes to the Financial Statements

The notes provide additional information that is essential to a full understanding of the data provided in the government-wide and fund financial statements.

The School District as a Whole

The Statement of Net Position provides a snapshot of the School District as a whole.

The table on the following page provides a summary of the School District's net position for the year ended June 30, 2019.

Table 1

Net Position

Not i soldon	,	June 30, 2019	June 30, 2018
Assets			
Cash and Cash Equivalents	\$	1,447,776.12	\$ 2,568,693.33
Receivables, net		823,851.33	855,458.53
Inventory		4,700.50	5,535.70
Restricted Assets:			
Restricted Cash and Cash Equivalents		71,717.27	70,917.38
Capital Assets, net (Note 7)		8,750,457.45	8,683,285.42
Total Assets		11,098,502.67	12,183,890.36
Deferred Outflows of Resources:			
Related to Pensions (Note 10)		727,155.00	724,283.00
Liabilities			
Accounts Payable		256,721.75	171,366.34
Accrued Interest Payable		25,062.50	27,225.00
Unearned Revenue		10,298.13	28,762.26
Noncurrent Liabilities (Note 8):			
Due within One Year		246,694.51	267,711.80
Due beyond One Year		4,988,867.58	5,519,083.21
Total Liabilities		5,527,644.47	6,014,148.61
Deferred Inflows of Resources:			
Related to Pensions (Note 10)		764,099.00	525,095.00
Net Position			
Net Investment in Capital Assets		6,080,457.45	5,773,285.42
Restricted for:		-,,	., .,
Debt Service		61,467.62	61,467.62
Capital Projects		735,725.22	735,725.22
Other Purposes		301,202.49	554,488.20
Unrestricted (Deficit)		(1,644,938.58)	(756,036.71)
Total Net Position	\$	5,533,914.20	\$ 6,368,929.75

The largest portion of the Township of Berlin School Districts' net position (110%) reflects its investment in capital assets (i.e. land, buildings, equipment), less any related debt used to acquire those assets that is still outstanding. The Township of Berlin School District uses these assets to provide educational services to students; consequently, these assets are not available for future spending.

The net position of the business-type activities decreased by \$10,623.12.

Table 2

Changes in Net Position

Changes in Net Position		2019	June 30, 2018
Revenues			,
Program Revenues:			
Charges for Services	\$ 249,4	74.77 \$	266,010.08
Operating Grants and Contributions	2,205,7	29.49	3,452,232.18
General Revenues:			
Property Taxes	8,966,4	68.00	8,651,048.00
Federal and State Aid	8,013,2		7,588,467.74
Tuition	318,4	79.57	285,321.58
Unrestricted Miscellaneous Revenues	73,0	00.50	59,282.01
T. (10)	40,000,4	00.00	00 000 004 50
Total Revenues	19,826,4	33.68	20,302,361.59
Program Expenses: Governmental Activities: Instruction Support Services Other	6,057,0 13,587,2 605,5		5,247,332.65 13,693,306.53 422,610.14
Total Expenses, Governmental Activities	20,249,8	12.83	19,363,249.32
Business-Type Activities: Food Service After School Program	249,6 161,9	63.99 72.41	247,894.71 168,454.22
Total Expenses, Business-Type Activities	411,6	36.40	416,348.93
Total Expenses	20,661,4	49.23	19,779,598.25
Change in Net Position	\$ (835,0	15.55) \$	522,763.34

Governmental Activities

State Aid and the Local Tax Levy comprise 96.77% of the total revenues for government activities for the fiscal year 2019.

The increase in Governmental Activities Expenses from FY 2017-2018 to FY 2018-2019 was related to the finalization of contract negotiations and payment of increased salaries and retro pay.

Instruction costs comprises 28.88% of the District's governmental expenses, while support service and other expenses, including tuition costs, comprise approximately 67.10% of the Government Expense.

The Statement of Activities shows the costs of the Governmental Activities' program services and the charges for services and grants offsetting those services. Table 3 shows the total cost of services and the net cost of services for fiscal year 2019. That is, it identifies the cost of these services supported by general revenues

Table 3

	Total Cost of services		Net Cost of services
Instruction	\$ 6,057,044.55	\$	5,685,675.58
Support services:			
Tuition	3,357,041.65		3,357,041.65
Student and Instruction Related Service	1,591,231.67		1,580,600.67
School Administrative Services	339,213.92		339,213.92
General Administrative Services	339,820.69		339,820.69
Central Services	177,763.84		177,763.84
Plant Operation and Maintenance	974,122.19		974,122.19
Pupil Transportation	823,717.55		823,717.55
Unallocated Benefits	2,967,376.51		2,321,215.51
Reimbursed TPAF and Social Security	3,016,919.93		2,012,453.93
Interest on Long Term Debt	106,737.50		85,173.49
Unallocated Depreciation and Amortization	498,822.83		498,822.83
Total Government Activities	\$ 20,249,812.83	\$ 1	18,195,621.85

Instruction expenses include activities directly dealing with the teaching of pupils and the interaction between teacher and pupil.

Tuition expenses include the cost to the School District to send pupils living within the District to private schools.

Student and instruction related services include the activities designed to assess and improve the well being of students and to supplement the teaching process.

School Administrative and Business and Other Support Services include expenses associated with establishing and administering policy for the School District and include board of education services and executive administrative services.

Plant operation and maintenance of plant activities involve keeping the school grounds, buildings and equipment in an effective working condition.

Governmental Activities (Cont'd)

Pupil transportation includes activities involved with the conveyance of students to and from school activities.

Unallocated benefits includes the cost of benefits for the School District staff for social security, retirement contributions, workers' compensation, health, dental, prescription and other employee benefits.

Reimbursed TPAF and Social Security costs are the amounts for the on-behalf payments made by the State of New Jersey for staff members included in the Teacher's Pension and Annuity Fund.

Unallocated depreciation is used to report the depreciation expense on capital assets whose use cannot be specifically identified to one particular function.

The dependence upon property taxes, federal and state aid is apparent. The local community, federal government and state, are the primary support for the Berlin Township School District.

The School District's Funds

The School District's major funds are accounted for using the modified accrual basis of accounting. All government funds had total revenues of \$17,822,796.40 (Exhibit B-2), expenditures of \$19,047,779.28. The net change in fund balance was significant in the General Fund which had a decrease of \$1,225,315.58. The decrease in fund balance in the general fund is primarily a result of increased costs related to salary negotiations.

General Fund Budgeting Highlights

The School District's budget is prepared in accordance with New Jersey Law. Most of the funds are appropriated in the General Fund.

During the course of the 2019 fiscal year, the School District modified its General Fund budget as allowed by New Jersey School law. The majority of budget modifications resulted from transfers made throughout the 2018-19 school year.

For the General Fund, the final budget basis revenue estimate was \$14,966,734.00, with actual revenues in the amount of \$17,063,065.13, resulting in a positive variance of \$2,096,331.13. The positive variance occurred mainly because of the TPAF On-behalf and Social Security payments by the State of New Jersey.

The General Fund final budget basis expenditure appropriation estimate was \$17,031,584.81 including prior year encumbrances compared with the original estimate of \$17,031,584.81, which also included prior year encumbrances. Actual General Fund basis expenditures were \$18,269,209.01.

Capital Assets

At the end of the fiscal year, the School District had \$8,750,457.45 invested in land, land improvements, buildings and improvements and equipment combined for governmental activities and business-type activities.

Table 4 shows a summary of the district's fiscal 2019 balances:

Table 4 Capital Assets (Net of Depreciation)

Land	\$ 114,012.00
Land Improvements	164,121.04
Buildings and Improvements	7,878,393.32
Vehicles	345,526.68
Equipment	 248,404.41
Totals	\$ 8,750,457.45

Debt Administration

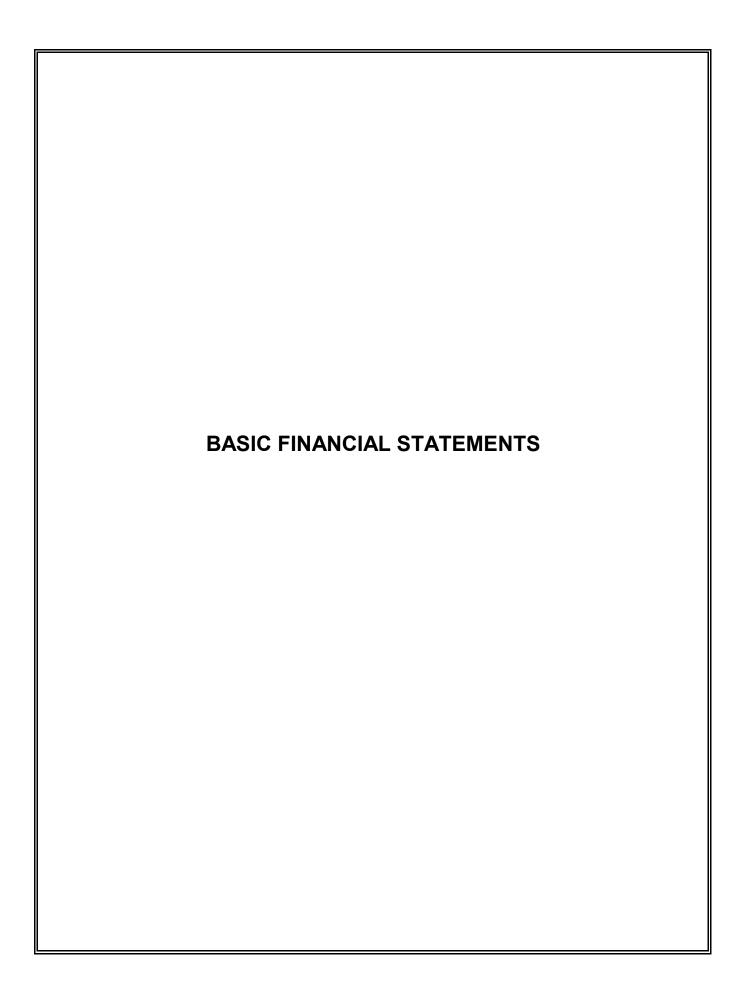
At the end of the current fiscal year, the Township of Berlin School District had total bonded debt outstanding of \$2,670,000.00. All of the School Districts' bonded debt is governmental as opposed to business-type. The 2019-20 adopted budget has an appropriation of \$320,250.00 representing the payment of principal & interest. The bonds have various interest rates and various maturity dates.

Economic Factors and Next Year's Budget

For the 2019-20 school year, the School District was able to stay within the State of New Jersey's cap on the increase in taxes levied of 2%. The School District continues to look for opportunities for cost containment including shared services. One of the most important factors affecting the budget is enrollment.

Contacting the School District's Financial Management

The School District's financial report is designed to provide citizen groups, taxpayers, parents, students, other local officials and investors and creditors with a general overview of the School District's finances and to show its accountability for the money it receives. If you have questions about this report or wish to request additional financial information, contact the Berlin Township School Business Administrator/Board Secretary at 225 Grove Avenue, West Berlin, New Jersey, 08091.



GOVERNMENT-WIDE FINANCIAL STATEMENTS

22550 Exhibit A-1

TOWNSHIP OF BERLIN SCHOOL DISTRICT

Statement of Net Position June 30, 2019

	Governmental Activities	Business-Type Activities	Total
ASSETS:	Houviuos	Activities	<u>rotar</u>
Cash and Cash Equivalents	\$ 1,396,304.43	\$ 51,471.69	\$ 1,447,776.12
Receivables, net	800,078.56	23,772.77	823,851.33
Internal Balances Inventory	(21,859.89)	21,859.89 4,700.50	4,700.50
Restricted Assets:		1,7 00.00	1,7 00.00
Restricted Cash and Cash Equivalents	71,717.27		71,717.27
Capital Assets, net (Note 7)	8,678,180.45	72,277.00	8,750,457.45
Total Assets	10,924,420.82	174,081.85	11,098,502.67
DEFERRED OUTFLOWS OF RESOURCES:			
Related to Pensions (Note 10)	727,155.00		727,155.00
LIABILITIES:			
Accounts Payable			
Related to Pensions	110,985.00		110,985.00
Other	143,435.88	2,300.87	145,736.75
Accrued Interest Payable	25,062.50	1 0 1 0 0 0	25,062.50
Unearned Revenue Noncurrent Liabilities (Note 8):	9,252.13	1,046.00	10,298.13
Due within One Year	246,694.51		246,694.51
Due beyond One Year	4,988,867.58		4,988,867.58
Total Liabilities	5,524,297.60	3,346.87	5,527,644.47
DEFERRED INFLOWS OF RESOURCES:			
Related to Pensions (Note 10)	764,099.00		764,099.00
NET POSITION:			
Net Investment in Capital Assets Restricted for:	6,008,180.45	72,277.00	6,080,457.45
Debt Service	61,467.62		61,467.62
Capital Projects	735,725.22		735,725.22
Other Purposes	301,202.49		301,202.49
Unrestricted (Deficit)	(1,743,396.56)	98,457.98	(1,644,938.58)
Total Net Position	\$ 5,363,179.22	\$ 170,734.98	\$ 5,533,914.20

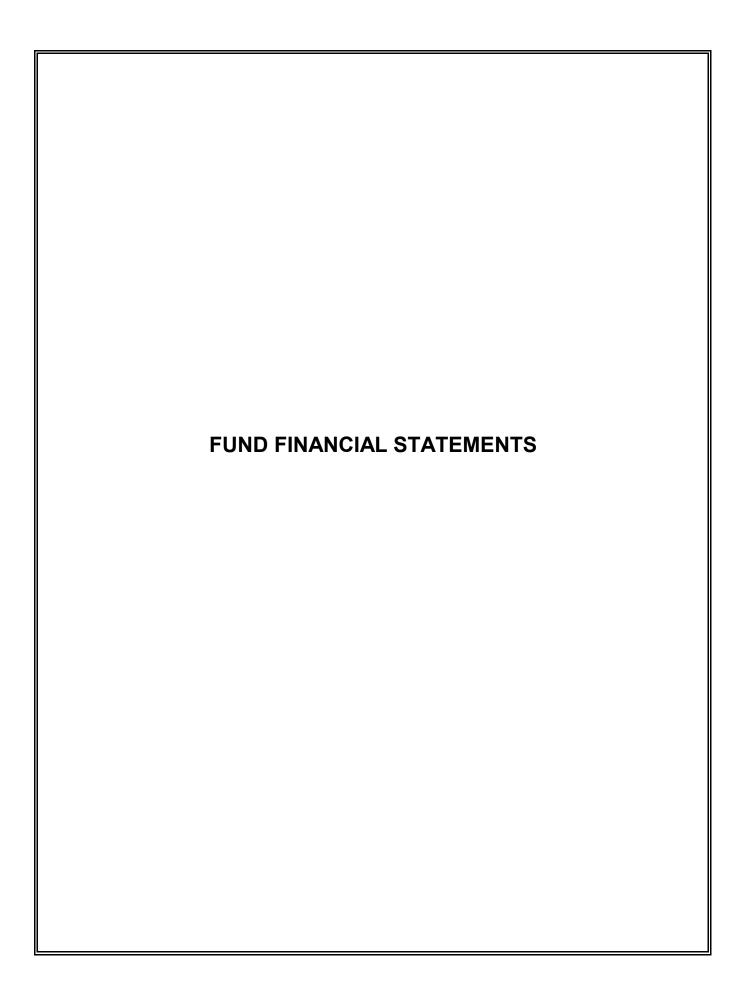
The accompanying Notes to Financial Statements are an integral part of this statement.

TOWNSHIP OF BERLIN SCHOOL DISTRICT

Statement of Activities
For the Fiscal Year Ended June 30, 2019

		-	Program Revenues		Net (Expense) Revenue and Changes in Net Position			
Functions / Programs	<u>Expenses</u>	Charges for <u>Services</u>	Operating Grants and <u>Contributions</u>	Capital Grants and Contributions	Governmental Activities	Business-Type <u>Activities</u>	<u>Total</u>	
Governmental Activities:								
Instruction:								
Regular	\$ 3,864,731.61		\$ 371,368.97		\$ (3,493,362.64)		\$ (3,493,362.64)	
Special Education	1,810,040.82				(1,810,040.82)		(1,810,040.82)	
Other Special Instruction	382,272.12				(382,272.12)		(382,272.12)	
Support Services:								
Tuition	3,357,041.65				(3,357,041.65)		(3,357,041.65)	
Student and Instruction Related Services	1,591,231.67		10,631.00		(1,580,600.67)		(1,580,600.67)	
School Administrative Services	339,213.92				(339,213.92)		(339,213.92)	
General Administrative Services	339,820.69				(339,820.69)		(339,820.69)	
Central Services	177,763.84				(177,763.84)		(177,763.84)	
Plant Operations and Maintenance	974,122.19				(974,122.19)		(974,122.19)	
Pupil Transportation	823,717.55		040 404 00		(823,717.55)		(823,717.55)	
Unallocated Benefits	2,967,376.51		646,161.00		(2,321,215.51)		(2,321,215.51)	
Reimbursed TPAF and Social Security	3,016,919.93		1,004,466.00		(2,012,453.93)		(2,012,453.93)	
Interest on Long-Term Debt	106,737.50		21,564.01		(85,173.49)		(85,173.49)	
Unallocated Depreciation	498,822.83				(498,822.83)		(498,822.83)	
Total Governmental Activities	20,249,812.83		2,054,190.98		(18,195,621.85)		(18,195,621.85)	
Business-Type Activities:								
Food Service	249,663.99	\$ 75,342.38	151,538.51			\$ (22,783.10)	(22,783.10)	
After School Program	161,972.41	174,132.39				12,159.98	12,159.98	
Total Business-Type Activities	411,636.40	249,474.77	151,538.51			(10,623.12)	(10,623.12)	
Total Government	\$ 20,661,449.23	\$ 249,474.77	\$ 2,205,729.49		(18,195,621.85)	(10,623.12)	(18,206,244.97)	
General Revenues:								
Taxes:								
Property Taxes, Levied for General Purposes, net					8,686,656.00		8,686,656.00	
Property Taxes, Levied for Debt Service, net					279,812.00		279,812.00	
Federal and State Aid Restricted					8,013,281.35		8,013,281.35	
Tuition Received					318,479.57		318,479.57	
Miscellaneous Income					73,000.50		73,000.50	
Total General Revenues					17,371,229.42		17,371,229.42	
Change in Net Position					(824,392.43)	(10,623.12)	(835,015.55)	
Net Position July 1					6,187,571.65	181,358.10	6,368,929.75	
Net Position June 30					\$ 5,363,179.22	\$ 170,734.98	\$ 5,533,914.20	

The accompanying Notes to Financial Statements are an integral part of this statement.



TOWNSHIP OF BERLIN SCHOOL DISTRICT

Governmental Funds Balance Sheet June 30, 2019

	General <u>Fund</u>	Special Revenue <u>Fund</u>	Capital Projects <u>Fund</u>	Debt Service <u>Fund</u>	Total Governmental <u>Funds</u>
ASSETS:					
Cash and Cash Equivalents Receivables, net: Interfunds Receivable:	\$ 1,396,304.43		\$ 49,047.99	\$ 22,669.28	\$ 1,468,021.70
Special Revenue Fund Capital Projects Fund Fiduciary Fund Receivables from Other Governments:	157,565.66 6,029.65 35,289.96			38,798.34	157,565.66 44,827.99 35,289.96
State of New Jersey Federal Government Other Tuition	70,441.61 141,463.72	\$ 218,824.05	334,059.22		404,500.83 218,824.05 141,463.72
Total Assets	\$ 1,807,095.03	\$ 218,824.05	\$ 383,107.21	\$ 61,467.62	\$ 2,470,493.91
LIABILITIES AND FUND BALANCES:					
Liabilities: Accounts Payable	\$ 83,693.32	\$ 59,742.56			\$ 143,435.88
Interfunds Payable: General Fund Enterprise Fund	21,859.89	157,565.66	\$ 6,029.65		163,595.31 21,859.89
Debt Service Fund Unearned Revenue	 	 5,032.13	 38,798.34 4,220.00	 	 38,798.34 9,252.13
Total Liabilities	 105,553.21	 222,340.35	 49,047.99	 -	 376,941.55

(Continued)

TOWNSHIP OF BERLIN SCHOOL DISTRICT

Governmental Funds Balance Sheet June 30, 2019

Fund Balances: Restricted: Capital Reserve \$ 401,666.00 \$ 401,666. Maintenance Reserve 250,000.00 \$ 250,000 Capital Projects Fund \$ 334,059.22 \$ 334,059 Excess Surplus Designated for Subsequent Year's Expenditures 51,202.49 Debt Service Fund \$ 61,467.62 \$ 61,467						
Subsequent Year's Expenditures 51,202.49	.00					
Assigned:	.62					
Designated for Subsequent Year's Expenditures 625,047.23 Unassigned (Deficit): \$ (3,516.30) Special Revenue Fund \$ (3,516.30) General Fund 373,626.10 (3,516.30) (3,516.30)	5.30)					
Total Fund Balances (Deficit) 1,701,541.82 (3,516.30) 334,059.22 61,467.62 2,093,552	.36					
Total Liabilities and Fund Balances \$ 1,807,095.03 \$ 218,824.05 \$ 383,107.21 \$ 61,467.62						
Amounts reported for <i>governmental activities</i> in the statement of net position (A-1) are different because:						
Capital assets used in governmental activities are not financial resources and therefore are not reported in the funds. The cost of the assets is \$18,078,863.28, and the accumulated depreciation is \$9,400,682.83.	.45					
Accrued interest payable is not due and payable in the current period and therefore is not reported as liabilities in the funds. (25,062	50)					
Long-term liabilities are not due and payable in the current period and therefore are not reported as liabilities in the funds. (2,995,555.	.09)					
Net Pension Liability (2,240,007)	.00)					
Accounts Payable related to the April 1, 2020 Required PERS pension contribution that is not to be liquidated with current financial resources. (110,985)	.00)					
Deferred Outflows of Resources - Related to Pensions						
Deferred Inflows of Resources - Related to Pensions (764,099.	.00)					
Net position of governmental activities \$ 5,363,179	.22					
The accompanying Notes to Financial Statements are an integral part of this statement.						

TOWNSHIP OF BERLIN SCHOOL DISTRICT

Governmental Funds

Statement of Revenues, Expenditures, and Changes in Fund Balances
For the Fiscal Year Ended June 30, 2019

	General <u>Fund</u>	Special Revenue <u>Fund</u>	Capital Projects <u>Fund</u>	Debt Service <u>Fund</u>	Total Governmental <u>Funds</u>
REVENUES:					
Local Sources Tuition Charges Miscellaneous	\$ 8,686,656.00 318,479.57 73,000.50			\$ 279,812.00	\$ 8,966,468.00 318,479.57 73,000.50
State Sources Federal Sources	7,937,588.23 28,169.13	\$ 35,495.70 394,507.27		69,088.00	8,042,171.93 422,676.40
Total Revenues	17,043,893.43	430,002.97		348,900.00	17,822,796.40
EXPENDITURES:					
Current:					
Regular Instruction Special Education Instruction	3,434,020.34 1,810,040.82	371,036.27			3,805,056.61 1,810,040.82
Other Instruction	382,272.12				382,272.12
Undistributed Expenditures: Tuition	3,357,041.65				3,357,041.65
Student and Instruction Related Services	1,580,600.67	10,631.00			1,591,231.67
School Administrative Services General Administrative Services	337,363.92 331,023.69				337,363.92 331,023.69
Central Services	177,763.84				177,763.84
Plant Operations and Maintenance	968,741.19				968,741.19
Pupil Transportation Unallocated Benefits	796,116.55 2,389,042.43	48,003.00			796,116.55 2,437,045.43
Reimbursed TPAF Pension and Social Security	2,012,453.93	40,003.00			2,012,453.93
Debt Service:	_,,,,,,,,,,,,,,,,,,,,,,,,,,,,,,,,,,,,,,				_,-,-,-,
Interest				108,900.00	108,900.00
Redemption of Principal Capital Outlay	692,727.86			240,000.00	240,000.00 692,727.86
Capital Outlay	092,727.00			·	092,727.00
Total Expenditures	18,269,209.01	429,670.27		348,900.00	19,047,779.28
Excess (Deficiency) of Revenues					
over Expenditures	(1,225,315.58)	332.70			(1,224,982.88)
Fund Balance (Deficit) July 1	2,926,857.40	(3,849.00)	\$ 334,059.22	61,467.62	3,318,535.24
Fund Balance (Deficit) June 30	\$ 1,701,541.82	\$ (3,516.30)	\$ 334,059.22	\$ 61,467.62	\$ 2,093,552.36

The accompanying Notes to Financial Statements are an integral part of this statement.

TOWNSHIP OF BERLIN SCHOOL DISTRICT

Reconciliation of the Statement of Revenues, Expenditures, and Changes in Fund Balances of Governmental Funds to the Statement of Activities

For the Fiscal Year Ended June 30, 2019

Total Net Change in Fund Balances - Governmental Funds \$ (1,224,982.88) Amounts reported for governmental activities in the statement of activities (A-2) are different because: Capital outlays are reported in governmental funds as expenditures. However, in the statement of activities, the cost of those assets is allocated over their estimated useful lives as depreciation expense. This is the amount by which capital outlays exceeded depreciation in the period. Depreciation Expense (611,576.83)Capital Outlays 692,727.86 81,151.03 Repayment of bond principal is an expenditure in the governmental funds, but the repayment reduces long-term liabilities in the statement of net position and is not reported in the statement of activities. 240,000.00 Repayment of unfunded pension liabilities is an expenditure in the governmental funds, but the repayment reduces long-term liabilities in the statement of net position and is not reported in the statement of activities. 23,242.00 Interest on long-term debt in the statement of activities is accrued, regardless of when due. In the governmental funds, interest is reported when due. This amount is the net effect of the difference in the treatment of interest on long-term debt. 2,162.50 In the statement of activities, certain operating expenses, e.g., compensated absences (vacations) are measured by the amounts earned during the year. In the governmental funds, however, expenditures for these items are reported in the amount of financial resources used (paid). When the earned amount exceeds the paid amount, the difference is reduction in the reconciliation (-); when the paid amount exceeds the earned amount the difference is an addition to the reconciliation (+). 10,172.92 Governmental funds report School District pension contributions as expenditures. However in the statement of activities, the cost of pension benefits earned is reported as pension expense. This is the amount by which pension benefits earend exceeded the School District's pension contributions in the current period. 43,862.00

(824,392.43)

The accompanying Notes to Financial Statements are an integral part of this statement.

Change in Net Position of Governmental Activities

TOWNSHIP OF BERLIN SCHOOL DISTRICT

Proprietary Funds Statements of Net Position June 30, 2019

		pe Activities - se Funds
	Food <u>Service</u>	After School <u>Program</u>
ASSETS:		
Current Assets:		
Cash and Cash Equivalents	\$ 10,964.07	\$ 40,507.62
Accounts Receivable:	400.00	
State	403.60	
Federal	22,420.17	0.40.00
Other	4 700 50	949.00
Inventory	4,700.50	
Interfund Accounts Receivable - General Fund	30,726.71	
Total Current Assets	69,215.05	41,456.62
Noncurrent Assets:		
Capital Assets:		
Equipment	223,573.00	
Less Accumulated Depreciation	(151,296.00)	
'	`	
Total Noncurrent Assets	72,277.00	
Total Assets	141,492.05	41,456.62
LIABILITIES:		
Current Liabilities:		
Accounts Payable	2,300.87	
Unearned Revenue	998.00	48.00
Interfund Payable:		
General Fund		8,866.82
Total Current Liabilities	3,298.87	8,914.82
NET POSITION:		
Net Investment in Capital Assets	72,277.00	
Unrestricted	65,916.18	32,541.80
Total Net Position	\$ 138,193.18	\$ 32,541.80

TOWNSHIP OF BERLIN SCHOOL DISTRICT

Proprietary Funds
Statements of Revenues, Expenditures and Changes in Fund Net Position
For the Fiscal Year Ended June 30, 2019

		ype Activities - rise Funds
	Food <u>Service</u>	After School <u>Program</u>
OPERATING REVENUES:		
Local Sources: Daily Sales - Reimbursable Programs:		
School Breakfast Program	\$ 1,086.51	
School Lunch Program	38,025.32	
Daily Sales Non-Reimbursable Programs	34,638.53	
Miscellaneous	1,592.02	
Program Fees		\$ 174,132.39
Total Operating Revenue	75,342.38	174,132.39
OPERATING EXPENSES:		
Salaries	80,566.04	113,897.25
Employee Benefits	14,777.30	25,769.31
Purchased Professional and Technical Services	22,384.86	
Other Purchased Services (400 and 500 Series)	6,576.44	
Cost of Sales - Reimbursable Programs	89,056.40	
Cost of Sales - Non-reimbursable Programs	9,480.13	40.007.05
Supplies and Materials Miscellaneous	12,473.82 370.00	18,237.05
Depreciation	13,979.00	
Other Objects	10,979.00	4,068.80
Total Operating Expenses	249,663.99	161,972.41
Operating Income (Loss)	(174,321.61)	12,159.98
NONOPERATING REVENUES (EXPENSES):		
State Sources:		
State School Lunch Program	2,284.99	
Federal Sources:	404 047 06	
National School Lunch Program School Breakfast Program	101,847.86 22,597.97	
Food Distribution Program	24,807.69	
Total Nonoperating Revenues (Expenses)	151,538.51	
Change in Net Position	(22,783.10)	12,159.98
Net Position - July 1	160,976.28	20,381.82
Net Position - June 30	\$ 138,193.18	\$ 32,541.80

TOWNSHIP OF BERLIN SCHOOL DISTRICT

Proprietary Funds Statements of Cash Flows For the Fiscal Year Ended June 30, 2019

	Business-Type Activities - Enterprise Funds			
		Food Service	or unus	After School <u>Program</u>
CASH FLOWS FROM OPERATING ACTIVITIES: Receipts from Customers Payments to Employees Payments for Employee Benefits Payments to Suppliers	\$	76,340.38 (80,566.04) (14,777.30) (112,397.89)	\$	173,287.41 (113,897.25) (25,769.31) (22,305.85)
Net Cash Provided by (used for) Operating Activities		(131,400.85)		11,315.00
CASH FLOWS FROM NON-CAPITAL FINANCING ACTIVITIES: State Sources Federal Sources Operating Subsidies and Transfers		2,112.85 115,339.96 3,754.34		(10,554.66)
Net Cash Provided by (used for) Non-Capital Financing Activities		121,207.15		(10,554.66)
Net Increase (Decrease) in Cash and Cash Equivalents		(10,193.70)		760.34
Cash and Cash Equivalents, July 1		21,157.77		39,747.28
Cash and Cash Equivalents, June 30	\$	10,964.07	\$	40,507.62
Reconciliation of Operating Income (Loss) to Net Cash Provided (Used) by Operating Activities: Operating Income (Loss) to Cash Provided (Used) by Operating Activities:	\$	(174,321.61)	\$	12,159.98
Depreciation and Net Amortization Food Distribution Program		13,979.00 24,807.69		
Change in Assets and Liabilities: (Increase) / Decrease in Accounts Receivable				187.06
(Increase) / Decrease in Inventory Increase / (Decrease) in Unearned Revenue Increase / (Decrease) in Accounts Payable		835.20 998.00 2,300.87		(1,032.04)
Total Adjustments		42,920.76		(844.98)
Net Cash Provided (Used) in Operating Activities	\$	(131,400.85)	\$	11,315.00

TOWNSHIP OF BERLIN SCHOOL DISTRICT

Fiduciary Funds
Statement of Fiduciary Net Position
June 30, 2019

	Private Purpose - Trust Funds			Agency Funds						
	Ве	Flexible nefit Trust nsurance		nemployment Student Trust Activity			Community <u>Education</u>			<u>Payroll</u>
ASSETS: Cash and Cash Equivalents	\$	1,666.42	\$	2,925.39	\$	35,640.55	\$	4,694.43	\$	40,807.88
Total Assets		1,666.42		2,925.39	\$	35,640.55	\$	4,694.43	\$	40,807.88
LIABILITIES: Payroll Deductions and Withholdings Payable to Community Groups Interfund Accounts Payable: General Fund Payable to Student Groups					\$	35,640.55	\$	4,694.43	\$	5,517.92 35,289.96
Total Liabilities					\$	35,640.55	\$	4,694.43	\$	40,807.88
NET POSITION: Held in Trust for Unemployment Claims and Other Purposes Total Net Position	\$	1,666.42 1,666.42	\$	2,925.39 2,925.39						

TOWNSHIP OF BERLIN SCHOOL DISTRICT

Fiduciary Funds
Statement of Changes in Fiduciary Net Position
For the Fiscal Year Ended June 30, 2019

		Private Purpose - Trust Funds				
		Flexible Benefits Trust <u>Fund</u>	Unemployment Compensation Insurance <u>Trust Fund</u>			
ADDITIONS: Investment earnings:	Φ	0.40	Φ.	54.40		
Interest Employee Contributions	\$	0.18 1,650.00	\$	51.42 15,266.49		
Total Additions		1,650.18		15,317.91		
DEDUCTIONS: Flexible Benefits Claims Unemployment Claims		1,670.97		19,926.36		
Change in Net Position		(20.79)		(4,608.45)		
Net Position July 1		1,687.21		7,533.84		
Net Position June 30	\$	1,666.42	\$	2,925.39		

TOWNSHIP OF BERLIN SCHOOL DISTRICT

Notes to Financial Statements For the Fiscal Year Ended June 30, 2019

Note 1: SUMMARY OF SIGNIFICANT ACCOUNTING POLICIES

The financial statements of the Township of Berlin School District (the "School District") have been prepared to conform with accounting principles generally accepted in the United States of America ("GAAP") as applied to governmental units. The Governmental Accounting Standards Board ("GASB") is the accepted standard setting body for establishing governmental accounting and financial reporting principles. The following is a summary of the more significant of these policies.

Description of the Financial Reporting Entity

The School District is a Type II district located in the County of Camden, State of New Jersey. As a Type II district, the School District functions independently through a Board of Education (the "Board"). The Board is comprised of nine members elected to three-year terms. These terms are staggered so that three member's terms expire each year. The purpose of the School District is to educate students in grades K through 8 at its two schools. Students in grades 9 through 12 attend, on a tuition basis, the Pine Hill School District. The School District has an approximate enrollment at June 30, 2019 of 624.

The primary criterion for including activities within the School District's reporting entity, as set forth in Section 2100 of the Governmental Accounting Standards Board Codification of Governmental Accounting and Financial Reporting Standards, is the degree of oversight responsibility maintained by the School District. Oversight responsibility includes financial interdependency, selection of governing authority, designation of management, ability to significantly influence operations and accountability for fiscal matters. The combined financial statements include all funds of the School District over which the Board exercises operating control.

Component Units

In evaluating how to define the School District for financial reporting purposes, management has considered all potential component units. The decision to include any potential component units in the financial reporting entity was made by applying the criteria set forth in GASB Statements No. 14, The Financial Reporting Entity, as amended by GASB Statement No. 39, Determining Whether Certain Organizations are Component Units, and GASB Statement No. 61, The Financial Reporting Entity: Omnibus - an amendment of GASB Statements No. 14 and No. 34, and GASB Statement No. 80, Blending Requirements for Certain Component – an amendment of GASB Statement No. 14. Blended component units, although legally separate entities, are in-substance part of the government's operations. Each discretely presented component unit is reported in a separate column in the government-wide financial statements to emphasize that it is legally separate from the government.

The basic-but not the only-criterion for including a potential component unit within the reporting entity is the governing body's ability to exercise oversight responsibility. The most significant manifestation of this ability is financial interdependency. Other manifestations of the ability to exercise oversight responsibility include, but are not limited to, the selection of governing authority, the designation of management, the ability to significantly influence operations, and accountability for fiscal matters. A second criterion used in evaluating potential component units is the scope of public service. Application of this criterion involves considering whether the activity benefits the government and / or its citizens.

A third criterion used to evaluate potential component units for inclusion or exclusion from the reporting entity is the existence of special financing relationships, regardless of whether the government is able to exercise oversight responsibilities. Finally, the nature and significance of a potential component unit to the primary government could warrant its inclusion within the reporting entity.

Component Units (Cont'd)

Based upon the application of these criteria, the School District has no component units.

Government-wide and Fund Financial Statements

The School District's basic financial statements consist of government-wide statements, and fund financial statements which provide a more detailed level of financial information.

The government-wide financial statements (i.e., the statement of net position and the statement of activities) report information on all of the nonfiduciary activities of the government. For the most part, the effect of interfund activity has been removed from these statements. Governmental activities, which normally are supported by property taxes and intergovernmental revenues, are reported separately from business-type activities, which rely to a significant extent on fees and charges for support.

The statement of activities demonstrates the degree to which the direct expenses of a given function or segment is offset by program revenues. Direct expenses are those that are specifically associated with a service, program, or department and, therefore, clearly identifiable to a particular function. It is the policy of the School District to not allocate indirect expenses to functions in the statement of activities. Program revenues include (1) charges to customers or applicants who purchase, use, or directly benefit from goods, services, or privileges provided by a given function or segment and (2) grants and contributions that are restricted to meeting the operational or capital requirements of a particular function or segment. Property taxes and other items not properly included among program revenues are reported instead as general revenues.

In regards to the fund financial statements, the School District segregates transactions related to certain functions or activities in separate funds in order to aid financial management and to demonstrate legal compliance. A fund is defined as a fiscal and accounting entity with a self-balancing set of accounts. Fund financial statements report detailed information about the School District. The focus of governmental fund financial statements is on major funds rather than reporting funds by type. Each major fund is presented in a single column. Fiduciary funds are reported by fund type.

Measurement Focus, Basis of Accounting and Financial Statement Presentation

The government-wide financial statements are reported using the economic resources measurement focus and the accrual basis of accounting, as are the proprietary fund and fiduciary fund financial statements. Revenues are recorded when earned and expenses are recorded when a liability is incurred, regardless of the timing of related cash flows. Grants and similar items are recognized as revenue as soon as all eligibility requirements imposed by the provider have been met. Property taxes are recognized as revenues in the year for which they are levied. The Camden County Board of Taxation is responsible for the assessment of properties, and the respective municipal tax collector is responsible for the collection of property taxes. Assessments are certified and property taxes are levied on January 1. Property tax payments are due February 1, May 1, August 1 and November 1. Unpaid property taxes are considered delinquent the following January 1 and are then subject to municipal lien. In accordance with New Jersey State Statute, the School District is entitled to receive moneys under an established payment schedule, and any unpaid amount is considered as an accounts receivable. The governing body of each municipality is required to pay over to the School District, within forty (40) days after the beginning of the school year, twenty percent (20%) of the moneys from school tax due. Thereafter, but prior to the last day of the school year, the municipality must pay the balance of moneys from school tax due for school purposes in such amounts as requested, with certain limitations, from time to time by the School District, within thirty days after each request.

Measurement Focus, Basis of Accounting and Financial Statement Presentation (Cont'd)

Governmental fund financial statements are reported using the current financial resources measurement focus and the modified accrual basis of accounting. Revenues are recorded when they are deemed both available and measurable. Available means when revenues are collectible within the current period or soon enough thereafter to pay liabilities of the current period. For this purpose, the School District considers revenues to be available if they are collected within sixty (60) days of the end of the current fiscal year. Measurable means that the amount of revenue can be determined. Expenditures generally are recorded when a liability is incurred, as under accrual accounting. However, debt service expenditures, as well as expenditures related to compensated absences and claims and judgments, are recorded only when payment is due.

Property taxes, tuition, reimbursable-type grants, and interest associated with the current fiscal year are all considered to be susceptible to accrual and so have been recognized as revenues of the current fiscal year. All other revenue items are considered to be measurable and available only when cash is received by the School District.

The School District reports the following major governmental funds:

General Fund - The general fund is the primary operating fund of the School District. It is used to account for all financial resources except those required to be accounted for in another fund. Included are certain expenditures for vehicles and movable instructional or non-instructional equipment classified in the capital outlay sub-fund.

As required by the New Jersey State Department of Education, the School District includes budgeted capital outlay in this fund. Accounting principles generally accepted in the United States of America, as they pertain to governmental entities, state that general fund resources may be used to directly finance capital outlays for long-lived improvements as long as the resources in such cases are derived exclusively from unrestricted revenues.

Resources for budgeted capital outlay purposes are normally derived from State of New Jersey aid, ad valorem tax revenues, and appropriated fund balance. Expenditures are those which result in the acquisition of or additions to capital assets for land, existing buildings, improvements of grounds, construction of buildings, additions to, or remodeling of buildings, and the purchase of built-in equipment.

Special Revenue Fund - The special revenue fund is used to account for and report the proceeds of specific revenue sources that are restricted or committed to expenditures for specified purposes other than debt service or capital projects.

Capital Projects Fund - The capital projects fund is used to account for and report financial resources that are restricted, committed, or assigned to expenditures for capital outlays, including the acquisition or construction of capital facilities and other capital assets, other than those financed by proprietary funds. The financial resources are derived from New Jersey Economic Development Authority grants, temporary notes, serial bonds which are specifically authorized by the voters as a separate question on the ballot either during the annual election or at a special election, or from the general fund by way of transfers from capital outlay or the capital reserve account.

Debt Service Fund - The debt service fund is used to account for and report financial resources that are restricted, committed, or assigned to expenditures for principal and interest.

Measurement Focus, Basis of Accounting and Financial Statement Presentation (Cont'd)

Proprietary funds are used to account for the School District's ongoing organizations and activities, which are operated and financed in a manner similar to those found in the private sector. The measurement focus is upon the determination of net income. Proprietary funds distinguish operating revenues and expenses from nonoperating items. Operating revenues and expenses generally result from providing services and producing and delivering goods in connection with a proprietary fund's principal ongoing operations. All items not meeting this definition are reported as nonoperating revenues and expenses.

The School District reports the following major proprietary funds:

Enterprise Funds

Food Service Fund - This fund accounts for the financial transactions related to the food service operations of the School District.

After School Fund - This fund accounts for the financial activity related to providing day care services for School District students before and after school and during the summer.

Additionally, the School District reports the following fund types:

Fiduciary funds are used to account for assets held by the School District on behalf of outside related organizations or on behalf of other funds within the School District. The fiduciary fund financial statements are reported using the economic resources measurement focus and the accrual basis of accounting. Revenues are recorded when earned and expenses are recorded when a liability is incurred, regardless of the timing of related cash flows. The fiduciary fund category is split into four classifications: pension trust funds, investment trust funds, private-purpose trust funds, and agency funds.

The School District maintains the following fiduciary funds:

Agency Funds - Agency funds are used to account for assets held by the School District in a trustee capacity or as an agent for individuals, private organizations, other governments, and / or other funds (i.e., payroll and student activities). The School District retains no equity interest in these funds. Agency funds are custodial in nature (assets equal liabilities) and do not involve measurement of results of operations. The School District maintains the following agency funds: a community education fund, a student activity fund and payroll fund.

Private-Purpose Trust Funds - Private-purpose trust funds are used to account for the principal and income for all other trust arrangements that benefit individuals, private organizations, or other governments. The School District maintains the following private-purpose trust funds:

New Jersey Unemployment Compensation Insurance Trust Fund - Revenues consist of contributions that have been included in the annual budget of the School District, employee payroll withholdings, and interest income. Expenditures represent claims incurred for unemployment.

<u>Flexible Benefit Trust Fund</u> - Revenues consist of employee payroll withholdings, and interest income. Expenditures represent claims incurred for reimbursable expenses.

As a general rule the effect of interfund activity has been eliminated from the government-wide financial statements.

Amounts reported as program revenues include (1) charges to customers or applicants for goods, services, or privileges provided, (2) operating grants and contributions, and (3) capital grants and contributions. Internally dedicated resources are reported as general revenues rather than as program revenues. Likewise, general revenues include all property taxes.

Budgets / Budgetary Control

Annual appropriated budgets are prepared in the spring of each fiscal year for the general, special revenue, and debt service funds, and are submitted to the county office of education. In accordance with P.L. 2011, c. 202, the School District passed a resolution to move the school board election to the first Tuesday after the first Monday in November, starting in November of 2012, to be held simultaneously with the general election. As a result, a vote is not required on the School District's general fund tax levy for the budget year, other than the general fund tax levy required to support a proposal for additional funds, if any. Budgets are prepared using the modified accrual basis of accounting. The legal level of budgetary control is established at line item accounts within each fund. Line item accounts are defined as the lowest (most specific) level of detail as established pursuant to the minimum chart of accounts referenced in N.J.A.C. 6A:23A-16.2(f)1. Transfers of appropriations may be made by school board resolution at any time during the fiscal year in accordance with N.J.A.C. 6A:23A-13.3.

Formal budgetary integration into the accounting system is employed as a management control device during the year. For governmental funds there are no substantial differences between the budgetary basis of accounting and generally accepted accounting principles, with the exception of the legally mandated revenue recognition of the one or more June state aid payments for budgetary purposes only, and the special revenue fund. N.J.S.A. 18A:22-44.2 provides that in the event a state school aid payment is not made until the following school budget year, school districts must record the delayed one or more June state aid payments as revenue, for budget purposes only, in the current school budget year. The bill provides legal authority for school districts to recognize this revenue in the current budget year. Encumbrance accounting is also employed as an extension of formal budgetary integration in the governmental fund types. Unencumbered appropriations lapse at fiscal year-end.

The accounting records of the special revenue fund are maintained on the budgetary basis. The budgetary basis differs from GAAP in that the budgetary basis recognizes encumbrances as expenditures and also recognizes the related revenues, whereas the GAAP basis does not. Sufficient supplemental records are maintained to allow for the presentation of GAAP basis financial reports.

The budget, as detailed on exhibit C-1, exhibit C-2 and exhibit I-3 includes all amendments to the adopted budget, if any.

Exhibit C-3 presents a reconciliation of the general fund revenues and special revenue fund revenues and expenditures from the budgetary basis of accounting, as presented in the general fund budgetary comparison schedule and the special revenue fund budgetary comparison schedule, to the GAAP basis of accounting as presented in the statement of revenues, expenditures and changes in fund balances governmental funds. Note that the School District does not report encumbrances outstanding at fiscal year-end as expenditures in the general fund since the general fund budget follows the modified accrual basis of accounting, with the exception of the aforementioned revenue recognition policy for the one or more June state aid payments.

Encumbrances

Encumbrance accounting, under which purchase orders, contracts, and other commitments for the expenditure of funds are recorded to assign a portion of the applicable appropriation, is utilized for budgetary control purposes. Encumbrances are a component of fund balance at fiscal year-end as they do not constitute expenditures or liabilities, but rather commitments related to unperformed contracts for goods and services. Open encumbrances in the governmental funds, other than the special revenue fund, which have not been previously restricted, committed, or assigned, should be included within committed or assigned fund balance, as appropriate.

Encumbrances (Cont'd)

Open encumbrances in the special revenue fund, however, for which the School District has received advances of grant awards, are reflected on the balance sheet as unearned revenues at fiscal year-end.

The encumbered appropriation authority carries over into the next fiscal year. An entry will be made at the beginning of the next fiscal year to increase the appropriation reflected in the certified budget by the outstanding encumbrance amount as of the current fiscal year end.

Cash, Cash Equivalents and Investments

Cash and cash equivalents, for all funds, include petty cash, change funds, cash in banks and all highly liquid investments with a maturity of three months or less at the time of purchase and are stated at cost plus accrued interest. Such is the definition of cash and cash equivalents used in the statement of cash flows for the proprietary funds. U.S. treasury and agency obligations and certificates of deposit with maturities of one year or less when purchased are stated at cost. All other investments are stated at fair value.

New Jersey school districts are limited as to the types of investments and types of financial institutions they may invest in. N.J.S.A. 18A:20-37 provides a list of permissible investments that may be purchased by New Jersey school districts.

N.J.S.A. 17:9-41 et seq. establishes the requirements for the security of deposits of governmental units. The statute requires that no governmental unit shall deposit public funds in a public depository unless such funds are secured in accordance with the Governmental Unit Deposit Protection Act ("GUDPA"), a multiple financial institutional collateral pool, which was enacted in 1970 to protect governmental units from a loss of funds on deposit with a failed banking institution in New Jersey. Public depositories include State or federally chartered banks, savings banks or associations located in or having a branch office in the State of New Jersey, the deposits of which are federally insured. All public depositories must pledge collateral, having a market value at least equal to five percent of the average daily balance of collected public funds, to secure the deposits of governmental units. If a public depository fails, the collateral it has pledged, plus the collateral of all other public depositories, is available to pay the amount of their deposits to the governmental units.

Inventories

Inventories are valued at cost, which approximates market. The costs are determined on a first-in, first-out method.

The cost of inventories in the governmental fund financial statements is recorded as expenditures when purchased rather than when consumed.

Inventories recorded on the government-wide financial statements and in the proprietary fund types are recorded as expenses when consumed rather than when purchased.

Tuition Receivable

Tuition charges were established by the School District based on estimated costs. The charges are subject to adjustment when the final costs are determined.

Prepaid Expenses

Prepaid expenses recorded on the government-wide financial statements and in the proprietary fund types represent payments made to vendors for services that will benefit periods beyond June 30, 2019. The School District had no prepaid expenses for the fiscal year ended June 30, 2019.

In the governmental fund financial statements, however, payments for prepaid items are fully recognized as expenditures in the fiscal year of payment. No asset for the prepayment is created, and no expenditure allocation to future accounting periods is required (non-allocation method). This is consistent with the basic governmental concept that only expendable financial resources are reported by a specific fund.

Short-Term Interfund Receivables / Payables

Short-term interfund receivables / payables (internal balances) represent amounts that are owed, other than charges for goods or services rendered to / from a particular fund within the School District, and that are due within one year. Such balances are eliminated in the statement of net position to minimize the grossing up of internal balances, thus leaving a net amount due between the governmental and business-type activities that are eliminated in the total government column. Balances with fiduciary activities are not considered to be internal balances; therefore, such balances appear on the statement of net position as accounts receivable or accounts payable.

Capital Assets

Capital assets represent the cumulative amount of capital assets owned by the School District. Purchased capital assets are recorded as expenditures in the governmental fund financial statements and are capitalized at cost on the government-wide statement of net position and proprietary fund statement of net position. In the case of gifts or contributions, such capital assets are recorded at acquisition value at the time received.

The School District's capitalization threshold is \$2,000.00. Other costs incurred for repairs and maintenance is expensed as incurred. All reported capital assets, except land and construction in progress, are depreciated. Depreciation is computed using the straight-line method over the following estimated useful lives:

<u>Description</u>	Governmental Activites <u>Estimated Lives</u>	Business-Type Acitivites Estimated Lives
Land and Improvements	10-20 Years	N/A
Buildings and Improvements	10-50 Years	N/A
Equipment	5-20 Years	12 Years
Vehicles	5-10 Years	4-6 Years

The School District does not possess any infrastructure assets.

<u>Deferred Outflows and Deferred Inflows of Resources</u>

The statement of net position reports separate sections for deferred outflows of resources and deferred inflows of resources. Deferred outflows of resources, reported after total assets, represents a reduction of net position that applies to a future period(s) and will be recognized as an outflow of resources (expense) at that time. Deferred inflows of resources, reported after total liabilities, represents an acquisition of net position that applies to a future period(s) and will be recognized as an inflow of resources (revenue) at that time.

<u>Deferred Outflows and Deferred Inflows of Resources (Cont'd)</u>

Transactions are classified as deferred outflows of resources and deferred inflows of resources only when specifically prescribed by the Governmental Accounting Standards Board (GASB) standards. The School District is required to report the following as deferred outflows of resources and deferred inflows of resources: defined benefit pension plans.

Tuition Payable

Tuition charges for the fiscal years ended June 30, 2019 and 2018 were based on rates established by the receiving district. These rates are subject to change when the actual costs have been determined.

Unearned Revenue

Unearned revenue arises when assets are recognized before revenue recognition criteria have been satisfied and is recorded as a liability until the revenue is both measurable and the School District is eligible to realize the revenue.

Accrued Salaries and Wages

Certain School District employees who provide services to the School District over the ten-month academic year have the option to have their salaries evenly disbursed during the entire twelve-month year. New Jersey statutes require that these earned but undisbursed amounts be retained in a separate bank account.

Compensated Absences

Compensated absences are payments to employees for accumulated time such as paid vacation, paid holidays, sick pay, and sabbatical leave. A liability for compensated absences that is attributable to services already rendered, and that are not contingent on a specific event that is outside the control of the School District and its employees, is accrued as the employees earn the rights to the benefits. Compensated absences that relate to future services, or that are contingent on a specific event that is outside the control of the School District and its employees, are accounted for in the period in which such services are rendered or in which such events take place.

The School District uses the vesting method to calculate the compensated absences amount. The entire compensated absence liability, including the employer's share of applicable taxes, is reported on the government-wide financial statements. The portion related to employees in the proprietary funds is recorded at the fund level. The current portion is the amount estimated to be used in the following fiscal year. Expenditures are recognized in the governmental funds as payments come due each period, for example, as a result of employee resignations and retirements. Compensated absences not recorded at the fund level represent a reconciling item between the fund level and government-wide presentations.

Accrued Liabilities and Long-Term Obligations

All payables, accrued liabilities, and long-term obligations are reported in the government-wide financial statements, and all payables, accrued liabilities, and long-term obligations payable from proprietary funds are reported on the proprietary fund financial statements. In general, governmental fund payables and accrued liabilities that, once incurred, are paid in a timely manner, and in full from current financial resources, are reported as obligations of the funds. However, claims and judgments, compensated absences, special termination benefits, and contractually required pension contributions that will be paid from governmental funds, are reported as a liability in the fund financial statements only to the extent that they are normally expected to be paid with expendable available financial resources. Bonds are recognized as a liability on the governmental fund financial statements when due.

Net Position

Net position represents the difference between the summation of assets and deferred outflows of resources, and the summation of liabilities and deferred inflows of resources. Net position is classified into the following three components:

Net Investment in Capital Assets - This component represents capital assets, net of accumulated depreciation, net of outstanding balances of borrowings used for the acquisition, construction, or improvement of those assets.

Restricted - Net position is reported as restricted when there are limitations imposed on their use either through the enabling legislation adopted by the School District or through external restrictions imposed by creditors, grantors or laws or regulations of other governments.

Unrestricted - Net position is reported as unrestricted when it does not meet the criteria of the other two components of net position.

The School District applies restricted resources when an expense is incurred for purposes for which both restricted and unrestricted net position is available.

Fund Balance

The School District reports fund balance in classifications that comprise a hierarchy based primarily on the extent to which the School District is bound to honor constraints on the specific purposes for which amounts in those funds can be spent. The School District's classifications, and policies for determining such classifications, are as follows:

Nonspendable - The nonspendable fund balance classification includes amounts that cannot be spent because they are either not in spendable form or are legally or contractually required to be maintained intact. The "not in spendable form" criterion includes items that are not expected to be converted to cash, such as inventories and prepaid amounts.

Restricted - The restricted fund balance classification includes amounts that are restricted to specific purposes. Such restrictions, or constraints, are placed on the use of resources either by being (1) externally imposed by creditors, grantors, contributors, or laws or regulations of other governments; or (2) imposed by law through constitutional provisions or enabling legislation.

Committed - The committed fund balance classification includes amounts that can only be used for specific purposes pursuant to constraints imposed by formal action of the School District's highest level of decision-making authority, which, for the School District, is the Board of Education. Such formal action consists of an affirmative vote by the Board of Education, memorialized by the adoption of a resolution. Once committed, amounts cannot be used for any other purpose unless the Board of Education removes, or changes, the specified use by taking the same type of action (resolution) it employed to previously commit those amounts.

Assigned - The assigned fund balance classification includes amounts that are constrained by the School District's *intent* to be used for specific purposes, but are neither restricted nor committed. *Intent* is expressed by either the Board of Education or by the business administrator, to which the Board of Education has delegated the authority to assign amounts to be used for specific purposes. Such authority of the business administrator is established by way of a formal job description for the position and standard operating procedures, approved by the Board of Education.

Fund Balance (Cont'd)

Unassigned - The unassigned fund balance classification is the residual classification for the general fund. This classification represents fund balance that has not been assigned to other funds and that has not been restricted, committed, or assigned to specific purposes within the general fund. The general fund is the only fund that reports a positive unassigned fund balance amount. In other governmental funds, if expenditures incurred for specific purposes exceed the amounts restricted, committed, or assigned to those purposes, it may be necessary to report a negative unassigned fund balance.

When expenditures are incurred for purposes for which both restricted and unrestricted fund balances are available, it is the policy of the School District to spend restricted fund balances first. Moreover, when expenditures are incurred for purposes for which amounts in any of the unrestricted fund balance classifications can be used, it is the policy of the School District to spend fund balances, if appropriate, in the following order: committed, assigned, then unassigned.

Interfund Activity

Transfers between governmental and business-type activities on the government-wide statements are reported in the same manner as general revenues. Exchange transactions between funds are reported as revenues in the seller funds and as expenditures / expenses in the purchaser funds. Flows of cash or goods from one fund to another without a requirement for repayment are reported as interfund transfers. Interfund transfers are reported as other financing sources / uses in governmental funds and after non-operating revenues / expenses in proprietary funds. Reimbursements from funds responsible for particular expenditures / expenses to the funds that initially paid for them are not presented on the financial statements.

Accounting Estimates

The preparation of financial statements in conformity with accounting principles generally accepted in the United States of America requires management to make estimates and assumptions that affect the amounts reported in the financial statements and accompanying notes. Actual results may differ from those estimates.

Impact of Recently Issued Accounting Principles

Recently Issued Accounting Pronouncements

The GASB has issued the following Statements that will become effective for the School District for fiscal years ending after June 30, 2019:

Statement No. 84, *Fiduciary Activities*. The objective of this Statement is to improve guidance regarding the identification of fiduciary activities for accounting and financial reporting purposes and how those activities should be reported. This Statement establishes criteria for identifying fiduciary activities of all state and local governments. The focus of the criteria generally is on (1) whether a government is controlling the assets of the fiduciary activity and (2) the beneficiaries with whom a fiduciary relationship exists. Separate criteria are included to identify fiduciary component units and postemployment benefit arrangements that are fiduciary activities. The Statement will become effective for the School District in the fiscal year ending June 30, 2020. Management is currently evaluating whether or not this Statement will have an impact on the basic financial statements of the School District.

Impact of Recently Issued Accounting Principles (Cont'd)

Recently Issued Accounting Pronouncements (Cont'd)

The GASB has issued the following Statements that will become effective for the School District for fiscal years ending after June 30, 2019 (cont'd):

Statement No. 87, Leases. The objective of this Statement is to better meet the information needs of financial statement users by improving accounting and financial reporting for leases by governments. This Statement increases the usefulness of governments' financial statements by requiring recognition of certain lease assets and liabilities for leases that previously were classified as operating leases and recognized as inflows of resources or outflows of resources based on the payment provisions of the contract. It establishes a single model for lease accounting based on the foundational principle that leases are financings of the right to use an underlying asset. Under this Statement, a lessee is required to recognize a lease liability and an intangible right-to-use lease asset, and a lessor is required to recognize a lease receivable and a deferred inflow of resources, thereby enhancing the relevance and consistency of information about governments' leasing activities. The Statement will become effective for the School District in the fiscal year ending June 30, 2021. Management is currently evaluating whether or not this Statement will have an impact on the basic financial statements of the School District.

Note 2: CASH AND CASH EQUIVALENTS

<u>Custodial Credit Risk Related to Deposits</u> - Custodial credit risk is the risk that, in the event of a bank failure, the School District's deposits might not be recovered. Although the School District does not have a formal policy regarding custodial credit risk, N.J.S.A. 17:9-41 et seq. requires that governmental units shall deposit public funds in public depositories protected from loss under the provisions of the Governmental Unit Deposit Protection Act (GUDPA). Under the Act, the first \$250,000.00 of governmental deposits in each insured depository is protected by the Federal Deposit Insurance Corporation (FDIC). Public funds owned by the School District in excess of FDIC insured amounts are protected by GUDPA. However, GUDPA does not protect intermingled agency funds such as salary withholdings, and student activity funds, or funds that may pass to the School District relative to the happening of a future condition. All of the School District's bank balances of \$2,213,112.65 were insured or collateralized as of June 30, 2019.

Note 3: CAPITAL RESERVE ACCOUNT

A capital reserve account was established by the School District for the accumulation of funds for use as capital outlay expenditures in subsequent fiscal years. The capital reserve account is maintained in the general fund and its activity is included in the general fund annual budget.

Funds placed in the capital reserve account are restricted to capital projects in the School District's approved Long Range Facilities Plan ("LRFP"). Upon submission of the LRFP to the Department, a school district may increase the balance in the capital reserve by appropriating funds in the annual general fund budget certified for taxes or by transfer by board resolution at fiscal year-end (June 1 to June 30) of any unanticipated revenue or unexpended line-item appropriation amounts, or both. A school district may also appropriate additional amounts when the express approval of the voters has been obtained by either a separate proposal at budget time or by a special question at one of the four special elections authorized pursuant to N.J.S.A. 19:60-2. Pursuant to N.J.A.C. 6A:23A-14.1(g), the balance in the account cannot at any time exceed the local support costs of uncompleted capital projects in its approved LRFP.

The balance in the reserve as of June 30, 2019 was \$401,666.00 and there was no activity for fiscal year ended June 30, 2019.

The October 24, 2014 LRFP balance of local support costs of uncompleted projects is \$7,650,969.00. There were no changes to the LRFP during the fiscal year 2019 and the balance in the reserve does not exceed the LRFP balance of local support costs of uncompleted projects.

Note 4: MAINTENANCE RESERVE ACCOUNT

A maintenance reserve account was established by the School District for the accumulation of funds for the required maintenance of a facility in accordance with the EFCFA (N.J.S.A. 18A:7G-9). The maintenance reserve account is maintained in the general fund and its activity is included in the general fund annual budget.

A school district may increase the balance in the maintenance reserve by appropriating funds in the annual general fund budget certified for taxes or by transfer by board resolution at fiscal year-end (June 1 to June 30) of any unanticipated revenue or unexpended line-item appropriation amounts, or both.

The balance in the reserve as of June 30, 2019 was \$250,000.00 and there was no activity for the fiscal year ended June 30, 2019.

Note 5: ACCOUNTS RECEIVABLE

Accounts receivable at June 30, 2019 consisted of accounts (fees for services) and intergovernmental awards / grants. All receivables are considered collectible in full due to the stable condition of federal and state programs, the current fiscal year guarantee of federal funds, and the regulated budgetary control of governmental entities in New Jersey.

Accounts receivable as of fiscal year end for the School District's individual major funds, in the aggregate, are as follows:

	Gov	vernmental Fu	Proprietary Funds							
Description	General <u>Fund</u>	Special Revenue <u>Fund</u>	Capital Projects <u>Fund</u>	 Total overnmental <u>Activities</u>	Food Service <u>Fund</u>	8	After School rogram	_	Total Business- pe Activities	<u>Total</u>
Federal Awards State Awards Tuition Charges Fiduciary Funds Provided Services	\$ 70,441.61 141,463.72 35,289.96	\$218,824.05	\$334,059.22	\$ 218,824.05 404,500.83 141,463.72 35,289.96	\$22,420.17 403.60	\$	949.00	\$	22,420.17 403.60 949.00	\$241,244.22 404,904.43 141,463.72 35,289.96 949.00
	\$247,195.29	\$218,824.05	\$334,059.22	\$ 800,078.56	\$22,823.77	\$	949.00	\$	23,772.77	\$823,851.33

Note 6: INVENTORY

Inventory recorded at June 30, 2019 in business-type activities on the government-wide statement of net position, and on the food service enterprise fund statement of net position, consisted of the following:

Food	\$ 3,877.90
Supplies	 822.60
	\$ 4,700.50

Note 7: CAPITAL ASSETS

Capital asset activity for the fiscal year ended June 30, 2019 is as follows:

	Balance July 1, 2018	Additions	Retirements and Transfers	Balance June 30, 2019
Governmental Activities:				
Capital Assets, not being Depreciated: Land	\$ 114,012.00			\$ 114,012.00
Total Capital Assets, not being Depreciated	114,012.00	_		114,012.00
Capital Assets, being Depreciated: Land Improvements Building and Improvements Vehicles Equipment	316,875.00 14,877,244.24 684,148.20 1,393,855.98	\$ 25,430.40 359,121.79 259,600.86 48,574.81		342,305.40 15,236,366.03 943,749.06 1,442,430.79
Total Capital Assets, being Depreciated	17,272,123.42	692,727.86		17,964,851.28
Total Capital Assets, Cost	17,386,135.42	692,727.86		18,078,863.28
Less Accumulated Depreciation for: Land Improvements Building and Improvements Vehicles Equipment	(164,501.00) (6,864,132.00) (548,655.00) (1,211,818.00)	(13,683.36) (493,840.71) (49,567.38) (54,485.38)		(178,184.36) (7,357,972.71) (598,222.38) (1,266,303.38)
Total Accumulated Depreciation	(8,789,106.00)	(611,576.83)		(9,400,682.83)
Total Capital Assets, being Depreciated, Net	8,483,017.42	81,151.03		8,564,168.45
Governmental Activities Capital Assets, Net	\$ 8,597,029.42	\$ 81,151.03		\$ 8,678,180.45
Business-Type Activities: Capital Assets, being Depreciated: Equipment	\$ 223,573.00			\$ 223,573.00
Total Capital Assets, being Depreciated	223,573.00			223,573.00
Total Capital Assets, Cost	223,573.00			223,573.00
Less Accumulated Depreciation for: Equipment	(137,317.00)	\$ (13,979.00)		(151,296.00)
Total Accumulated Depreciation	(137,317.00)	(13,979.00)		(151,296.00)
Total Capital Assets, being Depreciated, Net	86,256.00	(13,979.00)		72,277.00
Business-Type Activities Capital Assets, Net	\$ 86,256.00	\$ (13,979.00)		\$ 72,277.00

Depreciation expense was charged to functions / programs of the School District as follows:

Governmental Activities:	
Regular Instruction	\$ 70,975.00
General Administration	8,797.00
Plant Operation and Maintenance	5,381.00
Transportation	27,601.00
Unallocated	498,822.83
Total Depreciation Expense - Governmental Activities	\$ 611,576.83
Business-Type Activities:	
Food Service	\$ 13,979.00

Note 8: LONG-TERM LIABILITIES

During the fiscal year ended June 30, 2019, the following changes occurred in long-term obligations for governmental activities:

	Balance <u>July 1, 2018</u>	Additions	Reductions	Balance June 30, 2019	Due within One Year
Governmental Activities:					
Bonds Payable:					
General Obligation Bonds	\$ 2,910,000.00		\$ (240,000.00)	\$ 2,670,000.00	\$ 220,000.00
Other Liabilities:					
Compensated Absences	277,118.01	\$ 110,847.20	(121,020.12)	266,945.09	26,694.51
Net Pension Liability	2,517,825.00	1,323,725.00	(1,601,543.00)	2,240,007.00	
Unfunded Pension Liability	81,852.00		(23,242.00)	58,610.00	
Total Other Liabilities	2,876,795.01	1,434,572.20	(1,745,805.12)	2,565,562.09	26,694.51
Governmental Activities Long-Term Liabilities	\$ 5,786,795.01	\$ 1,434,572.20	\$ (1,985,805.12)	\$ 5,235,562.09	\$ 246,694.51
Governmental Activities Long-Term Liabilities	\$ 5,760,795.01	\$ 1,434,372.20	\$ (1,965,605.12)	\$ 5,235,562.09	\$ 240,094.51

The bonds payable are generally liquidated by the debt service fund, while compensated absences, net pension liability, and unfunded pension liability are liquidated by the general fund.

Bonds Payable - Bonds and loans are authorized in accordance with State law by the voters of the municipality through referendums. All bonds are retired in serial installments within the statutory period of usefulness. Bonds issued by the School District are general obligation bonds and refunding bonds.

Bond issues by the School District are as follows:

2010 General Obligation Bonds dated April 1, 2010 in the amount of \$3,334,000.00 due in annual installments through April 1, 2019, bearing interest rate of 3.50% to 4.25%.

2010 Refunding Bonds dated April 1, 2010 in the amount of \$1,995,000.00 due in annual installments through April 1, 2019, bearing interest rate of 2.00% to 3.50%.

During fiscal year 2018, the School District issued \$2,680,000.00 in school refunding bonds at interest rates varying from 3.00% to 4.00%. The final maturity of these bonds is April 1, 2030. The bonds will be paid from property taxes and debt service aid.

Principal and interest due on bonds outstanding is as follows:

Fiscal Year Ending June 30,	<u>Principal</u>	<u>Interest</u>	<u>Total</u>
2020	\$ 220,000.00	\$ 100,250.00	\$ 320,250.00
2021	215,000.00	93,650.00	308,650.00
2022	220,000.00	87,200.00	307,200.00
2023	220,000.00	80,600.00	300,600.00
2024	230,000.00	71,800.00	301,800.00
2025-2029	1,280,000.00	213,400.00	1,493,400.00
2030	 285,000.00	 11,400.00	 296,400.00
	\$ 2,670,000.00	\$ 658,300.00	\$ 3,328,300.00

Note 8: LONG-TERM LIABILITIES (CONT'D)

Bonds Authorized but not Issued - As of June 30, 2019, the School District had no authorizations to issue additional bonded debt.

<u>Compensated Absences</u> - As previously stated, compensated absences will be paid from the fund from which the employees' salaries are paid. Refer to note 15 for a description of the School District's policy.

<u>Unfunded Pension Liability</u> – In accordance with the Lower Camden County Regional High School dissolution agreement, effective July 1, 2001, the Berlin Township School District assumed liability for its proportionate share of the "Regional High School Early Retirement Incentive Program" permitted by State legislation during 1995 for certain members of the Teachers Pension and Annuity Fund and the Public Employees Retirement Fund. The members had to meet certain age and service requirements and had to apply for retirement between certain dates in fiscal year 1996 to be eligible. The School District is liable for its proportionate share of additional costs under this program. As of June 2019, the School District had an accrued liability of \$58,610.00 payable in annual installments with the last installment due April 1, 2021.

Net Pension Liability - For details on the net pension liability, refer to note 10. The School District's annual required contribution to the Public Employees' Retirement System is budgeted and paid from the general fund on an annual basis.

Note 9: OPERATING LEASES

At June 30, 2019, the School District had year to year operating lease agreements in effect for copy machines.

Rental payments under operating leases for the fiscal year ended June 30, 2019 were \$33,600.00.

Note 10: PENSION PLANS

A substantial number of the School District's employees participate in one of the following defined benefit pension plans: the Teachers' Pension and Annuity Fund ("TPAF") and the Public Employees' Retirement System ("PERS"), which are administered by the New Jersey Division of Pensions and Benefits (the "Division"). In addition, several School District employees participate in the Defined Contribution Retirement Program, which is a defined contribution pension plan. This Plan is administered by Prudential Financial for the Division. Each Plan has a Board of Trustees that is primarily responsible for its administration. The Division issues a publicly available financial report that includes financial statements, required supplementary information and detailed information about the PERS and TPAF plan's fiduciary net position which can be obtained by writing to or at the following website:

State of New Jersey
Division of Pensions and Benefits
P.O. Box 295
Trenton, New Jersey 08625-0295
https://www.nj.gov/treasury/pensions/financial-reports.shtml

General Information about the Pension Plans

Plan Descriptions

Teachers' Pension and Annuity Fund - The Teachers' Pension and Annuity Fund is a cost-sharing multiple-employer defined benefit pension plan, with a special funding situation, which was established as of January 1, 1955, under the provisions of N.J.S.A. 18A:66. The State of New Jersey (the "State") is responsible to fund 100% of the employer contributions, excluding any local employer early retirement incentive (ERI) contributions. The TPAF's designated purpose is to provide retirement benefits, death, disability and medical benefits to certain qualified members. Membership in the TPAF is mandatory for substantially all teachers or members of the professional staff certified by the State Board of Examiners, who have titles that are unclassified, professional and certified. The TPAF's Board of Trustees is primarily responsible for the administration of the TPAF.

Public Employees' Retirement System - The Public Employees' Retirement System is a cost-sharing multiple-employer defined benefit pension plan that was established as of January 1, 1955, under the provisions of N.J.S.A. 43:15A. The PERS' designated purpose is to provide retirement, death, disability and medical benefits to certain qualified members. Membership in the PERS is mandatory for substantially all full-time employees of the School District, provided the employee is not required to be a member of another state-administered retirement system or other state pensions fund or local jurisdiction's pension fund. The PERS Board of Trustees is primarily responsible for the administration of the PERS.

Defined Contribution Retirement Program - The Defined Contribution Retirement Program is a multiple-employer defined contribution pension fund established on July 1, 2007 under the provisions of Chapter 92, P.L. 2007, and Chapter 103, P.L. 2007 (N.J.S.A. 43:15C-1 et. seq.). The DCRP is a tax-qualified defined contribution money purchase pension plan under Internal Revenue Code (IRC) § 401(a) et seq., and is a "governmental plan" within the meaning of IRC § 414(d). The DCRP provides retirement benefits for eligible employees and their beneficiaries. Individuals covered under DCRP are employees enrolled in TPAF or PERS on or after July 1, 2007, who earn salary in excess of established "maximum compensation" limits; employees enrolled in New Jersey State Police Retirement System (SPRS) or the Police and Firemen's Retirement System (PFRS) after May 21, 2010, who earn salary in excess of established "maximum compensation" limits; employees otherwise eligible to enroll in TPAF or PERS on or after November 2, 2008, who do not earn the minimum annual salary for tier 3 enrollment but who earn salary of at least \$5,000.00 annually; and employees otherwise eligible to enroll in TPAF or PERS after May 21, 2010 who do not work the minimum number of hours per week required for tiers 4 or 5 enrollment, but who earn salary of at least \$5,000.00 annually.

Vesting and Benefit Provisions

Teachers' Pension and Annuity Fund - The vesting and benefit provisions are set by N.J.S.A. 18A:66. TPAF provides retirement, death and disability benefits. All benefits vest after ten years of service, except for medical benefits, which vest after 25 years of service or under the disability provisions of TPAF. Members are always fully vested for their own contributions and, after three years of service credit, become vested for 2% of related interest earned on the contributions. In the case of death before retirement, members' beneficiaries are entitled to full interest credited to the members' accounts.

General Information about the Pension Plans (Cont'd)

Vesting and Benefit Provisions (Cont'd)

Teachers' Pension and Annuity Fund (Cont'd) - The following represents the membership tiers for TPAF:

Tier Definition

- 1 Members who were enrolled prior to July 1, 2007
- 2 Members who were eligible to enroll on or after July 1, 2007 and prior to November 2, 2008
- 3 Members who were eligible to enroll on or after November 2, 2008 and prior to May 21, 2010
- 4 Members who were eligible to enroll after May 21, 2010 and prior to June 28, 2011
- 5 Members who were eligible to enroll on or after June 28, 2011

Service retirement benefits of 1/55th of final average salary for each year of service credit is available to tiers 1 and 2 members upon reaching age 60 and to tier 3 members upon reaching age 62. Service retirement benefits of 1/60th of final average salary for each year of service credit is available to tier 4 members upon reaching age 62 and tier 5 members upon reaching age 65. Early retirement benefits are available to tiers 1 and 2 members before reaching age 60, tiers 3 and 4 with 25 years or more of service credit before age 62, and tier 5 before age 65 with 30 years or more of service credit. Benefits are reduced by a fraction of a percent for each month that a member retires prior to the retirement age for his/her respective tier.

Deferred retirement is available to members who have at least 10 years of service credit and have not reached the service retirement age for the respective tier.

Public Employees' Retirement System - The vesting and benefit provisions are set by N.J.S.A. 43:15A. PERS provides retirement, death and disability benefits. All benefits vest after ten years of service, except for medical benefits, which vest after 25 years of service or under the disability provisions of the PERS.

The membership tiers for PERS are the same as previously noted for TPAF.

Service retirement benefits of 1/55th of final average salary for each year of service credit is available to tiers 1 and 2 members upon reaching age 60 and to tier 3 members upon reaching age 62. Service retirement benefits of 1/60th of final average salary for each year of service credit is available to tier 4 members upon reaching age 62 and tier 5 members upon reaching age 65. Early retirement benefits are available to tiers 1 and 2 members before reaching age 60, tiers 3 and 4 with 25 years or more service credit before age 62 and tier 5 with 30 or more years of service credit before age 65. Benefits are reduced by a fraction of a percent for each month that a member retires prior to the age at which a member can receive full early retirement benefits in accordance with their respective tier. Tier 1 members can receive an unreduced benefit from age 55 to age 60 if they have at least 25 years of service. Deferred retirement is available to members who have at least 10 years of service credit and have not reached the service retirement age for the respective tier.

Defined Contribution Retirement Program - Eligible members are provided with a defined contribution retirement plan intended to qualify for favorable Federal income tax treatment under IRC Section 401(a), a noncontributory group life insurance plan and a noncontributory group disability benefit plan. A participant's interest in that portion of his or her defined contribution retirement plan account attributable to employee contributions shall immediately become and shall at all times remain fully vested and nonforfeitable. A participant's interest in that portion of his or her defined contribution retirement plan account attributable to employer contributions shall be vested and nonforfeitable on the date the participant commences the second year of employment or upon his or her attainment of age 65, while employed by an employer, whichever occurs first.

General Information About the Pension Plans (Cont'd)

Contributions

Teachers' Pension and Annuity Fund - The contribution policy is set by N.J.S.A. 18A:66 and requires contributions by active members and contributing employers. Pursuant to the provisions of Chapter 78, P.L. 2011, the active member contribution rate increased from 5.5% of annual compensation to 6.5% plus an additional 1% phased-in over 7 years beginning in July 2012. The member contribution rate was 7.50% in State fiscal year 2019. The phase-in of the additional incremental member contribution rate takes place in July of each subsequent State fiscal year. The State's contribution is based on an actuarially determined amount, which includes the normal cost and unfunded accrued liability. For fiscal year 2018, the State's pension contribution was less than the actuarial determined amount.

Under current statute, all employer contributions are made by the State of New Jersey on-behalf of the School District and all other related non-contributing employers. No normal or accrued liability contribution by the School District has been required over several preceding fiscal years. These onbehalf contributions by the State of New Jersey are considered a special funding situation, under the definition of GASB 68, *Accounting and Financial Reporting for Pensions*.

The School District's contractually required contribution rate for the fiscal year ended June 30, 2019 was 14.24% of the School District's covered payroll, of which 0.00% of payroll was required from the School District and 100.00% of payroll was required from the State of New Jersey. The School District was not required to make any contributions to the pension plan during the fiscal year ended June 30, 2019 because of the 100.00% special funding situation with the State of New Jersey.

Based on the most recent TPAF measurement date of June 30, 2018, the State's contractually required contribution, on-behalf of the School District, to the pension plan for the fiscal year ended June 30, 2019 was \$842,173.00, and was paid by April 1, 2019. School District employee contributions to the Plan during the fiscal year ended June 30, 2019 were \$455,131.00.

Public Employees' Retirement System - The contribution policy is set by N.J.S.A. 43:15A and requires contributions by active members and contributing employers. Members contribute at a uniform rate. Pursuant to the provisions of Chapter 78, P.L. 2011, the active member contribution rate increased from 5.5% of annual compensation to 6.5% plus an additional 1% phased-in over seven years beginning in July 2012. The member contribution rate was 7.50% in State fiscal year 2019. The phase-in of the additional incremental member contribution rate takes place in July of each subsequent State fiscal year. The rate for members who are eligible for the Prosecutors Part of PERS (Chapter 366, P.L. 2001) was 10%. Employer contribution amounts are based on an actuarially determined amount, which includes the normal cost and unfunded accrued liability.

The School District's contractually required contribution rate for the fiscal year ended June 30, 2019 was 11.91% of the School District's covered payroll. This amount was actuarially determined as the amount that, when combined with employee contributions, is expected to finance the costs of benefits earned by employees during the year, including an additional amount to finance any unfunded accrued liability.

Based on the most recent PERS measurement date of June 30, 2018, the School District's contractually required contribution to the pension plan for the fiscal year ended June 30, 2019 was \$113,161.00, and was paid by April 1, 2019. School District employee contributions to the Plan during the fiscal year ended June 30, 2019 were \$76,010.60.

General Information About the Pension Plans (Cont'd)

Contributions (Cont'd)

Defined Contribution Retirement Program - The contribution policy is set by N.J.S.A. 43:15C-3 and requires contributions by active members and contributing employers. In accordance with Chapter 92, P.L. 2007 and Chapter 103, P.L. 2007, Plan members are required to contribute 5.5% of their annual covered salary. In addition to the employee contributions, the School District contributes 3% of the employees' base salary, for each pay period, to Prudential Financial not later than the fifth business day after the date on which the employee is paid for that pay period.

For the fiscal year ended June 30, 2019, employee contributions totaled \$3,778.17, and the School District recognized pension expense, which equaled the required contributions, of \$2,266.90. There were no forfeitures during the fiscal year.

<u>Pension Liabilities, Pension Expense, and Deferred Outflows of Resources and Deferred Inflows of Resources Related to Pensions</u>

Teachers' Pension and Annuity Fund - At June 30, 2019, the School District was not required to report a liability for its proportionate share of the net pension liability because of a 100% special funding situation by the State of New Jersey.

The State's proportionate share of net pension liability, attributable to the School District is as follows:

School District's Proportionate Share of Net Pension Liability \$

State of New Jersey's Proportionate Share of Net Pension Liability Associated with the School District

35,442,831.00

\$ 35,442,831.00

The net pension liability was measured as of June 30, 2018, and the total pension liability used to calculate the net pension liability was determined by an actuarial valuation as of July 1, 2017. The total pension liability was calculated through the use of updated procedures to roll forward from the actuarial valuation date to the measurement date of June 30, 2018. For the June 30, 2018 measurement date, the School District's proportion of the net pension liability was based on a projection of the School District's long-term share of contributions to the pension plan relative to the projected contributions of all participating employers and the State of New Jersey, actuarially determined. At June 30, 2018, the School District proportion was 0.00% due to the 100% special funding situation with the State of New Jersey. For the June 30, 2018 measurement date, the State's proportionate share of the TPAF net pension liability associated with the School District was 0.0557120831%, which was an increase of 0.0045093594% from its proportion measured as of June 30, 2017.

For the fiscal year ended June 30, 2019, the School District recognized \$2,066,193.00 in pension expense and revenue, in the government-wide financial statements, for the State of New Jersey onbehalf TPAF pension contributions. This pension expense and revenue was based on the pension plans June 30, 2018 measurement date.

Public Employees' Retirement System - At June 30, 2019, the School District reported a liability of \$2,240,007.00 for its proportionate share of the net pension liability. The net pension liability was measured as of June 30, 2018, and the total pension liability used to calculate the net pension liability was determined by an actuarial valuation as of July 1, 2017. The total pension liability was calculated through the use of updated procedures to roll forward from the actuarial valuation date to the measurement date of June 30, 2018. The School District's proportion of the net pension liability was based on a projection of the School District's long-term share of contributions to the pension plan relative to the projected contributions of all participating employers, actuarially determined. For the June 30, 2018 measurement date, the School District's proportion was 0.0113766589%, which was an increase of 0.0005605173% from its proportion measured as of June 30, 2017.

<u>Pension Liabilities, Pension Expense, and Deferred Outflows of Resources and Deferred Inflows of Resources Related to Pensions (Cont'd)</u>

Public Employees' Retirement System (Cont'd) - For the fiscal year ended June 30, 2019, the School District recognized pension expense of \$182,460.00, in the government-wide financial statements. This pension expense was based on the pension plans June 30, 2018 measurement date.

At June 30, 2019, the School District reported deferred outflows of resources and deferred inflows of resources related to PERS from the following sources:

	<u>of</u>	Deferred Outflows Resources	<u>of</u>	Deferred Inflows Resources
Differences between Expected and Actual Experience	\$	42,717.00	\$	11,550.00
Changes of Assumptions		369,116.00		716,235.00
Net Difference between Projected and Actual Earnings on Pension Plan Investments		-		21,011.00
Changes in Proportion and Differences between School District Contributions and Proportionate Share of Contributions		204,337.00		15,303.00
School District Contributions Subsequent to the Measurement Date		110,985.00		_
	\$	727,155.00	\$	764,099.00

\$110,985.00, included in deferred outflows of resources, will be included as a reduction of the net pension liability in the fiscal year ending June 30, 2020. Other amounts reported as deferred outflows of resources and deferred inflows of resources related to pensions will be recognized in pension expense as follows:

Year Ending June 30,	
2020	\$ 73,835.00
2021	35,659.00
2022	(115,279.00)
2023	(113,447.00)
2024	 (28,697.00)
	\$ (147,929.00)

<u>Pension Liabilities, Pension Expense, and Deferred Outflows of Resources and Deferred Inflows of Resources Related to Pensions (Cont'd)</u>

Public Employees' Retirement System (Cont'd) - The amortization of the above other deferred outflows of resources and deferred inflows of resources related to pensions will be over the following number of years:

	Deferred Outflows of <u>Resources</u>	Deferred Inflows of Resources
Differences between Expected		
and Actual Experience		
Year of Pension Plan Deferral:		
June 30, 2014	-	-
June 30, 2015	5.72	-
June 30, 2016	5.57	-
June 30, 2017	5.48	-
June 30, 2018	-	5.63
Changes of Assumptions		
Year of Pension Plan Deferral:		
June 30, 2014	6.44	-
June 30, 2015	5.72	-
June 30, 2016	5.57	-
June 30, 2017	-	5.48
June 30, 2018	-	5.63
Net Difference between Projected		
and Actual Earnings on Pension		
Plan Investments		
Year of Pension Plan Deferral:		
June 30, 2014	-	5.00
June 30, 2015	5.00	-
June 30, 2016	5.00	-
June 30, 2017	-	5.00
June 30, 2018	-	5.00
Changes in Proportion and Differences		
between School District Contributions		
and Proportionate Share of Contributions		
Year of Pension Plan Deferral:		
June 30, 2014	6.44	6.44
June 30, 2015	5.72	5.72
June 30, 2016	5.57	5.57
June 30, 2017	5.48	5.48
June 30, 2018	5.63	5.63

Actuarial Assumptions

The net pension liability was measured as of June 30, 2018, and the total pension liability used to calculate the net pension liability was determined by an actuarial valuation as of July 1, 2017. The total pension liability was calculated through the use of updated procedures to roll forward from the actuarial valuation date to the measurement date of June 30, 2018. This actuarial valuation used the following actuarial assumptions, applied to all periods included in the measurement:

	<u>TPAF</u>	<u>PERS</u>
Inflation	2.25%	2.25%
Salary Increases: Through 2026 Thereafter	1.55% - 4.15% Based on Yrs. of Service 2.00% - 5.45% Based on Yrs. of Service	1.65% - 4.15% Based on Age 2.65% - 5.15% Based on Age
Investment Rate of Return	7.00%	7.00%
Period of Actuarial Experience Study upon which Actuarial Assumptions were Based	July 1, 2012 - June 30, 2015	July 1, 2011 - June 30, 2014

For TPAF, pre-retirement mortality rates were based on the RP-2006 Employee White Collar Mortality Tables, set back 3 years for males and 5 years for females, projected on a generational basis from a base year of 2006 using a 60-year average of improvement rates based on Social Security data from 1953 to 2013. Post-retirement morality rates were based on the RP-2006 Healthy Annuitant White Collar Morality Tables, with adjustments as described in the latest experience study, projected on a generational basis from a base year of 2006 using a 60-year average of improvement rates based on Social Security data from 1953 to 2013. Disability mortality rates were based on the RP-2006 Disabled Retiree Mortality Tables with rates adjusted by 90%. No morality improvement is assumed for disabled retiree morality.

For PERS, preretirement mortality rates were based on the RP-2000 Employee Preretirement Mortality Table for male and female active participants. For State employees, mortality tables are set back 4 years for males and females. For local employees, mortality tables are set back 2 years for males and 7 years for females. In addition, the tables provide for future improvements in mortality from the base year of 2013 using a generational approach based on the Conduent modified 2014 projection scale. Postretirement mortality rates were based on the RP-2000 Combined Healthy Male and Female Mortality Tables (set back 1 year for males and females) for service retirements and beneficiaries of former members. In addition, the tables for service retirements and beneficiaries of former members provide for future improvements in mortality from 2012 to 2013 using Projection Scale AA and using a generational approach based on the Conduent modified 2014 projection scale thereafter. Disability retirement rates used to value disabled retirees were based on the RP-2000 Disabled Mortality Table (set back 3 years for males and set forward 1 year for females).

For TPAF and PERS, in accordance with State statute, the long-term expected rate of return on Plan investments (7.00% at June 30, 2018) is determined by the State Treasurer, after consultation with the Directors of the Division of Investments and Division of Pensions and Benefits, the board of trustees and the actuaries. The long-term expected rate of return was determined using a building block method in which best-estimate ranges of expected future real rates of return (expected returns, net of pension Plan investment expense and inflation) are developed for each major asset class. These ranges are combined to produce the long-term expected rate of return by weighting the expected future real rates of return by the target asset allocation percentage and by adding expected inflation.

<u>Actuarial Assumptions (Cont'd)</u> - Best estimates of arithmetic rates of return for each major asset class included in TPAF's and PERS' target asset allocation as of June 30, 2018 are summarized in the following table:

Asset Class	Target <u>Allocation</u>	Long-Term Expected Real Rate of Return
Risk Mitigation Strategies	5.00%	5.51%
Cash Equivalents	5.50%	1.00%
U.S. Treasuries	3.00%	1.87%
Investment Grade Credit	10.00%	3.78%
High Yield	2.50%	6.82%
Global Diversified Credit	5.00%	7.10%
Credit Oriented Hedge Funds	1.00%	6.60%
Debt Related Private Equity	2.00%	10.63%
Debt Related Real Estate	1.00%	6.61%
Private Real Asset	2.50%	11.83%
Equity Related Real Estate	6.25%	9.23%
U.S. Equity	30.00%	8.19%
Non-U.S. Developed Markets Equity	11.50%	9.00%
Emerging Markets Equity	6.50%	11.64%
Buyouts/Venture Capital	8.25%	13.08%
	100.00%	

Discount Rate - The discount rates used to measure the total pension liability at June 30, 2018 were 4.86% and 5.66% for TPAF and PERS, respectively. For TPAF and PERS, the respective single blended discount rates were based on the long-term expected rate of return on pension Plan investments of 7.00%, and a municipal bond rate of 3.87% as of June 30, 2018, based on the Bond Buyer Go 20-Bond Municipal Bond Index which includes tax-exempt general obligation municipal bonds with an average rating of AA/Aa or higher. The projection of cash flows used to determine the discount rates assumed that contributions from Plan members will be made at the current member contribution rates and that contributions from employers and the nonemployer contributing entity will be made based on the contribution rate in the most recent fiscal year. The State employer contributed 50% of the actuarially determined amount for TPAF and PERS and the local employers contributed 100% of the actuarially determined amount for PERS. Based on those assumptions, the Plan's fiduciary net position was projected to be available to make projected future benefit payments of current Plan members through 2040 for TPAF and 2046 for PERS. Therefore, the long-term expected rate of return on Plan investments was applied to projected benefit payments through 2040 for TPAF and 2046 for PERS, and the municipal bond rate was applied to projected benefit payments after that date in determining the total pension liability.

<u>Sensitivity of School District's Proportionate Share of Net Pension Liability to Changes in the Discount Rate</u>

Teachers' Pension and Annuity Fund (TPAF) - As previously mentioned, TPAF, has a special funding situation where the State pays 100% of the School District's annual required contribution. As such, the proportionate share of the net pension liability as of June 30, 2018, the Plan's measurement date, attributable to the School District is \$0, and the State of New Jersey's proportionate share of the net pension liability, attributable to the School District, using a discount rate of 4.86%, as well as using a discount rate that is 1% lower or 1% higher than the current rates used is as follows:

	TPAF					
		1% Decrease (3.86%)	Current Discount Rate (4.86%)		1% Increase (5.86%)	
School District's Proportionate Share of the Net Pension Liability	\$	-	\$	-	\$	-
State of New Jersey's Proportionate Share of Net Pension Liability associated with the School District		41,892,753.00		35,442,831.00		30,096,003.00
	\$	41,892,753.00	\$	35,442,831.00	\$	30,096,003.00

Public Employees' Retirement System (PERS) - The following presents the School District's proportionate share of the net pension liability at June 30, 2018, the Plan's measurement date, calculated using a discount rate of 5.66%, as well as what the School District's proportionate share of the net pension liability would be if it were calculated using a discount rate that is 1% lower or 1% higher than the current rates used:

		PERS					
		1% Decrease <u>(4.66%)</u>		Current Discount Rate (5.66%)		1% Increase <u>(6.66%)</u>	
School District's Proportionate Share							
of the Net Pension Liability	\$	2,816,551.00	\$	2,240,007.00	\$	1,756,324.00	

Pension Plan Fiduciary Net Position

For purposes of measuring the net pension liability, deferred outflows of resources and deferred inflows of resources related to pensions, and pension expense, information about the respective fiduciary net position of the TPAF and PERS and additions to/deductions from TPAF and PERS' respective fiduciary net position have been determined on the same basis as they are reported by TPAF and PERS. Accordingly, benefit payments (including refunds of employee contributions) are recognized when due and payable in accordance with the benefit terms. Investments are reported at fair value. For additional information about TPAF and PERS, please refer to the Plan's Comprehensive Annual Financial Report (CAFR) which can be found at https://www.nj.gov/treasury/pensions/financial-reports.shtml.

STATE HEALTH BENEFIT LOCAL EDUCATION RETIRED EMPLOYEES PLAN

General Information about the OPEB Plan

Plan Description and Benefits Provided - The State Health Benefit Local Education Retired Employees Plan (the "OPEB Plan") is a multiple-employer defined benefit OPEB plan, with a special funding situation, that is administered on a pay-as-you-go basis. Accordingly, no assets are accumulated in a qualifying trust that meets the criteria in paragraph 4 of GASB Statement No. 75 - Accounting and Financial Reporting for the Postemployment Benefits Other Than Pensions. The OPEB Plan is administered by the State of New Jersey Division of Pensions and Benefits (the "Division") and is part of the New Jersey State Health Benefits Program (SHBP). The Division issues a publically available financial report that includes financial statements and required supplementary information which can be obtained by writing to or at the following website:

State of New Jersey
Division of Pensions and Benefits
P.O. Box 295
Trenton, New Jersey 08625-0295
https://www.nj.gov/treasury/pensions/financial-reports.shtml

The OPEB Plan provides medical, prescription drug, and Medicare Part B reimbursement to retirees and their covered dependents of local education employers.

Contributions - The employer contributions for the participating local education employers are legally required to be funded by the State of New Jersey (the "State") in accordance with N.J.S.A 52:14-17.32f. According to N.J.S.A 52:14-17.32f, the State provides employer-paid coverage to employees who retire from a board of education or county college with 25 years or more of service credit in, or retires on a disability pension from, one or more of the following plans: the Teachers' Pension and Annuity Fund (TPAF), the Public Employees' Retirement System (PERS), the Police and Firemen Retirement System (PFRS), or the Alternate Benefit Program (ABP). Pursuant to Chapter 78, P.L, 2011, future retirees eligible for postretirement medical coverage who have less than 20 years of creditable service on June 28, 2011 will be required to pay a percentage of the cost of their health care coverage in retirement provided they retire with 25 or more years of pension service credit. The percentage of the premium for which the retiree will be responsible will be determined based on the retiree's annual retirement benefit and level of coverage.

Employees Covered by Benefit Terms - At June 30, 2018, the OPEB Plan's Measurement date, the entire State Health Benefit Local Education Retired Employees OPEB Plan consisted of the following members.

Active Plan Members	217,131
Inactive Plan Members or Beneficiaries Currently Receiving Benefits	145,050
Inactive Plan Members Entitled to but Not Yet Receiving Benefit Payments _	-
	362,181

Total Non-Employer OPEB Liability

The State of New Jersey, a non-employer contributing entity, is the only entity that has a legal obligation to make employer contributions to the OPEB Plan for qualified retired TPAF, PERS, PFRS and ABP participants. The School District's proportionate share percentage determined under paragraphs 193 and 203 through 205 of GASBS No. 75 is zero percent. Accordingly, the School District did not recognize any portion of the collective net OPEB liability on the Statement of Net Position.

STATE HEALTH BENEFIT LOCAL EDUCATION RETIRED EMPLOYEES PLAN (CONT'D)

Total Non-Employer OPEB Liability (Cont'd)

The State's proportionate share of the net OPEB liability associated with the School District as of June 30, 2019 was \$25,789,211.00. Since the OPEB liability associated with the School District is 100% attributable to the State, the OPEB liability will be referred to as the total Non-Employer OPEB Liability.

The total Non-Employer OPEB Liability was measured as of June 30, 2018, and was determined by an actuarial valuation as of June 30, 2017, which was rolled forward to June 30, 2018. For the June 30, 2018 measurement date, the State's proportionate share of the Non-Employer OPEB Plan Liability associated with the School District was 0.0559287467%, which was an increase of 0.0000801444% from its proportion measured as of June 30, 2017.

Actuarial Assumptions and Other Inputs - The actuarial assumptions and other inputs vary for each plan member depending on the pension plan in which the member is enrolled. The actuarial valuation at June 30, 2017 used the following actuarial assumptions, applied to all periods in the measurement:

Salary Increases -

	TPAF/ABP (1)	PERS (2)	PFRS (2)
Through 2026	1.55% - 4.55%	2.15% - 4.15%	2.10% - 8.98%
Thereafter	2.00% - 5.45%	3.15% - 5.15%	3.10% - 9.98%
(4) D			

(1) - Based on years of service

(2) - Based on age

Inflation Rate - 2.50%.

Mortality Rates - Preretirement mortality rates were based on the RP-2006 Headcount-Weighted Healthy Employee Male/Female mortality table with fully generational mortality improvement projections from the central year using the MP-2017 scale. Postretirement mortality rates were based on the RP-2006 Headcount-Weighted Healthy Annuitant Male/Female mortality table with fully generational improvement projections from the central year using the MP-2017 scale. Disability mortality was based on the RP-2006 Headcount-Weighted Disabled Male/Female mortality table with fully generational improvement projections from the central year using the MP-2017 scale.

Experience Studies - The actuarial assumptions used in the June 30, 2017 valuation were based on the results of actuarial experience studies for the periods July 1, 2012 - June 30, 2015, July 1, 2011 - June 30, 2014, and July 1, 2010 - June 30, 2013 for TPAF, PERS and PFRS, respectively. 100% of all retirees who currently have healthcare coverage were assumed to continue with that coverage. 100% of active members were considered to participate in the Plan upon retirement, having a coverage blend of 85% and 15% in PPO and HMO, respectively.

Health Care Trend Assumptions - For pre-Medicare preferred provider organization (PPO) and health maintenance organization (HMO) medical benefits, the trend rate is initially 5.8% and decreases to a 5.0% long-term trend rate after eight years. For self-insured post-65 PPO and HMO medical benefits, the trend rate is 4.5%. For prescription drug benefits, the initial trend rate is 8.0% decreasing to a 5.0% long-term trend rate after seven years. For the Medicare Part B reimbursement, the trend rate is 5.0%. The Medicare Advantage trend rate is 4.5% and will continue in all future years.

STATE HEALTH BENEFIT LOCAL EDUCATION RETIRED EMPLOYEES PLAN (CONT'D)

Total Non-Employer OPEB Liability (Cont'd)

Discount Rate - The discount rate for June 30, 2018 was 3.87%. This represents the municipal bond return rate as chosen by the Division. The source is the Bond Buyer GO 20-Bond Municipal Bond Index, which includes tax-exempt general obligation municipal bonds with an average rating of AA/Aa or higher.

Changes in the Total Non-Employer OPEB Liability

The below table summarizes the State's proportionate share of the change in the Total Non-Employer OPEB Liability associated with the School District:

Balance at June 30, 2018		\$ 29,957,102.00
Changes for the Year:		
Service Cost	\$ 1,009,320.00	
Interest Cost	1,096,786.00	
Difference Between Expected and Actual Experience	(2,648,795.00)	
Changes in Assumptions	(2,959,441.00)	
Gross Benefit Payments	(689,594.00)	
Member Contributions	23,833.00	
Net Changes		 (4,167,891.00)
Balance at June 30, 2019		\$ 25,789,211.00

There were no changes in benefit terms between the June 30, 2017 measurement date and the June 30, 2018 measurement date.

Differences between expected and actual experience reflect a decrease in liability from June 30, 2017 to June 30, 2018 is due to changes in the census, claims and premiums experience.

Changes of Assumptions reflect a decrease in the liability from June 30, 2017 to June 30, 2018 due to the increase in the assumed discount rate from 3.58% as of June 30, 2017 to 3.87% as of June 30, 2018; and a decrease in the assumed health care cost trend and excise tax assumptions.

Sensitivity of the Total Non-Employer OPEB Liability to Changes in the Discount Rate - The State's proportionate share of the total Non-Employer OPEB Liability as of June 30, 2018, associated with the School District, using a discount rate of 3.87%, as well as using a discount rate that is 1% lower or 1% higher than the current rate used is as follows:

	1%		Current	1%
	Decrease	[Discount Rate	Increase
	<u>(2.87%)</u>		(3.87%)	<u>(4.87%)</u>
State of New Jersey's Proportionate Share				
of the Total Non-Employer OPEB Liability				
Associated with the School District	\$ 30,488,097.00	\$	25,789,211.00	\$ 22,054,082.00

STATE HEALTH BENEFIT LOCAL EDUCATION RETIRED EMPLOYEES PLAN (CONT'D)

Changes in the Total Non-Employer OPEB Liability (Cont'd)

Sensitivity of the Total Non-Employer OPEB Liability to Changes in the Healthcare Cost Trend Rates - The State's proportionate share of the total Non-Employer OPEB Liability as of June 30, 2018, associated with the School District, using a healthcare cost trend rates that are 1% lower or 1% higher than the current healthcare cost trend rate used is as follows:

	1%	Н	ealthcare Cost	1%
	<u>Decrease</u>		Trend Rates	<u>Increase</u>
State of New Jersey's Proportionate Share				
of the Total Non-Employer OPEB Liability				
Associated with the School District	\$ 21,316,285.00	\$	25,789,211.00	\$ 31,704,827.00

OPEB Expense and Deferred Outflows of Resources and Deferred Inflows of Resources Related to the Total Non-Employer OPEB Liability

For the fiscal year ended June 30, 2019, the School District recognized \$1,079,756.00 in OPEB expense and revenue, in the government-wide financial statements, for the State's proportionate share of the OPEB Plan's OPEB Expense, associated with the School District. This expense and revenue was based on the OPEB Plan's June 30, 2018 measurement date.

In accordance with GASBS No. 75, the School District's proportionate share of the OPEB liability is zero. As such, there is no recognition of the allocation of proportionate share of deferred outflows of resources and deferred inflows of resources by the School District. However, at June 30, 2019, the State's proportionate share of the total Non-Employer OPEB Liability's deferred outflows of resources and deferred inflows of resources, associated with School District, from the following sources are as follows:

	Deferred Outflows of Resources		Deferred Inflows of Resources		
Changes in Proportion	\$	43,018.00	\$	118,572.00	
Difference Between Expected and Actual Experience	!	-		2,503,419.00	
Changes of Assumptions		-		5,780,783.00	
	\$	43,018.00	\$	8,402,774.00	

STATE HEALTH BENEFIT LOCAL EDUCATION RETIRED EMPLOYEES PLAN (CONT'D)

OPEB Expense and Deferred Outflows of Resources and Deferred Inflows of Resources Related to the Total Non-Employer OPEB Liability (Cont'd)

Amounts reported as deferred outflows of resources and deferred inflows of resources related to the State's proportionate share of the total Non-Employer OPEB Liability, associated with the School District, will be recognized in OPEB expense as follows:

00)
00)
00)
00)
00)
00)
00)

Note 12: ON-BEHALF PAYMENTS

For the fiscal year ended June 30, 2019, the School District has recognized as revenues and expenditures on-behalf payments made by the State for normal costs and post-retirement medical costs related to TPAF, in the fund financial statements. The amounts recognized as revenues and expenditures in the fund financial statements for normal costs, non-contributory insurance, post-retirement medical costs, and long-term disability insurance were \$1,039,958.00, \$21,769.00, \$481,598.00 and \$1,180.00, respectively.

Note 13: RISK MANAGEMENT

The School District is exposed to various risks of loss related to torts; theft of, damage to, and destruction of assets; errors and omissions; injuries to employees; and natural disasters.

New Jersey Unemployment Compensation Insurance - The School District has elected to fund its New Jersey Unemployment Compensation Insurance under the "Benefit Reimbursement Method". Under this plan, the School District is required to reimburse the New Jersey Unemployment Trust Fund for benefits paid to its former employees and charged to its account with the State. The School District is billed quarterly for amounts due to the State.

Note 13: RISK MANAGEMENT (CONT'D)

<u>New Jersey Unemployment Compensation Insurance (Cont'd)</u> - The following is a summary of the activity of the School District's private-purpose trust fund for the unemployment claims for the current and previous two fiscal years:

Fiscal Year Ended June 30,	School District Contributions	Employee entributions	_	iterest icome	Claims Incurred	Ending Balance
2019	-	\$ 15,266.49	\$	51.42	\$ 19,926.36	\$ 2,925.39
2018	-	21,762.60		27.84	19,994.87	7,533.84
2017	-	14,715.02		46.71	22,584.43	5,738.27

<u>Joint Insurance Pool</u> - The School District is a member of the New Jersey School Boards Association Insurance Group (NJSBAIG). The Fund provides its members with the following coverage:

Workers' Compensation and Employer's Liability Liability other than Motor Vehicles Property Damage other than Motor Vehicles Motor Vehicles

Annual contributions to the Fund are determined by the Fund's Board of Trustees. The School District is jointly and personally liable for claims insured by the Fund and its members during the period of its membership, including liability for supplemental assessments, if necessary. The Fund's Board of Trustees may authorize refunds to its members in any fund year for which contributions exceed the amount necessary to fund all obligations for that year.

The Fund publishes its own financial report which can be obtained at www.njsbaig.com.

Note 14: DEFERRED COMPENSATION

The School District offers its employees a choice of five deferred compensation plans created in accordance with Internal Revenue Code Sections 403(b) and 457. The plans, which are administered by the entities listed below, permit participants to defer a portion of their salary until future years. Amounts deferred under the plans are not available to employees until termination, retirement, death, or unforeseeable emergency. The plan administrators are as follows:

Metropolitan Life Equitable MFS Lincoln Travelers

Note 15: COMPENSATED ABSENCES

The School District accounts for compensated absences (e.g., unused vacation, sick leave) as directed by Governmental Accounting Standards Board Statement No. 16 (GASB 16), Accounting for Compensated Absences. A liability for compensated absences attributable to services already rendered and not contingent on a specific event that is outside the control of the employer and employee is accrued as employees earn the rights to the benefits.

Note 15: COMPENSATED ABSENCES (CONT'D)

School District employees are granted varying amounts of vacation and sick leave in accordance with the School District's personnel policy. Upon termination, employees are paid for accrued vacation. The School District's policy permits employees to accumulate unused sick leave and carry forward the full amount to subsequent years. Upon retirement employees shall be paid by the School District for the unused sick leave in accordance with the School District's agreements with the various employee unions.

The liability for vested compensated absences is recorded within those funds as the benefits accrue to employees. At June 30, 2019, the liability for compensated absences reported on the government-wide statement of net position was \$266,945.09.

Note 16: INTERFUND RECEIVABLES, PAYABLES, AND TRANSFERS

Interfunds - The composition of interfund balances as of June 30, 2019 is as follows:

<u>Fund</u>	Interfunds Receivable	Interfunds <u>Payable</u>
General	\$ 198,885.27	\$ 21,859.89
Special Revenue		157,565.66
Capital Projects		44,827.99
Debt Service	38,798.34	
Proprietary	30,726.71	8,866.82
Fiduciary		35,289.96
	\$268,410.32	\$268,410.32

The interfund receivables and payables above predominately resulted from payments made by certain funds on behalf of other funds. During the fiscal year 2020, the School District expects to liquidate such interfunds, depending upon the availability of cash flow.

Note 17: CONTINGENCIES

<u>Grantor Agencies</u> - Amounts received or receivable from grantor agencies could be subject to audit and adjustment by grantor agencies. Any disallowed claims, including amounts already collected, may constitute a liability of the applicable funds. The amount, if any, of expenditures which may be disallowed by the grantor cannot be determined at this time, although the School District expects such amount, if any, to be immaterial.

<u>Litigation</u> - The School District is a defendant in several legal proceedings that are in various stages of litigation. It is believed that the outcome, or exposure to the School District, from such litigation is either unknown or potential losses, if any, would not be material to the financial statements.

Note 18: CONCENTRATIONS

The School District depends on financial resources flowing from, or associated with, both the federal government and the State of New Jersey. As a result of this dependency, the School District is subject to changes in specific flows of intergovernmental revenues based on modifications to federal and State laws and federal and State appropriations.

Note 19: DEFICIT FUND BALANCES

The School District has a deficit fund balance of \$3,516.30 in the special revenue fund as of June 30, 2019 as reported in the fund statements (modified accrual basis). N.J.S.A. 18A:22-44.2 provides that in the event a state school aid payment is not made until the following school budget year, school districts must record the delayed one or more June state aid payments as revenue, for budget purposes only, in the current school budget year. The statute provides legal authority for school districts to recognize this revenue in the current budget year. For intergovernmental transactions, GASB Statement No. 33 requires that recognition (revenue, expenditure, asset, liability) should be in symmetry, i.e., if one government recognizes an asset, the other government recognizes a liability. Since the State is recording the June state aid payments in the subsequent fiscal year, the School District cannot recognize the June state aid payment on the GAAP financial statements until the year the State records the payable. Due to the timing difference of recording the June state aid payments, the special revenue fund balance deficit does not alone indicate that the School District is facing financial difficulties.

Pursuant to N.J.S.A. 18A:22-44.2 any negative special revenue fund balance that is reported as a direct result from a delay in the June payments of state aid until the following fiscal year, is not considered in violation of New Jersey statute and regulation nor in need of corrective action. The School District deficit in the GAAP funds statements of \$3,516.30 is equal to the June state aid payment due to the School District for amounts due to the Special Revenue Fund for Preschool Education Aid.

Note 20: DEFICIT NET POSITION BALANCE

The School District has a deficit in unrestricted net position balance of \$1,743,396.56 due to the recording of the School District's proportionate share of net pension liability (Note 10).

Note 21: FUND BALANCES

RESTRICTED

As stated in note 1, the restricted fund balance classification includes amounts that are restricted to specific purposes. Such restrictions, or constraints, are placed on the use of resources by either of the following: (1) externally imposed by creditors, grantors, contributors, or laws or regulations of other governments; or (2) imposed by law through constitutional provisions or enabling legislation. Specific restrictions of the School District's fund balance are summarized as follows:

General Fund

<u>For Excess Surplus</u> - In accordance with N.J.S.A. 18A:7F-7, as amended, the designation of restricted fund balance - excess surplus is the result of a required calculation pursuant to the New Jersey Comprehensive Educational Improvement and Financing Act of 1996 (CEIFA). New Jersey school districts are required to restrict general fund balance at the fiscal year end of June 30 if they did not appropriate a required minimum amount as budgeted fund balance in their subsequent years' budget. The excess fund balance at June 30, 2019 is \$0. Additionally, \$51,202.49 of excess fund balance generated during 2017-2018 has been restricted and designated for utilization in the 2019-2020 budget.

For Capital Reserve Account - As of June 30, 2019, the balance in the capital reserve account is \$401,666.00. These funds are restricted for future capital outlay expenditures for capital projects in the School District's approved Long Range Facilities Plan (LRFP).

Note 21: FUND BALANCES (CONT'D)

RESTRICTED (Cont'd)

General Fund (Cont'd)

For Maintenance Reserve Account - As of June 30, 2019, the balance in the maintenance reserve account is \$250,000.00. These funds are restricted for the required maintenance of school facilities in accordance with the Educational Facilities Construction and Financing Act (EFCFA) (N.J.S.A. 18A:7G-9) as amended by P.L. 2004, c. 73 (S1701).

Capital Projects Fund - As of June 30, 2019, the restricted fund balance amount was \$334,059.22. This amount is restricted for use in future capital projects.

Debt Service Fund - As of June 30, 2019 the restricted debt service fund balance is \$61,467.62. This balance was created by the completion of various capital projects under original cost. This amount will be utilized in future years to offset debt service payments.

ASSIGNED

As stated in note 1, the assigned fund balance classification includes amounts that are constrained by the School District's *intent* to be used for specific purposes, but are neither restricted nor committed. Specific assignments of the School District's fund balance are summarized as follows:

General Fund

For Subsequent Year's Expenditures - The School District has appropriated and included as an anticipated revenue for the fiscal year ending June 30, 2020 \$625,047.23 of general fund balance at June 30, 2019.

UNASSIGNED

As stated in note 1, the unassigned fund balance classification represents fund balance that has not been restricted, committed, or assigned to specific purposes. The School District's unassigned fund balance is summarized as follows:

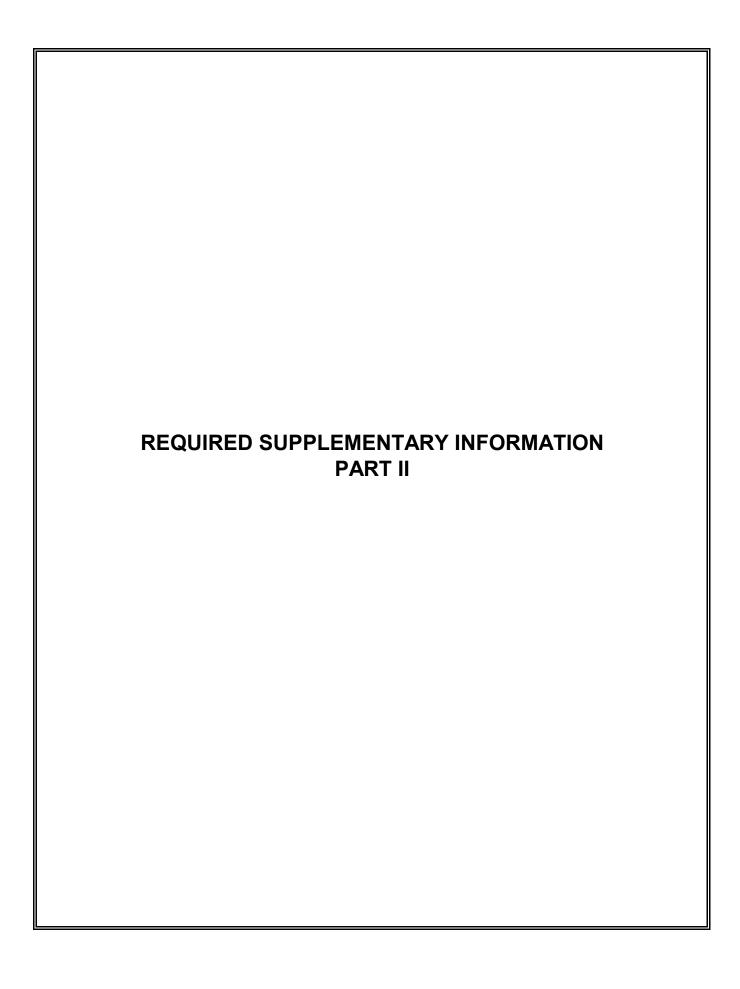
General Fund - As of June 30, 2019, \$373,626.10 of general fund balance was unassigned.

Special Revenue Fund - As of June 30, 2019, the fund balance of the special revenue fund was a deficit of \$3,516.30, thus resulting in the fund balance classification of unassigned. The deficit is a result from a delay in the payment of state aid until the following fiscal year. As stated in note 19, since the State is recording the June state aid payments in the subsequent fiscal year, the School District cannot recognize the June state aid payment on the GAAP financial statements until the year the State records the payable. Due to the timing difference of recording the June state aid payments, the special revenue fund balance deficit does not alone indicate that the School District is facing financial difficulties. The unassigned deficit on the GAAP financial statements of \$3,516.30 is equal to the last state aid payment due to the special revenue fund.

Note 22: TAX ABATEMENTS

As defined by the Governmental Accounting Standards Board (GASB), a tax abatement is an agreement between a government and an individual or entity in which the government promises to forgo tax revenues and the individual or entity promises to subsequently take a specific action that contributes to economic development or otherwise benefits the government or its citizens. School districts are not authorized by New Jersey statute to enter into tax abatement agreements. However, the county or municipality in which the school district is situated may have entered into tax abatement agreements, and that potential must be disclosed in these financial statements. If the county or municipality entered into tax abatement agreements, those agreements will not directly affect the school district's local tax revenue because N.J.S.A. 54:4-75 and N.J.S.A. 54:4-76 require that amounts so forgiven must effectively be recouped from other taxpayers and remitted to the school district.

The Township of Berlin has entered into various property tax abatement agreements with properties having aggregate assessed valuations of \$5,748,600.00. Based on the School District's 2019 certified tax rate of \$1.499, abated taxes totaled \$86,171.51.



BUDGETARY COMPARISON SCHEDULES

TOWNSHIP OF BERLIN SCHOOL DISTRICT

	Original <u>Budget</u>	Budget <u>Modifications</u>	Final <u>Budget</u>	<u>Actual</u>	Variance Positive (Negative Final to Actual	э)
REVENUES:						
Local Sources:						
Local Tax Levy	\$ 8,686,656.00		\$ 8,686,656.00	\$ 8,686,656.00		
Tuition from Individuals	52,500.00		52,500.00	61,960.00	\$ 9,460.00)
Tuition From Other LEAs Within the State	267,000.00		267,000.00	256,519.57	(10,480.43	3)
Unrestricted Miscellaneous Revenues	41,112.00		41,112.00	73,000.50	31,888.50	0
Interest Earned on Maintenance Reserve	1,644.00		1,644.00		(1,644.00	ე)
Interest Earned on Capital Reserve Funds	 2,244.00		 2,244.00	 	(2,244.00	ე)
Total - Local Sources	 9,051,156.00		 9,051,156.00	 9,078,136.07	26,980.07	7_
State Sources:						
School Choice Aid	460,835.00		460,835.00	460,835.00		
Categorical Special Education Aid	448,106.00		448,106.00	448,106.00		
Equalization Aid	4,507,657.00		4,507,657.00	4,507,657.00		
Categorical Security Aid	208,615.00		208,615.00	208,615.00		
Categorical Transportation Aid	270,602.00		270,602.00	270,602.00		
Other State Aid - Nonpublic Transportation Aid						
Nonpublic Transportation Aid				1,160.00	1,160.00	0
Extraordinary Aid				47,331.00	47,331.00	0
On-Behalf T.P.A.F. Pension Contributions -						
Post-Retirement Medical (non-budgeted)				481,598.00	481,598.00	0
On-Behalf T.P.A.F. Pension Contributions (non-budgeted)				1,039,958.00	1,039,958.00	0
On-Behalf T.P.A.F. Pension Contributions -						
Non-contributory Insurance				21,769.00	21,769.00	0
On-Behalf T.P.A.F. Pension Contributions -						
Long Term Disability Insurance Premium (LTDI)				1,180.00	1,180.00	0
Reimbursed TPAF Social Security Contributions (non-budgeted)	 		 	 467,948.93	467,948.93	3_
Total - State Sources	 5,895,815.00		 5,895,815.00	 7,956,759.93	2,060,944.93	3_
Federal Sources:						
Medicaid Reimbursement	 19,763.00		19,763.00	 28,169.13	8,406.13	3
7.110	44,000,704,00		44.000.704.60	47.000.005.10	0.000.001.11	•
Total Revenues	 14,966,734.00		 14,966,734.00	 17,063,065.13	2,096,331.13	_
					(Continued	.)

TOWNSHIP OF BERLIN SCHOOL DISTRICT

	Original <u>Budget</u>	Budget <u>Modifications</u>	Final <u>Budget</u>	<u>Actual</u>	Variance Positive (Negative) <u>Final to Actual</u>
EXPENDITURES:					
GENERAL CURRENT EXPENSE:					
Regular Programs - Instruction:					
Salaries of Teachers:					
Preschool	\$ 124,669.39		\$ 124,669.39	\$ 117,260.70	\$ 7,408.69
Kindergarten	319,824.38	\$ (2,351.38)	317,473.00	298,723.26	18,749.74
Grades 1 - 5	1,604,266.00	(49,722.82)	1,554,543.18	1,537,678.17	16,865.01
Grades 6 - 8	1,056,066.46		1,056,066.46	1,056,066.46	
Regular Programs - Home Instruction:					
Salaries of Teachers	2,836.54	(2,836.54)			
Purchased Professional - Educational Services	3,255.58	2,500.00	5,755.58	4,311.78	1,443.80
Regular Programs - Undistributed Instruction:					
Other Salaries for Instruction	69,649.60		69,649.60	64,312.09	5,337.51
Purchased Professional - Educational Services	165,823.25	17,571.04	183,394.29	183,394.29	
Other Purchased Services	70,426.48	(400.00)	70,026.48	67,352.66	2,673.82
General Supplies	130,914.94	(16,540.18)	114,374.76	96,401.83	17,972.93
Textbooks	18,100.00		18,100.00	3,915.10	14,184.90
Other Objects	6,560.00		6,560.00	4,604.00	1,956.00
Total Regular Programs	3,572,392.62	(51,779.88)	3,520,612.74	3,434,020.34	86,592.40
Special Education Instruction:					
Learning and/or Language Disabilities:					
Salaries of Teachers	27,823.74		27,823.74	21,817.57	6,006.17
General Supplies	300.00		300.00		300.00
Total - Learning and/or Language Disabilities	28,123.74		28,123.74	21,817.57	6,306.17
					(Continued)

TOWNSHIP OF BERLIN SCHOOL DISTRICT

	Original <u>Budget</u>	Budget <u>difications</u>	Final <u>Budget</u>	<u>Actual</u>	Positiv	/ariance /e (Negative) al to Actual
EXPENDITURES (CONT'D):						
GENERAL CURRENT EXPENSE (CONT'D): Special Education Instruction (CONT'D):						
Auditory Impairments						
Salaries of Teachers	\$ 151,679.58	\$ (285.58)	\$ 151,394.00	\$ 151,394.00		
Other Salaries for Instruction	18,520.00	, ,	18,520.00	18,520.00		
General Supplies	 1,890.00	 	 1,890.00	 1,420.60	\$	469.40
Total - Auditory Impairments	 172,089.58	(285.58)	 171,804.00	 171,334.60		469.40
Multiple Disabilities						
Salaries of Teachers	143,693.75		143,693.75	143,693.75		
Other Salaries for Instruction	86,025.17		86,025.17	82,067.19		3,957.98
General Supplies	2,820.94		2,820.94	2,209.97		610.97
Other Objects	 100.00	 	 100.00	 		100.00
Total - Multiple Disabilities	 232,639.86	 	 232,639.86	 227,970.91		4,668.95 (Continued)

TOWNSHIP OF BERLIN SCHOOL DISTRICT

	Original <u>Budget</u>	Budget <u>Modifications</u>	Final <u>Budget</u>	<u>Actual</u>	Variance Positive (Negative) <u>Final to Actual</u>
EXPENDITURES (CONT'D):					
GENERAL CURRENT EXPENSE (CONT'D):					
Special Education (CONT'D):					
Resource Room/Center:					
Salaries of Teachers	\$ 1,462,672.45	\$ (47,783.18)	\$ 1,414,889.27	\$ 1,214,895.38	\$ 199,993.89
Other Salaries for Instruction	74,413.79	(5,260.09)	69,153.70	69,151.21	2.49
General Supplies	6,038.00		6,038.00	3,195.19	2,842.81
Textbooks	2,000.00		2,000.00		2,000.00
Total - Resource Room/Center	1,545,124.24	(53,043.27)	1,492,080.97	1,287,241.78	204,839.19
Preschool Disabilities - Full-Time					
Salaries Of Teachers	80,084.67	(3,831.67)	76,253.00	76,253.00	
Other Salaries for Instruction	26,383.67		26,383.67	24,846.93	1,536.74
General Supplies	835.00		835.00	576.03	258.97
Total Preschool Disabilities - Full-Time	107,303.34	(3,831.67)	103,471.67	101,675.96	1,795.71
Total - Special Education Instruction	2,085,280.76	(57,160.52)	2,028,120.24	1,810,040.82	218,079.42 (Continued)

TOWNSHIP OF BERLIN SCHOOL DISTRICT

	Original <u>Budget</u>	Budget <u>Modifications</u>	Final <u>Budget</u>	<u>Actual</u>	Variance Positive (Negative) <u>Final to Actual</u>
EXPENDITURES (CONT'D):					
GENERAL CURRENT EXPENSE (CONT'D):					
Basic Skills/Remedial: Salaries of Teachers	0.44.540.00	Φ (054.00)	A 040 004 00	000 740 44	A 70.004.57
	\$ 314,518.68	\$ (854.00)	\$ 313,664.68	\$ 239,740.11	\$ 73,924.57
Other Salaried for Instruction	18,512.00		18,512.00	16,146.00	2,366.00
General Supplies	6,595.00		6,595.00	5,423.10	1,171.90
Total - Basic Skills/Remedial	339,625.68	(854.00)	338,771.68	261,309.21	77,462.47
Bilingual Education - Instruction					
Salaries of Teachers	81,630.44		81,630.44	79,008.73	2,621.71
General Supplies	1,570.00	<u> </u>	1,570.00	137.06	1,432.94
Total - Bilingual Education	83,200.44		83,200.44	79,145.79	4,054.65
School-Sponsored Cocurricular Act - Instruction					
Salaries	23,577.46	(408.71)	23,168.75	13,255.31	9,913.44
Supplies and Materials	665.00		665.00	442.13	222.87
Other Objects	1,815.00		1,815.00	1,291.00	524.00
Total - School-Sponsored Cocurricular Act	26,057.46	(408.71)	25,648.75	14,988.44	10,660.31
School-Sponsored Athletics - Instruction					
Salaries	30,233.53	(1,621.03)	28,612.50	22,980.68	5,631.82
Purchased Services	3,200.00	(200.00)	3,000.00	2,540.00	460.00
Supplies and Materials	1,800.00	200.00	2,000.00	1,308.00	692.00
Other Objects	250.00		250.00		250.00
Total - School-Sponsored Athletics	35,483.53	(1,621.03)	33,862.50	26,828.68	7,033.82
Total - Instruction	6,142,040.49	(111,824.14)	6,030,216.35	5,626,333.28	403,883.07
					(Continued)

TOWNSHIP OF BERLIN SCHOOL DISTRICT

	Original <u>Budget</u>	Budget <u>Modifications</u>	Final <u>Budget</u>	<u>Actual</u>	Variance Positive (Negative) <u>Final to Actual</u>
EXPENDITURES (CONT'D):					
GENERAL CURRENT EXPENSE (CONT'D):					
Undistributed Expenditures:					
Instruction:					
Tuition to Other LEAs within the State - Regular	\$ 2,535,000.00	\$ 15,300.00	\$ 2,550,300.00	\$ 2,550,300.00	
Tuition to Other LEAs within the State - Special	148,000.00	(33,608.00)	114,392.00	114,392.00	
Tuition to County Voc. School District - Regular	126,351.00		126,351.00	126,351.00	
Tuition to CSSD & Regional Day Schools	294,537.32	20,601.62	315,138.94	315,138.94	
Tuition to Private Schools for the Disabled - State	194,167.78	54,301.93	248,469.71	248,469.71	
Tuition - Other		2,390.00	2,390.00	2,390.00	
Total - Instruction	3,298,056.10	58,985.55	3,357,041.65	3,357,041.65	
Attendance and Social Work Services:					
Salaries	31,510.04		31,510.04	30,739.00	\$ 771.04
Other Purchased Services	20,600.00		20,600.00	20,524.44	75.56
Total - Attendance and Social Work Services	52,110.04		52,110.04	51,263.44	846.60
Health Services:					
Salaries	131,425.18	(261.16)	131,164.02	131,164.02	
Purchased Professional and Technical Services	20,600.00		20,600.00	17,440.50	3,159.50
Other Purchased Services	300.00		300.00	269.00	31.00
Supplies and Materials	3,410.00		3,410.00	1,732.95	1,677.05
Other Objects	355.00		355.00	253.50	101.50
Total - Health Services	156,090.18	(261.16)	155,829.02	150,859.97	4,969.05
Other Support Services-Speech, OT, PT & Related Services:					
Salaries	143,128.17	(1,166.53)	141,961.64	141,098.14	863.50
Purchased Professional - Educational Services	3,000.00	,	3,000.00	125.50	2,874.50
Supplies and Materials	1,400.00		1,400.00	691.23	708.77
Total - Other Support Services-Students-Related Services	147,528.17	(1,166.53)	146,361.64	141,914.87	4,446.77
Other Support Services - Students - Extra Services:					
Salaries	147,750.00	-	147,750.00	136,625.24	11,124.76
Total Other Support Services - Students - Extra Services	147,750.00		147,750.00	136,625.24	11,124.76
	,. 30.00		,	.00,020.21	(Continued)

TOWNSHIP OF BERLIN SCHOOL DISTRICT

		Original <u>Budget</u>	<u>N</u>	Budget <u>Modifications</u>	Final <u>Budget</u>	<u>Actual</u>	Positi	Variance ve (Negative) al to Actual
EXPENDITURES (CONT'D):								
GENERAL CURRENT EXPENSE (CONT'D):								
Undistributed Expenditures (Cont'd):								
Guidance:								
Salaries of Other Professional Staff	\$	126,796.00	\$	(45.00)	\$ 126,751.00	\$ 122,303.30	\$	4,447.70
Purchased Professional - Educational Services		750.00			750.00	336.60		413.40
Other Purchased Prof. and Tech. Services		1,000.00			1,000.00			1,000.00
Other Purchased Services (400-500 series)		300.00			300.00			300.00
Supplies and Materials		891.00			 891.00	673.77		217.23
Total Other Support Services - Students - Regular		129,737.00		(45.00)	 129,692.00	 123,313.67		6,378.33
Child Study Team:								
Salaries of Other Professional Staff		315,272.17			315,272.17	314,482.58		789.59
Salaries of Secretarial and Clerical Assistants		49,465.16		(1,563.08)	47,902.08	47,902.08		
Other Purchased Prof. and Tech. Services		272,787.11			272,787.11	272,228.45		558.66
Other Purchased Services (400-500 series)		3,000.00			3,000.00	99.00		2,901.00
Supplies and Materials		4,624.20			4,624.20	4,133.90		490.30
Other Objects		2,600.00			 2,600.00	 820.00		1,780.00
Total Other Support Services - Students - Special Services		647,748.64		(1,563.08)	 646,185.56	 639,666.01		6,519.55
Improvement Instructional Services								
Salaries of Supervisors of Instruction		79,163.00			79,163.00	79,163.00		
Purchased Professional Educational Services		20,400.00		425.00	20,825.00	20,825.00		
Other Objects		2,000.00		(366.00)	 1,634.00	 1,634.00		
Total Improvement Instructional Services		101,563.00		59.00	101,622.00	101,622.00		-
*	-							(Continued)

TOWNSHIP OF BERLIN SCHOOL DISTRICT

	Original Budget	<u>M</u>	Budget odifications	Final <u>Budget</u>	<u>Actual</u>	Positi	Variance ve (Negative) al to Actual
EXPENDITURES (CONT'D):							
GENERAL CURRENT EXPENSE (CONT'D):							
Undistributed Expenditures (Cont'd):							
Educational Media Services/School Library:							
Salaries	\$ 155,415.15	\$	(4,105.15)	\$ 151,310.00	\$ 147,477.79	\$	3,832.21
Purchased Professional and Technical Services	350.00			350.00			350.00
Other Purchased Services	42,828.04			42,828.04	40,037.86		2,790.18
Supplies and Materials	13,730.00			13,730.00	12,095.22		1,634.78
Other Objects	 300.00			 300.00	 		300.00
Total Educational Media Services/School Library	 212,623.19		(4,105.15)	208,518.04	 199,610.87		8,907.17
Instructional Staff Training Services:							
Purchased Professional - Educational Services	11,400.00		4,362.62	15,762.62	14,479.62		1,283.00
Other Purchased Services	28,100.51		(3,382.62)	24,717.89	21,244.98		3,472.91
Supplies and Materials	 9,051.00		(980.00)	 8,071.00			8,071.00
Total Instructional Staff Training Services	 48,551.51			 48,551.51	 35,724.60		12,826.91
Support Services General Administration:							
Salaries	177,128.16		(0.12)	177,128.04	177,127.92		0.12
Legal Services	44,000.00		398.34	44,398.34	44,398.34		
Audit Fees	29,000.00			29,000.00	27,250.00		1,750.00
Other Purchased Professional Services	3,000.00		(398.34)	2,601.66			2,601.66
							(Continued)

TOWNSHIP OF BERLIN SCHOOL DISTRICT

	Original <u>Budget</u>	<u>M</u>	Budget lodifications	Final <u>Budget</u>	<u>Actual</u>	Posit	Variance tive (Negative) nal to Actual	
EXPENDITURES (CONT'D):								
GENERAL CURRENT EXPENSE (CONT'D):								
Undistributed Expenditures (Cont'd):								
Support Services General Administration:								
Purchased Technical Services	\$ 4,500.00	\$	(1,609.74)	\$ 2,890.26	\$	1,600.00	\$	1,290.26
Communications/Telephone	39,145.07		2,305.65	41,450.72		41,450.72		
BOE Other Purchased Services	4,273.00		(50.65)	4,222.35		1,800.00		2,422.35
Miscellaneous Purchased Services	32,918.00			32,918.00		22,940.82		9,977.18
General Supplies	3,112.99		(695.91)	2,417.08		1,441.93		975.15
BOE In-house Training and Meeting Supplies	1,000.00			1,000.00				1,000.00
Miscellaneous Expenditures	3,040.00		50.65	3,090.65		3,050.65		40.00
BOE Membership Dues and Fees	 13,000.00			 13,000.00		9,963.31		3,036.69
Total Support Services General Administration	 354,117.22		(0.12)	 354,117.10		331,023.69		23,093.41
Support Services School Administration:								
Salaries of Principals/Assistant Principals/Program Directors	226,245.00			226,245.00		226,245.00		
Salaries of Secretarial and Clerical Assistants	113,003.69			113,003.69		100,130.83		12,872.86
Purchased Professional and Technical Services	600.00			600.00				600.00
Other Purchased Services	3,000.00			3,000.00		75.00		2,925.00
Supplies and Materials	12,188.63			12,188.63		7,559.40		4,629.23
Other Objects	 4,950.00		(59.00)	 4,891.00		3,353.69		1,537.31
Total Support Services School Administration	359,987.32		(59.00)	359,928.32		337,363.92		22,564.40
			· · · · · ·	·		·		(Continued)

TOWNSHIP OF BERLIN SCHOOL DISTRICT

	Original <u>Budget</u>	<u>N</u>	Budget Modifications	Final <u>Budget</u>	<u>Actual</u>	Positi	Variance ve (Negative) al to Actual
EXPENDITURES (CONT'D):							
GENERAL CURRENT EXPENSE (CONT'D):							
Undistributed Expenditures (Cont'd):							
Central Services:							
Salaries	\$ 143,624.00			\$ 143,624.00	\$ 143,623.92	\$	0.08
Purchased Professional Services	35,603.00			35,603.00	32,195.00		3,408.00
Miscellaneous Purchased Services	1,600.00			1,600.00	1,018.96		581.04
Supplies and Materials	1,000.00			1,000.00	925.96		74.04
Miscellaneous Expenditures	 500.00			 500.00	 		500.00
Total Central Services	 182,327.00			 182,327.00	 177,763.84		4,563.16
Administration - Information Technology							
Salaries	97,058.50	\$	(1,687.50)	95,371.00	92,357.30		3,013.70
Purchased Technical Services	12,500.00		762.00	13,262.00	13,261.20		0.80
Supplies and Materials	15,339.20		(12.72)	15,326.48	14,313.57		1,012.91
Other Objects	 7,895.00		(749.28)	 7,145.72	 7,145.72		
Total - Administration - Information Technology	 132,792.70		(1,687.50)	 131,105.20	 127,077.79		4,027.41
Required Maintenance for School Facilities:							
Salaries	101,904.22		(3,435.34)	98,468.88	96,219.04		2,249.84
Cleaning, Repair & Maintenance Services	92,711.68		(2,500.00)	90,211.68	89,155.71		1,055.97
General Supplies	8,000.00		2,500.00	10,500.00	10,233.22		266.78
Other Objects	 400.00			 400.00	 		400.00
Total - Required Maintenance for School Facilities	 203,015.90		(3,435.34)	199,580.56	195,607.97		3,972.59
	 			 	 	-	(Continued)

TOWNSHIP OF BERLIN SCHOOL DISTRICT

	Original <u>Budget</u>	<u>N</u>	Budget lodifications	Final <u>Budget</u>	<u>Actual</u>	Posit	Variance tive (Negative) nal to Actual
EXPENDITURES (CONT'D):							
GENERAL CURRENT EXPENSE (CONT'D):							
Custodial Services:							
Salaries	\$ 338,994.36	\$	(36,582.97)	\$ 302,411.39	\$ 274,327.12	\$	28,084.27
Purchased Professional & Technical Services	5,950.00			5,950.00	5,869.00		81.00
Cleaning, Repair & Maintenance Services	48,074.00		(9,262.73)	38,811.27	27,593.17		11,218.10
Other Purchased Property Services	47,193.75			47,193.75	28,706.58		18,487.17
Insurance	57,500.00			57,500.00	54,995.65		2,504.35
General Supplies	43,589.47			43,589.47	41,341.21		2,248.26
Energy (Natural Gas)	80,036.11			80,036.11	26,102.01		53,934.10
Energy (Electricity)	171,262.41			171,262.41	160,513.02		10,749.39
Other Objects	 1,300.00			 1,300.00	 740.00		560.00
Total Other Operations and Maintenance of Plant	 793,900.10		(45,845.70)	 748,054.40	 620,187.76		127,866.64
Care and Upkeep of Grounds:							
General Supplies	 1,000.00			 1,000.00	 900.00		100.00
Total Care and Upkeep of Grounds	 1,000.00			 1,000.00	 900.00		100.00
Security:							
Purchased Professional & Technical Services	 50,000.00		-	 50,000.00	 29,092.50		20,907.50
Total Security	 50,000.00			 50,000.00	29,092.50		20,907.50
Student Transportation Services:							
Salaries for Pupil Transportation (Between Home &							
School) - Regular	222,127.88		(11,868.59)	210,259.29	210,259.29		
Management Fee - ES & CTSA Trasn. Program	32,500.00		(12,500.00)	20,000.00	19,798.18		201.82
Other Purchased Professional and Technical Services	16,076.80		(4,981.92)	11,094.88	10,159.84		935.04
							(Continued)

TOWNSHIP OF BERLIN SCHOOL DISTRICT

		Original <u>Budget</u>	<u>N</u>	Budget <u>Modifications</u>		Final <u>Budget</u>		<u>Actual</u>	Positi	Variance ive (Negative) al to Actual
EXPENDITURES (CONT'D):										
GENERAL CURRENT EXPENSE (CONT'D):										
Undistributed Expenditures (Cont'd):										
Student Transportation Services (Cont'd):										
Cleaning, Repair, & Maintenance Services	\$	45,733.92	\$	13,624.29	\$	59,358.21	\$	59,358.21		
Contracted Services (Bet. Home & Sch) - Joint Agreements		14,000.00				14,000.00		11,066.88	\$	2,933.12
Contracted Services (Special Ed. Students) - ESC's & CTSA's		375,000.00		20,963.49		395,963.49		395,963.49		
Contracted Services - Aid in Lieu of Payments - NonPublic School		15,028.00		(13,978.00)		1,050.00		1,050.00		
Contracted Services - Aid in Lieu of Payments - Choice School		10,774.00		(5,050.00)		5,724.00		5,200.00		524.00
Contracted Services - Other		5,197.50		46,094.27		51,291.77		51,291.77		
Miscellaneous Purchased Services - Transportation		3,650.00		(562.50)		3,087.50		3,087.50		
General Supplies		39,763.46		(10,882.07)		28,881.39		28,881.39		
Other Objects		1,500.00		(1,500.00)						
Total Student Transportation Services		781,351.56		19,358.97		800,710.53		796,116.55		4,593.98
Unallocated Benefits - Employee Benefits:										
Social Security Contributions		145,665.61		(53,000.00)		92,665.61		90,483.66		2,181.95
T.P.A.F. Contributions - ERIP		500.00				500.00				500.00
Other Retirement Contributions PERS		115,000.00		2,500.00		117,500.00		117,105.04		394.96
Other Retirement Contributions ERIP		51,000.00		(27,500.00)		23,500.00		23,242.00		258.00
Unemployment Compensation		15,000.00		(8,000.00)		7,000.00		7,000.00		
Workmen's Compensation		89,362.00		(8,912.00)		80,450.00		80,435.60		14.40
Health Benefits		1,948,922.73		126,078.53		2,075,001.26		2,051,242.79		23,758.47
Tuition Reimbursement		22,241.00				22,241.00		19,533.34		2,707.66
Total Unallocated Benefits - Employee Benefits		2,387,691.34		31,166.53		2,418,857.87		2,389,042.43		29,815.44
										(Continued)

TOWNSHIP OF BERLIN SCHOOL DISTRICT

	Original <u>Budget</u>	Budget <u>Modifications</u>	Final <u>Budget</u>	<u>Actual</u>	Variance Positive (Negative) <u>Final to Actual</u>
EXPENDITURES (CONT'D):					
GENERAL CURRENT EXPENSE (CONT'D):					
Undistributed Expenditures (Cont'd):					
On-Behalf T.P.A.F. Pension Contributions -				\$ 481,598.00	\$ (481,598.00)
Post-Retirement Medical (non-budgeted) On-Behalf T.P.A.F. Pension Contributions (non-budgeted)				1,039,958.00	(1,039,958.00)
On-Behalf T.P.A.F. Pension Contributions (non-baugeteu)				1,000,000.00	(1,000,000.00)
Non-contributory Insurance				21.769.00	(21,769.00)
On-Behalf T.P.A.F. Pension Contributions -				,,,,,,,,,,	(=:,:::::)
Long Term Disability Insurance Premium (LTDI)				1,180.00	(1,180.00)
Reimbursed TPAF Social Security Contributions				467,948.93	(467,948.93)
Total TPAF Contributions				2,012,453.93	(2,012,453.93)
Total Undistributed Expenses	\$ 10,187,940.97	\$ 51,401.47	\$ 10,239,342.44	11,954,272.70	(1,714,930.26)
Interest Earned on Maintenance Reserve	1,644.00		1,644.00		1,644.00
Total Expenditures - Current Expense	16,331,625.46	(60,422.67)	16,271,202.79	17,580,605.98	(1,309,403.19)
CAPITAL OUTLAY:					
Equipment:					
Undistributed Expenditures - Administraive Information Technology	47,000.00	60,000.00	107,000.00	98,136.43	8,863.57
Support Services - Instructional Staff					
School Buses - Regular	70,499.60	189,102.00	259,601.60	259,600.84	0.76
Total - Equipment	117,499.60	249,102.00	366,601.60	357,737.27	8,864.33
Facilities Acquisition and Construction Services:					
Undistributed Expenditures:					
Architectural / Engineering Services	5,184.00	6,972.99	12,156.99	11,909.00	247.99
Construction Services	575,031.75	(195,652.32)	379,379.43	318,956.76	60,422.67
Total Facilities Acquisition and Construction Services	580,215.75	(188,679.33)	391,536.42	330,865.76	60,670.66
Interest Deposit to Capital Reserve	2,244.00		2,244.00		2,244.00
Total Capital Outlay	699,959.35	60,422.67	760,382.02	688,603.03	71,778.99
					(Continued)

TOWNSHIP OF BERLIN SCHOOL DISTRICT

	Original <u>Budqet</u>	Budget <u>Modifications</u>	Final <u>Budget</u>	<u>Actual</u>	Variance Positive (Negative) <u>Final to Actual</u>
Total Expenditures	\$ 17,031,584.81	<u> </u>	\$ 17,031,584.81	\$ 18,269,209.01	\$ (1,237,624.20)
Excess (Deficiency) of Revenues Over (Under) Expenditures	(2,064,850.81)	<u> </u>	(2,064,850.81)	(1,206,143.88)	858,706.93
Fund Balances, July 1	3,475,339.40		3,475,339.40	3,475,339.40	
Fund Balances, June 30	\$ 1,410,488.59	-	\$ 1,410,488.59	\$ 2,269,195.52	\$ 858,706.93
Recapitulation: Restricted Fund Balance: Capital Reserve Maintenance Reserve For Excess Surplus - Current Year Excess Surplus - Designated for Subsequent Year's Expenditures Assigned Fund Balance: Designated for Subsequent Year's Expenditures Unassigned Fund Balance				\$ 401,666.00 250,000.00 181,438.42 437,417.77 625,047.23 373,626.10	
Reconciliation to Governmental Funds Statements (GAAP): Last State Aid Payment not Recognized on GAAP Basis				2,269,195.52 (567,653.70)	
Fund Balance per Governmental Funds (GAAP)				\$ 1,701,541.82	

TOWNSHIP OF BERLIN SCHOOL DISTRICT

Special Revenue Fund Required Supplementary Information Budgetary Comparison Schedule For the Fiscal Year Ended June 30, 2019

REVENUES:	Original <u>Budget</u>	Budget <u>Transfers</u>	Final <u>Budget</u>	<u>Actual</u>	Variance itive (Negative) nal to Actual
State Sources: Preschool Education Aid	\$ 35,163.00		\$ 35,163.00	\$ 35,163.00	
Total - State Sources	35,163.00	 <u>-</u>	 35,163.00	35,163.00	
Federal Sources: Title I Title IIA Title IV I.D.E.A., Basic Part B I.D.E.A., Part B, Preschool Incentive	141,000.00 21,700.00 6,249.00 115,000.00 5,020.00	\$ 48,979.00 20,944.00 9,633.00 31,668.00 1,459.00	189,979.00 42,644.00 15,882.00 146,668.00 6,479.00	189,945.62 23,775.09 9,209.47 146,668.00 6,479.00	\$ (33.38) (18,868.91) (6,672.53)
Total - Federal Sources	 288,969.00	 112,683.00	 401,652.00	 376,077.18	(25,574.82)
Total Revenues	 324,132.00	 112,683.00	 436,815.00	 411,240.18	(25,574.82)

(Continued)

TOWNSHIP OF BERLIN SCHOOL DISTRICT

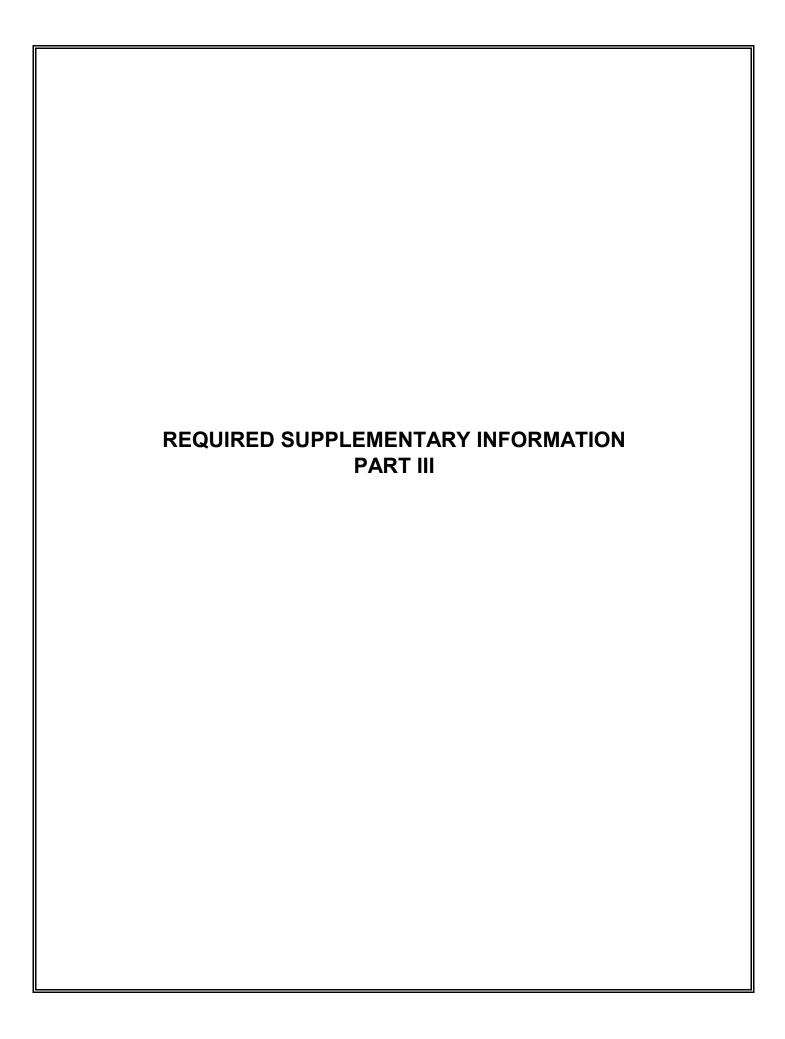
EXPENDITURES: Instruction:	Original <u>Budget</u>	Budget <u>Transfers</u>	Final <u>Budget</u>	<u>Actual</u>	Posit	Variance ive (Negative) aal to Actual
Salaries	\$ 152,701.00	\$ 47,157.00	\$ 199,858.00	\$ 196,130.56	\$	3,727.44
Purchased Educational and Technical Services	5,020.00	(5,020.00)				
Other Purchased Services	115,000.00	19,448.00	134,448.00	134,378.00		70.00
General Supplies		18,806.00	18,806.00	18,697.62		108.38
Other Objects		 9,633.00	 9,633.00	 3,400.00		6,233.00
Total Instruction	 272,721.00	 90,024.00	362,745.00	352,606.18		10,138.82
Support Services:						
Personal Services-Employee Benefits	51,411.00	(3,408.00)	48,003.00	48,003.00		
Purchased Professional and Technical Services	 ·	26,067.00	26,067.00	 10,631.00		15,436.00
Total Support Services	 51,411.00	22,659.00	74,070.00	58,634.00		15,436.00
Total Expenditures	 324,132.00	112,683.00	436,815.00	411,240.18		25,574.82
Excess (Deficiency) of Revenues Over (Under) Expenditures	 	 	-	 -		

TOWNSHIP OF BERLIN SCHOOL DISTRICT

Required Supplementary Information Budgetary Comparison Schedule Note to RSI For the Fiscal Year Ended June 30, 2019

Note A - Explanation of Differences between Budgetary Inflows and Outflows and GAAP Revenues and Expenditures.

Sources / Inflows of Resources: Actual amounts (budgetary basis) "revenues" from the budgetary comparison schedules Differences - Budget to GAAP: Grant accounting budgetary basis differs from GAAP in that encumbrances are recognized as expenditures, and the related revenue is recognized for GAAP statements in the current year, previously recognized for budgetary purposes State aid payment recognized for GAAP statements in the current year, previously recognized for budgetary purposes State aid payment recognized as revenue for budgetary purposes, not recognized for GAAP statements until the subsequent year Total revenues as reported on the statement of revenues, expenditures, and changes in fund balances - governmental funds Differences - Budget to GAAP: Encumbrances for supplies and equipment ordered but not received is reported in the year the order is placed for budgetary purposes, but in the year the order is placed for budgetary purposes, but in the year the supplies are received for financial reporting purposes. Total expenditures as reported on the statement of revenues, expenditures, and changes in fund balances - governmental funds (B-2) State and payment recognized for SAP: Bayenditures as reported on the statement of revenues, expenditures, and changes in fund balances - governmental funds (B-2) State aid payment recognized in fund balances - governmental funds (B-2) State aid payment recognized in fund balances - governmental funds (B-2)	Expenditures.		
Actual amounts (budgetary basis) "revenues" from the budgetary comparison schedules \$17,063,065.13 \$411,240.18 Differences - Budget to GAAP: Grant accounting budgetary basis differs from GAAP in that encumbrances are recognized as expenditures, and the related revenue is recognized for GAAP statements in the current year, previously recognized for budgetary purposes 548,482.00 3,849.00 State aid payment recognized as revenue for budgetary purposes, not recognized for GAAP statements until the subsequent year (567,653.70) (3,516.30) Total revenues as reported on the statement of revenues, expenditures, and changes in fund balances - governmental funds \$17,043,893.43 \$430,002.97 Uses / Outflows of Resources: Actual amounts (budgetary basis) "total expenditures" from the budgetary comparison schedule Differences - Budget to GAAP: Encumbrances for supplies and equipment ordered but not received is reported in the year the order is placed for budgetary purposes, but in the year the supplies are received for financial reporting purposes. Total expenditures as reported on the statement of revenues,	Sources / Inflows of Resources:		Revenue
Differences - Budget to GAAP: Grant accounting budgetary basis differs from GAAP in that encumbrances are recognized as expenditures, and the related revenue is recognized for GAAP statements in the current year, previously recognized for budgetary purposes State aid payment recognized for budgetary purposes State aid payment recognized as revenue for budgetary purposes, not recognized for GAAP statements until the subsequent year (567,653.70) Total revenues as reported on the statement of revenues, expenditures, and changes in fund balances - governmental funds State aid payment recognized for GAAP statements until the subsequent year (567,653.70) (3,516.30) Total revenues as reported on the statement of revenues, expenditures, and changes in fund balances - governmental funds State aid payment recognized for budgetary basis in fund balances - governmental funds State aid payment recognized for GAAP statements until the subsequent year (567,653.70) (3,516.30) State aid payment recognized as revenue for budgetary basis in fund balances - governmental funds State aid payment recognized for formation in the statement of revenues, and the related revenues in fund balances - governmental funds State aid payment recognized for formation in the year the order is placed for budgetary purposes, but in the year the order is placed for budgetary purposes, but in the year the supplies are received for financial reporting purposes. Total expenditures as reported on the statement of revenues,	Courses / Illinows of Mossanses.		
Grant accounting budgetary basis differs from GAAP in that encumbrances are recognized as expenditures, and the related revenue is recognized. State aid payment recognized for GAAP statements in the current year, previously recognized for budgetary purposes State aid payment recognized as revenue for budgetary purposes, not recognized for GAAP statements until the subsequent year (567,653.70) Total revenues as reported on the statement of revenues, expenditures, and changes in fund balances - governmental funds Uses / Outflows of Resources: Actual amounts (budgetary basis) "total expenditures" from the budgetary comparison schedule Differences - Budget to GAAP: Encumbrances for supplies and equipment ordered but not received is reported in the year the order is placed for budgetary purposes, but in the year the supplies are received for financial reporting purposes. Total expenditures as reported on the statement of revenues,		\$ 17,063,065.13	\$ 411,240.18
State aid payment recognized as revenue for budgetary purposes, not recognized for GAAP statements until the subsequent year (567,653.70) (3,516.30) Total revenues as reported on the statement of revenues, expenditures, and changes in fund balances - governmental funds \$17,043,893.43 \$430,002.97 Uses / Outflows of Resources: Actual amounts (budgetary basis) "total expenditures" from the budgetary comparison schedule \$18,269,209.01 \$411,240.18 Differences - Budget to GAAP: Encumbrances for supplies and equipment ordered but not received is reported in the year the order is placed for budgetary purposes, but in the year the supplies are received for financial reporting purposes. Total expenditures as reported on the statement of revenues,	Grant accounting budgetary basis differs from GAAP in that encumbrances are recognized as expenditures, and the related		18,430.09
not recognized for GAAP statements until the subsequent year (567,653.70) (3,516.30) Total revenues as reported on the statement of revenues, expenditures, and changes in fund balances - governmental funds \$17,043,893.43 \$430,002.97\$ Uses / Outflows of Resources: Actual amounts (budgetary basis) "total expenditures" from the budgetary comparison schedule \$18,269,209.01 \$411,240.18 Differences - Budget to GAAP: Encumbrances for supplies and equipment ordered but not received is reported in the year the order is placed for budgetary purposes, but in the year the supplies are received for financial reporting purposes. Total expenditures as reported on the statement of revenues,	· · · · · · · · · · · · · · · · · · ·	548,482.00	3,849.00
expenditures, and changes in fund balances - governmental funds \$\frac{\\$17,043,893.43}{\\$430,002.97}\$\$\$ Uses / Outflows of Resources: Actual amounts (budgetary basis) "total expenditures" from the budgetary comparison schedule \$\frac{18,269,209.01}{\\$411,240.18}\$\$\$\$ Differences - Budget to GAAP: Encumbrances for supplies and equipment ordered but not received is reported in the year the order is placed for budgetary purposes, but in the year the supplies are received for financial reporting purposes. Total expenditures as reported on the statement of revenues,		(567,653.70)	(3,516.30)
Actual amounts (budgetary basis) "total expenditures" from the budgetary comparison schedule \$18,269,209.01 \$411,240.18 Differences - Budget to GAAP: Encumbrances for supplies and equipment ordered but not received is reported in the year the order is placed for budgetary purposes, but in the year the supplies are received for financial reporting purposes. Total expenditures as reported on the statement of revenues,	·	\$ 17,043,893.43	\$ 430,002.97
budgetary comparison schedule \$18,269,209.01 \$411,240.18 Differences - Budget to GAAP: Encumbrances for supplies and equipment ordered but not received is reported in the year the order is placed for budgetary purposes, but in the year the supplies are received for financial reporting purposes. Total expenditures as reported on the statement of revenues,	Uses / Outflows of Resources:		
Encumbrances for supplies and equipment ordered but not received is reported in the year the order is placed for budgetary purposes, but in the year the supplies are received for financial reporting purposes. 18,430.09 Total expenditures as reported on the statement of revenues,		\$ 18,269,209.01	\$ 411,240.18
·	Encumbrances for supplies and equipment ordered but not received is reported in the year the order is placed for budgetary purposes, but in the year the supplies are received		18,430.09
·	Total expanditures as reported on the statement of revenues		
	·	\$ 18,269,209.01	\$ 429,670.27



ACCOUNTING A	AND REPORTING	G FOR PENSIONS	5

TOWNSHIP OF BERLIN SCHOOL DISTRICT

Required Supplementary Information
Schedule of the School District's Proportionate Share of the Net Pension Liability
Public Employees' Retirement System (PERS)
Last Six Plan Years

	Measurement Date Ending June 30,											
		<u>2018</u>		<u>2017</u>		<u>2016</u>		<u>2015</u>		<u>2014</u>		<u>2013</u>
School District's Proportion of the Net Pension Liability		0.0113766589%	(0.0108161416%	(0.0109266727%	(0.0098928526%	(0.0098099727%	(0.0097907100%
School District's Proportionate Share of the Net Pension Liability	\$	2,240,007.00	\$	2,517,825.00	\$	3,236,167.00	\$	2,220,747.00	\$	1,836,695.00	\$	1,871,199.00
School District's Covered - Payroll (Plan Measurement Period)	\$	848,940.00	\$	807,964.00	\$	787,588.00	\$	726,024.00	\$	721,144.00	\$	728,248.00
School District's Proportionate Share of the Net Pension Liability as a Percentage of its Covered Payroll		263.86%		311.63%		410.90%		305.88%		254.69%		256.95%
Plan Fiduciary Net Position as a Percentage of the Total Pension Liability		53.60%		48.10%		40.14%		47.93%		52.08%		48.72%

Note: This schedule is presented to illustrate the requirement to show information for 10 years. However, until a full 10-year trend is compiled, this presentation will only include information for those years for which information is available.

TOWNSHIP OF BERLIN SCHOOL DISTRICT

Required Supplementary Information Schedule of the School District's Contributions Public Employees' Retirement System (PERS) Last Six Fiscal Years

	Fiscal Year Ended June 30,											
		<u>2019</u>		<u>2018</u>		<u>2017</u>		<u>2016</u>		<u>2015</u>		<u>2014</u>
Contractually Required Contribution	\$	110,985.00	\$	113,161.00	\$	100,200.00	\$	97,071.00	\$	85,052.00	\$	80,872.00
Contributions in Relation to the Contractually Required Contribution		(110,985.00)		(113,161.00)		(100,200.00)		(97,071.00)		(85,052.00)		(80,872.00)
Contribution Deficiency (Excess)	\$		\$		\$		\$		\$		\$	
School District's Covered Payroll (Fiscal Year)	\$	931,885.00	\$	804,701.00	\$	784,023.00	\$	712,689.00	\$	701,170.00	\$	651,128.00
Contributions as a Percentage of School District's Covered Payroll		11.91%		14.06%		12.78%		13.62%		12.13%		12.42%

Note: This schedule is presented to illustrate the requirement to show information for 10 years. However, until a full 10-year trend is compiled, this presentation will only include information for those years for which information is available.

TOWNSHIP OF BERLIN SCHOOL DISTRICT

Required Supplementary Information
Schedule of the School District's Proportionate Share of the Net Pension Liability
Teachers' Pension and Annuity Fund (TPAF)
Last Six Plan Years

	Measurement Date Ending June 30,										
	<u>2018</u>	<u>2017</u>	<u>2016</u>	<u>2015</u>	<u>2014</u>	<u>2013</u>					
School District's Proportion of the Net Pension Liability	0.00%	0.00%	0.00%	0.00%	0.00%	0.00%					
State's Proportion of the Net Pension Liability Associated with the School District	100.00%	100.00%	100.00%	100.00%	100.00%	100.00%					
	100.00%	100.00%	100.00%	100.00%	100.00%	100.00%					
School District's Proportionate Share of the Net Pension Liability	\$ -	\$ -	\$ -	\$ -	\$ -	\$ -					
State's Proportionate Share of the Net Pension Liability Associated with the School District	35,442,831.00	34,522,723.00	39,499,950.00	31,266,343.00	27,482,653.00	24,903,844.00					
	\$ 35,442,831.00	\$ 34,522,723.00	\$ 39,499,950.00	\$ 31,266,343.00	\$ 27,482,653.00	\$ 24,903,844.00					
School District's Covered - Payroll (Measurement Period)	\$ 6,551,456.00	\$ 6,829,564.00	\$ 6,184,204.00	\$ 5,978,372.00	\$ 5,787,100.00	\$ 5,837,732.00					
School District's Proportionate Share of the Net Pension Liability as a Percentage of its Covered Payroll	0.00%	0.00%	0.00%	0.00%	0.00%	0.00%					
State's Proportionate Share of the Net Pension Liability as a Percentage of its Covered Payroll	540.99%	505.49%	638.72%	522.99%	474.90%	426.60%					
Plan Fiduciary Net Position as a Percentage of the Total Pension Liability	26.49%	25.41%	22.33%	28.71%	33.64%	33.76%					

Note: This schedule is presented to illustrate the requirement to show information for 10 years. However, until a full 10-year trend is compiled, this presentation will only include information for those years for which information is available.

TOWNSHIP OF BERLIN SCHOOL DISTRICT

Required Supplementary Information Schedule of School District's Contributions Teachers' Pension and Annuity Fund (TPAF) Last Ten Fiscal Years

This schedule is not applicable.

The School District is not required to make any contributions towards TPAF.

There is a special funding situation where the State of New Jersey pays 100% of the required contributions.

TOWNSHIP OF BERLIN SCHOOL DISTRICT

Notes to Required Supplementary Information - Part III For the Fiscal Year Ended June 30, 2019

Teachers' Pension and Annuity Fund (TPAF)

Changes in Benefit Terms - None

<u>Changes in Assumptions</u> - The Discount Rate changed at June 30th over the following years, 4.68% 2014, 4.13% 2015, 3.22% 2016, 4.25% 2017 and 4.86% 2018.

The Long-term Expected Rate of Return changed at June 30th over the following years, 7.90% 2014 and 2015, 7.65% 2016, 7.00% 2017 and 2018.

For 2016, demographic assumptions were revised in accordance with the results of the July 1, 2012- June 30, 2015 experience study.

Public Employees' Retirement System (PERS)

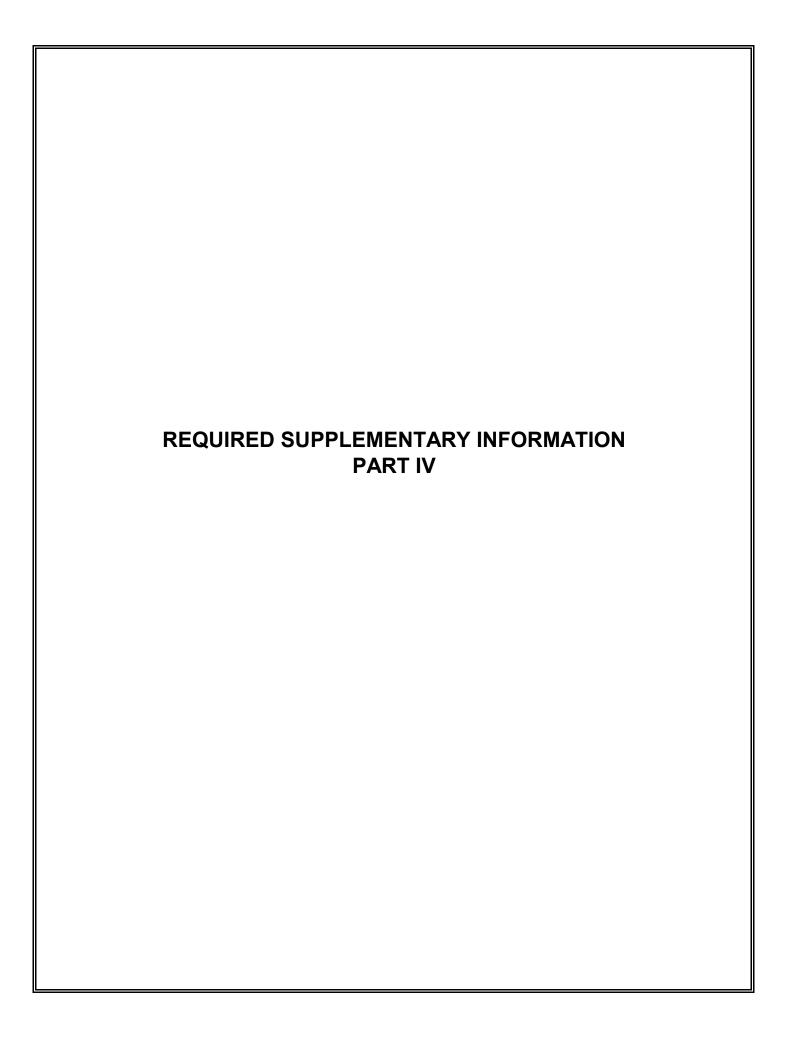
Changes in Benefit Terms - None

<u>Changes in Assumptions</u> - The Discount Rate changed at June 30th over the following years, 5.39% 2014, 4.90% 2015, 3.98% 2016, 5.00% 2017 and 5.66% 2018.

The Long-term Expected Rate of Return changed at June 30th over the following years, 7.90% 2014 and 2015, 7.65% 2016, 7.00% 2017 and 2018.

For 2016, demographic assumptions were revised in accordance with the results of the July 1, 2011 - June 30, 2014 experience study and the mortality improvement scale incorporated the Plan actuary's modified MP-2014 projection scale. Further, salary increases were assumed to increase between 1.65% and 4.15% (based on age) through fiscal year 2026 and 2.65% and 5.15% (based on age) for each fiscal year thereafter.

For 2015, the social security wage base was set at \$118,500.00 for 2015, increasing 4.00% per annum, compounded annually and the 401(a)(17) pay limit was set at \$265,000.00 for 2015, increasing 3.00% per annum, compounded annually.



22550 Exhibit M-1

TOWNSHIP OF BERLIN SCHOOL DISTRICT

Required Supplementary Information
Schedule of Changes in the School District's Total OPEB Liability and Related Ratios
Last Two Plan Years

	Measurement Date Ending June 30						
Total Non-Employer OPEB Liability - State's Proportionate Share of the Total OPEB Liability Associated with the School District		<u>2018</u>		<u>2017</u>			
Changes for the Year: Service Cost Interest Cost Difference Between Expected and Actual Experience Changes in Assumptions Gross Benefit Payments Member Contributions	\$	1,009,320.00 1,096,786.00 (2,648,795.00) (2,959,441.00) (689,594.00) 23,833.00	\$	1,219,967.00 950,656.00 (4,013,403.00) (693,870.00) 25,550.00			
Net Change in Total Non-Employer OPEB Liability		(4,167,891.00)		(2,511,100.00)			
Total Non-Employer OPEB Liability - Beginning of Fiscal Year		29,957,102.00		32,468,202.00			
Total Non-Employer OPEB Liability - End of Fiscal Year	\$	25,789,211.00	\$	29,957,102.00			
School District's Covered Payroll (Plan Measurement Period)	\$	6,275,447.00	\$	6,273,687.00			
State's Proportionate Share of the Total Non-Employer OPEB Liability Associated with the School District as a Percentage of Covered Payroll		410.95%		477.50%			

This schedule is presented to illustrate the requirement to show information for 10 years. However, until a full 10-year trend is compiled, this presentation will only include information for those years for which information is available.

22550 Exhibit M-2

TOWNSHIP OF BERLIN SCHOOL DISTRICT

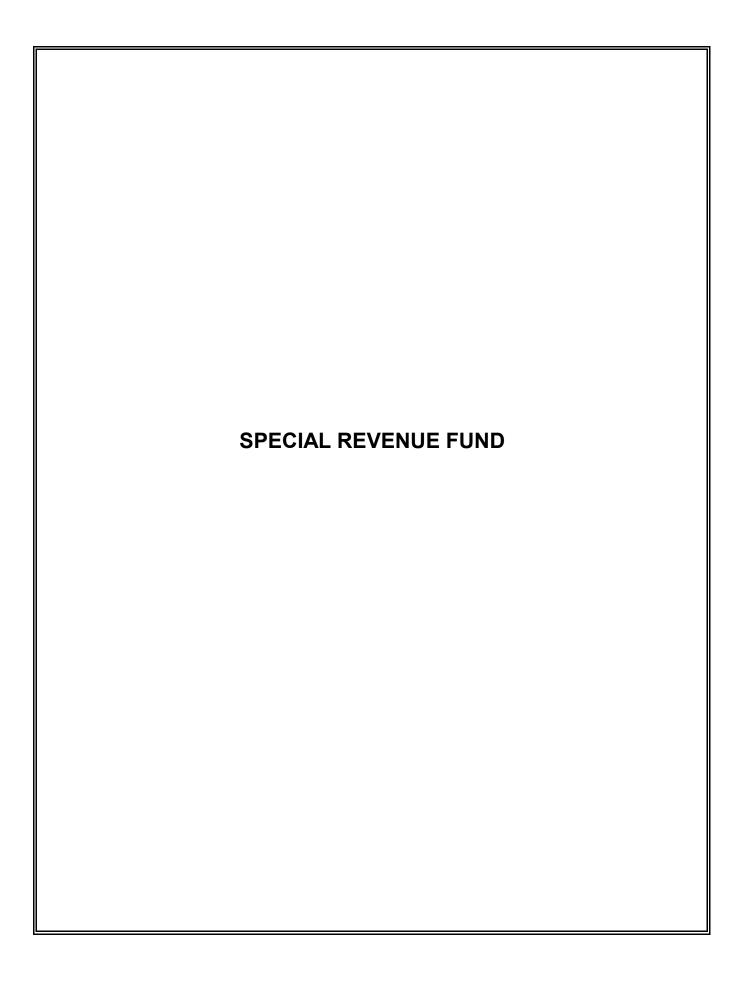
Notes to Required Supplementary Information - Part IV For the Fiscal Year Ended June 30, 2019

Changes of Benefit Terms - None

<u>Differences Between Expected and Actual Experience</u> - The decrease in liability from June 30, 2017 to June 30, 2018 is due to changes in the census, claims and premiums experience.

<u>Changes of Assumptions</u> - The decrease in the liability from June 30, 2017 to June 30, 2018 is due to the increase in the assumed discount rate from 3.58% as of June 30, 2017 to 3.87% as of June 30, 2018; and a decrease in the assumed health care cost trend and excise tax assumptions.

OTHER SUPPLEMENTARY INFORMATION	



22550 Exhibit E-1

TOWNSHIP OF BERLIN SCHOOL DISTRICT

Special Revenue Fund
Combining Schedule of Revenues and Expenditures - Budgetary Basis
For the Fiscal Year Ended June 30, 2019

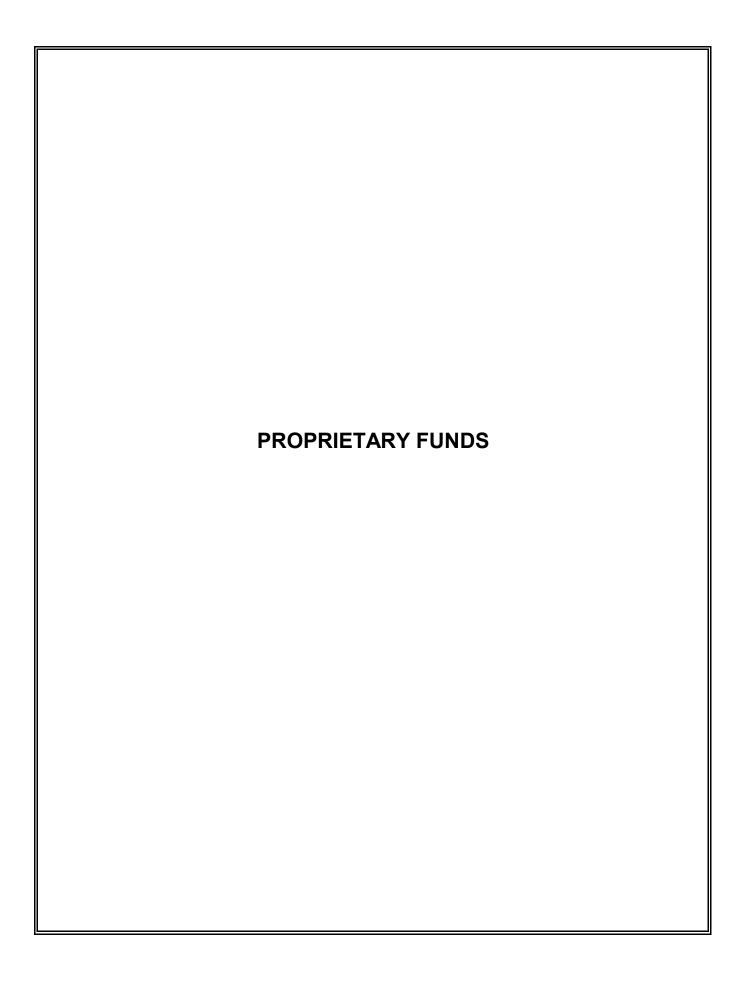
			E.S.S.A.		I. D. E. A		
	Total	Title I	Title IIA	Title IV	Basic	Preschool Incentive	Preschool Education Aid
REVENUES: Federal Sources State Sources	\$ 376,077.18 35,163.00	\$ 189,945.62	\$ 23,775.09	\$ 9,209.47	\$ 146,668.00	\$ 6,479.00	\$ 35,163.00
Total Revenues	411,240.18	189,945.62	23,775.09	9,209.47	146,668.00	6,479.00	35,163.00
EXPENDITURES: Instruction: Salaries Other Purchased Services General Supplies Other Objects	196,130.56 134,378.00 18,697.62 3,400.00	144,094.00 1,181.62	11,064.09 9,378.00	5,809.47	125,000.00 15,016.00	2,500.00	35,163.00
Total Instruction	352,606.18	145,275.62	20,442.09	9,209.47	140,016.00	2,500.00	35,163.00
Support Services: Personal Services-Employee Benefits Purchased Professional and Technical Services	48,003.00 10,631.00	44,670.00	3,333.00		6,652.00	3,979.00	
Total Support Services	58,634.00	44,670.00	3,333.00		6,652.00	3,979.00	
Total Expenditures	411,240.18	189,945.62	23,775.09	9,209.47	146,668.00	6,479.00	35,163.00
Excess (Deficiency) of Revenues Over (Under) Expenditures							

22550 Exhibit E-2

TOWNSHIP OF BERLIN SCHOOL DISTRICT

SPECIAL REVENUE FUND
Statement of Preschool Education Aid
Budgetary Basis
For the Fiscal Year Ended June 30, 2019

		<u>Budgeted</u>	<u>Actual</u>		<u>Variance</u>	
EXPENDITURES: Instruction: Salaries of Teachers	\$	35,163.00	\$	35,163.00		
Calculation of Budget and Carryover						
Total revised 2018-19 Preschool Education Aid Allocation Add: Actual ECPA/PEA Carryover (June 30, 2018) Add: Budgeted Transfer from the General Fund 2018-19					\$	35,163.00
Total Preschool Education Funds Available for 2018-19 Budget						35,163.00
Less: 2018-19 Budgeted Preschool Education Aid (Including Prior Year Budget Carryover)						35,163.00
Available and Unbudgeted Preschool Education Aid Funds as of June 30, 2019						-
Add: June 30, 2019 Unexpended Preschool Education Aid Less: 2018-19 Commissioner-approved Transfer to the General Fund						
2018-19 Carryover - Preschool Education Aid/Preschool						
2018-19 Preschool Education Aid Carryover Budgeted for Preschool Programme 2018-19 Preschool Education Aid Carryover Budgeted for Preschool Programme 2018-19 Preschool Education Aid Carryover Budgeted for Preschool Programme 2018-19 Preschool Education Aid Carryover Budgeted for Preschool Programme 2018-19 Preschool Preschool Programme 2018-19 Preschool Preschoo	ams 20	19-20				



22550 Exhibit G-1

TOWNSHIP OF BERLIN SCHOOL DISTRICT

Proprietary Funds
Combining Statement of Net Position
June 30, 2019

	Business-Ty Enterpris		
ASSETS:	Food <u>Service</u>	After School <u>Program</u>	<u>Totals</u>
Current Assets:			
Cash and Cash Equivalents	\$ 10,964.07	\$ 40,507.62	\$ 51,471.69
Accounts Receivable:			
State	403.60		403.60
Federal	22,420.17		22,420.17
Other		949.00	949.00
Inventory	4,700.50		4,700.50
Interfund Accounts Receivable - General Fund	30,726.71		30,726.71
Total Current Assets	69,215.05	41,456.62	110,671.67
Noncurrent Assets:			
Capital Assets:			
Equipment	223,573.00		223,573.00
Less Accumulated Depreciation	(151,296.00)		(151,296.00)
Total Noncurrent Assets	72,277.00		72,277.00
Total Assets	141,492.05	41,456.62	182,948.67
LIABILITIES:			
Current Liabilities:			
Accounts Payable	2,300.87		2,300.87
Unearned Revenue	998.00	48.00	1,046.00
Interfund Payable:			1,5 15155
General Fund		8,866.82	8,866.82
Total Current Liabilities	3,298.87	8,914.82	12,213.69
NET POSITION:			
Net Investment in Capital Assets	72,277.00		72,277.00
Unrestricted	65,916.18	32,541.80	98,457.98
Total Net Position	\$ 138,193.18	\$ 32,541.80	\$ 170,734.98

22550 Exhibit G-2

TOWNSHIP OF BERLIN SCHOOL DISTRICT

Proprietary Funds

Combining Statement of Revenues, Expenditures and Changes in Fund Net Position For the Fiscal Year Ended June 30, 2019


	Business-Typ Enterpris	oe Activities - se Funds	
	Food <u>Service</u>	After School <u>Program</u>	<u>Totals</u>
OPERATING REVENUES:			
Local Sources:			
Daily Sales - Reimbursable Programs:			
School Breakfast Program	\$ 1,086.51		\$ 1,086.51
School Lunch Program	38,025.32		38,025.32
Daily Sales Non-Reimbursable Programs	34,638.53		34,638.53
Miscellaneous	1,592.02		1,592.02
Program Fees		\$ 174,132.39	174,132.39
Total Operating Revenue	75,342.38	174,132.39	249,474.77
OPERATING EXPENSES:			
Salaries	80,566.04	113,897.25	194,463.29
Employee Benefits	14,777.30	25,769.31	40,546.61
Purchased Professional and Technical Services	22,384.86		22,384.86
Other Purchased Services	6,576.44		6,576.44
Cost of Sales - Reimbursable Programs	89,056.40		89,056.40
Cost of Sales - Non-reimbursable Programs	9,480.13		9,480.13
Supplies and Materials	12,473.82	18,237.05	30,710.87
Depreciation	13,979.00		13,979.00
Miscellaneous	370.00		370.00
Other Objects		4,068.80	4,068.80
Total Operating Expenses	249,663.99	161,972.41	411,636.40
Operating Income (Loss)	(174,321.61)	12,159.98	(162,161.63)
NONOPERATING REVENUES (EXPENSES):			
State Sources:	2 224 00		2 204 00
State School Lunch Program Federal Sources:	2,284.99		2,284.99
National School Lunch Program	101,847.86		101,847.86
School Breakfast Program	22,597.97		22,597.97
Food Distribution Program	24,807.69		24,807.69
Total Nonoperating Revenues (Expenses)	151,538.51		151,538.51
Change in Net Position	(22,783.10)	12,159.98	(10,623.12)
Net Position - July 1	160,976.28	20,381.82	181,358.10
Net Position - June 30	\$ 138,193.18	\$ 32,541.80	\$ 170,734.98

22550 Exhibit G-3

TOWNSHIP OF BERLIN SCHOOL DISTRICT

Proprietary Funds Combining Statement of Cash Flows For the Fiscal Year Ended June 30, 2019

	Business-Typ Enterpris		
	Food <u>Service</u>	After School <u>Program</u>	<u>Totals</u>
CASH FLOWS FROM OPERATING ACTIVITIES:			
Receipts from Customers	\$ 76,340.38	\$ 173,287.41	\$ 249,627.79
Payments to Employees	(80,566.04)	(113,897.25)	(194,463.29)
Payments for Employee Benefits	(14,777.30)	(25,769.31)	(40,546.61)
Payments to Suppliers	(112,397.89)	(22,305.85)	(134,703.74)
Net Cash Provided by (used for) Operating Activities	(131,400.85)	11,315.00	(120,085.85)
CASH FLOWS FROM NON-CAPITAL FINANCING ACTIVITIES:			
State Sources	2,112.85		2,112.85
Federal Sources	115,339.96	(10 EE4 GG)	115,339.96
Operating Subsidies and Transfers	3,754.34	(10,554.66)	(6,800.32)
Net Cash Provided by (used for) Non-Capital Financing Activities	121,207.15	(10,554.66)	110,652.49
Net Increase (Decrease) in Cash and Cash Equivalents	(10,193.70)	760.34	(9,433.36)
Cash and Cash Equivalents, July 1	21,157.77	39,747.28	60,905.05
Cash and Cash Equivalents, June 30	\$ 10,964.07	\$ 40,507.62	\$ 51,471.69
Reconciliation of Operating Income (Loss) to Net Cash Provided (Used) by Operating Activities: Operating Income (Loss) Adjustments to Reconcile Operating Income (Loss) to Cash Provided (Used) by Operating Activities:	\$ (174,321.61)	\$ 12,159.98	\$ (162,161.63)
Depreciation and Net Amortization	13,979.00		13,979.00
Food Distribution Program	24,807.69		24,807.69
Change in Assets and Liabilities:	24,007.03		24,007.03
(Increase) / Decrease in Accounts Receivable		187.06	187.06
(Increase) / Decrease in Inventory	835.20	107.00	835.20
Increase / (Decrease) in Unearned Revenue	998.00	(1,032.04)	(34.04)
Increase / (Decrease) in Accounts Payable	2,300.87	(1,032.04)	2,300.87
more against a graphs	2,000.01		2,000.01
Total Adjustments	42,920.76	(844.98)	42,075.78
Net Cash Provided (Used) in Operating Activities	\$ (131,400.85)	\$ 11,315.00	\$ (120,085.85)



TOWNSHIP OF BERLIN SCHOOL DISTRICT

Fiduciary Funds
Combining Statement of Fiduciary Net Position
June 30, 2019

		Purpose Funds		Agency Funds							Totals		
	Flexible Benefits <u>Trust</u>		efits Unemployment		Student <u>Activity</u>		ommunity Education	<u>Payroll</u>					
ASSETS: Cash and Cash Equivalents	\$ 1,666.42	\$	2,925.39	\$	35,640.55	\$	4,694.43	\$	40,807.88	\$	85,734.67		
Total Assets	 1,666.42		2,925.39	\$	35,640.55	\$	4,694.43	\$	40,807.88		85,734.67		
LIABILITIES: Payroll Deductions and Withholdings Reserve for Community Education Program Interfund Accounts Payable:						\$	4,694.43	\$	5,517.92		5,517.92 4,694.43		
General Fund Payable to Student Groups				\$	35,640.55				35,289.96		35,289.96 35,640.55		
Total Liabilities	 			\$	35,640.55	\$	4,694.43	\$	40,807.88		81,142.86		
NET POSITION: Held in Trust for Unemployment Claims and Other Purposes	 1,666.42		2,925.39								4,591.81		
Total Net Position	\$ 1,666.42	\$	2,925.39							\$	4,591.81		

TOWNSHIP OF BERLIN SCHOOL DISTRICT

Fiduciary Funds

Combining Statement of Changes in Fiduciary Net Position For the Fiscal Year Ended June 30, 2019

	- I	Private Purpos Flexible Benefits rust Fund	Un Co	st Funds employment mpensation rust Fund		<u>Total</u>
ADDITIONS: Investment Earnings:	\$	0.18	\$	51.42	¢	51.60
Interest Employee Contributions	Ф	1,650.00	Ф	51.42 15,266.49	\$	16,916.49
Total Additions		1,650.18		15,317.91		16,968.09
DEDUCTIONS: Flexible Spending Claims Paid Unemployment Compensation Insurance Claims		1,670.97		19,926.36		1,670.97 19,926.36
Total Deductions		1,670.97		19,926.36		21,597.33
Change in Net Position		(20.79)		(4,608.45)		(4,629.24)
Net Position July 1		1,687.21		7,533.84		9,221.05
Net Position June 30	\$	1,666.42	\$	2,925.39	\$	4,591.81

TOWNSHIP OF BERLIN SCHOOL DISTRICT

Fiduciary Funds
Student Activity Agency Fund Schedule of Receipts and Disbursements For the Fiscal Year Ended June 30, 2019

	Balance <u>June 30, 2018</u>	Increases	<u>Decreases</u>	Balance <u>June 30, 2019</u>		
ELEMENTARY SCHOOLS:						
Dwight D. Eisenhower John F. Kennedy	\$ 21,126.66 13,880.78	\$ 28,961.50 5,555.34	\$ 26,723.16 7,160.57	\$ 23,365.00 12,275.55		
Total Student Activity	\$ 35,007.44	\$ 34,516.84	\$ 33,883.73	\$ 35,640.55		

TOWNSHIP OF BERLIN SCHOOL DISTRICT

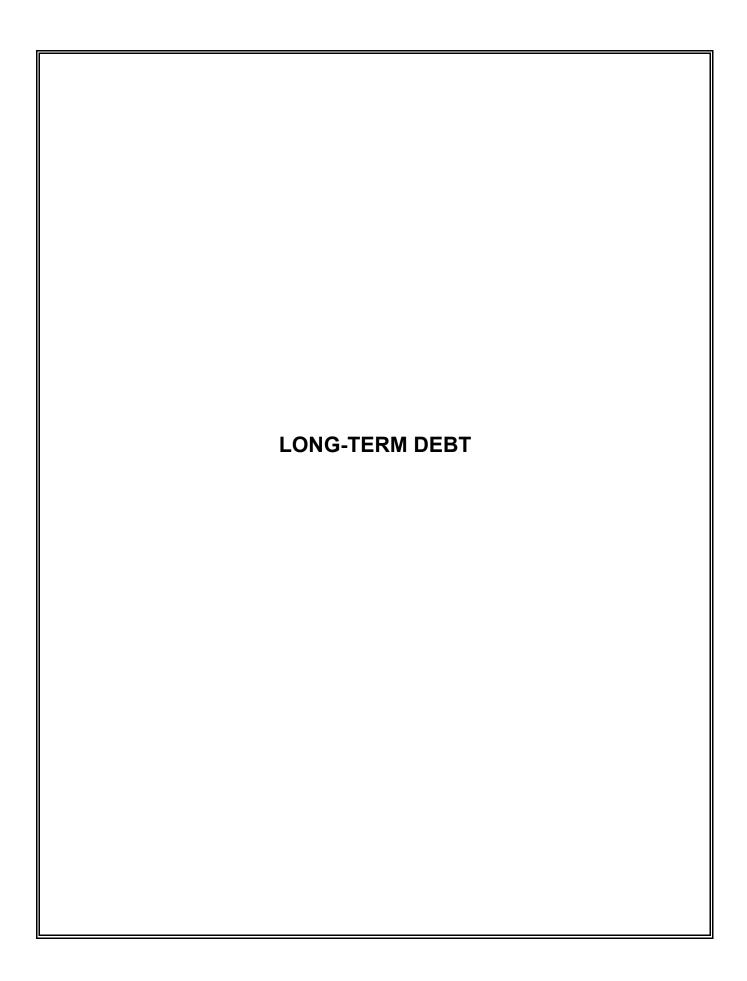
Fiduciary Funds
Community Education Agency Fund Schedule of Receipts and Disbursements
For the Fiscal Year Ended June 30, 2019

ASSETS:	Balance June 30, 2018		<u>In</u>	<u>creases</u>	<u>De</u>	<u>ecreases</u>	Balance <u>June 30, 2019</u>		
Cash and cash equivalents	\$	4,636.33	\$	483.10	\$	425.00	\$	4,694.43	
Total Assets	\$	4,636.33	\$	483.10	\$	425.00	\$	4,694.43	
LIABILITIES:									
Due to community groups	\$	4,636.33	\$	483.10	\$	425.00	\$	4,694.43	
Total Liabilities	\$	4,636.33	\$	483.10	\$	425.00	\$	4,694.43	

TOWNSHIP OF BERLIN SCHOOL DISTRICT

Fiduciary Funds
Payroll Agency Fund Schedule of Receipts and Disbursements
For the Fiscal Year Ended June 30, 2019

ASSETS:	Balance <u>June 30, 2018</u>	<u>Additions</u>	<u>Deletions</u>	Balance <u>June 30, 2019</u>
Cash and Cash Equivalents	\$ 25,123.82	\$ 8,771,524.53	\$ 8,755,840.47	\$ 40,807.88
Total Assets	\$ 25,123.82	\$ 8,771,524.53	\$ 8,755,840.47	\$ 40,807.88
LIABILITIES:				
Payroll Deductions and Withholdings	\$ 13,592.33	\$ 3,954,254.08	\$ 3,962,328.49	\$ 5,517.92
Interfund Accounts Payable: General Fund Net Payroll	11,531.49	24,754.50 4,792,515.95	996.03 4,792,515.95	35,289.96
Total Liabilities	\$ 25,123.82	\$ 8,771,524.53	\$ 8,755,840.47	\$ 40,807.88



22550 Exhibit I-1

TOWNSHIP OF BERLIN SCHOOL DISTRICT

Statement of Serial Bonds For the Fiscal Year Ended June 30, 2019

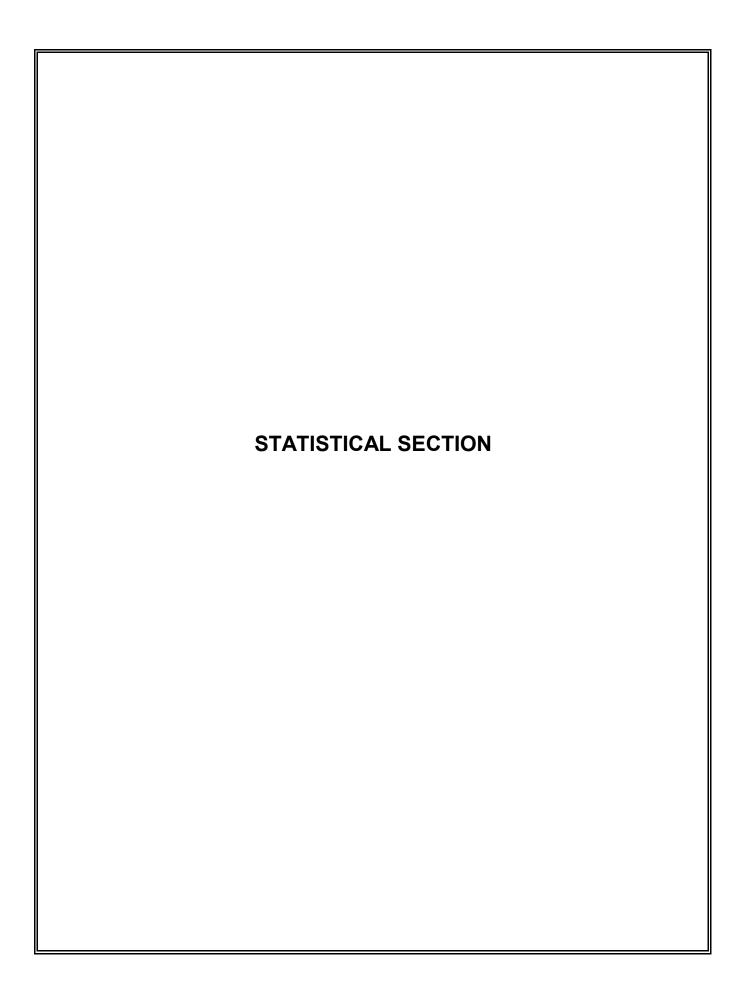
	Date of <u>Issue</u>	Amount of <u>Issue</u>	Annua <u>Date</u>	al Maturitie	<u>es</u> <u>Amount</u>	Interest <u>Rate</u>		Balance ne 30, 2018	Retired	<u>J</u>	Balance une 30, 2019
Renovations and Improvements to various school buildings	4/1/2010	\$ 1,995,000.00					\$	190,000.00	\$ 190,000.00		
Renovations and Improvements to various school buildings	4/1/2010	3,334,000.00						50,000.00	50,000.00		
Renovations and Improvements to various school buildings; Refunding Series 2017	12/1/2017	2,680,000.00	04/01/20 04/01/21 04/01/22 04/01/23 04/01/24 04/01/25 04/01/26 04/01/27 04/01/28 04/01/29 04/01/30	\$	220,000.00 215,000.00 220,000.00 220,000.00 230,000.00 240,000.00 250,000.00 260,000.00 270,000.00 285,000.00	3.000% 3.000% 4.000% 4.000% 4.000% 4.000% 4.000% 4.000% 4.000% 4.000%	-	2,670,000.00	 	\$	2,670,000.00
							\$	2,910,000.00	\$ 240,000.00	\$	2,670,000.00

22550 Exhibit I-3

TOWNSHIP OF BERLIN SCHOOL DISTRICT

Budgetary Comparison Schedule Debt Service Fund For the Fiscal Year Ended June 30, 2019

REVENUES:		Original <u>Budget</u>	Budget <u>Modifications</u>		Final <u>Budget</u>		<u>Actual</u>	Variance Positive (Negative) Final to Actual
Local Sources:	•	070 040 00		•	070 040 00	Φ.	070 040 00	
Local Tax Levy State Sources:	\$	279,812.00		\$	279,812.00	\$	279,812.00	
Debt Service Aid Type II		69,088.00			69,088.00		69,088.00	
Total Revenues		348,900.00			348,900.00		348,900.00	
EXPENDITURES: Regular Debt Service:								
Interest		108,900.00			108,900.00		108,900.00	
Redemption of Principal		240,000.00			240,000.00		240,000.00	
Total Regular Debt Service		348,900.00			348,900.00		348,900.00	
Total Expenditures		348,900.00			348,900.00		348,900.00	
Excess (Deficiency) of Revenues Over (Under) Expenditures								
Fund Balance, July 1		61,467.62			61,467.62		61,467.62	
Fund Balance, June 30	\$	61,467.62		\$	61,467.62	\$	61,467.62	



Financial Trends Information Financial trends information is intended to assist the user in understanding and assessing how the School District's financial position has changed over time. Please refer to the following exhibits for a historical view of the School District's financial performance.	
Financial trends information is intended to assist the user in understanding and assessing how the School District's financial position has changed over time. Please refer to the	
Financial trends information is intended to assist the user in understanding and assessing how the School District's financial position has changed over time. Please refer to the	
how the School District's financial position has changed over time. Please refer to the	Financial Trends Information
	how the School District's financial position has changed over time. Please refer to the

Net Position by Component
Last Ten Fiscal Years (accrual basis of accounting)
Unaudited

	Fiscal Year Ending June 30,												
	<u>2019</u>	<u>2018</u>	<u>2017</u>	<u>2016</u>	2015 (a)	<u>2014</u>	<u>2013</u>	<u>2012</u>	<u>2011</u>	<u>2010</u>			
Governmental Activities Net Investment in Capital Assets Restricted Unrestricted (Deficit)	\$ 6,008,180.45 1,098,395.33 (1,743,396.56)	\$ 5,687,029.42 1,351,681.04 (851,138.81)	\$ 5,452,330.82 1,945,924.03 (1,709,663.07)	\$ 5,479,560.80 1,551,820.26 (971,651.00)	\$ 5,620,945.87 1,551,819.76 (1,074,191.96)	\$ 4,973,985.15 900,152.26 1,514,174.73	\$ 4,623,578.45 890,590.48 1,079,300.30	\$ 4,609,576.00 2,445,960.00 (821,749.00)	\$ 4,311,894.00 1,730,357.00 (874,852.00)	\$ (550,224.00) 4,621,105.00 (1,124,312.00)			
Total Governmental Activities Net Assets	\$ 5,363,179.22	\$ 6,187,571.65	\$ 5,688,591.78	\$ 6,059,730.06	\$ 6,098,573.67	\$ 7,388,312.14	\$ 6,593,469.23	\$ 6,233,787.00	\$ 5,167,399.00	\$ 2,946,569.00			
Business-type Activities Net Investment in Capital Assets Unrestricted	\$ 72,277.00 98,457.98	\$ 86,256.00 95,102.10	\$ 100,235.00 57,339.63	\$ 114,214.00 64,703.31	\$ 3,745.94 91,370.51	\$ 6,655.46 80,817.30	\$ 19,391.07 110,593.33	\$ 27,392.00 86,630.00	\$ 129,333.00	\$ 1,040.00 122,650.00			
Total Business-type Activities Net Assets	\$ 170,734.98	\$ 181,358.10	\$ 157,574.63	\$ 178,917.31	\$ 95,116.45	\$ 87,472.76	\$ 129,984.40	\$ 114,022.00	\$ 129,333.00	\$ 123,690.00			
Government-wide Net Investment in Capital Assets Restricted Unrestricted (Deficit)	\$ 6,080,457.45 1,098,395.33 (1,644,938.58)	\$ 5,773,285.42 1,351,681.04 (756,036.71)	\$ 5,552,565.82 1,945,924.03 (1,652,323.44)	\$ 5,593,774.80 1,551,820.26 (906,947.69)	\$ 5,624,691.81 1,551,819.76 (982,821.45)	\$ 4,980,640.61 900,152.26 1,594,992.03	\$ 4,642,969.52 890,590.48 1,189,893.63	\$ 4,636,968.00 2,445,960.00 (735,119.00)	\$ 4,311,894.00 1,730,357.00 (745,519.00)	\$ (549,184.00) 4,621,105.00 (1,001,662.00)			
Total Government-wide Net Position	\$ 5,533,914.20	\$ 6,368,929.75	\$ 5,846,166.41	\$ 6,238,647.37	\$ 6,193,690.12	\$ 7,475,784.90	\$ 6,723,453.63	\$ 6,347,809.00	\$ 5,296,732.00	\$ 3,070,259.00			

⁽a) - Beginning for the fiscal year ended June 30, 2015, the School District implemented GASB 68.

Source: District Records

Changes in Net Position
Last Ten Fiscal Years (accrual basis of accounting)
Unaudited

					Fiscal Year E	Ending June 30,				
	<u>2019</u>	<u>2018</u>	<u>2017</u>	<u>2016</u>	2015 (a)	<u>2014</u>	<u>2013</u>	<u>2012</u>	<u>2011</u>	<u>2010</u>
Expenses										
Governmental Activities										
Instruction										
Regular	\$ 3,864,731.61	\$ 3,646,596.03	\$ 3,604,939.42	\$ 3,591,595.72	\$ 3,426,525.53	\$ 3,099,435.89	\$ 3,154,895.44	\$ 2,544,341.00	\$ 3,020,569.00	\$ 3,687,352.00
Special Education	1,810,040.82	1,220,359.26	1,403,868.50	1,455,542.85	1,280,543.66	1,430,545.13	1,487,885.42	1,948,495.00	1,491,794.00	1,222,647.00
Other Instruction	382,272.12	380,377.36	352,363.34	458,687.58	333,320.94	271,303.47	381,393.19	290,953.00	370,608.00	283,340.00
Support Services:										
Tuition	3,357,041.65	2,999,978.49	3,247,200.36	3,049,105.63	3,548,989.26	3,645,670.06	3,314,424.77	3,127,489.00	3,330,557.00	3,222,981.00
Student & Instruction Related Services	1,591,231.67	1,320,602.84	1,430,325.00	1,324,203.05	1,227,707.55	1,342,252.71	1,257,159.16	1,170,602.00	1,162,357.00	1,202,035.00
School Administrative Services	339,213.92	308,700.79	299,623.23	314,530.53	311,153.68	212,262.67	201,817.26	234,875.00	212,479.00	232,891.00
General and Business Administrative Services	517,584.53	592,958.45	485,953.91	488,913.23	440,076.28	425,310.24	485,612.66	528,562.00	499,867.00	600,002.00
Plant Operations and Maintenance	974,122.19	874,792.51	989,035.92	879,361.93	1,230,973.09	1,208,106.04	1,311,429.13	607,624.00	722,140.00	716,766.00
Pupil Transportation	823,717.55	711,945.42	811,750.46	656,150.35	546,631.06	539,118.05	479,783.44	604,197.00	609,996.00	657,728.00
Unallocated Benefits	5,984,296.44	6,884,328.03	6,125,445.54	4,853,067.05	4,265,628.33	2,676,024.65	2,789,157.63	2,597,600.00	2,555,680.00	2,411,664.00
Interest on Long-term Debt	106,737.50	(33,058.86)	141,685.00	151,194.37	156,204.50	169,610.00	186.147.32	192.933.00	199,229.00	177,565.00
Unallocated Depreciation	498,822.83	455,669.00	440,751.00	453,539.00		,.	282,224.08	163,708.00	163,707.00	180,420.00
T-t-1 C	20,249,812.83	40 202 240 22	19,332,941.68	17,675,891.29	16,767,753.88	15.019.638.91	15,331,929.50	14,011,379.00	14,338,983.00	14,595,391.00
Total Governmental Activities Expenses	20,249,812.83	19,363,249.32	19,332,941.08	17,675,891.29	10,707,753.88	15,019,638.91	15,331,929.50	14,011,379.00	14,338,983.00	14,595,391.00
Business-type Activities:										
Food Service	249,663.99	247,894.71	272,769.90	287,613.18	274,579.80	287,528.57	256,868.55	266,305.00	230,101.00	231,651.00
After School Program	161,972.41	168,454.22	187,485.73	169,363.05	167,092.11	147,716.72	93,617.25	117,815.00	118,561.00	106,341.00
Total Business-type Activities Expense	411,636.40	416,348.93	460,255.63	456,976.23	441,671.91	435,245.29	350,485.80	384,120.00	348,662.00	337,992.00
Total District Expenses	\$ 20,661,449.23	\$ 19,779,598.25	\$ 19,793,197.31	\$ 18,132,867.52	\$ 17,209,425.79	\$ 15,454,884.20	15,682,415.30	\$ 14,395,499.00	\$ 14,687,645.00	\$ 14,933,383.00
Total Bistrict Experises	Ψ 20,001,440.20	ψ 10,770,000.20	Ψ 10,700,107.01	ψ 10,102,007.02	ψ 17,200,420.70	ψ 10,404,004.20	10,002,410.00	ψ 14,000,400.00	Ψ 14,007,040.00	Ψ 14,000,000.00
Program Revenues										
Governmental Activities:										
Charges for Services								\$ 204,126.00	\$ 99,914.00	\$ 87,663.00
Operating Grants and Contributions	\$ 2,054,190.98	\$ 3,278,109.86	\$ 2,811,402.27	\$ 1,974,951.51	\$ 2,007,111.20	\$ 467,283.87	\$ 577,986.55	1,414,959.00	1,370,702.00	1,571,278.00
Capital Grants and Contributions						3,567.79	37,261.26			
T. 1.0						.==			==	
Total Governmental Activities Program Revenues	2,054,190.98	3,278,109.86	2,811,402.27	1,974,951.51	2,007,111.20	470,851.66	615,247.81	1,619,085.00	1,470,616.00	1,658,941.00
Business-type activities:										
Charges for services										
Food Service	75,342.38	77,174.04	82,658.06	77,506.29	84,394.55	88,308.54	93,424.81	94,726.00	93,309.00	112,978.00
After School Program	174,132.39	188,836.04	177,756.62	162,664.08	183,025.19	107,465.07	106,726.65	108,001.00	107,516.00	93,051.00
Operating Grants and Contributions	151,538.51	174,122.32	178,003.27	190,502.66	181,895.86	183,929.18	166,296.41	166,033.00	153,328.00	154,533.00
Total Business-type Activities Program Revenues	401,013.28	440,132.40	438,417.95	430,673.03	449,315.60	379,702.79	366,447.87	368,760.00	354,153.00	360,562.00
7,										
Total Government-Wide Program Revenues	\$ 2,455,204.26	\$ 3,718,242.26	\$ 3,249,820.22	\$ 2,405,624.54	\$ 2,456,426.80	\$ 850,554.45	\$ 981,695.68	\$ 1,987,845.00	\$ 1,824,769.00	\$ 2,019,503.00
No. (E)										
Net (Expense)/Revenue	¢ (40,405,004,05)	¢ (40 005 400 40)	¢ (40 F04 F00 44)	¢ (45 700 000 70)	¢ (4.4.700.040.00)	¢ (44 540 707 05)	¢ (44 740 004 00)	¢ (40 000 004 00)	¢ (40,000,007,00)	¢ (40,000,450,00)
Governmental Activities	\$ (18,195,621.85)	\$ (16,085,139.46)	\$ (16,521,539.41)	\$ (15,700,939.78)	\$ (14,760,642.68)	\$ (14,548,787.25)	\$ (14,716,681.69)	\$ (12,392,294.00)	\$ (12,868,367.00)	\$ (12,936,450.00)
Business-type Activities	(10,623.12)	23,783.47	(21,837.68)	(26,303.20)	7,643.69	(55,542.50)	15,962.07	(15,360.00)	5,491.00	22,570.00
Total Government-wide Net Expense	\$ (18,206,244.97)	\$ (16,061,355.99)	\$ (16,543,377.09)	\$ (15,727,242.98)	\$ (14,752,998.99)	\$ (14,604,329.75)	\$ (14,700,719.62)	\$ (12,407,654.00)	\$ (12,862,876.00)	\$ (12,913,880.00)
	: (::,=::,=:::01)	. (,)	,	. (,)	. (,. ==,====00)	. (,)	. (,	. (.=,.::,::::::00)	: (:=,::=,:::5:00)	. (:=,:::,:::0:00)

Changes in Net Position
Last Ten Fiscal Years (accrual basis of accounting)
Unaudited

					Fiscal Year F	Ending June 30,				
	<u>2019</u>	2018	2017	<u>2016</u>	2015 (a)	2014	<u>2013</u>	2012	<u>2011</u>	<u>2010</u>
General Revenues and Other Changes in Net Position Governmental Activities:										
Property Taxes Levied for General Purposes, Net Taxes Levied for Debt Service Unrestricted Grants and Contributions Tuition Received Miscellaneous Income Transfers	\$ 8,686,656.00 279,812.00 8,013,281.35 318,479.57 73,000.50	\$ 8,516,329.00 134,719.00 7,588,467.74 285,321.58 59,282.01	\$ 8,349,342.00 134,319.00 7,209,709.85 370,274.75 87,250.53 (495.00)	\$ 8,185,629.00 384,095.00 7,017,184.51 443,410.15 49,254.38	\$ 8,025,126.00 394,407.00 6,509,051.75 376,739.24 36,779.22	\$ 7,867,771.00 407,185.00 6,724,180.17 321,416.07 36,108.78 (13,030.86)	\$ 7,713,502.50 422,054.50 6,774,840.76 170,807.49 37,117.67	\$ 7,564,479.00 444,324.00 5,289,478.00 114,158.00 46,243.00	\$ 7,416,156.00 427,946.00 4,719,782.00 2,343,802.00 181,511.00	\$ 7,511,850.00 318,505.00 4,899,050.00 203,379.00 103,260.00
Total Governmental Activities	17,371,229.42	16,584,119.33	16,150,401.13	16,079,573.04	15,342,103.21	15,343,630.16	15,118,322.92	13,458,682.00	15,089,197.00	13,036,044.00
Business-type Activities: Investment Earnings Transfers			495.00			13,030.86		49.00	152.00	147.00
Total Business-type Activities			495.00			13,030.86		49.00	152.00	147.00
Total Government-wide	\$ 17,371,229.42	\$ 16,584,119.33	\$ 16,150,896.13	\$ 16,079,573.04	\$ 15,342,103.21	\$ 15,356,661.02	\$ 15,118,322.92	\$ 13,458,731.00	\$ 15,089,349.00	\$ 13,036,191.00
Change in Net Position Governmental Activities Business-type Activities	\$ (824,392.43) (10,623.12)	\$ 498,979.87 23,783.47	\$ (371,138.28) (21,342.68)	\$ 378,633.26 (26,303.20)	\$ 581,460.53 7,643.69	\$ 794,842.91 (42,511.64)	\$ 401,641.23 15,962.07	\$ 1,066,388.00 (15,311.00)	\$ 2,220,830.00 5,643.00	\$ 99,594.00 22,717.00
Total Government-wide	\$ (835,015.55)	\$ 522,763.34	\$ (392,480.96)	\$ 352,330.06	\$ 589,104.22	\$ 752,331.27	\$ 417,603.30	\$ 1,051,077.00	\$ 2,226,473.00	\$ 122,311.00

⁽a) - Beginning for the fiscal year ended June 30, 2015, the School District implemented GASB 68.

Source: District Records

TOWNSHIP OF BERLIN SCHOOL DISTRICT

Fund Balances, Governmental Funds Last Ten Fiscal Years (modified accrual basis of accounting) Unaudited

					Fiscal Year E	nding June 30,				
	<u>2019</u>	<u>2018</u>	<u>2017</u>	<u>2016</u>	<u>2015</u>	<u>2014</u>	<u>2013</u>	<u>2012</u>	<u>2011(a)</u>	<u>2010</u>
General Fund Restricted Assigned Unassigned (Deficit) Unreserved	\$ 702,868.49 625,047.23 373,626.10	\$ 1,052,749.97 1,552,702.61 321,404.82	\$ 1,234,467.77 587,553.32 289,935.51	\$ 1,361,698.57 374,648.40 309,305.91	\$ 1,421,051.36 222,860.04 287,264.06	\$ 1,306,022.73 454,393.23 269,352.73	\$ 1,094,341.77 205,198.00 275,915.44	\$ 875,048 665,678 (256,055)	\$ 646,631 186,053 (202,712)	\$ 981,666 352,773 (309,107)
Total General Fund	\$ 1,701,541.82	\$ 2,926,857.40	\$ 2,111,956.60	\$ 2,045,652.88	\$ 1,931,175.46	\$ 2,029,768.69	\$ 1,575,455.21	\$ 1,284,671	\$ 629,972	\$ 1,025,332
All Other Governmental Funds Restricted: Capital Projects Debt Service	\$ 334,059.22 61,467.62	\$ 334,059.22 61,467.62	\$ 334,059.22 377,397.04	\$ 334,059.22 566,095.04	\$ 334,059.22 566,094.54	\$ 900,152.26	\$ 900,152.26 938.22			
Unassigned (Deficit), Reported in: Special Revenue Fund Capital Projects Fund Debt Service Fund	(3,516.30)	(3,849.00)	(3,849.00)	(6,158.40)	(4,618.80)	(3,849.00)	(10,500.00)	\$ 900,284.00 4,950	\$ (9,200) 901,728 5,145	\$ (8,190) 3,286,666 1,134
Total All Other Governmental Funds	\$ 392,010.54	\$ 391,677.84	\$ 707,607.26	\$ 893,995.86	\$ 895,534.96	\$ 896,303.26	\$ 890,590.48	\$ 905,234	\$ 897,673	\$ 3,279,610

⁽a) Beginning for the fiscal year ended June 30, 2011, the School District began reporting fund balances under GASB 54.

Source: District Records

TOWNSHIP OF BERLIN SCHOOL DISTRICT
Changes in Fund Balances, Governmental Funds
Last Ten Fiscal Years (modified accrual basis of accounting)
Unaudited

								Fiscal Year En	ded J	lune 30,					
	2019		2018		2017		<u>2016</u>	<u>2015</u>		2014	<u>2013</u>		2012	<u>2011</u>	2010
Revenues															
Tax Levy	\$ 8,966,4	68.00	\$ 8,651,048	3.00	\$ 8,483,661.00	\$	8,569,724.00	\$ 8,419,533.00	\$	8,274,956.00	\$ 8,135,557.00	\$	8,008,803	\$ 7,844,102	\$ 7,814,321
Tuition Charges	318,4	79.57	285,321	.58	370,274.75		443,410.15	376,739.24		321,416.07	170,807.49		204,126	99,914	87,663
Miscellaneous	73,0	00.50	59,282	2.01	87,250.53		49,254.38	36,779.22		36,108.78	33,794.55		46,243	181,511	103,260
State Sources	8,042,1	71.93	7,648,068	3.00	7,242,667.06		7,069,712.40	6,833,844.39		6,764,798.54	6,939,197.21		6,290,922	8,090,855	5,227,895
Federal Sources	422,6	76.40	471,572	2.60	386,503.06	_	415,348.62	 470,939.56	_	430,233.29	 450,891.36		527,673	 343,431	 1,436,746
Total Revenue	17,822,7	96.40	17,115,292	2.19	16,570,356.40		16,547,449.55	16,137,835.41		15,827,512.68	 15,730,247.61	_	15,077,767.00	 16,559,813.00	14,669,885.00
Expenditures															
Instruction															
Regular Instruction	3,805,0		3,545,021		3,536,214.42		3,521,870.72	3,375,215.34		3,060,466.87	3,123,129.33		2,511,690	3,027,281	3,669,803
Special Education Instruction	1,810,0		1,220,359		1,403,868.50		1,455,542.85	1,280,543.66		1,430,545.13	1,487,885.42		1,948,495	1,491,794	1,222,647
Other Instruction	382,2	72.12	380,377	7.36	352,363.34		458,687.58	333,320.94		271,303.47	381,393.19		290,953	370,608	283,340
Support Services:															
Tuition	3,357,0		2,999,978		3,247,200.36		3,049,105.63	3,548,989.26		3,645,670.06	3,314,424.77		3,127,489	3,330,557	3,222,981
Student & Instruction Related Services	1,591,2		1,320,602		1,430,325.00		1,324,203.05	1,227,707.55		1,284,801.00	1,256,904.16		1,170,602	1,162,357	1,202,035
School Administrative Services	337,3		306,525		299,273.23		307,730.53	310,853.68		205,712.67	206,805.66		234,875	212,479	232,891
General Business and Administrative Svs	508,7		584,111		476,806.91		487,091.23	440,076.28		425,310.24	485,612.66		526,887	498,192	598,327
Plant Operations and Maintenance	968,7		869,411		983,654.92		873,980.93	909,247.69		897,169.76	878,736.66		707,610	769,869	762,501
Pupil Transportation	796,1		684,344		748,847.46		593,247.35	513,054.64		509,959.99	478,881.34		542,142	547,941	595,673
Other Support Services	4,449,4		3,928,885		3,506,055.12		3,331,692.06	3,089,167.67		2,722,938.21	2,841,476.87		2,650,754	2,608,118	2,474,497
Capital Outlay Debt Service:	692,7	27.80	319,121	.00	301,577.02		562,686.80	726,347.73		398,655.66	431,857.47		115,602	4,735,215	477,306
Principal	240.0	00.00	280.000	00	260.000.00		315.000.00	320.000.00		330.000.00	383.000.00		390,000	385.000	360.000
Interest	108,9		102,792		143,760.00		153,672.50	162,672.50		171,922.50	185,058.50		198,408	197,699	131,556
interest	100,3	00.00	102,732		143,700.00	-	100,072.00	 102,072.30		17 1,322.30	 100,000.00		130,400	 137,033	 131,330
Total Expenditures	19,047,7	79.28	16,541,532	2.39	16,689,946.28		16,434,511.23	 16,237,196.94		15,354,455.56	 15,455,166.03		14,415,507	 19,337,110	 15,233,557
Excess (Deficiency) of Revenues															
Over (Under) Expenditures	(1,224,9	82.88)	573,759	08.6	(119,589.88)		112,938.32	 (99,361.53)		473,057.12	 275,081.58		662,260	 (2,777,297)	 (563,672)
Other Financing Sources (Uses) Proceeds of Refunding Bonds			2.680.000	00											
Premium on Refunding Bonds			247.128												
Payment to Refunded Bond Escrow Account			(3,001,916												
Proceeds from borrowing			(-7 7-	,											3,334,000
Cancellation of Prior Year Accounts Receivable											1,058.49				
Operating Transfers In								816,093.04		150,000.28	938.22		938	3,810	1,134
Operating Transfers Out					(495.00)			 (816,093.04)		(163,031.14)	 		(938)	 (3,810)	 (1,134)
Total Other Financing Sources (Uses)			(74,788	3.42)	(495.00)			 -		(13,030.86)	 1,996.71		-	 	 3,334,000.00
Net Change in Fund Balances	\$ (1,224,9	82.88)	\$ 498,97	.38	\$ (120,084.88)	\$	112,938.32	\$ (99,361.53)	\$	460,026.26	\$ 277,078.29	\$	662,260	\$ (2,777,297)	\$ 2,770,328
Debt Service as a Percentage of Noncapital Expenditures		1.90%	2.	36%	2.46%		2.95%	3.11%		3.36%	3.78%		4.11%	3.99%	3.33%
Source: District Records															

TOWNSHIP OF BERLIN SCHOOL DISTRICT

General Fund - Other Local Revenue by Source Last Ten Fiscal Years (modified accrual basis of accounting) Unaudited

	Fiscal Year Ended June 30,												
	<u>2019</u>	<u>2018</u>	2017	<u>2016</u>	<u>2015</u>	<u>2014</u>	<u>2013</u>	<u>2012</u>	<u>2011</u>	<u>2010</u>			
Interest on Investments	\$ 36,171.09	\$ 13,973.08	\$ 11,352.66	\$ 2,595.45				\$ 619	\$ 2,274	\$ 12,799			
Tuition	318,479.57	285,321.58	370,274.75	443,410.15	\$ 376,739.24	\$ 321,416.07	\$ 170,807.49	204,126	99,914	87,663			
Refund of Prior Year Expenditures	17,128.68	3,000.00	24,902.42	8,216.09	8,299.87	10,461.23	6,834.34	10,902	88,856	11,911			
Cancelled Prior Year Checks			15,752.90										
Shared Services										66,255			
E-Rate		21,310.89	11,624.60	26,883.25	26,115.99	18,619.05	25,245.02	21,701	18,850	5,904			
Use of Facilities	18,477.03	18,278.50	15,426.00	7,400.00									
Sale of Assets		860.33	2,001.71										
Miscellaneous	1,223.70	1,859.21	6,190.24	4,159.59	2,363.36	7,028.50	1,715.19	13,021	71,531	6,391			
	\$ 391,480.07	\$ 344,603.59	\$ 457,525.28	\$ 492,664.53	\$ 413,518.46	\$ 357,524.85	\$ 204,602.04	\$ 250,369	\$ 659,594	\$ 190,923			

Source: District Records.

Revenue Capacity Information Revenue capacity information is intended to assist users in understanding and assessing
the factors affecting the School District's ability to generate revenues. Please refer to the following exhibits for a historical view of these factors and how they relate to the School District's ability to generate revenues.

TOWNSHIP OF BERLIN SCHOOL DISTRICT Assessed Value and Actual Value of Taxable Property Last Ten Fiscal Years Unaudited

Fiscal Year Ended June 30,	<u>Vacant Land</u>	Residential	Farm Reg./Qual.	<u>Qfarm</u>	Commercial	Industrial	<u>Apartment</u>	Tot	al Assessed Value	Public Utilities (1)	Net Valuation <u>Taxable</u>	Tax-Exempt Property	timated Actual unty Equalized) <u>Value</u>	Sc	otal Direct chool Tax Rate (2)
2019	\$ 12,299,200.00	\$ 345,815,500.00	\$ 251,200.00	\$ 29,200.00	\$ 187,957,400.00	\$ 50,599,500.00	\$ 6,848,200.00	\$	603,800,200.00	\$ 1,712,610.00	\$ 605,512,810.00	\$ 43,024,800.00	\$ 605,973,202.00	\$	1.499
2018	12,598,200.00	330,467,900.00	251,200.00	29,200.00	187,335,600.00	49,238,800.00	6,848,200.00		586,769,100.00	1,596,447.00	588,365,547.00	42,834,700.00	606,847,196.00		1.497
2017	13,561,500.00	320,021,100.00	251,200.00	29,200.00	183,921,000.00	49,375,000.00	6,848,200.00		574,007,200.00	1,665,368.00	575,672,568.00	42,399,000.00	581,926,248.00		1.488
2016 ⁽³⁾	14,792,100.00	306,646,000.00	251,200.00	29,200.00	184,949,200.00	49,480,300.00	6,848,200.00		562,996,200.00	1,665,368.00	564,661,568.00	40,567,800.00	556,143,293.00		1.510
2015	9,925,900.00	191,336,200.00	166,400.00	27,100.00	117,481,900.00	30,887,000.00	3,955,600.00		353,780,100.00	1,048,343.00	354,828,443.00	25,841,000.00	570,043,618.00		2.394
2014	10,550,000.00	186,916,500.00	166,400.00	27,100.00	115,271,200.00	30,953,700.00	3,955,600.00		347,840,500.00	1,213,487.00	349,053,987.00	25,622,900.00	548,199,770.00		2.392
2013	10,650,400.00	184,985,400.00	166,400.00	27,100.00	117,425,300.00	31,107,700.00	3,955,600.00		348,317,900.00	983,728.00	349,301,628.00	25,386,500.00	553,249,775.00		2.349
2012	10,698,100.00	183,746,600.00	166,400.00	27,100.00	119,559,500.00	31,381,700.00	3,955,600.00		349,535,000.00	733,328.00	350,268,328.00	25,386,500.00	571,823,079.00		2.303
2011	10,441,700.00	182,735,100.00	166,400.00	43,300.00	118,332,800.00	31,476,600.00	3,955,600.00		347,151,500.00	729,225.00	347,880,725.00	21,754,900.00	594,857,694.00		2.278
2010	10,293,300.00	179,117,800.00	166,400.00	43,300.00	117,366,300.00	32,875,000.00	3,955,600.00		343,817,700.00	1,007,138.00	344,824,838.00	19,945,600.00	589,362,309.00		2.270

⁽¹⁾ Taxable Value of Machinery, Implements and Equipment of Telephone, Telegraph and Messenger System Companies (2) Tax Rates are per \$100.00 of Assessed Valuation (3) Reassessment

Source: Municipal Tax Assessor

TOWNSHIP OF BERLIN SCHOOL DISTRICT

Direct and Overlapping Property Tax Rates
Last Ten Years
(rate per \$100 of assessed value)
Unaudited

District Direct Rate							Overlapping Rates							
Fiscal Year Ended <u>June 30,</u>	ded		General Obligation Debt) <u>Service (2)</u>		Total Direct School <u>Tax Rate</u>			nship of <u>Berlin</u>	<u> </u>	Fire <u>District</u>		ounty of amden	and O	al Direct verlapping <u>x Rate</u>
2019	\$	1.452	\$	0.047	\$	1.499	\$	1.257	\$	0.106	\$	0.867	\$	3.729
2018		1.474		0.023		1.497		1.224		0.095		0.922		3.738
2017		1.464		0.024		1.488		1.214		0.090		0.900		3.692
2016 ⁽³⁾		1.442		0.068		1.510		1.195		0.089		0.873		3.667
2015		2.282		0.112		2.394		1.842		0.140		1.411		5.787
2014		2.274		0.118		2.392		1.823		0.139		1.341		5.695
2013		2.227		0.122		2.349		1.781		0.136		1.319		5.585
2012		2.175		0.128		2.303		1.782		0.130		1.259		5.474
2011		2.166		0.112		2.278		1.688		0.131		1.216		5.313
2010		2.164		0.106		2.270		1.410		0.132		1.114		4.926

- (1) The district's basic tax rate is calculated from the A4F form which is submitted with the budget and the Net valuation taxable.
- (2) Rates for debt service are based on each year's requirements.
- (3) Reassessment

Note:

NJSA 18A:7F-5d limits the amount that the district can submit for a general fund tax levy . The levy when added to other components of the district's net budget may not exceed the prebudget year net budget by more than the spending growth limitation calculated as follows: the prebudget year net budget increased by the cost of living or 2.5 percent, whichever is greater, plus any growth adjustments.

Source: Municipal Tax Collector

TOWNSHIP OF BERLIN SCHOOL DISTRICT

Principal Property Tax Payers Current Year and Nine Years Ago Unaudited

		2019			2010	
	Taxable Assessed		% of Total District Net	Taxable Assessed		% of Total District Net
<u>Taxpayer</u>	<u>Value</u>	Rank	Assessed Value	<u>Value</u>	<u>Rank</u>	Assessed Value
ACP Jersey Assoc.	\$ 28,578,600.00	1	4.72%			
Wal-Mart	13,983,100.00	2	2.31%			
Bloom Organization of South Jersey, LLC	10,833,900.00	3	1.79%			
Store Master Funding VII, LLC	8,579,100.00	4	1.42%			
Pinedge Associates	6,029,600.00	5	1.00%	Inform	nation was unav	ailable
Taunton Run Village	5,748,600.00	6	0.95%			
Greenway Apartments, LLC	5,175,100.00	7	0.85%			
215-225 Rt. 73 North, LLC	3,749,800.00	8	0.62%			
Resintech Realty Assoc., LLC	2,866,500.00	9	0.47%			
84 Haddon Ave Associates, LLC	2,524,000.00	10	0.42%			
Total	\$ 88,068,300.00		14.54%			0.00%

Source: Municipal Tax Assessor

TOWNSHIP OF BERLIN SCHOOL DISTRICT

Property Tax Levies and Collections Last Ten Fiscal Years Unaudited

Fiscal Year Ended June 30,	School Taxes Levied for the <u>Fiscal Year</u>	<u>Co</u>	ollected within the Fisc	al Year of the Levy (1) Percentage of Levy	Collections in Subsequent Years
2019	\$ 8,966,468.00	\$	8,966,468.00	100.00%	
2018	8,650,648.00		8,650,648.00	100.00%	
2017	8,483,661.00		8,483,661.00	100.00%	
2016	8,569,724.00		8,569,724.00	100.00%	
2015	8,419,533.00		8,419,533.00	100.00%	
2014	8,274,956.00		8,274,956.00	100.00%	
2013	8,135,557.00		8,135,557.00	100.00%	
2012	8,008,803.00		8,008,803.00	100.00%	
2011	7,844,102.00		7,844,102.00	100.00%	
2010	7,814,321.00		7,814,321.00	100.00%	

(1) School taxes are collected by the Municipal Tax Collector. Under New Jersey State Statute, a municipality is required to remit to the school district the entire property tax balance, in the amount voted upon or certified prior to the end of the school year.

Source: District records including the Certificate and Report of School Taxes (A4F form)

Debt Capacity Information
Debt capacity information is intended to assist users in understanding and assessing the School District's debt burden and its ability to issue additional debt. Please refer to the following exhibits for a historical view of the School District's outstanding debt and its debt capacity.

TOWNSHIP OF BERLIN SCHOOL DISTRICT

Ratios of Outstanding Debt by Type
Last Ten Fiscal Years
Unaudited

	<u>Gc</u>	vern	mental Activities	<u>(1)</u>		Business-Type <u>Activities</u>				
Fiscal Year Ended <u>June 30,</u>	General Obligation <u>Bonds</u>		Unfunded Pension <u>Liability</u>		Capital <u>Leases</u>	Capital Leases	Total District	Percentage of Personal Income (2)	<u>Pe</u>	er Capita (3)
2019 2018	\$ 2,670,000.00 2,910,000.00	\$	58,610.00 81,852.00			- -	\$ 2,728,610.00 2,991,852.00	(4) (4) 1.21%	¢	(4) (4) 627.29
2017 2016 2015	3,394,000.00 3,654,000.00 3,969,000.00		106,255.00 130,813.00 180,394.00			- - -	3,500,255.00 3,784,813.00 4,149,394.00	1.21% 1.39% 1.59%	\$	627.29 685.65 764.16
2014 2013	4,289,000.00 4,619,000.00		229,975.00 281,847.00	•	50.007.00	- -	4,518,975.00 4,900,847.00	1.82% 2.05%		839.65 915.36
2012 2011 2010	5,002,000.00 5,392,000.00 5,777,000.00		333,771.00 389,093.00 439,363.00	\$	52,837.00 103,508.00 152,099.00	- - -	5,388,608.00 5,884,601.00 6,368,462.00	2.26% 2.51% 2.85%		1,001.41 1,092.37 1,186.15

Note: Details regarding the district's outstanding debt can be found in the notes to the financial statements.

Sources:

- (1) District Records
- (2) Personal income has been estimated based upon the municipal population and per capita
- (3) Per Capita personal income by county-estimated based upon the 2010 Census published
- (4) Unavailable

TOWNSHIP OF BERLIN SCHOOL DISTRICT

Ratios of Net General Bonded Debt Outstanding Last Ten Fiscal Years Unaudited

General Bonded Debt Outstanding

Fiscal Year Ended June 30,	.com .com		Net General Bonded Debt <u>Outstanding</u>	Percentage of Actual Taxable Value of Property	Per Capita (2)		
2019	\$ 2.670,000.00		\$ 2,670,000.00	0.44%	(3)		
2018	2,910,000.00		2,910,000.00	0.49%	(3)		
2017	3,394,000.00		3,394,000.00	0.59%	\$ 608.24		
2016	3,654,000.00		3,654,000.00	0.65%	661.96		
2015	3,969,600.00		3,969,600.00	1.12%	731.05		
2014	4,289,000.00		4,289,000.00	1.23%	796.92		
2013	4,619,000.00		4,619,000.00	1.32%	862.72		
2012	5,002,000.00		5,002,000.00	1.43%	929.57		
2011	5,392,000.00		5,392,000.00	1.55%	1,000.93		
2010	5,777,000.00		5,777,000.00	1.68%	1,075.99		

Note: Details regarding the district's outstanding debt can be found in the notes to the financial statements.

- (1) See Exhibit No. J-6 for property tax data.
- (2) Population data can be found in Exhibit No. J-14.
- (3) Information not available.

Source: District Records.

TOWNSHIP OF BERLIN SCHOOL DISTRICT

Direct and Overlapping Governmental Activities Debt As of December 31, 2018 Unaudited

Township of Berlin:	<u>Gross Debt</u>	Gross Debt Deductions		Net Debt Outstanding Allocated to Berlin Township
Municipal Debt: (1) Berlin Township School District Berlin Township Sewer Utility Berlin Township	\$ 2,910,000.00 4,800,000.00 11,667,484.58 19,377,484.58	\$ 2,910,000.00 4,800,000.00 87,484.58 (3) 7,797,484.58	\$ 11,580,000.00 11,580,000.00	\$ 11,580,000.00 11,580,000.00
Overlapping Debt Apportioned to the Municipality: County of Camden: (2) General: Bonds Notes Loan Agreement Bonds Issued by Other Public Bodies	36,870,000.00 35,461,125.00 308,746,532.00	4,597,984.00 (3) (3)	32,272,016.00 35,461,125.00 308,746,532.00	506,346.43 (5) (5) 4,844,218.71 (5)
Guaranteed by the County	265,004,205.00	265,004,205.00 (4)		
	646,081,862.00	269,602,189.00	376,479,673.00	5,350,565.14
	\$ 665,459,346.58	\$ 277,399,673.58	\$ 388,059,673.00	\$ 16,930,565.14

Sources:

- (1) 2018 Annual Debt Statement / 2018 Audit Report
- (2) Source: County of Camden
- (3) Includes Reserve for Payment of Bonds, Other Accounts Receivable and General Obligation Pension Refunding Bonds.
- (4) Deductible in accordance with N.J.S. 40:37A-80.
- (5) Such debt is allocated as a proportion of the Township's share of the total 2018 Equalized Value, which is 1.57%.

The source for this computation was the 2018 Table of Equalized Valuations, which is supplied by the New Jersey Division of Taxation.

Legal Debt Margin Information Last Ten Fiscal Years Unaudited

Legal Debt Margin Calculation for Fiscal Year 2018

									Equalized valuation 2018 2017 2016		586,827,783.00 591,699,000.00 568,797,939.00
									[A]	\$	1,747,324,722.00
						Avera	age equalized valuatio	n of taxable property	[A/3]	\$	582,441,574.00
						De	bt limit (3% of average Total Net Del	e equalization value) bt Applicable to Limit	[B] [C]	\$	17,473,247.22 2,910,000.00
								Legal Debt Margin	[B-C]	\$	14,563,247.22
						Fiscal Year					
	<u>2019</u>	<u>2018</u>	<u>2017</u>	<u>2016</u>	<u>2015</u>	<u>2014</u>	<u>2013</u>	<u>2012</u>	<u>2011</u>		<u>2010</u>
Debt limit	\$ 17,473,247.22	\$ 17,473,247.22	\$ 17,473,247.22	\$ 16,479,854.51	\$ 16,604,542.96	\$ 16,678,130.15	\$ 17,084,111.55	\$ 17,388,779.00	\$ 17,712,080.00	\$	17,661,646.00
Total net debt applicable to limit	2,910,000.00	2,910,000.00	3,394,000.00	3,654,000.00	3,969,000.00	4,289,000.00	4,619,000.00	5,002,000.00	5,392,000.00		5,777,000.00
Legal debt margin	\$ 14,563,247.22	\$ 14,563,247.22	\$ 14,079,247.22	\$ 12,825,854.51	\$ 12,635,542.96	\$ 12,389,130.15	\$ 12,465,111.55	\$ 12,386,779.00	\$ 18,939,642.68	\$	16,603,862.83
Total net debt applicable to the limit as a percentage of debt limit	16.65%	16.65%	19.42%	22.17%	23.90%	25.72%	27.04%	28.77%	30.44%		32.71%

Source: Abstract of Ratables and District Records CAFR Schedule J-7

Demographic and Economic Information
Demographic and economic information is intended (1) to assist users in understanding the socioeconomic environment within which the School District operates and (2) to provide information that facilitates comparisons of financial statement information over time and among school districts. Please refer to the following exhibits for a historical view of the demographic and economic statistics and factors prevalent in the location in which the School District operates.

TOWNSHIP OF BERLIN SCHOOL DISTRICT

Demographic and Economic Statistics Last Ten Fiscal Years Unaudited

<u>Year</u>	Population (1)	Personal Income (2)	Per Capita Personal <u>Income (3)</u>	Unemployment <u>Rate (4)</u>
2019	(5)	(5)	(5)	(5)
2018	5,643	(5)	(5)	5.1%
2017	5,580	\$ 289,479,240.00	\$ 51,878.00	5.6%
2016	5,520	272,643,840.00	49,392.00	6.5%
2015	5,430	261,427,350.00	48,145.00	7.0%
2014	5,382	248,621,490.00	46,195.00	8.4%
2013	5,354	239,612,916.00	44,754.00	10.4%
2012	5,381	237,969,344.00	44,224.00	6.3%
2011	5,387	234,716,977.00	43,571.00	6.2%
2010	5,369	223,141,009.00	41,561.00	6.3%

Source:

- (1) Population information provided by the NJ Dept of Labor and Workforce Development (July 1) (Updated)
- (2) Personal income has been estimated based upon the municipal population and per capita personal income presented
- (3) Per Capita personal income by municipality-estimated based upon the 2010 Census published by the US Bureau of Economic Analysis (Updated)
- (4) Unemployment data provided by the NJ Dept of Labor and Workforce Development
- (5) Information unavailable

TOWNSHIP OF BERLIN SCHOOL DISTRICT

Principal Employers
Current Year and Nine Years Ago
Unaudited

		2019			2010 (2)				
Employer (1)	<u>Employees</u>	<u>Rank</u>	Percentage of Total Municipal Employment	<u>Employees</u>	<u>Rank</u>	Percentage of Total Municipal <u>Employment</u>			
Discount Distributors, Inc.	742	1	26.27%	N/A	N/A	N/A			
Walmart Supercenter	250	2	8.85%	N/A	N/A	N/A			
Home Depot	250	3	8.85%	N/A	N/A	N/A			
Sahara Sam's Oasis Water Park	200	4	7.08%	N/A	N/A	N/A			
Shop Rite	183	5	6.48%	N/A	N/A	N/A			
Hillman's Bus Service, Inc.	175	6	6.20%	N/A	N/A	N/A			
Viant	130	7	4.60%	N/A	N/A	N/A			
Resintech	100	8	3.54%	N/A	N/A	N/A			
Order Sons of Italy in America	80	9	2.83%	N/A	N/A	N/A			
Ppmd West Berlin	60	10	2.12%	N/A	N/A	N/A			
	2,170		76.84%						

(1) Source: ReferenceUSA.com(2) The data was not available.

Operating Information
Operating Information
Operating information is intended to provide contextual information about the School District's operations and resources to assist readers in using financial statement information to understand and assess the School District's economic condition. Please refer to the following exhibits for a historical view of the factors and statistics pertinent to the School District's operations.
'

TOWNSHIP OF BERLIN SCHOOL DISTRICT

Full-time Equivalent District Employees by Function/Program
Last Ten Fiscal Years
Unaudited

	Fiscal Year Ended June 30,									
	<u>2019</u>	<u>2018</u>	<u>2017</u>	<u>2016</u>	<u>2015</u>	<u>2014</u>	<u>2013</u>	<u>2012</u>	<u>2011</u>	<u>2010</u>
Function/Program										
Instruction										
Regular	48	48	48	47	46	52	50	55	54	57
Special education	36	36	36	36	33	20	25	21	21	20
Support Services:										
Student & instruction related services	21	21	21	20	20	10	10	10	10	11
School administrative services	5	5	5	5	5	5	5	5	5	5
General and business administrative services	5	5	5	5	5	5	5	5	5	7
Plant operations and maintenance	7	7	7	7	7	7	7	7	10	10
Pupil transportation	6	6	6	6	5	5	7	7	8	7
After School Program	1	1	1	1	1	1	1	2	-	
Total	129.0	129.0	129.0	127.0	122.0	105.0	110.0	112.0	113.0	117.0

Source: District Personnel Records

TOWNSHIP OF BERLIN SCHOOL DISTRICT

Operating Statistics Last Ten Fiscal Years Unaudited

Fiscal <u>Year</u>	Resident Enrollment	Operating Expenditures (1)	Cost Per <u>Pupil</u>	Percentage <u>Change</u>	Teaching Staff (3)	Pupil/Tead Elementary	cher Ratio Middle School	Average Daily Enrollment (ADE) (4)	Average Daily Attendance (ADA) (4)	% Change in Average Daily <u>Enrollment</u>	Student Attendance <u>Percentage</u>
2019	661	\$ 18,006,151.42	\$27,240.77	29.35%	85.0	1:09	1:08	661.0	608.0	7.23%	91.98%
2018	759	15,839,618.07	20,869.06	5.54%	84.0	1:09	1:08	620.0	588.0	-1.32%	94.84%
2017	759	15,984,609.26	21,060.09	13.65%	85.0	1:09	1:08	616.4	580.2	-2.15%	94.13%
2016	779	15,403,151.93	19,772.98	6.71%	83.0	1:09	1:08	628.3	594.2	-0.27%	94.57%
2015	811	15,028,176.71	18,530.43	-2.05%	79.0	1:12	1:09	630.0	607.0	-0.47%	96.35%
2014	764	14,453,877.40	18,918.69	2.08%	72.0	1:12	1:09	633.0	574.0	-2.31%	90.68%
2013	780	14,455,250.06	18,532.37	7.45%	75.0	1:12	1:09	648.0	608.0	0.56%	93.83%
2012	795	13,711,497.00	17,247.17	-3.18%	75.0	1:12	1:09	644.4	609.1	5.59%	94.52%
2011	787	14,019,196.00	17,813.46	0.03%	75.0	1:12	1:09	610.3	573.8	-0.11%	94.02%
2010	801	14,264,695.00	17,808.61	-1.07%	77.0	1:12	1:09	611.0	568.8	4.44%	94.80%

Sources: District records and ASSA

Note: Enrollment based on annual October district count.

(1) Operating expenditures equal total expenditures from Exh. J-4 less debt service and capital outlay.

- (2) Operating expenditures equal total expenditures less debt service and capital outlay
- (3) Teaching staff includes only full-time equivalents of certificated staff.
- (4) Average daily enrollment and average daily attendance are obtained from the School Register Summary (SRS).

TOWNSHIP OF BERLIN SCHOOL DISTRICT

School Building Information Last Ten Fiscal Years Unaudited

	Fiscal Year Ended June 30,									
	<u>2019</u>	<u>2018</u>	<u>2017</u>	<u>2016</u>	<u>2015</u>	<u>2014</u>	<u>2013</u>	<u>2012</u>	<u>2011</u>	<u>2010</u>
District Building Elementary John F. Kennedy Elementary (1965) Square Feet Capacity (students)	51,060	51,060	51,060	51,060	51,060	51,060	51,060	51,060	50,046	50,046
	351	351	351	351	351	351	351	351	351	351
Enrollment	316	316	316	315	313	335	335	298	279	290
Middle Dwight D. Eisenhower Middle School (1968) Square Feet Capacity (students) Enrollment	62,870	62,870	62,870	62,870	62,870	62,870	62,870	62,870	62,315	62,315
	409	409	409	409	409	409	409	409	409	409
	295	295	295	295	266	310	310	342	319	320
Other Central Administration (1968) Square Feet Warehouse (2006) Square Feet	6,750	6,750	6,750	6,750	6,750	6,750	6,750	6,750	6,750	6,750
	1,200	1,200	1,200	1,200	1,200	1,200	1,200	1,200	1,200	1,200

Number of Schools at June 30, 2019

Elementary = 1 Middle School = 1 Senior High School = 0 Other = 2

Source: District Facilities Office

TOWNSHIP OF BERLIN SCHOOL DISTRICT

Schedule of Required Maintenance Last Ten Fiscal Years Unaudited

UNDISTRIBUTED EXPENDITURES - REQUIRED MAINTENANCE FOR SCHOOL FACILITIES 11-000-261-XXX

Fiscal Year Ended June 30,

* School Facilities	Project # (s)	<u>2019</u>	<u>2018</u>	<u>2017</u>	<u>2016</u>	<u>2015</u>	<u>2014</u>	<u>2013</u>	2012	<u>2011</u>	<u>2010</u>
John F. Kennedy Elementary School Dwight D. Eisenhower Middle School	N/A N/A	\$ 81,593.33 89,991.91	\$ 81,593.33 89,991.91	\$ 69,853.27 86,466.54	\$ 59,863.26 80,733.91	\$ 61,949.38 \$ 86,738.04	\$ 60,536.34 \$ 76,275.37	57,944.00 84,274.18	\$ 65,834 88,693	\$ 78,375 69,831	\$ 80,058 103,323
Total School Facilities		171,585.24	171,585.24	156,319.81	140,597.17	148,687.42	136,811.71	142,218.18	154,527	148,206	183,381
Other Facilities	N/A	24,022.73	24,022.73	22,579.56	16,935.77	20,860.23	20,893.59	22,169.34	13,095	49,291	11,617
Grand Total		\$ 195,607.97	\$ 195,607.97	\$ 178,899.37	\$ 157,532.94	\$ 169,547.65	\$ 157,705.30 \$	164,387.52	\$ 167,622	\$ 130,330	\$ 194,998

^{*} School Facilities as defined under EFCFA. (N.J.A.C. 6A:26-1.2 and N.J.A.C. 6A:26A-1.3)

Source: District Records

TOWNSHIP OF BERLIN SCHOOL DISTRICT

Insurance Schedule June 30, 2019 *Unaudited*

		<u>Coverage</u>		<u>Deductible</u>
School Package Policy (1)				
Article I - Property				
Blanket Real and Personal Property - per occurrance	\$	350,000,000.00		\$ 5,000.00
Blanket Extra Expense	•	50,000,000.00		5,000.00
Blanket Valuable Papers and Records		10,000,000.00		5,000.00
Demolition and Increased				
Cost of Construction-per occurance		10,000,000.00		
Fire Department Service Charge		10,000.00		
Arson Reward		10,000.00		
Pollutant Cleanup and Removal		250,000.00		
Sublimits: Flood Zone (SFHA)				
Per occurrence		15,000,000.00	per building	500,000.00
NJSBAIG annual aggregate		15,000,000.00	bldg. contents	500,000.00
Accounts Receivable		250,000.00		
All Other Flood Zones				
Per occurrence/ NJSBAIG annual aggregate		75,000,000.00	per member	10,000.00
Earthquake				
Per occurrence		50,000,000.00		
NJSBAIG annual aggregate		50,000,000.00		
Terrorism				
Per occurrence		1,000,000.00		
NJSBAIG annual aggregate		1,000,000.00		
Article II - Electronic Data Processing				
Blanket Hardware/ Software - per occurrence		110,000.00		1,000.00
Blanket Extra Expense		included		,
Coverage Extensions:				
Transit		25,000.00		
Loss of Income		10,000.00		
Terrorism	ind	cluded in property		
Flood		1,000,000.00		
Flood Deductibles				
Zones A&V				500,000.00
All Other Zones				10,000.00
Article III - Equipment Breakdown				
Combined Single Limit per Accident for Property				
Damage and Business Income		100,000,000.00		5,000.00
Sublimits:		100,000,000.00		0,000.00
Property Damage		Included		
Off Premises Property Damage		100,000.00		
Business Income		Included		
Extra Expense		10,000,000.00		12 hours
Service Interruption		10,000,000.00		
Perishable Goods		500,000.00		
Data Restoration		100,000.00		
		,		(Continued)
				, ,,

TOWNSHIP OF BERLIN SCHOOL DISTRICT

Insurance Schedule June 30, 2019 *Unaudited*

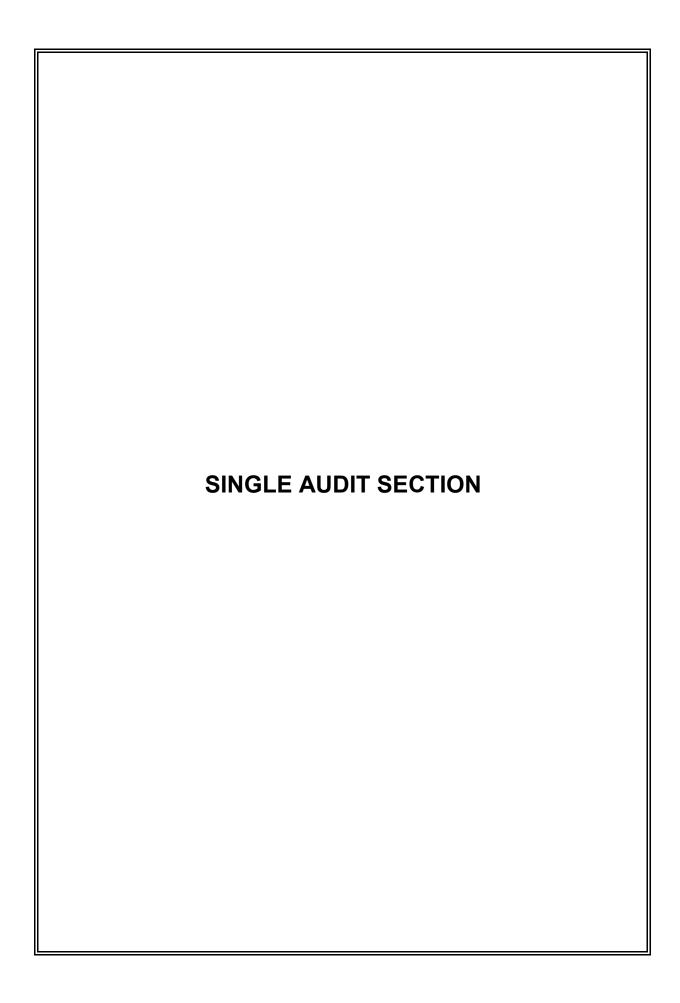
	<u>Coverage</u>		<u>D</u> 6	eductible
School Package Policy (1) (Continued) Article III - Equipment Breakdown (Continued) Contingent Business Income Demolition Ordinance of Law Expediting Expenses Hazardous Substances Newly Acquired Locations (120 days notice) Terrorism Interruption of service waiting period 24 hours	\$ 100,000.00 1,000,000.00 1,000,000.00 500,000.00 500,000.00 250,000.00 Included		60 (days
<u>Article IV - Crime</u> Public Employee Dishonesty with Faithful Performance	50,000.00		\$	500.00
Theft, Disappearance and Destruction - Loss of	00,000.00		Ψ	000.00
Money & Securities On or Off Premises Theft, Disappearance and Destruction - Money	10,000.00			500.00
Orders & Counterfeit Paper Currency	10,000.00			500.00
Forgery or Alteration	100,000.00			500.00
Computer Fraud	100,000.00			500.00
Pubic Official Bonds				
Treasurer	225,000.00			
Board Secretary	250,000.00			
Article V - Comprehensive General Liability				
Bodily Injury and Property Damage - Single Limit	6,000,000.00			
Bodily Injury frm Products and Completed Operations	6,000,000.00			
Sexual Abuse				
Per Occurrence	6,000,000.00			
Annual NJSBAIG Aggregate	17,000,000.00			
Personal Injury and Advertising Injury				
Per Occurrence	6,000,000.00			
Annual Aggregate	6,000,000.00	F 0 - :		4 000 00
Employee Benefits Liability - Per Occurrence/Annual	6,000,000.00	Each Claim		1,000.00
Premises Medical Payments Terrorism - Per Occurrences/Annual NJSBAIG	5,000.00			
Terrorism - Per Occurrences/Armuai NJSbAlG	1,000,000.00			
Article VI - Automobile Combined Single Limit for Bodily Injury and				
Property Damage - Any Auto - Per accident	6,000,000.00			1,000.00
Uninsured/ Underinsured Motorists	-,3,000.30			,
Private Passenger Auto Combined Single Limit	1,000,000.00			
All Other Vehicles	,,			
Bodily Injury per person	15,000.00			
Bodily Injury per accident	30,000.00			
Property Damage per accident	5,000.00			
	•		(C	Continued)
				•

TOWNSHIP OF BERLIN SCHOOL DISTRICT

Insurance Schedule June 30, 2019 *Unaudited*

	<u>Coverage</u>	<u>Deductible</u>
School Package Policy (1) (Continued)		
Article VI - Automobile (Continued)		
Personal Injury Protection (Including Pedestrians)	\$ 250,000.00	
Medical Payments		
Private Passenger Vehicles	10,000.00	
All Other Vehicles	5,000.00	
Terrorism - Per Occurrence/ Annual NJSBAIG	1,000,000.00	
Errors and Omissions (1)		
Coverage A	5,000,000.00	\$ 5,000.00
Coverage B	, ,	
Each Claim	100,000.00	5,000.00
Each Policy Period	300,000.00	·
Workers' Compensation (1)		
Bodily Injury by Accident	2,000,000.00	
Bodily Injury by Disease	_,,,,,,,,,,,,,,,	
Each Employee	2,000,000.00	
Aggregate limit	2,000,000.00	
Student Accident Insurance (2)	1,000,000.00	
Catastrophic Injury	500,000.00	
Surety Bonds (1)		
Treasurer	225,000.00	
Board Secretary	250,000.00	
Board Coordiary	200,000.00	
(1) New Jersey School Boards Insurance Group (2) Markel Insurance		

Source: District Records





REPORT ON COMPLIANCE FOR EACH MAJOR PROGRAM AND REPORT ON INTERNAL CONTROL OVER COMPLIANCE REQUIRED BY STATE OF NEW JERSEY CIRCULAR 15-08-OMB

INDEPENDENT AUDITOR'S REPORT

The Honorable President and Members of the Board of Education Berlin Township School District West Berlin, New Jersey 08091

Report on Compliance for Each Major State Program

We have audited the Township of Berlin School District's, in the County of Camden, State of New Jersey, compliance with the types of compliance requirements described in the *New Jersey State Grant Compliance Supplement* that could have a direct and material effect on each of the School District's major state programs for the fiscal year ended June 30, 2019. The School District's major state programs are identified in the *Summary of Auditor's Results* section of the accompanying *Schedule of Findings and Questioned Costs*.

Management's Responsibility

Management is responsible for compliance with state statutes, regulations, and the terms and conditions of its state awards applicable to its state programs.

Auditor's Responsibility

Our responsibility is to express an opinion on compliance for each of the School District's major state programs based on our audit of the types of compliance requirements referred to above. We conducted our audit of compliance in accordance with auditing standards generally accepted in the United States of America; the standards applicable to financial audits contained in *Government Auditing Standards*, issued by the Comptroller General of the United States; audit requirements as prescribed by the Office of School Finance, Department of Education, State of New Jersey; and State of New Jersey Circular 15-08-OMB, *Single Audit Policy for Recipients of Federal Grants, State Grants and State Aid.* Those standards and State of New Jersey Circular 15-08-OMB, require that we plan and perform the audit to obtain reasonable assurance about whether noncompliance with the types of compliance requirements referred to above that could have a direct and material effect on a major state program occurred. An audit includes examining, on a test basis, evidence about the Township of Berlin School District's, in the County of Camden, State of New Jersey, compliance with those requirements and performing such other procedures as we considered necessary in the circumstances.

We believe that our audit provides a reasonable basis for our opinion on compliance for each major state program. However, our audit does not provide a legal determination of the School District's compliance.

Opinion on Each Major State Program

In our opinion, the Township of Berlin School District, in the County of Camden, State of New Jersey, complied, in all material respects, with the types of compliance requirements referred to above that could have a direct and material effect on each of its major state programs for the fiscal year ended June 30, 2019.

Report on Internal Control Over Compliance

Management of the Township of Berlin School District, in the County of Camden, State of New Jersey, is responsible for establishing and maintaining effective internal control over compliance with the types of compliance requirements referred to above. In planning and performing our audit of compliance, we considered the School District's internal control over compliance with the types of requirements that could have a direct and material effect on each major state program to determine the auditing procedures that are appropriate in the circumstances for the purpose of expressing an opinion on compliance for each major state program and to test and report on internal control over compliance in accordance with State of New Jersey Circular 15-08-OMB, but not for the purpose of expressing an opinion on the effectiveness of internal control over compliance. Accordingly, we do not express an opinion on the effectiveness of the School District's internal control over compliance.

A deficiency in internal control over compliance exists when the design or operation of a control over compliance does not allow management or employees, in the normal course of performing their assigned functions, to prevent, or detect and correct, noncompliance with a type of compliance requirement of a state program on a timely basis. A material weakness in internal control over compliance is a deficiency, or combination of deficiencies, in internal control over compliance, such that there is a reasonable possibility that material noncompliance with a type of compliance requirement of a state program will not be prevented, or detected and corrected, on a timely basis. A significant deficiency in internal control over compliance is a deficiency, or a combination of deficiencies, in internal control over compliance with a type of compliance requirement of a state program that is less severe than a material weakness in internal control over compliance, yet important enough to merit attention by those charged with governance.

Our consideration of internal control over compliance was for the limited purpose described in the first paragraph of this section and was not designed to identify all deficiencies in internal control over compliance that might be material weaknesses or significant deficiencies. We did not identify any deficiencies in internal control over compliance that we consider to be material weaknesses. However, material weaknesses may exist that have not been identified.

The purpose of this report on internal control over compliance is solely to describe the scope of our testing of internal control over compliance and the results of that testing based on the requirements of State of New Jersey Circular 15-08-OMB. Accordingly, this report is not suitable for any other purpose.

Respectfully submitted,

BOWMAN & COMPANY LLP Certified Public Accountants

& Consultants

Michael D. Cesaro Certified Public Accountant

Public School Accountant No. CS 01191

lich Do Cerans

twam Company HP

Voorhees, New Jersey December 19, 2019

TOWNSHIP OF BERLIN SCHOOL DISTRICT

Schedule of Expenditures of Federal Awards, Schedule A For the Fiscal Year Ended June 30, 2019

Federal Grantor/ Pass-through Grantor/Program Title	Federal CFDA <u>Number</u>	Federal FAIN <u>Number</u>	Pass-Through Entity Identifying <u>Number</u>	Program or Award <u>Amount</u>	<u>Grant</u> <u>From</u>	Period To	Balance June 30, 2018	Carryover/ Walkover <u>Amount</u>
U.S. Department of Agriculture Passed-through State Department of Education: Child Nutrition Cluster: Non-Cash Assistance (Food Distribution): National School Lunch Program - Commodities (Noncash)	10.555	191NJ304N1099	N/A S	\$ 24,807.69	7/1/18	6/30/19		
Non-Cash Assistance Subtotal								
Cash Assistance: School Breakfast Program School Breakfast Program National School Lunch Program National School Lunch Program	10.553 10.553 10.555 10.555	181NJ304N1099 191NJ304N1099 181NJ304N1099 191NJ304N1099	N/A N/A N/A N/A	29,428.82 22,597.97 119,441.78 101,847.86	7/1/17 7/1/18 7/1/17 7/1/18	6/30/18 6/30/19 6/30/18 6/30/19	\$ (2,876.61) (10,437.69)	
Cash Assistance Subtotal							(13,314.30)	
Total Enterprise Fund							(13,314.30)	-
U.S. Department of Health and Human Services Passed-through State Department of Education: General Fund: Medical Assisstance Program (SEMI) Cluster	93.778	1905NJ5MAP	N/A	28,169.13	7/1/18	6/30/19		
U.S. Department of Education Passed-through State Department of Education: E.S.S.A.:								
Grants to Local Educational Agencies (Title I) Grants to Local Educational Agencies (Title I)	84.010 84.010	S010A170030 S010A180030	ESSA034018 ESSA034019	188,009.00 189,979.00	7/1/17 7/1/18	6/30/18 6/30/19	(139,397.43)	
Total Grants to Local Educational Agenicues (Title I)							(139,397.43)	
Supporting Effective Instruction (Title II) Supporting Effective Instruction (Title II)	84.367 84.367	S367A180029 S367A180029	ESSA034018 ESSA034019	51,234.00 42,644.00	7/1/17 7/1/18	6/30/18 6/30/19	(72,073.04)	
Total Supporting Effective Instruction (Title II)							(72,073.04)	
Student Support and Academic Enrichment (Title IV) Student Support and Academic Enrichment (Title IV)	84.424 84.424	S424A180031 S424A190031	ESSA034018 ESSA034019	10,000.00 15,882.00	7/1/17 7/1/18	6/30/18 6/30/19	(5,490.00)	
Total Student Support and Academic Enrichment (Title IV)							(5,490.00)	-
Total Every Student Succeds Act (ESSA)							(216,960.47)	-
Individuals with Disabilities - States Grant (I.D.E.A.) Cluster: Special Education Grants to States (I.D.E.A. Basic) Special Education Grants to States (I.D.E.A. Basic) Special Education Preschool Grants (I.D.E.A. Preschool) Special Education Preschool Grants (I.D.E.A. Preschool) Special Education Preschool Grants (I.D.E.A. Preschool)	84.027 84.027 84.173 84.173 84.173	H027A170030 H027A170030 H173A180030 H173A180030 H173A180030	FT034018 FT034019 PS034017 PS034018 PS034019	145,450.00 146,668.00 7,022.00 6,275.00 6,479.00	7/1/17 7/1/18 7/1/16 7/1/17 7/1/18	6/30/18 6/30/19 6/30/17 6/30/18 6/30/19	(152,633.94) 340.68 (6,207.84)	
Total Individuals with Disabilities - States Grant (I.D.E.A.) Cluster							(158,501.10)	-
Total U.S. Department of Education							(375,461.57)	
Total Special Revenue Fund							(375,461.57)	
Total Federal Financial Assistance							\$ (388,775.87)	

The accompanying Notes to the Financial Statements and Notes to the Schedules of Expenditures of Federal Awards and State Financial Assistance are an integral part of this schedule.

These funds were not audited in accordance with the Uniform Guidance since the total of all grant award expenditures were less than \$750,000.

⁽a) See note 5 to Notes to the Schedules of Expenditures of Federal Awards and State Financial Assistance.

	В	ugetary Expend	ditures				Dele	1 20. 0	1040
Cash <u>Received</u>	Pass-Through <u>Funds</u>	Direct <u>Funds</u>	Total Budgetary <u>Expenditures</u>	Passed- Through to <u>Subrecipients</u>	Adjustments (a)	Repayment of Prior Years' <u>Balances</u>	Accounts Receivable	uce at June 30, 2 Unearned Revenue	Due to <u>Grantor</u>
\$ 24,807.69 24,807.69	\$ (24,807.69) (24,807.69)	-						-	
2,876.61 18,334.63 10,437.69 83,691.03	(22,597.97) (101,847.86)								
115,339.96 140,147.65	(124,445.83)	-	(124,445.83)				(22,420.17)	-	
28,169.13	(28,169.13)	<u>-</u>	(28,169.13)	<u>-</u>					
139,398.00 73,627.00	(189,945.62)		(189,945.62)		\$ (0.57)		(116,318.62)		
213,025.00	(189,945.62)		(189,945.62)		(0.57)		(116,318.62)	<u>-</u>	
49,069.00	(23,775.09)		(23,775.09)		12,762.49		(10,241.55) (23,775.09)		
49,069.00	(23,775.09)		(23,775.09)		12,762.49		(34,016.64)	-	
5,490.00 3,400.00	(9,209.47)		(9,209.47)				(5,809.47)		
8,890.00	(9,209.47)		(9,209.47)				(5,809.47)	-	
270,984.00	(222,930.18)		(222,930.18)		12,761.92		(156,144.73)	-	
152,634.00 85,229.00	(146,668.00)		(146,668.00)		(0.06)		(61,439.00)		\$ 340.68
6,208.00 4,898.00	(6,479.00)		(6,479.00)		(0.16)		(1,581.00)		
248,969.00	(153,147.00)		(153,147.00)		(0.22)		(63,020.00)		340.68
519,953.00	(376,077.18)		(376,077.18)		12,761.70		(219,164.73)		340.68
519,953.00	(376,077.18)		(376,077.18)		12,761.70		(219,164.73)		340.68
\$ 688,269.78	\$ (553,499.83)	-	\$ (553,499.83)		\$ 12,761.70		\$ (241,584.90)	-	\$ 340.68

TOWNSHIP OF BERLIN SCHOOL DISTRICT
Schedule of Expenditures of State Financial Assistance, Schedule B
For the Fiscal Year Ended June 30, 2019

					Balance at Jur	ne 30, 2018	
					Unearned		
State Grantor/ Program Title	Grant or State Project <u>Number</u>	Program or Award <u>Amount</u>	Local Share	Grant Period From To	Revenue / Accounts Receivable	Due to Grantor	Carryover/ Walkover <u>Amount</u>
General Fund:							
New Jersey Department of Education: Current Expense:							
State Aid - Public Cluster Equalization Aid	18-495-034-5120-078	\$ 4,507,657.00		7/1/2017 6/30/2018	¢ (434 118 20)		
Equalization Aid Equalization Aid Special Education Categorical Aid	19-495-034-5120-078 18-495-034-5120-089	4,507,657.00 446,997.00		7/1/2018 6/30/2019 7/1/2017 6/30/2018	(43,048.87)		
Special Education Categorical Aid Security Aid	19-495-034-5120-089 18-495-034-5120-084	448,106.00 133,463.00		7/1/2018 6/30/2019 7/1/2017 6/30/2018	(12,853.40)		
Security Aid Security Aid School Choice Aid	19-495-034-5120-084 18-495-034-5120-068	208,615.00 392,732.00		7/1/2017 6/30/2019 7/1/2017 6/30/2019 7/1/2017 6/30/2018	(37,822.78)		
School Choice Aid School Choice Aid Additional Adjustment Aid	19-495-034-5120-068 18-495-034-5120-085	460,835.00 136,391.00		7/1/2017 6/30/2018 7/1/2018 6/30/2019 7/1/2017 6/30/2018	(13,135.39)		
PARCC Readiness Aid Per Pupil Growth Aid	18-495-034-5120-098 18-495-034-5120-097	7,590.00 7,590.00		7/1/2017 6/30/2018 7/1/2017 6/30/2018 7/1/2017 6/30/2018	(730.97) (730.97)		
Professional Learning Community Aid Host District Support Aid	18-495-034-5120-097 18-495-034-5120-101 18-495-034-5120-102	8,180.00 1,429.00		7/1/2017 6/30/2018 7/1/2017 6/30/2018 7/1/2017 6/30/2018	(787.79) (137.62)		
Total State Aid - Public Cluster	10-493-034-3120-102	1,429.00		7/1/2017 0/30/2016	(543,365.99)		
Other State Aid - Extraordinary Aid	18-495-034-5120-044	41,513.00		7/1/2017 6/30/2018	(41,513.00)		
Other State Aid - Extraordinary Aid	19-495-034-5120-044	47,331.00		7/1/2018 6/30/2019	(41,010.00)		
Total Other State Aid - Extraordinary Aid					(41,513.00)		
Transportation Aid: Categorical Transportation Aid	18-495-034-5120-014	53,122.00		7/1/2017 6/30/2018	(5,116.01)		
Categorical Transportation Aid Other State Aid - Nonpublic School Transportation Aid	19-495-034-5120-014 18-495-034-5120-014	270,602.00 3,480.00		7/1/2018 6/30/2019 7/1/2017 6/30/2018	(3,480.00)		
Other State Aid - Nonpublic School Transportation Aid	19-495-034-5120-014	1,160.00		7/1/2018 6/30/2019			
Total Transportation Aid					(8,596.01)		
Reimbursed T.P.A.F. Social Security Contributions	19-495-034-5095-003	467,948.93		7/1/2018 6/30/2019			
On-Behalf T.P.A.F. Pension Contributions - Post-Retirement Medical (non-budgeted)	495-034-5094-001	481,598.00		7/1/2018 6/30/2019			
On-Behalf T.P.A.F. Pension Contributions - Normal Cost (non-budgeted) On-Behalf T.P.A.F. Non-contributory Insurance	495-034-5094-002 495-034-5094-004	1,039,958.00 21,769.00		7/1/2018 6/30/2019 7/1/2018 6/30/2019			
On-Behalf T.P.A.F. Pension Contributions - Long-Term Disability Insurance (non-budgeted)	495-034-5094-004	1,180.00		7/1/2018 6/30/2019			
Total On-Behalf TPAF Pension Contributions (non-budgeted)		,			_	_	
Total General Fund					(593,475.00)		
Special Revenue Fund:							
New Jersey Department of Education: School to Watch	Unknown	3,000.00		7/1/2009 6/30/2012	5,032.13		
Preschool Education Aid Preschool Education Aid	18-495-034-5120-086 19-495-034-5120-086	38,490.00 35,163.00		7/1/2017 6/30/2018 7/1/2018 6/30/2019	(3,849.00)		
Total Special Revenue Fund					1,183.13		
Enterprise Fund:							
New Jersey Department of Agriculture	10 100 010 2250 022	2 660 06		7/1/2017 6/30/2018	(224.46)		
State School Lunch Program State School Lunch Program	18-100-010-3350-023 19-100-010-3350-023	2,660.96 2,284.99		7/1/2017 6/30/2018 7/1/2018 6/30/2019	(231.46)		
Total Enterprise Fund					(231.46)		
Debt Service Fund:							
Debt Service Aid, Type II	19-495-034-5120-075	69,088.00		7/1/2018 6/30/2019			
Capital Projects Fund:							
New Jersey Economic Development Authority: SDA Educational Facilities Construction							
and Financing Act - Section 15: Eisenhower Middle School	0340-030-09-1001	1 735 794 00	\$ 1 708 333 00	7/1/2009 6/30/2012	(196,591.52)		
Kennedy Elementary School	0340-050-09-1002	1,510,412.00		7/1/2009 6/30/2012			
Total Capital Projects Fund					(334,059.22)		
Total State Financial Assistance					\$ (926,582.55)		
Less: State Financial Assistance not subject to Calculation for Major Progra	m Determination for Sta	te Single Audit:					
General Fund (Non-Cash Assistance):							
New Jersey Department of the Treasury: On-Behalf T.P.A.F. Pension Contributions - Post-Retirement							
Medical (non-budgeted) On-Behalf T.P.A.F. Pension Contributions - Normal Cost (non-budgeted)	495-034-5094-001 495-034-5094-003	481,598.00 1,039,958.00		7/1/2018 6/30/2019 7/1/2018 6/30/2019			
On-Behalf T.P.A.F. Non-contributory Insurance On-Behalf T.P.A.F. Pension Contributions - Long-Term Disability	495-034-5094-004	21,769.00		7/1/2018 6/30/2019			
Insurance (non-budgeted)	495-034-5094-002	1,180.00		7/1/2018 6/30/2019			
Total General Fund (Non-Cash Assistance)							

(a) - see note 5 to the schedules of expenditures of federal awards and state financial assistance

Total State Financial Assistance

The accompanying Notes to Financial Statements and Notes to the Schedules of Expenditures of Federal Awards and State Financial Assistance are an integral part of this schedule.

					Bal	lance at June 30, 20	19	Memo		
Cash <u>Received</u>	Total Budgetary <u>Expenditures</u>	Passed- Through to <u>Subrecipients</u>	Adjustments (a)	Repayment of Prior Years' <u>Balances</u>	Accounts <u>Receivable</u>	Unearned <u>Revenue</u>	Due to <u>Grantor</u>	Budgetary Receivable June 30, 2019	Cumulative Total Expenditures	
434,118.20 4,073,656.24 43,048.87 404,962.00 12,853.40 188,529.38 37,822.78	\$ (4,507,657.00) (448,106.00) (208,615.00)				\$ (434,000.76) (43,144.00) (20,085.62)			\$ (434,000.76) (43,144.00) (20,085.62)	\$ 4,507,657, 4,507,657, 446,997, 448,106, 133,463, 208,615, 392,732.	
416,465.44 13,135.39 730.97 730.97 787.79 137.62	(460,835.00)				(44,369.56)			(44,369.56)	392,732 460,835. 136,391. 7,590. 7,590. 8,180. 1,429.	
5,626,979.05	(5,625,213.00)				(541,599.94)			(541,599.94)	11,267,242.	
41,513.00	(47,331.00)				(47,331.00)				41,513. 47,331.	
41,513.00	(47,331.00)				(47,331.00)				88,844	
5,116.01 244,548.22 3,480.00	(270,602.00)				(26,053.78) (1,160.00)			(26,053.78)	53,122 270,602 3,480 1,160	
253,144.23	(271,762.00)		_				=	(26,053.78)	328,364	
445,998.32	(467,948.93)				(21,950.61)				467,948	
481,598.00 1,039,958.00 21,769.00	(481,598.00) (1,039,958.00) (21,769.00)								481,598 1,039,958 21,769	
1,180.00	(1,180.00)								1,180	
1,544,505.00	(1,544,505.00)							· 	1,544,505	
7,912,139.60	(7,956,759.93)	-			(638,095.33)	-		(567,653.72)	13,696,903	
3.849.00						\$ 5,032.13			38,490	
31,646.70	(35,163.00)				(3,516.30)			(3,516.30)	35,163	
35,495.70	(35,163.00)	-	-	<u> </u>	(3,516.30)	5,032.13		(3,516.30)	73,653	
231.46 1,881.39	(2,284.99)				(403.60)				2,660 2,284	
2,112.85	(2,284.99)				(403.60)			-	4,945	
69,088.00	(69,088.00)							-	69,088	
					(196,591.52) (137,467.70)				2,645,135 2,363,751	
	-				(334,059.22)		_	-	5,008,887	
8,018,836.15	(8,063,295.92)				\$ (976,074.45)	\$ 5,032.13	_	\$ (571,170.02)	\$ 18,853,477	

481,598.00 1,039,958.00 21,769.00 1,180.00 1,544,505.00 (6,518,790.92)

TOWNSHIP OF BERLIN SCHOOL DISTRICT

Notes to Schedules of Expenditures of Federal Awards and State Financial Assistance For the Fiscal Year Ended June 30, 2019

Note 1: BASIS OF PRESENTATION

The accompanying schedules of expenditures of federal awards and state financial assistance ("the schedules") include federal and state award activity of the Township of Berlin School District (hereafter referred to as the "School District"). The School District is defined in note 1 to the School District's basic financial statements. The information in these schedules is presented in accordance with the requirements of Title 2 U.S. Code of Federal Regulations (CFR) Part 200, *Uniform Administrative Requirements, Cost Principles, and Audit Requirements for Federal Awards* (Uniform Guidance) and State of New Jersey Circular 15-08-OMB, *Single Audit Policy for Recipients of Federal Grants, State Grants and State Aid.* All federal and state awards received directly from federal and state agencies, as well as federal awards and state financial assistance passed through other government agencies, are included on the schedules. Because these schedules present only a selected portion of the operations of the School District, it is not intended to and does not present the financial position and changes in operations of the School District.

Note 2: SUMMARY OF SIGNIFICANT ACCOUNTING POLICIES

The accompanying schedules are presented using the budgetary basis of accounting, with the following exceptions: programs recorded in the capital projects fund are presented on the modified accrual basis of accounting and programs recorded in the enterprise fund are presented using the accrual basis of accounting. These bases of accounting are described in note 1 to the School District's basic financial statements. Such expenditures are recognized following, as applicable, either the cost principles contained in Title 2 U.S. Code of Federal Regulations (CFR) Part 200, *Uniform Administrative Requirements, Cost Principles, and Audit Requirements for Federal Awards*, or State of New Jersey Circular 15-08-OMB, *Single Audit Policy for Recipients of Federal Grants, State Grants and State Aid*, wherein certain types of expenditures are not allowed or are limited as to reimbursement.

Note 3: RELATIONSHIP TO BASIC FINANCIAL STATEMENTS

The basic financial statements present the general fund and special revenue fund and proprietary fund (enterprise fund – food service) and capital projects fund on a GAAP basis. Budgetary comparison statements or schedules (RSI) are presented for the general fund and special revenue fund to demonstrate finance-related legal compliance in which certain revenue is permitted by law or grant agreement to be recognized in the audit year, whereas for GAAP reporting, revenue is not recognized until the subsequent year or when expenditures have been made.

The general fund is presented in the accompanying schedules on the modified accrual basis with the exception of the revenue recognition of the one or more deferred June state aid payments in the current budget year, which is mandated pursuant to N.J.S.A. 18A:22-44.2. For GAAP purposes, payments are not recognized until the subsequent budget year due to the State deferral and recording of the one or more June state aid payments in the subsequent year. The special revenue fund is presented in the accompanying schedules on the budgetary basis which recognizes encumbrances as expenditures and also recognizes the related revenues, whereas the GAAP basis does not. The special revenue fund also recognizes the one or more June state aid payments in the current budget year, consistent with N.J.S.A. 18A:22-44.2. The capital projects fund is presented in the accompanying schedules on the modified accrual basis of accounting.

Note 3: RELATIONSHIP TO BASIC FINANCIAL STATEMENTS (CONT'D)

The net adjustment to reconcile from the budgetary basis to the GAAP basis is (\$19,171.70) for the general fund and \$18,762.79 for the special revenue fund. See exhibit C-3, notes to required supplementary information, for a reconciliation of the budgetary basis to the modified accrual basis of accounting for the general and special revenue funds.

Awards and financial assistance expenditures reported in the School District's basic financial statements on a GAAP basis are presented as follows:

<u>Fund</u>	<u>Federal</u>	<u>State</u>		<u>Total</u>
General	\$ 28,169.13	\$ 7,937,588.23	\$	7,965,757.36
Special Revenue	394,507.27	35,495.70		430,002.97
Debt Service	-	69,088.00		69,088.00
Food Service	149,253.52	2,284.99		151,538.51
GAAP Basis Revenues	 571,929.92	8,044,456.92		8,616,386.84
GAAP Adjustments:	 		-	
State Aid Payments	-	18,839.00		18,839.00
Encumbrances	(18,430.09)	-		(18,430.09)
Preschool Education Aid Carryover	 <u> </u>	 -		
	(18,430.09)	18,839.00		408.91
Total Awards and Financial Assistance Expended	\$ 553,499.83	\$ 8,063,295.92	\$	8,616,795.75

Note 4: RELATIONSHIP TO FEDERAL AND STATE FINANCIAL REPORTS

Amounts reported in the accompanying schedules agree with the amounts reported in the related federal and state financial reports.

Note 5: ADJUSTMENTS

Amounts reported in the column entitled "adjustments" represent cancellations of prior year receivables and rounding differences.

Note 6: REIMBURSED AND ON-BEHALF PAYMENTS

During the fiscal year ended June 30, 2019, the School District was the recipient of federal and state assistance that represented either a reimbursement to the School District or payments made on-behalf of the School District. Revenues and expenditures reported under the federal food distribution program represent the current year value received and the current year distribution, respectively, of Americangrown United States Department of Agriculture foods utilized in the School District's food service program. TPAF Social Security Contributions represents the amount reimbursed by the State for the employer's share of social security contributions for TPAF members for the fiscal year. Lastly, the School District has recognized as revenues and expenditures on-behalf payments made by the State for normal costs, non-contributory insurance, and post-retirement medical costs, and long-term disability insurance related to TPAF members.

Note 7: MAJOR PROGRAMS

Major programs are identified in the Summary of Auditor's Results section of the Schedule of Findings and Questioned Costs.

TOWNSHIP OF BERLIN SCHOOL DISTRICT

Schedule of Findings and Questioned Costs For the Fiscal Year Ended June 30, 2019

Section 1- Summary of Auditor's Results

Financial Statements			
Type of auditor's report issued			Unmodified
Internal control over financial reporting:			
Material weakness(es) identified?			yes <u>X</u> no
Significant deficiency(ies) identified?			yes X none reported
Noncompliance material to financial statements	noted?		yes X no
Federal Awards Not Applicable.			
Internal control over major programs:			
Material weakness(es) identified?			yesno
Significant deficiency(ies) identified?			yes none reported
Type of auditor's report issued on compliance for	or major programs		
Any audit findings disclosed that are required to with Section 516 of Title 2 U.S. Code of Fed Uniform Administrative Requirements, Cost Requirements for Federal Awards (Uniform	leral Regulations Part 200, Principles, and Audit		yes no
Identification of major programs:			
CFDA Number(s)	FAIN Number(s)	Name of Federal Pr	ogram or Cluster
Dollar threshold used to determine Type A prog	yrams		\$
Auditee qualified as low-risk auditee?			yes no

TOWNSHIP OF BERLIN SCHOOL DISTRICT

Schedule of Findings and Questioned Costs For the Fiscal Year Ended June 30, 2019

Section 1- Summary of Auditor's Results (Cont'd)					
State Financial Assistance					
Internal control over major programs:					
Material weakness(es) identified?		yes X_no			
Significant deficiency(ies) identified?		yes X_non	e reported		
Type of auditor's report issued on compliance for major	programs	Unmodifie	ed		
Any audit findings disclosed that are required to be repo accordance with New Jersey Circular 15-08-OMB?	orted in	yes X_no			
Identification of major programs:					
GMIS Number(s)	Name of State Program				
	State Aid Public Cluster:		-		
495-034-5120-078	Equalization Aid		_		
495-034-5120-089	Special Education Categorical Aid				
495-034-5120-084	Security Aid		_		
495-034-5120-068	School Choice Aid				
495-034-5095-003	Reimbursed T.P.A.F. Social Security Contributions				
Dollar threshold used to determine Type A programs		\$ 7	750,000.00		
Auditee qualified as low-risk auditee?		X yes no			

TOWNSHIP OF BERLIN SCHOOL DISTRICT

Schedule of Findings and Questioned Costs For the Fiscal Year Ended June 30, 2019

Section 2- Schedule of Financial Statement Findings

This section identifies the significant deficiencies, material weaknesses, and instances of noncompliance related to the financial statements that are required to be reported in accordance with *Government Auditing Standards* and with audit requirements as prescribed by the Office of School Finance, Department of Education, State of New Jersey.

None.

TOWNSHIP OF BERLIN SCHOOL DISTRICT

Schedule of Findings and Questioned Costs For the Fiscal Year Ended June 30, 2019

Section 3- Schedule of Federal Award Findings and Questioned Costs

This section identifies the significant deficiencies, material weaknesses, and instances of noncompliance, including questioned costs, related to the audit of major Federal programs, as required by Title 2 U.S. Code of Federal Regulations Part 200, *Uniform Administrative Requirements, Cost Principles, and Audit Requirements for Federal Awards* (Uniform Guidance).

Not applicable.

TOWNSHIP OF BERLIN SCHOOL DISTRICT

Schedule of Findings and Questioned Costs For the Fiscal Year Ended June 30, 2019

Section 4- Schedule of State Financial Assistance Findings and Questioned Costs

This section identifies the significant deficiencies, material weaknesses, and instances of noncompliance, including questioned costs, related to the audit of major State programs, as required by State of New Jersey Circular 15-08-OMB.

None.

TOWNSHIP OF BERLIN SCHOOL DISTRICT

Summary Schedule of Prior Year Audit Findings and Questioned Costs as Prepared by Management

This section identifies the status of prior year findings related to the financial statements and federal awards and state financial assistance that are required to be reported in accordance with *Government Auditing Standards*, Title 2 U.S. Code of Federal Regulations Part 200, *Uniform Administrative Requirements, Cost Principles, and Audit Requirements for Federal Awards* (Uniform Guidance), and State of New Jersey Circular 15-08-OMB.

FINANCIAL STATEMENT FINDINGS

None.

FEDERAL AWARDS

Not applicable.

STATE FINANCIAL ASSISTANCE PROGRAMS

None.