COMPREHENSIVE ANNUAL FINANCIAL REPORT OF THE COLLEGE ACHIEVE PATERSON CHARTER SCHOOL OF NEW JERSEY FOR THE FISCAL PERIOD ENDED JUNE 30, 2020

COLLEGE ACHIEVE PATERSON CHARTER SCHOOL JUNE 30, 2020 TABLE OF CONTENTS

INTRODUCTORY SECTION	
Letter of Transmittal	
Roster of Trustees and Officers	5
Consultants and Advisors	6
FINANCIAL SECTION	

Independent Auditor's Report on General Purpose Financial Statements and Supplementary Schedule	
of Expenditures of Federal Awards and State Financial Assistance	7
Required Supplementary Information - Part I	
Management's Discussion and Analysis	10

Basic Financial Statements:

A. School-wide Financial Statements

A-1	Statement of Net Position	20
A-2	Statement of Activities	21

B. Fund Financial Statements:

Governmental Funds:		
R-1	1 Balance Sheet	

B-2	Statement of Revenues, Expenditures and Changes in Fund Balances
B_{-3}	Reconciliation of the Statement of Revenues, Expenditures, and Changes

	in Fund Balances o	f Governmental	Funds to the S	Statement of A	ctivities
Pror	orietary Funds:				

101	yiicui y i uiius.	
B-4	Statement of Net Position	.25
B-5	Statement of Revenues, Expenses, and Changes in Fund Net Position	.26

D-J	Statement of Revenues, Expenses, and Changes in Fund Net Position20
B-6	Statement of Cash Flows

B-7	Statement of Fiduciary Net Position – Not Applicable	28
R-8	Statement of Changes in Fiduciary Net Position – Not Applicable	20

Notes to Financial Statements	 30

Required Supplementary Information - Part II

C. Budgetary Comparison Schedules:

C-1	Budgetary Comparison Schedule General Fund	64
C-2	Budgetary Comparison Schedule Special Revenue Fund	67

COLLEGE ACHIEVE PATERSON CHARTER SCHOOL JUNE 30, 2020 TABLE OF CONTENTS

Note	es to Required Supplementary Information:	
C-3	Budget to GAAP Reconciliation	69
Req	uired Supplementary Information - Part III	
L. S	Schedules Related to Accounting and Reporting for Pensions (GASB 68):	
L-1	Schedule of the Charter School's Proportionate Share of the	
	Net Pension Liability-PERS	
	Schedule of Charter School Contributions – PERS	71
L-3	Schedule of the Charter School Proportionate Share of the Net Pension Liability-TPAF – Not Applicable	72
L-4	Notes to Required Supplementary Information Pension Schedules	
	Schedule of Changes in the State's Total OPEB Liability and Related Ratios	
Oth	er Supplementary Information	
E. S	Special Revenue Fund:	
E-1	Combining Schedule of Program Revenues and Expenditures, Special Revenue Fund - Budgetary Basis	75
G. 1	Proprietary Funds:	
Ente	erprise Fund:	
	Combining Statement of Net Position	76
	Combining Statement of Revenues, Expenses and Changes in Fund Net Position	
G-3	Combining Statement of Cash Flows	78
	iciary Funds:	
	Combining Statement of Fiduciary Net Position	
	Combining Statement of Changes in Fiduciary Net Position – Not Applicable	
	Payroll Agency Fund Schedule of Receipts and Disbursements — Not Applicable — Payroll Agency Fund Schedule of Receipts and Disbursements — — — — — — — — — — — — — — — — — — —	
	Unemployment Compensation Insurance Trust Fund – Not Applicable	
J. F	inancial Trends:	
J-1	Net Position by Component	84
J-2	Changes in Net Position	
J-3	Fund Balances – Governmental Funds	
J-4	Changes in Fund Balances – Governmental funds	87
J. R	Revenue Capacity:	
J-5	General Fund - Other Local Revenue by Source	88
J-6	Assessed Value and Actual Value of Taxable Property – Not Applicable	89

COLLEGE ACHIEVE PATERSON CHARTER SCHOOL JUNE 30, 2020 TABLE OF CONTENTS

J-7	Direct and Overlapping Properties – Not Applicable	90
J-8	Principal Property Taxpayers – Not Applicable	91
J. D	Pebt Capacity:	
J-9	Property Tax Levies and Collections – Not Applicable	92
J-10	± •	
J-11	Ratios of Net General Bonded Debt Outstanding – Not Applicable	
J-12		
J. D	Demographic and Economic Information:	
J-13	Legal Debt Margin Information – Not Applicable	96
J-14		
J. C	Operating Information:	
J-15	Principal Employers – Not Applicable	98
J-16		
J-17	Operating Statistics	100
J-18	School Building Information	101
J-19	General Fund-Schedule of Required Maintenance – Not Applicable	102
J-20	Insurance Schedule	103
J. C	Charter School Performance Framework Financial Indicators:	
J-21	Near Term Indicators	104
J-22		
SIN	GLE AUDIT SECTION K.	
K-1	Report on Compliance and on Internal Control over Financial Reporting Based on an Audit of	
	Financial Statements Performed in Accordance with Government Auditing Standards	106
K-2	Report on Compliance with Requirements Applicable to Each Major Program and Internal	
	Control Over Compliance in Accordance with The Uniform Guidance and New Jersey	
	OMB Circular letter 15-08	
K-3	Schedule of Expenditures of Federal Awards, Schedule A	
K-4	Schedule of Expenditures of State Financial Assistance, Schedule B	
K-5	Notes to the Schedule of Awards and Financial Assistance	113
K-6		11-
	Section I – Summary of Auditor's Results	
	Section II – Financial Statement Findings	
V 7	Section III – Federal Awards and State Financial Findings and Questioned Costs	
K-7	Summary Schedule of Prior Audit Findings	119



January 18, 2021

Commissioner New Jersey Department of Education 100 Riverview Executive Plaza CN 500 Trenton, NJ 08625

Dear Commissioner:

The Comprehensive Annual Financial Report of the College Achieve Paterson Charter School for the fiscal period ended June 30, 2020, is hereby submitted. Responsibility for both the accuracy of the data and completeness and fairness of the presentation, including all disclosures, rests with the management of the school. To the best of our knowledge and belief, the data presented in this report are accurate in all material respects and are reported in a manner designed to present fairly the financial position and results of operations of the various funds and account groups of the school. All disclosures necessary to enable the reader to gain an understanding of the school's financial activities have been included.

The Comprehensive Annual Financial Report is presented in four sections: introductory, financial, statistical and single audit. The introductory section includes this transmittal letter and list of principal officials. The financial section includes the general-purpose financial statements and schedules, as well as the auditor's report. The statistical section includes audited data from the school's first six fiscal years. The school is required to undergo an annual single audit in conformity with the requirements of 2 CFR 200-Uniform Administrative Requirements, Cost Principles and Audit Requirements for Federal Awards (U.S. Uniform Guidance), "Audits of State and Local Governments and Non-Profit Organizations," and the State Treasury Circular Letter 15-08 OMB, "Single Audit Policy for Recipients of Federal Grants, State Grants and State Aid Payments." Information related to this single audit, including the auditors' reports on internal control and compliance with applicable laws and regulations and findings and recommendations is included in the single audit section of this report.

1) <u>REPORTING ENTITY AND ITS SERVICES</u> The College Achieve Paterson Charter School constitutes an independent reporting entity within the criteria adopted by the Governmental Accounting Standards Board (GASB). All funds and account groups of the entity are included in this report.

- 2) ENROLLMENT OUTLOOK: College Achieve Paterson Charter School opened in 2017 with a full class of 75 Kindergarten scholars. College Achieve plans to grow by one grade per year until fully enrolled as a K-12 school with 1,167 scholars.
- 3) <u>INTERNAL ACCOUNTING CONTROLS:</u> Management of the Charter School is responsible for establishing and maintaining an internal control structure designed to ensure that the assets of the school are protected from loss, theft or misuse and to ensure that adequate accounting data are compiled to allow for the preparation of financial statements in conformity with generally accepted accounting principles (GAAP). The internal control structure is designed to provide reasonable, but not absolute, assurance that these objectives are met. The concept of reasonable assurance recognizes that: (1) the cost of a control should not exceed the benefits to be derived: and (2) the valuation of costs and benefits requires estimates and judgments by management.

As a recipient of federal and state financial assistance, the school also is responsible for ensuring that an adequate control structure is in place to ensure compliance with applicable laws and regulations related to those programs. This internal control structure is also subject to periodic evaluation by the school management.

As part of the school's single audit described earlier, tests are made to determine the adequacy of the internal control structure, including that portion related to federal and state financial assistance programs, as well as to determine that the school has complied with applicable laws and regulations.

4) <u>BUDGETARY CONTROLS:</u> In addition to internal accounting controls, the school maintains budgetary controls. The objective of these budgetary controls is to ensure compliance with legal provisions embodied in the annual appropriated budget approved by the school and the State of New Jersey. Annual appropriated budgets are adopted for the general fund and the special revenue fund. The final budget amount as amended for the fiscal period is reflected in the financial section.

An encumbrance accounting system is used to record outstanding purchase commitments on a line item basis. Open encumbrances at year-end are either canceled or are included as reappropriations of fund balance in the subsequent year. Those amounts to be reappropriated are reported as reservations of fund balances at June 30, 2020.

5) ACCOUNTING SYSTEM AND REPORTS: The Charter Schools' accounting records reflect generally accepted accounting principles, as promulgated by the Government Accounting Standards Board (GASB). The accounting system of the school is organized on the basis of funds and account groups. These funds and account groups are explained in "Notes to the Financial Statements," Note 1.

6) <u>FINANCIAL INFORMATION AT FISCAL PERIOD–END:</u> As demonstrated by the various statements and schedules included in the financial section of report, the school has met its responsibility for sound financial management. The following schedule presents a summary of the General, Special Revenue and Proprietary Funds for the fiscal period ended June 30, 2020.

Revenue	Amount	Percent of Total
Local and State Aid	\$10,883,981	92%
Special Revenue	486,204	4%
Misc.	99,094	1%
Proprietary	286,122	3%
Total	\$11,755,401	100%

The following schedule presents a summary of the General, Special Revenue and Proprietary Funds expenditures for the fiscal period ended June 30, 2020.

Expenditures	Amount	Percent of Total
Current - General Fund	\$9,838,647	93%
Special Revenue	486,204	5%
Proprietary	240,555	2%
Total	\$10,565,406	100%

- 7) CASH MANAGEMENT: The investment policy of the school is guided in large part by the state Statute as detailed in "Notes to the Financial Statements," Note 2. The school had adopted a cash management plan, which requires it to deposit public funds in public depositories protected from loss under the provisions of the Governmental Unit Deposit Protection Act (GUDPA). GUDPA was enacted in 1970 to protect Governmental Units from a loss of funds on deposit with failed banking institutions in New Jersey. The law requires governmental units to deposit funds only in public depositories located in New Jersey, where the funds are secured in accordance with the Act.
- **8) RISK MANAGEMENT:** The school carries various forms of insurance, including but not limited to general liability, automobile liability and comprehensive/collision, and hazard and theft insurance on property and contents.

9) OTHER INFORMATION:

<u>Independent Audit</u> – State statutes require an annual audit by an Independent Certified Public Accountant or Registered Municipal Accountant. The Accounting firm of Gerald D. Longo, CPA was selected by the Charter School.

In addition to meeting the requirements set forth in the state statutes, the Charter School is required to undergo an annual single audit in conformity with the provisions of the *Title 2 U.S. Code of Federal Regulations (CFR) Part 200, Uniform Administrative Requirements, Cost Principles, and Audit Requirements for Federal Awards* (Uniform Guidance), and the New Jersey OMB's Circular 15-08, "Single Audit Policy for Recipients of Federal Grants, State Grants, and State Aid. Information related to this single audit, including the auditor's report on internal control and compliance with applicable laws and regulations and findings and recommendations are included in the single audit section of this report.

The auditor's report on the basic financial statements and specific required supplementary information is included in the financial section of this report. The auditors' reports related specifically to the single audit are included in the single audit section of this report.

Respectfully submitted,

Mr. Brian Falkowski

School Business Administrator

ROSTER OF TRUSTEES JUNE 30, 2020

BOARD OF TRUSTEES	TERM EXPIRES
Craig Woolridge, President	6/2020
Roger Grutzmacher	5/2020
Kenyatta Stewart	5/2020
Jerry Walker	6/2020
Dr. Samuel Johnson	8/2021

CONSULTANTS AND ADVISORS June 30, 2020

AUDIT FIRM

Gerald D. Longo, CPA 62 Old Queens Blvd. Manalapan, NJ 07726-3648

ATTORNEYS

Johnston Law Firm LLC 75 Midland Avenue Suite 1 Montclair, New Jersey 07042

OFFICIAL DEPOSITORY

PNC Bank Pittsburgh, PA 15230



GERALD D. LONGO

CERTIFIED PUBLIC ACCOUNTANT 62 OLD QUEENS BLVD. MANALAPAN, NEW JERSEY 07726-3648

TELEPHONE 732 446-4768

FAX 732 792-0868

Independent Auditor's Report

The Honorable Chairman and Members of the Board of Trustees College Achieve Paterson Charter School County of Passaic Paterson, New Jersey

Report on the Financial Statements

I have audited the accompanying financial statements of the governmental activities, the business-type activities, each major fund and the aggregate remaining fund information of the Board of Trustees of the College Achieve Paterson Charter School, County of Passaic, State of New Jersey, as of and for the fiscal year ended June 30, 2020, and the related notes to the financial statements, which collectively comprise the College Achieve Paterson Charter School's basic financial statements as listed in the table of contents.

Management's Responsibility for the Financial Statements

Management is responsible for the preparation and fair presentation of these financial statements in accordance with accounting principles generally accepted in the United States of America; this includes the design, implementation, and maintenance of internal control relevant to the preparation and fair presentation of financial statements that are free from material misstatement, whether due to fraud or error.

Auditor's Responsibility

My responsibility is to express an opinion on these financial statements based on my audit. I conducted my audit in accordance with auditing standards generally accepted in the United States of America and the standards applicable to financial audits contained in *Government Auditing Standards*, issued by the Comptroller General of the United States and audit requirements as prescribed by the Office of School Finance, Department of Education, State of New Jersey. Those standards require that I plan and perform the audit to obtain reasonable assurance about whether the financial statements are free from material misstatement.

An audit involves performing procedures to obtain audit evidence about the amounts and disclosures in the financial statements. The procedures selected depend on the auditor's judgment, including the assessment of the risks of material misstatement of the financial statements, whether due to fraud or error. In making those risk assessments, the auditor considers internal control relevant to the entity's preparation and fair presentation of the financial statements in order to design audit procedures that are appropriate in the circumstances, but not for the purpose of expressing an opinion on the effectiveness of the entity's internal control. Accordingly, I express no such opinion. An audit also includes evaluating the appropriateness of accounting policies used and the reasonableness of significant accounting estimates made by management,

as well as evaluating the overall presentation of the financial statements. I believe that the audit evidence I have obtained is sufficient and appropriate to provide a basis for my audit opinions.

Opinion

In my opinion, the financial statements referred to above present fairly, in all material respects, the respective financial position of the governmental activities, the business-type activities, each major fund, and the aggregate remaining fund information of the College Achieve Paterson Charter School as of June 30, 2020, and the respective changes in financial position and, where applicable, cash flows, thereof for the year then ended in conformity with accounting principles generally accepted in the United States of America.

Other Matters

Required Supplementary Information

Accounting principles generally accepted in the United States of America require that the management's discussion and analysis, which follows this report, the pension and post-employment benefits schedules in Exhibits L-1 through L-5 and the related notes and the budgetary comparison information in Exhibits C-1 through C-3 be presented to supplement the basic financial statements. Such information, although not a part of the basic financial statements, is required by the Governmental Accounting Standards Board who considers it to be an essential part of financial reporting for placing the basic financial statements in an appropriate operational, economic, or historical context. I have applied certain limited procedures to the required supplementary information in accordance with auditing standards generally accepted in the United States of America, which consisted of inquiries of management about the methods of preparing the information and comparing the information for consistency with management's responses to my inquiries, the basic financial statements, and other knowledge I obtained during my audit of the basic financial statements. I do not express an opinion or provide any assurance on the information because the limited procedures do not provide us with sufficient evidence to express an opinion or provide any assurance.

Other Information

My audit was conducted for the purpose of forming opinions on the financial statements that collectively comprise the Charter School basic financial statements, The accompanying supplementary information such as the combining and individual fund financial statements and the schedules of expenditures of federal and state awards, as required by the Title 2 U.S. Code of Federal Regulations Part 200, Uniform Administrative Requirements, Cost Principles, and Audit Requirements for Federal Awards; and New Jersey's OMB Circular 15-08, Single Audit Policy for Recipients of Federal Grants, State Grants and State Aid, and the other information, such as the introductory and statistical sections are presented for purposes of additional analysis and are not a required part of the basic financial statements.

The accompanying supplementary schedules such as the combining and individual fund financial statements and the schedules of expenditures of federal and state awards are the responsibility of management and were derived from and relate directly to the underlying accounting and other records used to prepare the basic financial statements. Such information has been subjected to the auditing procedures applied in the audit of the basic financial statements and certain additional procedures, including comparing and reconciling such information directly to the underlying accounting and other records used to prepare the basic financial statements or to the basic financial statements themselves, and other additional procedures in accordance with auditing standards generally accepted in the United States of America. In my

opinion, the supplementary schedules and the schedules of expenditures of federal and state awards are fairly stated, in all material respects, in relation to the basic financial statements as a whole.

The accompanying other information such as the introductory and statistical sections has not been subjected to the auditing procedures applied in the audit of the basic financial statements, and accordingly, I do not express an opinion or provide any assurance on it.

Other Reporting Required by Government Auditing Standards

In accordance with *Government Auditing Standards*, I have also issued my report dated January 18, 2021 on my consideration of the College Achieve Paterson Charter School's internal control over financial reporting and on my tests of its compliance with certain provisions of laws, regulations, contracts and grant agreements and other matters.

The purpose of that report is to describe the scope of my testing of internal control over financial reporting and compliance and the results of that testing, and not to provide an opinion on the internal control over financial reporting or on compliance. That report is an integral part of an audit performed in accordance with *Government Auditing Standards* in considering the College Achieve Paterson Charter School's internal control over financial reporting and compliance.

Licensed Public School Accountant No. 20CS00206400

Gerald D. Longo

Certified Public Accountant

herall longo

January 18, 2021

REQUIRED SUPPLEMENTARY INFORMATION MANAGEMENT'S DISCUSSION AND ANALYSIS

Management's Discussion and Analysis For the Fiscal Year Ended June 30, 2020 (Unaudited)

This section of College Achieve Paterson Charter School's annual financial report presents its discussion and analysis of the Board's financial performance during the fiscal period that ended on June 30, 2020. Please read it in conjunction with the transmittal letter at the front of this report and the Board's financial statements, which immediately follows this section.

FINANCIAL HIGHLIGHTS

Key financial highlights for the 2019-20 fiscal period include the following:

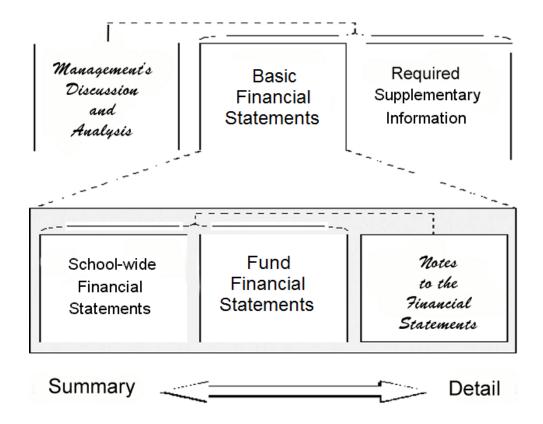
- Total Net Position School Wide was \$2,074,794.
- The unrestricted General Fund balance at June 30, 2020 is \$1,993,775 and Enterprise Fund balance is \$89.514.

OVERVIEW OF THE FINANCIAL STATEMENTS

The financial section of the annual report consists of four parts – Independent Auditor's Report, required supplementary information that includes the management's discussion and analysis (this section), the basic financial statements, and supplemental information. The basic financial statements include two kinds of statements that present different views of the College Achieve Paterson Charter School.

Management's Discussion and Analysis For the Fiscal Year Ended June 30, 2020 (Unaudited)

Figure A-1. Required Components of the Board's Annual Financial Report



- The first two statements are school-wide financial statements that provide both shortterm and long-term information about the College Achieve Paterson Charter School's overall financial status.
- The remaining statements are fund financial statements that focus on individual parts of the College Achieve Paterson Charter School, reporting the College Achieve Paterson Charter School's operation in more detail than the school-wide statements.
- The governmental funds statements tell how basic services such as regular and special education were financed in short term as well as what remains for future spending.
- Proprietary funds statements offer short- and long-term financial information about the Food Service activities. College Achieve Paterson Charter School does not operate a food service.

Management's Discussion and Analysis For the Fiscal Year Ended June 30, 2020 (Unaudited)

The financial statements also include notes that explain some of the information in the statements and provide data that are more detailed. Figure A-1 summarizes the major features of the College Achieve Paterson Charter School's financial statements, including the portion of the College Achieve Paterson Charter School's activities they cover and the types of information they contain. The remainder of this overview section of management's discussion and analysis highlights the structure and contents of each of the statements.

Figure A-2 - Major Features of the School-wide and Financial Statements

	School-wide Statements	<u>Fund Financial St</u> Governmental Funds	atements Proprietary Funds
Scope	Entire school (except fiduciary funds)	The activities of the College Achieve Paterson Charter School that are for the school operations and not proprietary or fiduciary, such as teachers' salaries, special education and building maintenance, food service, and community education	Activities the College Achieve Paterson Charter School operates similar to private businesses: Internal service fund
Required financial statements	Statement of net position	Balance sheet	Statement of net position
satements	Statement of activities	Statement of revenue expenditures and changes in fund balances	Statement of revenue, expenses, and changes in fund net position
Accounting Basis and measurement focus	Accrual accounting and economic resources focus	Modified accrual accounting and current financial focus	Statement of cash flows Accrual accounting and economic resources focus
Type of asset/liability information	All assets and liabilities, both financial and capital, short-term and long-term	Generally assets expected to be used up and liabilities that come due during the year or soon there after; no capital assets or long-term liabilities included	All assets and liabilities, both financial and capital, and short-term and long- term
Type of inflow/out flow information	All revenues and expenses during year, regardless of when cash is received or paid	Revenues for which cash is received during or soon after the end of the year; expenditures when goods or services have been received and the related liability is due and payable	All revenues and expenses during the year, regardless of when cash is received or paid

Management's Discussion and Analysis For the Fiscal Year Ended June 30, 2020 (Unaudited)

School-wide Statements

The school-wide statements report information about the College Achieve Paterson Charter School as a whole using accounting methods similar to those used by private-sector companies. The statement of net position includes all of the College Achieve Paterson Charter School's assets and liabilities. All of the current year's revenue and expenses are accounted for in the statement of activities regardless of when cash is received or paid.

The two school-wide statements report the College Achieve Paterson Charter School's net position and how they have changed. Net position – the difference between the College Achieve Paterson Charter School's assets and liabilities – are one way to measure the College Achieve Paterson Charter School's financial health or position.

In the school-wide financial statements, the College Achieve Paterson Charter School's activities are shown in two categories:

- Governmental activities- Most of the College Achieve Paterson Charter School's basic services are included here, such as regular and special education, transportation, administration, and community education. Property taxes and state aid finance most of these activities.
- Business-type activities- This is not applicable to College Achieve Paterson Charter School.

Fund Financial Statements

The fund financial statements provide more detailed information about the College Achieve Paterson Charter School's funds – focusing on its most significant or "major" funds – not the College Achieve Paterson Charter School as a whole.

Funds are accounting devices the College Achieve Paterson Charter School uses to keep track of specific sources of funding and spending on particular programs:

• Some funds are required by State law.

Management's Discussion and Analysis For the Fiscal Year Ended June 30, 2020 (Unaudited)

The College Achieve Paterson Charter School uses other funds, established in accordance with the State of New Jersey Uniform Chart, to control and manage money for particular purposes (e.g., repaying its long-term debts) or to show that it is properly using certain revenues (e.g., federal funds).

The College Achieve Paterson Charter School has three kinds of funds:

- Governmental funds- Most of the College Achieve Paterson Charter School's basic services are included in governmental funds, which generally focus on (1) how cash and other financial assets that can readily be converted to cash flow in and out and (2) the balances left at year-end that are available for spending. Consequently, the governmental funds statements provide a detailed short-term view that helps to determine whether there are more or fewer financial resources that can be spent in the near future to finance the College Achieve Paterson Charter School's programs. Because this information does not encompass the additional long-term focus of the school-wide statements, we provide additional information at the bottom of the governmental funds statements that explain the relationship (or differences) between them.
- **Proprietary funds** Services for which the College Achieve Paterson Charter School charges a fee are generally reported in proprietary funds. Proprietary funds are reported in the same way as the school-wide statements.
- **Fiduciary funds** The College Achieve Paterson Charter School is the trustee, or *fiduciary*, for assets that belong to others such as scholarship fund, payroll and payroll agency funds, and student activity funds. The College Achieve Paterson Charter School is responsible for ensuring that the assets reported in these funds are used for their intended purposes. All of the College Achieve Paterson Charter School's fiduciary activities are reported in a separate statement of fiduciary net position and a statement of changes in fiduciary net position. I exclude these activities from the College Achieve Paterson Charter School's government-wide financial statements because the College Achieve Paterson Charter School cannot use these assets to finance its operations.

FINANCIAL ANALYSIS OF THE COLLEGE ACHIEVE PATERSON CHARTER SCHOOL AS A WHOLE

Net position. The College Achieve Paterson Charter School's net position School Wide is \$2,074,794 as of June 30, 2020. (See Table A-1).

Governmental

\$1,985,280

Management's Discussion and Analysis For the Fiscal Year Ended June 30, 2020 (Unaudited)

The College Achieve Paterson Charter School's financial position is the product of these factors:

- Special Revenue Fund Federal Aid Revenues and Expenditures were \$390,204.
- General Fund Revenues were \$10,983,025.
- General Fund Expenditures were \$9,838,647.

Table A-1 COLLEGE ACHIEVE PATERSON CHARTER SCHOOL Statement of Net Position - School Wide As of June 30, 2020

	<u>Total</u>
Current and Other Assets	\$2,741,996
Capital Assets (Including Business Activities)	93,306
Total Assets	\$2,835,302
Current and Other Liabilities	\$923,031
Total Liabilities	\$923,031
Net Assets:	
Invested In Capital Assets, Net	\$93,306
Unrestricted Fund Balance	2,083,289
Total Net Position	\$2,176,595
Fund Balance - June 30, 2020	\$2,083,289
Invested In Capital Assets, Net	93,306
Net Position before Pension Adjustment	2,176,595
Less: Pension Adjustment	(101,801)
Net Position - June 30, 2020	\$2,074,794

Total Governmental and Business Activities revenues & beginning assets are adjusted by net adjusted expenditures resulting in a calculation of net position of \$2,074,794 as of June 30, 2020.

Management's Discussion and Analysis For the Fiscal Year Ended June 30, 2020 (Unaudited)

Table A-2 COLLEGE ACHIEVE PATERSON CHARTER SCHOOL Changes in Net Position - School Wide

For the Fiscal Year Ended June 30, 2020

Revenues	Total		
Program revenues			
Charges for services	\$	-	
Operating grants and contributions			
General revenues			
Local Share		868,113	
Federal and State Aid-Unrestricted		10,015,818	
Federal Aid-Restricted		390,204	
Other		195,094	
Proprietary		286,122	
Increase in Capital Outlay		93,306	
Total revenues	\$	11,848,657	
Expenses			
Regular Instruction		(5,604,664)	
General Administrative		(2,157,663)	
School Administrative		(2,115,406)	
On-behalf TPAF/Social Security		(447,118)	
Capital Outlay		0	
Proprietary		(240,555)	
Total Expenses		(10,565,406)	
Increase in net position before Pension Adjustment		1,283,251	
Pension Adjustment		(101,801)	
Net Position, Beginning of Year July 1, 2019		893,344	
Net Position, End of Year, June 30, 2020		2,074,794	
Increase in Fund Balance	\$	1,189,945	
Decrease in Net Capital Outlay		(20,732)	
Net Increase in Net Position		1,169,213	
Net Position - Beginning July 1, 2019		1,007,382	
Net Position - Before Pension Adjustment		2,176,595	
Less Pension adjustment net		(101,801)	
Net Position - End of Year June 30, 2020	\$	2,074,794	

Management's Discussion and Analysis For the Fiscal Year Ended June 30, 2020 (Unaudited)

Table A-3 (See Exhibit A-2) COLLEGE ACHIEVE PATERSON CHARTER SCHOOL Total and Net Cost of Services - Governmental For the Fiscal Year Ended June 30, 2020

Functions/Programs	Source	7	Fotal Cost of Services	Net Cost of Services
School Wide				
Instruction				
Regular	B-2	\$	(5,604,664) \$	(5,242,058)
Support Services				
General Administrative Services	B-2		(2,157,663)	(2,034,065)
School Administrative Services	B-2		(2,115,406)	(2,115,406)
On-behalf TPAF Social Security	B-2		(447,118)	(447,118)
Capital Outlay	B-2		-	-
Total Governmental Activities		\$	(10,324,851) \$	(9,838,647)

FINANCIAL ANALYSIS OF THE COLLEGE ACHIEVE PATERSON CHARTER SCHOOL FUNDS

The financial performance of the College Achieve Paterson Charter School as a whole is reflected in its governmental activities Exhibit A-2. As the College Achieve Paterson Charter School completed the year, its general fund reported a balance of \$1,993,775.

Revenues for the College Achieve Paterson Charter School's governmental funds were \$10,324,851 while total expenses were \$10,324,851. (Table A-4) (Exhibit B-2)

GENERAL FUND

The General Fund includes the primary operations of the College Achieve Paterson Charter School in providing educational services to students for K-8.

Management's Discussion and Analysis For the Fiscal Year Ended June 30, 2020 (Unaudited)

The following schedule presents a summary of Revenues – School Wide.

Table A-4 (See Exhibit B-2) COLLEGE ACHIEVE PATERSON CHARTER SCHOOL

Changes in Revenues - School Wide For the Fiscal Year Ended June 30

Revenues	Year Ended 06/30/2020			Year Ended 06/30/2019		Amount of Increase (Decrease)	
Local Sources:							
Local Share	\$	868,113	\$	607,945	\$	260,168	
Other Local Revenue		195,094		24,036	\$	171,058	
Total Local Sources	\$	1,063,207	\$	631,981	\$	431,226	
Other Sources					\$	-	
State Sources	\$	10,015,818	\$	6,317,969	\$	3,697,849	
Proprietary		286,122		281,321	\$	281,321	
Federal Sources		390,204		345,389	\$	44,815	
Total Intergovernmental Sources		10,692,144		6,944,679	\$	3,747,465	
Total Revenues	\$	11,755,351	\$	7,576,660	\$	4,178,691	

The following schedule presents a summary of Expenditures – School Wide.

Table A-5 (See Exhibit B-2) COLLEGE ACHIEVE PATERSON CHARTER SCHOOL

Changes in Expenditures - School Wide For the Fiscal Year Ended June 30

Expenditures	Year Ended 06/30/2020		Year Ended 06/30/2019		Amount of Increase (Decrease)	
Current:						
Regular Instruction	\$	5,604,664	\$	2,804,504	\$	1,209,976
General Administrative Services		2,157,663		2,228,063		1,223,067
School Administration		2,115,406		1,330,158		558,301
On-behalf TPAF/Social Security		447,118		96,389		10,990
Capital outlay		-		-	\$	-
Propietary		240,555		237,374		237,374
Total Expenditures	\$	10,565,406	\$	6,696,488	\$	3,239,708

Management's Discussion and Analysis For the Fiscal Year Ended June 30, 2020 (Unaudited)

UNRESERVED-UNDESIGNATED FUND BALANCE AS A PERCENTAGE OF EXPENDITURES

The following table shows the unreserved unassigned fund balance.

Table A-6 COLLEGE ACHIEVE PATERSON CHARTER SCHOOL Fund Balance - School Wide For the Fiscal Years Ended June 30

	<u>2020</u>	<u>2019</u>	<u>2018</u>
Unreserved Unassigned Fund Balance	\$2,083,289	\$893,344	\$13,172
Expenditures	\$10,565,406	\$6,696,488	\$3,628,871
Percentages	19.7%	13.3%	.4%

The College Achieve Paterson Charter School values its fund balances as a vehicle for addressing unbudgeted and emergent needs that occur during the school year. The School Wide fund balance designated to support the subsequent years budget is \$2,083,289 for the 2020-21 school year.

FACTORS BEARING ON THE SCHOOL'S FUTURE

While many factors influence the Charter School's future, the availability of State funding and the economy will have the most impact on educational and fiscal decisions in the future.

These and many other factors were considered by the Charter School's administration during the process of developing the fiscal year 2020-21 budget. The primary factors were the Charter School's projected student population, anticipated state and federal aid as well as increasing salary and related benefit costs. These indicators were considered when adopting the budget for fiscal year 2020-2021.

CONTACTING THE COLLEGE ACHIEVE PATERSON CHARTER SCHOOL'S FINANCIAL MANAGEMENT

This financial report is designed to provide our citizens, taxpayers, customers, and investors and creditors with a general overview of the College Achieve Paterson Charter School's finances and to demonstrate the College Achieve Paterson Charter School's accountability for the money it receives. If you have questions about this report or need additional financial information, contact the Business Office, College Achieve Paterson Charter School, 21 Market Street, Paterson, NJ 07501.

BASIC FINANCIAL STATEMENTS

The basic financial statements provide a financial overview of the College Achieve Paterson Charter School's operations. These financial statements present the financial position and operating results of all funds as of June 30, 2020.



COLLEGE ACHIEVE PATERSON CHARTER SCHOOL Statement of Net Position As of June 30, 2020

	Governmental Activities	Business-type Activities	Total		
ASSETS	Activities	Activities	Total		
Cash and cash equivalents	\$ 2,652,482	\$ 89,514	\$ 2,741,996		
Receivables - Net	245,327	0	245,327		
Security Deposit - Rental	18,997	V	18,997		
Capital assets, net	93,306	_	93,306		
Total Assets	3,010,112	89,514	3,099,626		
Total Tissots	3,010,112	07,311	3,077,020		
Deferred outflows of resources	676,528		676,528		
Total assets and deferred outflows of resources	\$ 3,686,640	\$ 89,514	\$ 3,776,154		
LIABILITIES					
Accounts payable	\$ 16,999	\$ -	\$ 16,999		
Deferred Revenue	276,679		276,679		
Loan payable PPP-SBA	629,353		629,353		
Net Pension Liability - Long Term	569,245		569,245		
Total liabilities	1,492,276	-	1,492,276		
Deferred inflows of resources	209,084	-	209,084		
Total Liabilities and Deferred Inflows of Resources	\$ 1,701,360	\$ -	\$ 1,701,360		
NET POSITION					
Invested in capital assets, net	93,306	-	93,306		
Unrestricted	1,891,974	89,514	1,981,488		
Total net position	\$ 1,985,280	\$ 89,514	\$ 2,074,794		
Total liabilities, deferred inflows and net position	\$ 3,686,640	\$ 89,514	\$ 3,776,154		

The accompanying Notes to the Basic Financial Statements are an integral part of this statement.

Statement of Activities

For the Fiscal Year Ended June 30, 2020

			Program Revenues			Changes in Net Position					
					perating	Capital					_
		_	Charges for	_	rants and	Grants and	G	overnmental	Business-type		
Functions/Programs		Expenses	Services	Contributions		Contributions	Activities		Activities		Total
Governmental activities:											
Instruction:											
Regular	\$	(5,604,664)		\$	(362,606)		\$	(5,242,058)		\$	(5,242,058)
Support services:											
General administatrion		(2,157,663)			(123,598)			(2,034,065)			(2,034,065)
School administrative services/ operations plant serv.		(2,115,406)						(2,115,406)			(2,115,406)
On - behalf TPAF/Social Security		(447,118)						(447,118)			(447,118)
Capital Outlay								-			-
Total governmental activities		(10,324,851)			(486,204)		,,	(9,838,647)			(9,838,647)
Business-type activities:		(240,555)					114		(240,555)		0
Total business-type activities		(240,555)	-				114		(240,555)		-
Total primary government	# \$	(10,565,406)	\$ 0	\$	(486,204)		\$	(9,838,647)	\$ (240,555)	\$	(9,838,647)
	Ge	neral revenues:									
			Local Share					868,113			868,113
			State Share					8,625,758	3,275		8,625,758
			State and Federa	al Aid				1,390,060	282,847		1,672,907
			Miscellaneous	Incom	e			99,094			99,094
			(Decrease) in ca	pital a	ssets			(20,732)			(20,732)
	Tot	tal General Rever	nues, Special Iter	ns, Ex	raordinary			10,962,293	286,122		11,245,140
		Change in Net	t Position - Increa	ase				1,123,646	45,567		1,169,213
	Ne	t Increase in Pens	sion Adjustment					(101,801)			(101,801)
	Ne	t Position - July	1, 2019					963,435	43,947		1,007,382
	Ne	t Position - June	30, 2020				\$	1,985,280	\$ 89,514	\$	2,074,794
							_			_	

The accompanying Notes to the Basic Financial Statements are an integral part of this document.





Exhibit B-1

COLLEGE ACHIEVE PATERSON CHARTER SCHOOL

Balance Sheet Governmental Funds As of June 30, 2020

		General	Special Revenue	Total Governmental			
		Fund	Fund		Funds		
ASSETS							
Cash and cash equivalents	\$	2,607,786	\$ 44,696	\$	2,652,482		
Receivables - Net		15,982	229,345		245,327		
Security Deposit - Rental		18,997	-		18,997		
Total assets	\$	2,642,765	\$ 274,041	\$	2,916,806		
LIABILITIES AND FUND BALANCES							
Liabilities:							
Accounts payable	\$	16,999	-	\$	16,999		
Deferred Revenue		2,638	274,041	\$	276,679		
Loan Payable PPP SBA		629,353		\$	629,333		
Total liabilities		648,990	274,041		923,011		
Fund Balances:							
Unreserved:							
Undesignated		1,993,775			1,993,775		
Total Fund balances		1,993,775			1,993,775		
Total liabilities and fund balances	\$	2,642,765					
Amounts reported for governmental activities in the	sta	tement of net	position				
(A-1) are different because:							
Capital assets used in governmental activities are no	t fin	ancial rescour	rces and				
therefore are not reported in the funds. The cost of the	he a	ssets is			145,136		
and the accumulated depreciation					(51,830)		
Net position before pension adjustments						93,306	2,087,081
Deferred Outflows related to pension contributions	subs	equent to the	Net Pension				
Liability measurement date and other deferred items	are	not current fir	nancial				
resources and therefore, are not reported in the fund	stat	ements. (See l	Note 5)				676,528
Deferred Inflows related to pension actuarial gains f	rom	experience ar	nd differences				
in actual returns and assumed returns and other defe		•					
liabilities in the fund statements. (See Note 5)			1				(209,084)
Long-term liabilities, including net pension liability.	, are	not due and p	payable in the				
current period and therefore are not reported as liabi	litie	s in the funds					
(See Note 5)							(569,245)
Net position of governmental activities							\$ 1,985,280
The accompanying Notes to the Basic Financial S	tate	ments are an	integral part	of	this statement		

Statement of Revenues, Expenditures, And Changes in Fund Balances Governmental Funds

For the Fiscal Year Ended June 30, 2020

	General Fund		Special Revenue Fund		Total Governmental Funds			
REVENUES								
Local Sources:								
Local Share	\$	868,113		\$	868,113			
State Share		8,625,758			8,625,758			
Miscellaneous		99,094	96,000		195,094			
Total - Local Sources		9,592,965			9,592,965			
State Sources		1,390,060	-		1,390,060			
Federal Sources			390,204		390,204			
Total Revenues		10,983,025	486,204		11,469,229			
EXPENDITURES								
Current:								
Regular instruction	\$	5,242,058	\$ 362,606	\$	5,604,664			
Support services- General Administrative		2,034,065	123,598		2,157,663			
Support Services- School Admin/ operations plant serv		2,115,406			2,115,406			
On-behalf TPAF/Social Security (Non Budgeted)		447,118			447,118			
Capital outlay		-			-			
Total Expenditures		9,838,647	486,204		10,324,851			
Excess (Deficiency) of revenues								
over expenditures		1,144,378			1,144,378			
OTHER FINANCING SOURCES (USES)								
Transfers in		-			_			
Transfers out		-			_			
Total other financing sources and uses		-			-			
Net change in fund balances		1,144,378			1,144,378			
Fund balance - July 1, 2019		849,397			849,397			
Fund balance - June 30, 2020	\$	1,993,775		\$	1,993,775			

The accompanying Notes to the Basic Financial Statements are an integral part of this document.

Reconciliation of the Statement of Revenues, Expenditures, and Changes in Fund Balances of Governmental Funds to the Statement of Activities For the Fiscal Year Ended June 30, 2020

Total net change in fund balances - governmental funds (from B-2)

1,144,381

Amounts reported for governmental activities in the statement of activities (A-2) are different because:

Capital outlays are reported in governmental funds as expenditures.

However, in the statement of activities, the cost of those assets is allocated over their estimated useful lives as depreciation expense. This is the amount by which capital outlays exceeded depreciation in the period.

Depreciation expense \$ (20,732)
Capital outlays - \$ (20,732)

Pension contributions are reported in governmental funds as expenditures; however, in the statement of activities, the contributions are adjusted for actuarial valuation adjustments, including service and interest costs, administrative costs, investment returns, and experience/assumption. This is the amount by which net pension liability and deferred inflows/outflows related to pension changed during the period.

Change in net position of governmental activities (A-2)

1,123,649

The accompanying Notes to the Basic Financial Statements are an integral part of this statement.

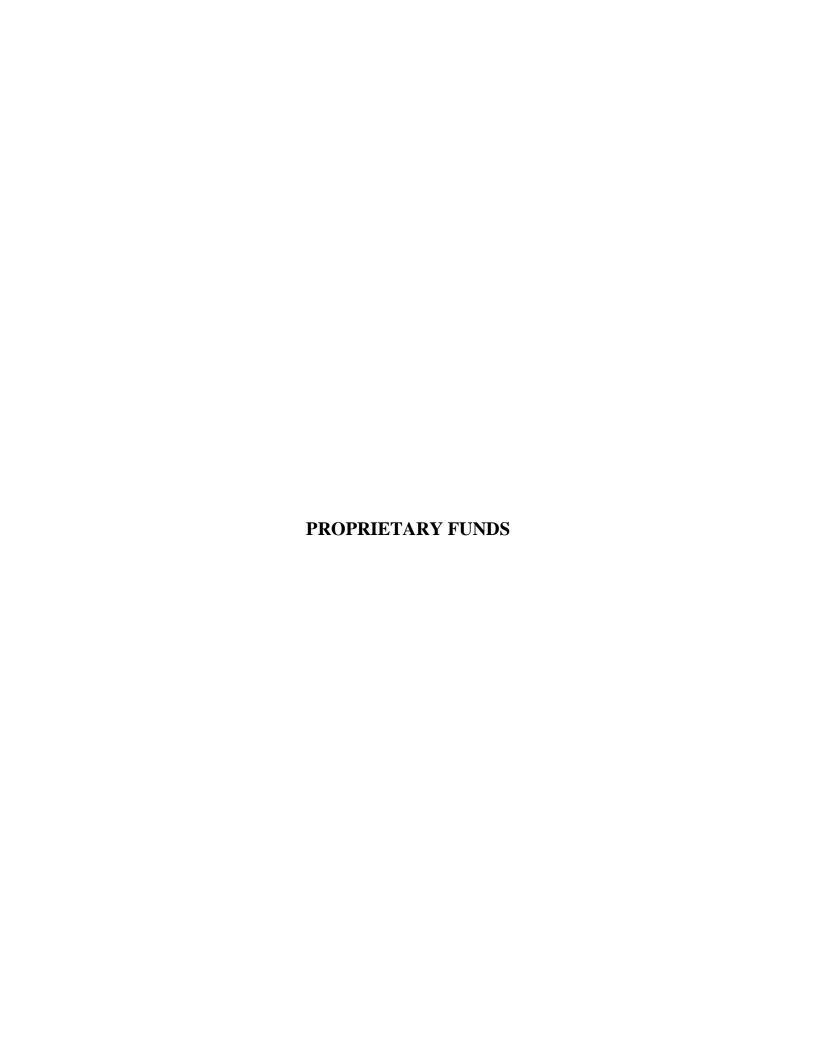


Exhibit B-4

COLLEGE ACHIEVE PATERSON CHARTER SCHOOL

Statement of Net Position Proprietary Fund As of June 30, 2020

	Proprietary Fund Business-Type Activities Enterprise
ASSETS	
Current Assets	
Cash and Cash Equivalents	\$89,514
Accounts Receivable	
Other	
Federal	
State	
Total Current Assets	89,514
Total Assets	\$89,514
LIABILITIES	
Total Current Liabilities	\$
Net Position	
Unrestricted	89,514
Invested in capital assets - net	
Total Net Position	\$89,514
	· · · · · · · · · · · · · · · · · · ·

The accompanying Notes to the Basic Financial Statements are an integral part of this statement.

Exhibit B-5

COLLEGE ACHIEVE PATERSON CHARTER SCHOOL

Statement of Revenues, Expenses, and Changes in Fund Net Position Proprietary Fund

For the Fiscal Year Ended June 30, 2020

	Proprietary Fund Business-Type Activities
OPERATING REVENUES	Enterprise
Local Sources	
Daily Sales - Reimbursable Programs	
Self Pay Revenue	
Total Operating Revenues	
OPERATING EXPENSES	
Supplies, Materials & Other	(\$240,555)
Total Operating Expenses	(240,555)
Income (Loss) From Operations	(240,555)
Nonoperating Revenues	
State Sources	
State Sources	3,275
Federal Sources	
National Snack	
School Breakfast Program	75,669
National School Lunch Program	207,178
Total Nonoperating Revenues	286,122
Increase in Net Position	45,567
Total Net Position - July 1, 2019	43,947
Total Net Position - June 30, 2020	\$89,514

The accompanying Notes to the Basic Financial Statements are an integral part of this statement.

Statements of Cash Flows Proprietary Funds For the Fiscal Year Ended June 30, 2020

	Proprietary Fund Business-Type Activities
Cash flows from operating activities	
Cash Payments supplies, material and other	(\$317,867)
Net Cash (Used) by Operating Activities	(317,867)
Cash Flows from Noncapital Financing Activities	
Cash Received from State and Federal Subsidy Reimbursements	392,873
Net Cash Provided by Noncapital Financing Activities	392,873
Cash Flows from Investing Activities	
Net Cash Provided by Investing Activities	
Net Increase in Cash and Cash Equivalents	75,006
Cash and Cash Equivalents, Beginning of Year	14,508
Cash and Cash Equivalents, End of Year	\$89,514
Reconcilliation of Operating Income to Net Cash	
Used by Operating Activities	
Operating Income	\$45,567
Adjustments to Reconcile Operating Income to	
Net Cash Provided by Operating Activities	106,751
(Increase) Decrease in Accounts Receivable	
Change in Assets and Liabilities	(77,312)
Total Adjustment	29,439
Net Cash Provided by Operating Activities	\$75,006

The accompanying Notes to the Basic Financial Statements are an integral part of this statement.

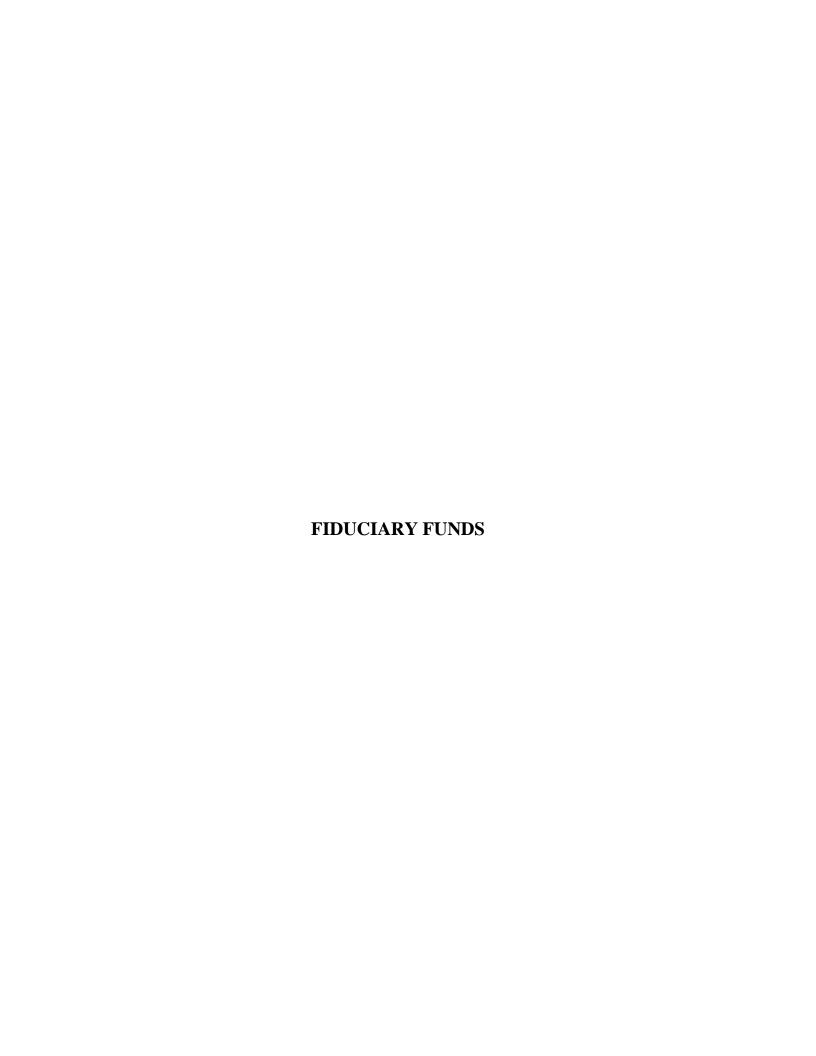


Exhibit B-7

COLLEGE ACHIEVE PATERSON CHARTER SCHOOL Statement of Fiduciary Net Position Fiduciary Funds

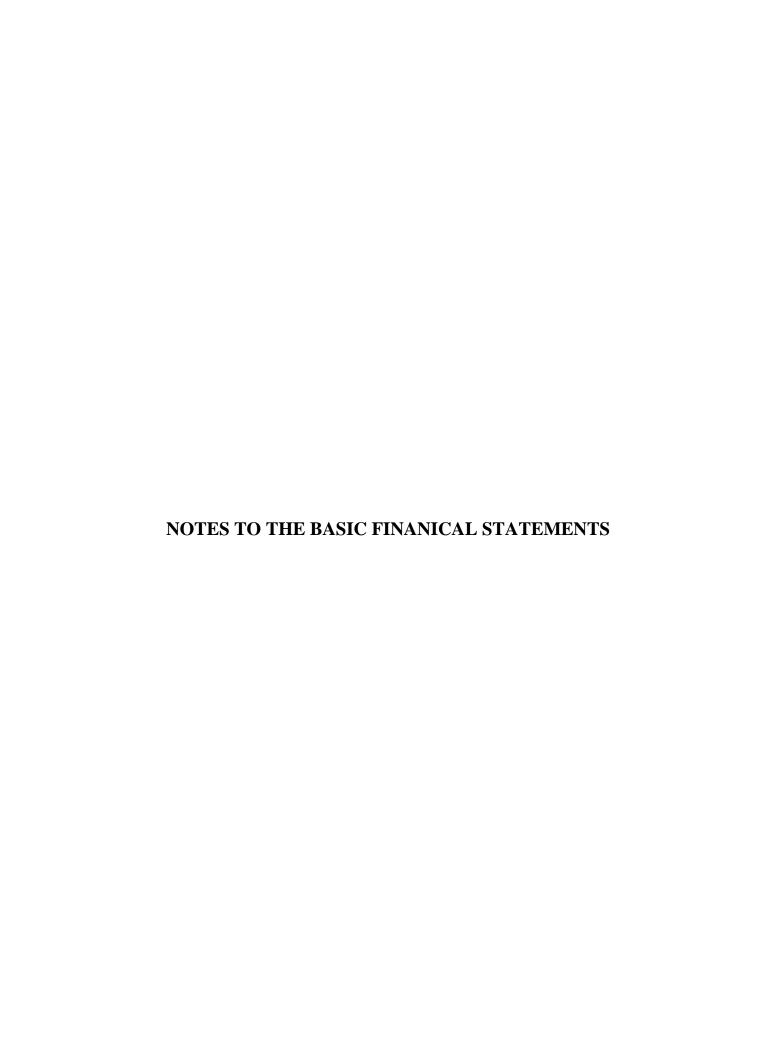
As of June 30, 2020

NOT APPLICABLE

Exhibit B-8

COLLEGE ACHIEVE PATERSON CHARTER SCHOOL Statement of Changes in Fiduciary Net Position Fiduciary Funds For the Fiscal Year Ended June 30, 2020

NOT APPLICABLE



Notes to the Basic Financial Statements For the Fiscal Year Ended June 30, 2020

1. DESCRIPTION OF THE CHARTER SCHOOL AND REPORTING ENTITY

College Achieve Paterson Charter School Charter School ("Charter School") is an instrumentality of the State of New Jersey, established to function as an education institution. The Board of Trustees (the 'Board") consists of appointed officials and are responsible for the fiscal control of the Charter School. A director is appointed by the Board and is the administrative control of the Charter School.

A reporting entity is comprised primary government, component units and other organizations that are included to insure that the financial statements of the Charter School are not misleading. The primary government consists of all funds, departments, boards and agencies that are not legally separate from the Charter School. For the Charter School, this includes general operations, food service and student related activities for the Charter School.

The primary criterion for including activities within the Charter School's reporting entity, as set forth in Section 2100 of the GASB Codification of Governmental Accounting and Financial Reporting Standards, is the degree of oversight responsibility maintained by the Charter School. Oversight responsibility includes financial interdependency, section of governing authority, designation of management, ability to significantly influence operations and accountability for fiscal matters. The combined financial statements include all funds of the Charter School over which the Board exercises operating control. There were no additional entities required to be included in the reporting entity under the criteria as described above, in the current fiscal year. Furthermore, the Charter School is not includable in any other reporting entity on the basis of such criteria.

INITIAL YEAR -

2. SUMMARY OF SIGNIFICANT ACCOUNTING POLICIES

The financial statements of the Charter School have been prepared in conformity with generally accepted accounting principles (GAAP) as applied to governmental units. The Governmental Accounting Standards Board (GASB) is the accepted standard-setting body for establishing governmental accounting and financial reporting principles. The Charter School also applies Financial Accounting Standards Board (FASB) Statements and Interpretations issued on or before November 30, 1989, to its governmental activities provided they do no conflict with or contradict GASB pronouncements. The most significant of the Charter School's accounting policies are described below.

A. Basis of Presentation

The Charter School's basic financial statements consists of government-wide statements, including a statement of net assets and a statement of activities, and fund financial statements that provide a more detailed level of financial information.

Notes to the Basic Financial Statements For the Fiscal Year Ended June 30, 2020

2. <u>SUMMARY OF SIGNIFICANT ACCOUNTING POLICIES (continued)</u>

Government-Wide Statements

The statement of net position and the statement of activities display information about the Charter School as a whole. These statements include the financial activities of the primary government, except for fiduciary funds.

The statement of net position presents the financial condition of the governmental activities of the Charter School at fiscal year-end. The statement of activities presents a comparison between direct expenses and program revenues for each program or function of the Charter School's governmental activities. Direct expenses are those that are specifically associated with a service, program or department and therefore clearly identifiable to a particular function. Program revenues include charges paid by the recipient of the goods or services offered by the program, grants and contributions that are restricted to meeting the operational or capital requirements of a particular program. Revenues that are not classified as program revenues are presented as general revenues of the Charter School, with certain limited expectations. The comparison of direct expenses with program revenues identifies the extent to which each governmental function is self-financing or draws from the general revenues of the Charter School.

GASB Pronouncements

Recent Accounting Pronouncements Not Yet Effective

In January 2017, the Governmental Accounting Standards Board (GASB) issued Statement No. 84 "Fiduciary Activities." This statement, which is effective for fiscal periods beginning after December 15, 2019, could have significant effects on the entity's financial reporting and the provisions of this statement could require significant modifications to disclosure requirements.

In June 2017, the Governmental Accounting Standards Board (GASB) issued Statement No. 87 "Leases." This statement, which is effective for fiscal periods beginning after December 15, 2019, could have significant effects on the entity's financial reporting and the provisions of this statement could require significant modifications to disclosure requirements.

Fund Financial Statements

During the fiscal year, the Charter School segregates transactions related to certain Charter School functions or activities in separate funds in order to aid financial management and to demonstrate legal compliance.

Fund financial statements are designed to present financial information of the Charter School at this more detailed level. The focus of governmental and enterprise fund financial statements is on major funds. Each major fund is presented in a separate column.

Notes to the Basic Financial Statements For the Fiscal Year Ended June 30, 2020

2. <u>SUMMARY OF SIGNIFICANT ACCOUNTING POLICIES (continued)</u>

B. Fund Accounting

The Charter School uses funds to maintain its financial records during the fiscal year. A fund is defined as a fiscal and accounting entity with a self-balancing set of accounts.

Governmental Funds

Government funds are those through which most governmental functions typically are financed. Governmental fund reporting focuses on the sources, uses and balances of current financial resources. Expendable assets are assigned to the various governmental funds according to the purposes for which they may or must be used. Current liabilities are assigned to the fund from which they will be paid. The difference between governmental fund assets and liabilities is reported as fund balance. The following are the Charter School's major governmental funds:

General Fund - The General Fund is the general operating fund of the Charter School. It is used to account for all financial resources except those required to be accounted for in another fund. Included are certain expenditures for vehicles and movable instructional or noninstructional equipment that are classified in the Capital Outlay subfund.

As required by the New Jersey State Department of Education, the Charter School included budgeted capital outlay in this fund. Generally accepted accounting principles as they pertain to governmental entities state that General Fund resources may be used to directly finance capital outlays for long-lived improvements as long as the resources in such cases are derived exclusively from unrestricted revenues.

Resources for budgeted capital outlay purposes are normally derived from State of New Jersey Aid, district taxes and appropriated fund balance. Expenditures are those that result in the acquisition of or additions to fixed assets for land, existing buildings, improvements of grounds, construction of buildings, additions to or remodeling of buildings that the purchase of built-in equipment. These resources can be transferred from and to Current Expense by board resolution.

<u>Special Revenue Fund</u> - The Special Revenue Fund is used to account for the proceeds of specific revenue from State and Federal Government, (other than major capital projects, Debt Service of the Enterprise Funds) and local appropriations that are legally restricted to expenditures for specified purposes.

Proprietary Funds

The focus of Proprietary Fund measurement is upon determination of net income, financial position and cash flows. The generally accepted accounting principles applicable are those similar to businesses in the private sector. The following is a description of the proprietary fund of the Charter School:

Notes to the Basic Financial Statements For the Fiscal Year Ended June 30, 2020

2. SUMMARY OF SIGNIFICANT ACCOUNTING POLICIES (continued)

Enterprise Fund - The Enterprise Fund is utilized to account for operations that were financed and operated in a manner similar to private business enterprises - where the intent of the Charter School is that the costs (i.e. expenses including depreciation and indirect costs) of providing goods or services to the students on a continuing education basis be financed or recovered primarily through user charges; or, where the Charter School has decided that periodic determination of revenues earned, expenses incurred, and/or net income is appropriate for capital maintenance, public policy, management control, accountability or other purposes.

All proprietary funds are accounted for on a cost of services or "capital maintenance" measurement focus. This means that all assets and all liabilities, whether current or noncurrent, associated with their activity are included on their balance sheets. Their reported fund equity (net position) is segregated into invested in capital assets net of related debt and unrestricted net position, if applicable. Proprietary fund type operating statements present increases (revenues) and decreases (expenses) in net total position.

Depreciation of fixed assets used by proprietary funds is charged as an expense against their operations.

Fiduciary Funds

<u>Trust and Agency Funds</u> - The Trust and Agency Funds are used to account for assets held by the Charter School in a trustee capacity or as an agent for individuals, private organizations, other governments and/or other funds.

<u>Agency Funds</u> - Agency Funds are used to account for the assets that the Charter School holds on behalf of others as their agent. Agency Funds are custodial in nature and do not involve measurement of results of operations. Agency Funds include payroll and student activities funds.

C. Measurement Focus

Government-Wide Financial Statements

The government-wide financial statements are prepared using the economic resources measurement focus. All assets and liabilities associated with the operation of the Charter School are included on the Statement of Net Position.

Fund Financial Statements

All governmental funds are accounted for using a flow of current financial resources measurement focus. With this measurement focus, only current assets and current liabilities generally are included on the balance sheet. The statement of revenues, expenditures and changes in fund balances reports on the sources (i.e., revenues and other financing sources) and uses (i.e., expenditures and other financing uses) of current financial resources. This approach differs from the manner in which the

Notes to the Basic Financial Statements For the Fiscal Year Ended June 30, 2020

2. SUMMARY OF SIGNIFICANT ACCOUNTING POLICIES (continued)

governmental activities of the government-wide financial statements are prepared. Governmental fund financial statements therefore include a reconciliation with brief explanations to better identify the relationship between the government-wide statements and the statements for governmental funds.

All proprietary funds are accounted for on a flow of economic resources measurement focus. With this measurement, all assets and all liabilities associated with the operation of these funds are included on the balance sheet. Proprietary fund-type operating statements present increases (i.e., revenues) and decreases (i.e., expenses) in net total position.

Fiduciary funds are reported using the economic resources measurement focus.

D. Basis of Accounting

The modified accrual basis of accounting is used for measuring financial position and operating results of all governmental funds types, expendable trust funds and agency funds. Under the modified accrual basis of accounting, revenues are recognized when they become both measurable and available. "Measurable" means the amount of the transaction can be determined and "available" means collectible within the current period or soon enough thereafter to be used to pay liabilities of the current period. State equalization monies are recognized as revenue during the period in which they are appropriated. A one-year availability period is used for revenue recognition for all other governmental fund revenues. Expenditures are recognized in the accounting period in which the fund liability is incurred, except for principal and interest on general long-term debt which are recorded when due.

The Charter School receives a portion of the local tax levy and state aid from school districts based upon the number of enrolled students. The State Department of Education in conjunction with the local Charter School revises the amounts to be received by the Charter School three times a year based upon the enrollment counts on June 1, October 15, and the last day of the school year. The local tax levy and state aid are susceptible to accrual. The Charter School records the entire anticipated local tax levy to be received at the start of the fiscal year based upon the June 1 enrollment count and certification from the New Jersey State Department of Education, since the revenue is both measurable and available. The Charter School is entitled to receive monies under the established payment schedule, which is revised after each enrollment count date, and the unpaid amount is considered to be an "accounts receivable".

At June 30, 2020, the Charter School will have an accounts receivable or accounts payable based upon the current year final enrollment count.

In its accounting and final reporting, the Charter School follows the pronouncements of the Governmental Accounting Standards Board (GASB) and the pronouncements of the Financial Accounting Standards Board (FASB) and its predecessor organizations issued on or before November 30, 1989, unless they conflict with or contradict GASB pronouncements. The Charter

Notes to the Basic Financial Statements For the Fiscal Year Ended June 30, 2020

2. <u>SUMMARY OF SIGNIFICANT ACCOUNTING POLICIES (continued)</u>

School's proprietary funds have elected not to apply the standards issued by FASB after November 30, 1989.

The accrual basis of accounting is used for measuring financial position and operating results of proprietary fund types and nonexpendable trust funds. Under this method, revenues are recognized in the accounting period in which they are earned and expenses are recognized when they are incurred.

E. Budgets/Budgetary Control

Annual appropriated budgets are prepared in the spring of each year for the general and special revenue funds. The budgets are submitted to the county office for approval. Budgets are prepared using the modified accrual basis of accounting, except for the special revenue fund as described later. The legal level of budgetary control is established at line item accounts within each fund. Line item accounts are defined as the lowest (most specific) level of detail as established pursuant to the minimum chart of accounts referenced in N.J.A.C. 6:20-2A.2(m)1. Transfers of appropriations may be made by School Board resolution at any time during the fiscal year subject to the limitation of P.L 2004 c73 (S 1701).

Formal budgetary integration into the accounting system is employed as a management control device during the year. For governmental funds, there are no substantial differences between the budgetary basis of accounting and accounting principles generally accepted in the United States of America (GAAP) with the exception of the legally mandated revenue recognition of the last state aid payment for budgetary purposes only and the special revenue fund as noted below.

Encumbrance accounting is also employed as an extension of formal budgetary integration in the governmental fund types. Unencumbered appropriations lapse at fiscal year end.

The accounting records of the special revenue fund are maintained on the grant accounting budgetary basis. The grant accounting budgetary basis differs from GAAP in that the grant accounting budgetary basis recognizes encumbrances as expenditures and also recognizes the related revenues, whereas the GAAP basis does not. Sufficient supplemental records are maintained to allow for the presentation of GAAP basis financial reports.

Exhibit C-3 represents a reconciliation of the General Fund revenues and Special Revenue Fund revenues and expenditures from the budgetary basis of accounting as presented in the Budgetary Comparison Schedule - General Fund and Special Revenue Fund to the GAAP basis of accounting as presented in Exhibit B-2.

F. Encumbrances

Under encumbrance accounting purchase orders, contracts and other commitments for the expenditure of resources are recorded to reserve a portion of the applicable appropriation. Open

Notes to the Basic Financial Statements For the Fiscal Year Ended June 30, 2020

2. SUMMARY OF SIGNIFICANT ACCOUNTING POLICIES (continued)

encumbrances in governmental funds, other than the special revenue fund, are reported as reservations of fund balances at fiscal year end as they do not constitute expenditures or liabilities but rather commitments related to unperformed contracts for goods and services.

Open encumbrances in the special revenue fund, for which the Charter School has received advances, are reflected in the balance sheet as deferred revenues at fiscal year end. There were \$0 of encumbrances at June 30, 2020

The encumbered appropriation authority carries over into the next fiscal year. An entry will be made at the beginning of the next fiscal year to increase the appropriation reflected in the certified budget by the outstanding encumbrance amount as of the current fiscal year end.

G. Cash, Cash Equivalents and Investments

Cash and cash equivalents include petty cash, cash in banks and all highly liquid investments with a maturity of three months or less at the time of purchase and are stated at cost plus accrued interest. U.S. Treasury and agency obligations and certificates of deposit with maturities of one year or less when purchased are stated at cost. All other investments are stated at fair value.

New Jersey Charter Schools are limited as to the types of investments and types of financial institutions they may invest in. New Jersey statute 18A:20-37 provides a list of permissible investments that may be purchased by New Jersey Charter Schools.

Additionally, the Charter School has adopted a cash management plan that requires it to deposit public funds in public depositories protected from loss under the provisions of the Governmental Unit Deposit Protection Act ("GUDPA"). GUDPA was enacted in 1970 to protect Governmental Units from a loss of funds on deposit with a failed banking institution in New Jersey.

N.J.S.A. 17:9-41 et. seq. establishes the requirements for the security of deposits of governmental units. The statute requires that no governmental unit shall deposit public funds in a public depository unless such funds are secured in accordance with the Act.

Public depositories include Savings and Loan institutions, banks (both state and national banks) and savings banks, the deposits of which are federally insured. All public depositories must pledge collateral, having a market value at least equal to five percent of the average daily balance of collected public funds, to secure the deposits of Governmental Units. If a public depository fails, the collateral it has pledged, plus the collateral of all other public depositories, is available to pay the full amount of their deposits to the Governmental Units.

H. <u>Inventories and Prepaid Expenses</u>

Inventories and prepaid expenses, which benefit future periods, other than those recorded in the enterprise fund are recorded as an expenditure during the year of purchase.

Notes to the Basic Financial Statements For the Fiscal Year Ended June 30, 2020

2. <u>SUMMARY OF SIGNIFICANT ACCOUNTING POLICIES (continued)</u>

Inventories in the Proprietary Funds are valued at cost, which approximates market, using the first-in-first-out (FIFO) method.

I. Short-Term Interfund Receivables/Payables

Short-term interfund receivables/payables represent amounts that are owed, other than charges for goods or services rendered to/from a particular fund in the Charter School and that are due within one year.

J. Capital Assets

General capital assets result from expenditures in the governmental funds. These assets are reported in the governmental activities column of the government-wide statement of net position but are not reported in the fund financial statements.

All capital assets are capitalized at cost (or estimated historical cost) and updated for additions and retirements during the year. Donated fixed assets are recorded at their fair market value as of the date received. The Charter School maintains a capitalization threshold of \$2,000. Improvements are capitalized; the costs of normal maintenance and repairs that do not add to the value of the asset or materially extend an asset's life are not.

All reported capital assets except for land are depreciated. Improvements are depreciated over the remaining useful lives of the related capital assets. Depreciation is computed using the straight-line method over the following useful lives:

Description of Capital Cost

Estimated Lives (Years)

Furniture and Equipment

7

K. Compensated Absences

Compensated absences are those absences for which employees will be paid, such as vacation and sick leave. A liability for compensated absences that are attributable to services already rendered, and that are not contingent on a specific event that is outside the control of the Charter School and its employees, is accrued as the employees earn the rights to the benefits. Compensated absences that relate to future services, or that are contingent on a specific event that is outside the control of the Charter School and its employees, are accounted for in the period in which such services are rendered or in which such events take place.

The entire sick leave and vacation liabilities are reported on the government-wide financial statements.

Notes to the Basic Financial Statements For the Fiscal Year Ended June 30, 2020

2. SUMMARY OF SIGNIFICANT ACCOUNTING POLICIES (continued)

For governmental fund financial statements, the current portion of unpaid compensated absences is in the amount expected to be paid using expendable available resources. These amounts are recorded in the account "compensated absences payable" in the fund from which the employees who have accumulated unpaid leave are paid. The noncurrent portion of the liability is not reported. The Charter School had a compensated absence liability of \$0 at June 30, 2020.

L. Accrued Liabilities and Long-Term Obligations

All payables, accrued liabilities and long-term obligations are reported in the government-wide financial statements.

In general, payables and accrued liabilities those, once incurred, are paid in a timely manner and in full from current financial resources are reported as obligations of the governmental funds. However, the noncurrent portion of compensated absences and mortgage payable that will be paid from governmental funds are reported as a liability in the fund financial statements only to the extent that they are normally expected to be paid with expendable, available financial resources.

M. Net Position

GASB 63 provides guidance for reporting net position in the statement of financial position and related disclosures. Net Position represents the difference between assets and liabilities. Net investment in capital assets consists of capital assets, net of accumulated depreciation, reduced by the outstanding balance of any borrowing used for the acquisition, construction, or improvement of those assets. Net position is reported as restricted when there are limitations imposed on their use either through the enabling legislation adopted by the Charter School or through external restrictions imposed by creditors, granters, or laws or regulations of other governments. The Charter School's policy is to first apply restricted resources when an expense is incurred for purposes for which both restricted and unrestricted net positions are available.

Fund Balance – Governmental Funds

In the fund financial statements, governmental funds report the following classifications of fund balance:

<u>Nonspendable</u> - includes amounts that cannot be spent because they are either not spendable in form or are legally or contractually required to be maintained intact.

Restricted - includes amounts restricted by external sources (creditors, laws of other governments, etc.) or by constitutional provision or enabling legislation. The Charter School reports the Capital Reserve, Emergency Reserve, Maintenance Reserve and Excess Surplus as Restricted Fund Balance.

Notes to the Basic Financial Statements For the Fiscal Year Ended June 30, 2020

2. SUMMARY OF SIGNIFICANT ACCOUNTING POLICIES (continued)

<u>Committed</u> - includes amounts that can only be used for specific purposes. Committed fund balance is reported pursuant to resolutions passed by the Board of Education, the Charter School's highest level of decision making authority. Commitments may be modified or rescinded only through resolutions approved by the Board of Education. The Charter School reports amounts Designated for Capital Project Fund encumbrances as Committed Fund Balance

<u>Assigned</u> - includes amounts that the Charter School intends to use for a specific purpose, but do not meet the definition of restricted or committed fund balance. Under the Charter School's policy, amounts may be assigned by the Business Administrator. The Charter School reports Year End Encumbrances as Assigned Fund Balance.

<u>Unassigned</u> - is the residual classification for the general fund. This classification represents fund balance that has not been assigned to other funds and that has not been restricted, committed, or assigned to specific purposes within the general fund. The general fund should be the only fund that reports a positive unassigned fund balance amount. In other governmental funds, if expenditures incurred for specific purposes exceeded the amounts restricted, committed, or assigned to those purposes, it may be necessary to report a negative unassigned fund balance.

When an expenditure is incurred for purposes for which both restricted and unrestricted fund balance is available, the Charter School considers restricted funds to have been spent first. When an expenditure is incurred for which committed, assigned, or unassigned fund balance are available, the Charter School considers amounts to have been spent first out of committed funds, then assigned funds, and finally unassigned funds, as needed.

N. Unearned/Deferred Revenue

Unearned/Deferred revenue in the special revenue fund represents cash that has been received but not yet earned.

O. Fund Equity

Reserves represent those portions of fund equity not available for appropriation for expenditure or legally segregated for a specific future use. Designated fund balances represent plans for future use of financial resources.

P. Use of Estimates

The preparation of financial statements in conformity with generally accepted accounting principles require management to make estimates and assumptions that affect reported amounts and disclosures. Actual results could differ from those estimates.

Notes to the Basic Financial Statements For the Fiscal Year Ended June 30, 2020

3. CASH, CASH EQUIVALENTS AND INVESTMENTS

Custodial Credit Risk Related to Deposits - Custodial credit risk is the risk that, in the event of a bank failure, the Charter School's deposits might not be recovered. Although the Charter School does not have a formal policy regarding custodial credit risk, N.J.S.A. 17:9-41 et seq. requires that governmental units shall deposit public funds in public depositories protected from loss under the provisions of the Governmental Unit Deposit Protection Act (GUDPA). Under the Act, the first \$250,000 of governmental deposits in each insured depository is protected by the Federal Deposit Insurance Corporation (FDIC). Public funds owned by the Charter School in excess of FDIC insured amounts are protected by GUDPA. However, GUDPA does not protect intermingled agency funds such as salary withholdings, and student activity funds, or funds that may pass to the Charter School relative to the happening of a future condition. Such funds are classified as uninsured and uncollateralized. As of June 30, 2020, the charter schools case balance was insured for \$250,000 by the FDIC and the remaining balance was subject to provisions of GUDPA.

Investments

The Board is permitted to invest public funds in accordance with the types of securities authorized by N.J.S.A. 18A:20-37. Examples of the allowable investments are bonds or other obligations of the United States or obligations guaranteed by the United States of America, Government Money Market.

Investments

Mutual Funds, bonds or other obligations of the Charter School or bonds or other obligations of the local unit or units within which the Charter School is located, Local Government investment pools, and agreements or the repurchase of fully collateralized securities, if transacted in accordance with the above statute.

As of June 30, 2020, the Charter School had no investments.

4. RELATED PARTY TRANSACTIONS COLLEGE ACHIEVE PUBLIC CHARTER SCHOOLS, INC.

Operating Leases

On June 1, 2017, the Charter School entered into a sublease agreement with College Achieve Public Charter Schools, Inc. in effect for school facilities on Oliver Street in Paterson, New Jersey. Under this agreement, the Charter School paid \$99,069 per month rent, fiscal year ending June 30, 2020. This amounts to 10% above the amount paid by the sublandlord to the landlord. Total rental payments under this sublease for the fiscal year ended June 30, 2020 were \$1,188,817. In addition, the sublandlord waived the requirement for a security deposit.

In July, 2020, the Charter School renewed the term for an additional two year period commencing July 1, 2020 and ending June 30, 2024.

Notes to the Basic Financial Statements For the Fiscal Year Ended June 30, 2020

4. RELATED PARTY TRANSACTIONS COLLEGE ACHIEVE PUBLIC CHARTER SCHOOLS, INC. (continued)

Management Agreement

In June 2017, the Charter School entered into an educational management agreement with College Achieve Public Schools, Inc., (CAPS) to manage the operation of the school for the period July 1, 2017 to June 30, 2018 (Initial Term) 2 years. The agreement can be extended for 5 additional terms of two years. During its term the Charter School will pay a service fee equal to a percent of the Charter's School revenues during the contract term. The management fee for year ending June 30, 2020 amounted to \$1,831,942.

5 PENISON PLANS

<u>Description of Plans</u> - Substantially all of the employees of the School are covered by either the Public Employee's Retirement System or the Teacher's Pension and Annuity Fund (both of which are contributory defined benefits plans). Both were established by state statute and are administered by the New Jersey Division of Pension and Benefit (Division). According to the State of New Jersey Administrative Code, all obligations of both Systems will be assumed by the State of New Jersey should the Systems terminate. The Division issues a publicly available financial report that includes the financial statements and required supplementary information for the Public Employees Retirements System and the Teacher's Pension and Annuity Fund. These reports may be obtained by writing to the Division of Pensions and Benefits, PO Box 295, Trenton, New Jersey, 08625.

<u>Teachers' Pension and Annuity Fund (TPAF)</u> - The Teachers' Pension and Annuity Fund was established as of January 1,1955, under the provisions of N.J.S.A. 18A:66 to provide coverage including post-retirements health care to substantially all full time certified teachers or professional staff of the public school systems in the State.

The Teachers' Pension and Annuity Fund is considered a cost-sharing multiple-employer plan with a special funding situation, as under current statute, all employer contributions are made by the State of New Jersey on behalf of the School and the systems other related non-contributing employers. Membership is mandatory for substantially all teachers or members of the professional staff certified by the State Board of Examiners, and employees of the Department of Education who have titles that are unclassified, professional and certified.

<u>Public Employees' Retirement System (PERS)</u> - The public Employees' Retirement Systems (PERS) was established as of January 1, 1955 under the provisions of N.J.S.A. 43:15A to provide coverage including post-retirement health care to substantially all full time employees of the State or any county municipality, School, or public agency provided the employee is not a member of another state-administered retirement system. The public Employees' Retirement System is a cost-sharing multiple-employer plan. Membership is mandatory for substantially all full time employees of the State of New Jersey or any county, municipality, School, or public agency, provided the employee is not required to be a member of another state administered retirement system or other state or local jurisdiction.

Notes to the Basic Financial Statements For the Fiscal Year Ended June 30, 2020

5 PENISON PLANS (continued)

<u>Defined Contribution Retirement Program (DCRP)</u> - The Defined Contribution Retirement Program (DCRP) was established under the provision of Chapter 92, P.L. 2007 and Chapter 103, P.L. 2007 to provide coverage to elected and certain appointed officials, effective July 1, 2007. Membership is mandatory for such individuals with vesting occurring after one year of membership.

<u>Vesting and Benefit Provisions</u> - The vesting and benefit provisions for PERS are set by N.J.S.A 43:15a and 43:03B and N.J.S.A. 18A: for TPAF. All benefits vest after eight to ten years of service, except for medical benefits that vest after 25 years of service. Retirements benefits for age and service are available at age 55 and are generally determine to be 1/55 of the final average salary for each year of service credit as defined.

Final average salary equals the average salary for the final three years of service prior to retirement (or highest three years' compensation if other than the final three years). Members may seek early retirement after achieving 25 years of service credit or they may elect deferred retirement after achieving eight to ten years of service in which case benefits would begin the first day of the month after the member attains normal retirement age.

The TPAF and PERS provides for specified medical benefits for member who retire after achieving 25 years of qualified service, as defined, or under the disability provisions of the System.

Members are always fully vested for their own contributions and, after three years of service credit, become vested for 2% of related interest earned on the contributions. In the case of death before retirement, members' beneficiaries are entitled to full interest credited to the member's accounts.

<u>Significant Legislation</u> - Effective June 28, 2011, P.L. 2011, c. 78 enacted certain changes in the operations and benefit provisions of the TPAF and the PERS systems.

<u>Pension Plan Design Changes</u> - Effective June 28, 2011, P.L. 2011, c. 78, new members of TPAF and PERS, hired on or after June 28, 2011, will need 30 years of creditable service and have attained the age of 65 for receipt of the early retirement benefit without a reduction of 1/4 of 1% for receipt of the early retirement benefit without a reduction of 1/4 of 1% for each month that the member is under age 65. New members will be eligible for a service retirement benefit at age 65.

<u>Funding Changes</u> - Under the new legislation, the methodology for calculating the unfunded accrued liability payment portion of the employer's annual pension contribution to the PERS, and TPAF. The unfunded actuarial accrued liability (UAAL) will be amortized for each plan over an open-ended 30 year period and paid in level dollars. Beginning with the July 1, 2019 actuarial valuation (July 1, 2018 for PERS), the UAAL will be amortized over a closed 30 year period until the remaining period reaches 20, when the amortization period will revert to an open-ended 20 year period.

Notes to the Basic Financial Statements For the Fiscal Year Ended June 30, 2020

5 PENISON PLANS (continued)

COLA Suspension

The payment of automatic cost-of-living adjustment to current and future retirees and beneficiaries are suspended until reactivated as permitted by this law.

Contribution Requirements

The contribution policy is set by N.J.S.A. 43:15A and N.J.S.A. 18:66, and requires contributions by active members and contributing employers. Plan member and employer contributions may be amended by State of New Jersey legislation.

Effective June 28, 2011, P.L. 2001, c. 78 provides for increases in the employee contribution rates: from 5.5% to 6.5% plus an additional 1% phased-in over 7 years beginning in the first year, meaning after 12 months, after the law's effective date for TPAF and PERS.

Employers are required to contribute at an actuarially determined rate in both TPAF and PERS. The actuarially determined contribution includes funding for cost-of-living adjustments, non-contributory death benefits, and post-retirement medical premiums. Under current statute the School is a non-contributing employer of TPAF (i.e., the State of New Jersey makes the employer contribution on behalf of public school districts and Schools).

Annual Pension Costs (APC)

Per the requirements of GASB Statement No. 27 for the year ended June 30, 2011 for TPAF, which is a cost sharing plan with special funding situations, annual pension cost differs from the annual required contribution. For PERS, which is a cost sharing multi-employer defined benefit pension plan, the annual pension cost equals contributions made. TPAF employer contributions are made annually by the State of New Jersey to the pension system on behalf of the School.

PERS employer contributions are made annually by the School to the pension system in accordance with Chapter 114, P.L. 1997. In the DCRP, which is a defined contribution plan, member contributions are matched by a 3% employer contribution.

The School's contribution to PERS for the year ended June 30, 2020 was \$31,214.

In accordance with N.J.S.A 18A:66-66 the School recorded as revenue \$168,157 for the year ended June 30, 2017 for the employer's share of social security contributions for TPAF members, as calculated on their base salaries. Also the State paid \$278,531 into the TPAF pension representing on-behalf employer's portion of the TPAF Pension System Contributions, TPAF Post-Retirement Medical Benefits Contributions and TPAF Long Term Disability Insurance Premium Contributions for the School. These amounts have been included in the school wide financial statements and the fund financial statements as a revenue and expenditure in accordance with GASB No. 24.

Notes to the Basic Financial Statements For the Fiscal Year Ended June 30, 2020

6 PENSION PLANS – GASB 68 DISCLOSURES

Teachers' Pension and Annuity Fund (TPAF)

Summary of Significant Accounting Policies

For purposes of measuring the net pension liability, deferred outflows of resources and deferred inflows of resources related to pensions, and pension expense, information about the fiduciary net position of the Teachers' Pension and Annuity Fund (TPAF) and additions to/deductions from the TPAF's fiduciary net position have been determined on the same basis as they are reported by the TPAF.

For this purpose, benefit payments (including refunds of employee contributions) are recognized when due and payable in accordance with the benefit terms. Investments are reported at fair value.

Pension Liabilities, Pension Expense, and Deferred Outflows of Resources and Deferred Inflows of Resources Related to Pension

The employer contributions for the Charter School are legally required to be funded by the State in accordance with N.J.S.A 18:66-33. Therefore, the Charter School (employer) is considered to be in a special funding situation as defined by GASB Statement No. 68 and the State is treated as a non-employer contributing entity. Since the Charter School (employer) does not contribute directly to the plan (except for employer specific financed amounts), there is no net pension liability or deferred outflows or inflows to report in the financial statements of the Charter School. However, the state's portion of the net pension liability that was associated with the Charter School was -0- as measured on June 30, 2019 and -0- as measured on June 30, 2018.

For the year ended June 30, 2020, the Charter School recognized pension expense of -0- and revenue of -0- for support provided by the State. The measurement period for the pension expense and revenue reported in the Charter School's financial statements (A-2) at June 30, 2020 is based upon changes in the collective net pension liability with a measurement period of June 30, 2019 through June 30, 2018. Accordingly, the pension expense and the related revenue associated with the support provided by the State are based upon the changes in the collective net pension liability between July 1, 2018 and June 30, 2019.

Although the Charter School does not report net pension liability or deferred outflows or inflows related to the TPAF, the following schedule illustrates the collective net pension liability and deferred items and the State's portion of the net pension liability associated with the Charter School. The collective amounts are the total of all New Jersey local governments participating in the TPAF plan.

Notes to the Basic Financial Statements For the Fiscal Year Ended June 30, 2020

6 PENSION PLANS – GASB 68 DISCLOSURES (continued)

Collective Net Pension Liability

Component of Net Pension Liability

The components of the collective net pension liability of the participating employers as of June 30, 2019 were as follows:

Total pension liability \$84,215,846,719
Plan fiduciary net position 22,696,734,276
Net pension liability \$61,519,112,443

Plan fiduciary net position as a percentage of the

total pension liability 26.95%

The total pension liability for the June 30, 2019 measurement date was determined by an actuarial valuation as of July 1, 2018, which was rolled forward to June 30, 2019. This actuarial valuation used the following actuarial assumptions, applied to all periods in the measurement:

Inflation rate:

Price 2.75%

Wage 3.25%

Salary Increases:

Through 2026 1.55% – 4.45%

based on years of service

Thereafter 2.75 - 5.65%

based on years of service

Investment Rate of Return: 7.00%

Pre-retirement mortality rates were based on the Pub-2010 Teachers Above-Median Income Employee mortality table with a 93.9% adjustment for males and 85.3% adjustment for females, and with future improvement from the base year of 2010 on a generational basis. Post-retirement mortality rates were based on the Pub-2010 Teachers Above-Median Income Healthy Retiree mortality table with a 114.7% adjustment for males and 99.6% adjustment for females, and with future improvement from the base year of 2010 on a generational basis. Disability mortality rates were based on the Pub-2010 Non-Safety Disabled Retiree mortality table with a 106.3% adjustment for males and 100.3% adjustment for females, and with future improvement from the base year of 2010 on a generational basis. Mortality improvement is based on Scale MP-2019.

The actuarial assumptions used in the July 1, 2018 valuation were based on the results of an actuarial experience study for the period July 1, 2015 to June 30, 2018.

Notes to the Basic Financial Statements For the Fiscal Year Ended June 30, 2020

6 PENSION PLANS – GASB 68 DISCLOSURES (continued)

Long-Term Expected Rate of Return

In accordance with State statute, the long-term expected rate of return on plan investments (7.00% at June 30, 2019) is determined by the State Treasurer, after consultation with the Directors of the Division of Investment and Division of Pensions and Benefits, the board of trustees and the actuaries. The long-term expected rate of return was determined using a building block method in which best-estimate ranges of expected future real rates of return (expected returns, net of pension plan investment expense and inflation) are developed for each major asset class. These ranges are combined to produce the long-term expected rate of return by weighting the expected future real rates of return by the target asset allocation percentage and by adding expected inflation. Best estimates of arithmetic real rates of return for each major asset class included in TPAF's target asset allocation as of June 30, 2019 are summarized in the following table:

		Long Term
	Target	Expected Real
Asset Class	Allocation	Rate of Return
Risk mitigation strategies	3.00%	4.67%
Cash equivalents	5.00%	2.00%
U.S. Treasuries	5.00%	2.68%
Investment grade credit	10.00%	4.25%
High yield	2.00%	5.37%
Private credit	6.00%	7.92%
Real assets	2.50%	9.31%
Real estate	7.50%	8.33%
US equity	28.00%	8.26%
Non-U.S. developed markets equity	12.50%	9.00%
Emerging markets equity	6.50%	11.37%
Private equity	12.00%	10.85%

Discount Rate

The discount rate used to measure the total pension liability was 5.60% as of June 30, 2019. This single blended discount rate was based on the long-term expected rate of return on pension plan investments of 7.00% and a municipal bond rate of 3.50% as of June 30, 2019 based on the Bond Buyer GO 20-Bond Municipal Bond Index, which includes tax-exempt general obligation municipal bonds with an average rating of AA/Aa or higher. The projection of cash flows used to determine the discount rate assumed that contributions from plan members will be made at the current member contribution rates and that contributions from employers will be made based on 70% of the actuarially determined contributions. Based on those assumptions, the plan's fiduciary net position was projected to be available to make projected future benefit payments of current plan members through 2054. Therefore, the long-term expected rate of return on plan investments was applied to projected benefit payments through 2054 and the municipal bond rate was applied to projected benefit payments after that date in determining the total pension liability.

Notes to the Basic Financial Statements For the Fiscal Year Ended June 30, 2020

6 PENSION PLANS – GASB 68 DISCLOSURES (continued)

Sensitivity of the Net Pension Liability to Changes in the Discount Rate

The following presents the net pension liability of the State as of June 30, 2019 calculated using the discount rate as disclosed above as well as what the State's net pension liability would be if it was calculated using a discount rate that is 1-percentage point lower or 1-percentage-point higher than the current rate:

At 1% decrease (4.60%)	At current discount rate (5.60%)	At 1% increase (6.60%)	
\$72,544,649,801	61,519,112,443	52,371,397,951	

Collective Deferred Outflows of Resources and Deferred Inflows of Resources

The following presents a summary of changes in the collective deferred outflows of resources and deferred inflows of resources (excluding employer specific amounts) for the year ended June 30, 2019:

			Beginning			End
	Year of	Amortization	of year			of year
	deferral	period	Balance	Additions	Deductions	Balance
Deferred Outflows of Resources:						
Differences between expected and actual experience	2015	8.30 years	\$ 189,214,650		44,003,407	145,211,243
	2017	8.30 years	179,419,108		28,479,224	150,939,884
	2018	8.29 years	1,051,605,259		144,253,122	907,352,137
Subtotal			1,420,239,017		216,735,753	1,203,503,264
Changes of assumptions	2014	8.50 years	1,076,424,469		307,549,848	768,874,621
	2015	8.30 years	3,063,649,492		712,476,627	2,351,172,865
	2016	8.30 years	6,913,685,892		1,304,469,036	5,609,216,856
Subtotal			11,053,759,853		2,324,495,511	8,729,264,342
Total Deferred Outflows			\$ 12,473,998,870		2,541,231,264	9,932,767,606
Deferred Inflows of Resources:						
Differences between expected						
and actual experience	2014	8.50 years	10,252,211		2,929,202	7,323,009
	2016	8.30 years	85,977,601		16,222,189	69,755,412
	2019	8.04 years		155,621,840	19,355,950	136,265,890
Subtotal			96,229,812	155,621,840	38,507,341	213,344,311
Changes of assumptions	2017	8.30 years	10,084,192,916		1,600,665,542	8,483,527,374
	2018	8.29 years	5,994,557,085		822,298,640	5,172,258,445
	2019	8.04 years		4,005,548,119	498,202,502	3,507,345,617
Subtotal			16,078,750,001	4,005,548,119	2,921,166,684	17,163,131,436
Differences between projected	2015	5 years	(192,642,062)		(192,642,062)	
on pension plan investments	2016	5 years	(863,710,385)		(431,855,193)	(431,855,192)
	2017	5 years	678,024,787		226,008,263	452,016,524
	2018	5 years	384,121,486		96,030,371	288,091,115
	2019	5 years		(181,103,464)	(36,220,693)	(144,882,771)
Subtotal			5,793,826	(181,103,464)	(338,679,314)	163,369,676
Total Deferred Inflows			\$ 16,180,773,639	3,980,066,495	2,620,994,711	17,539,845,423

Notes to the Basic Financial Statements For the Fiscal Year Ended June 30, 2020

6 PENSION PLANS – GASB 68 DISCLOSURES (continued)

Amounts reported as deferred outflows of resources and deferred inflows of resources (excluding employer specific amounts) related to pensions will be recognized in pension expense as follows:

Year ending	
June 30:	_
2020	(\$272,405,510)
2021	(704,260,700)
2022	(630,562,767)
2023	(1,216,378,743)
2024	(2,381,316,232)
Thereafter	(2,402,153,865)
Total	(\$7,607,077,817)

Pension Expense

The components of allocable pension expense, which exclude pension expense related to specific liabilities of individual employers, for the year ending June 30, 2019 are as follows:

Service cost	\$1,882,081,572
Interest on total pension liability	4,201,672,382
Member contributions	(846,166,328)
Administrative expense	13,922,385
Expected investment return net of investment expenses	(1,542,884,759)
Pension expense related to specific liabilities of individual employers	(300,112)
Recognition (amortization) of deferred inflows/outflows of resources:	
Recognition of economic/demographic gains or losses	178,228,412
Recognition of assumption changes or inputs	(596,671,173)
Recognition of investment gains or losses	338,679,314
Total pension expense	\$3,628,561,693

Pension Plan Fiduciary Net Position

Detailed information about the pension plan's fiduciary net position is available in the separately issued State of New Jersey Divisions of Pensions and Benefits financial report at: http://www.nj.gov/treasury/pensions/financial-rprts-home.shtml.

Notes to the Basic Financial Statements For the Fiscal Year Ended June 30, 2020

6 PENSION PLANS – GASB 68 DISCLOSURES (continued)

Public Employees' Retirement System (PERS)

Summary of Significant Accounting Policies

For purposes of measuring the net pension liability, deferred outflows of resources and deferred inflows of resources related to pensions, and pension expense, information about the fiduciary net position of the PERS and additions to/deductions from PERS fiduciary net position have been determined on the same basis as they are reported by PERS. For this purpose, benefit payments (including refunds of employee contributions) are recognized when due and payable in accordance with the benefit terms. Investments are reported at fair value.

Pension Liabilities, Pension Expense, and Deferred Outflows of Resources and Deferred Inflows of Resources Related to Pension

At June 30, 2020, the Charter School reported a liability of \$569,245 for its proportionate share of the net pension liability. The net pension liability was measured as of June 30, 2019, and the total pension liability was determined by an actuarial valuation as of July 1, 2018, which was rolled forward to June 30, 2019.

The Charter School's proportion of the net pension liability is based on the ratio of the contributions as an individual employer to total contributions to the PERS during the years ended June 30, 2019. At June 30, 2019, the Charter School's proportion was .003159%.

For the year ended June 30, 2020, the Charter School recognized pension expense of \$163,744. At June 30, 2020, the Charter School reported deferred outflows of resources and deferred inflows of resources related to PERS from the following sources:

	Deferred Outflows of	Deferred Inflows of
	Resources	Resources
Differences between expected and actual		
experience	\$ 10,217	\$ 2,515
Changes of assumptions	56,841	197,583
Net difference between projected and actual		
earnings on pension plan investments	0	8,896
Changes in proportion and differences between		
Charter School contributions and proportionate		
share of contributions	578,256	0
Charter School contributions subsequent to the		
measurement date.	31,214	0
Total	\$676,528	\$299,084

Notes to the Basic Financial Statements For the Fiscal Year Ended June 30, 2020

6 PENSION PLANS – GASB 68 DISCLOSURES (continued)

The Charter School reported \$31,214 as deferred outflows of resources related to pensions resulting from school Charter School contributions subsequent to the measurement date (i.e. for the school year ended June 30, 2020, the plan measurement date was June 30, 2019) will be recognized as a reduction of the net pension liability measured as of June 30, 2020.

Amounts reported as deferred outflows of resources and deferred inflows of resources related to pensions will be recognized in pension expense as follows:

	Year Ended June 30:	
2020	(\$8,606)	
2021	(22,248)	
2022	(19,919)	
2023	(38,425)	
2024	(75,226)	
Total:	(\$164,424)	

Collective Net Pension Liability

Component of Net Pension Liability

The components of the collective net pension liability of the participating employers as of June 30, 2019 are as follows:

	State	Local	Total
Total pension liability	\$29,512,766,255	41,491,463,886	71,004,230,141
Plan fiduciary net position	6,500,345,915	23,347,631,751	29,847,977,666
Net pension liability	\$23,012,420,340	18,143,832,135	41,156,252,475

Actuarial Assumptions

The collective total pension liability for the June 30, 2019 measurement date was determined by an actuarial valuation as of July 1, 2018, which was rolled forward to June 30, 2019. This actuarial valuation used the following actuarial assumptions:

Notes to the Basic Financial Statements For the Fiscal Year Ended June 30, 2020

6 PENSION PLANS – GASB 68 DISCLOSURES (continued)

Inflation rate:

Price 2.75%

Wage 3.25%

Salary Increases:

Through 2026 2.00% – 6.00%

based on years of service

Thereafter 3.00 - 7.00%

based on years of service

Investment Rate of Return: 7.00%

Pre-retirement mortality rates were based on the Pub-2010 General Below-Median Income Employee mortality table with an 82.2% adjustment for males and 101.4% adjustment for females, and with future improvement from the base year of 2010 on a generational basis. Post-retirement mortality rates were based on the Pub-2010 General Below-Median Income Healthy Retiree mortality table with a 91.4% adjustment for males and 99.7% adjustment for females, and with future improvement from the base year of 2010 on a generational basis. Disability retirement rates used to value disabled retirees were based on the Pub-2010 Non-Safety Disabled Retiree mortality table with a 127.7% adjustment for males and 117.2% adjustment for females, and with future improvement from the base year of 2010 on a generational basis. Mortality improvement is based on Scale MP-2019.

The actuarial assumptions used in the July 1, 2018 valuation were based on the results of an actuarial experience study for the period July 1, 2014 to June 30, 2018.

In accordance with State statute, the long-term expected rate of return on plan investments (7.00% at June 30, 2019) is determined by the State Treasurer, after consultation with the Directors of the Division of Investment and Division of Pensions and Benefits, the board of trustees and the actuaries. The long-term expected rate of return was determined using a building block method in which best-estimate ranges of expected future real rates of return (expected returns, net of pension plan investment expense and inflation) are developed for each major asset class. These ranges are combined to produce the long-term expected rate of return by weighting the expected future real rates of return by the target asset allocation percentage

The actuarial assumptions used in the July 1, 2018 valuation were based on the results of an actuarial experience study for the period July 1, 2014 to June 30, 2018.

In accordance with State statute, the long-term expected rate of return on plan investments (7.00% at June 30, 2019) is determined by the State Treasurer, after consultation with the Directors of the Division of Investment and Division of Pensions and Benefits, the board of trustees and the actuaries. The long-term expected rate of return was determined using a building block method in which best-estimate ranges of expected future real rates of return (expected returns, net of pension plan investment expense and inflation) are developed for each major asset class. These ranges are

Notes to the Basic Financial Statements For the Fiscal Year Ended June 30, 2020

6 PENSION PLANS – GASB 68 DISCLOSURES (continued)

combined to produce the long-term expected rate of return by weighting the expected future real rates of return by the target asset allocation percentage and by adding expected inflation. Best estimates of arithmetic rates of return for each major asset class included in PERS's target asset allocation as of June 30, 2019 are summarized in the following table:

		Long Term
	Target	Expected Real
Asset Class	Allocation	Rate of Return
Risk mitigation strategies	3.00%	4.67%
Cash equivalents	5.00%	2.00%
U.S. Treasuries	5.00%	2.68%
Investment grade credit	10.00%	4.25%
High yield	2.00%	5.37%
Private credit	6.00%	7.92%
Real assets	2.50%	9.31%
Real estate	7.50%	8.33%
US equity	28.00%	8.26%
Non-U.S. developed markets equity	12.50%	9.00%
Emerging markets equity	6.50%	11.37%
Private equity	12.00%	10.85%

Discount Rate

The discount rate used to measure the total pension liability was 6.28% as of June 30, 2019. This single blended discount rate was based on the long-term expected rate of return on pension plan investments of 7.00% and a municipal bond rate of 3.50% as of June 30, 2019 based on the Bond Buyer GO 20-Bond Municipal Bond Index, which includes tax-exempt general obligation municipal bonds with an average rating of AA/Aa or higher.

The projection of cash flows used to determine the discount rate assumed that contributions from plan members will be made at the current member contribution rates and that contributions from employers will be made based on 70% of the actuarially determined contributions for the State employers and 100% of actuarially determined contributions for the local employers.

Based on those assumptions, the plan's fiduciary net position was projected to be available to make projected future benefit payments of current plan members through 2057. Therefore, the long-term expected rate of return on plan investments was applied to projected benefit payments through 2057 and the municipal bond rate was applied to projected benefit payments after that date in determining the total pension liability.

Sensitivity of the Collective Net Pension Liability to Changes in the Discount Rate

The following presents the collective net pension liability of the participating employers as of June 30, 2019, calculated using the discount rate as disclosed above as well as what the collective net pension liability would be if it was calculated using a discount rate that is 1-percentage point lower or 1-percentage-point higher than the current rate:

Notes to the Basic Financial Statements For the Fiscal Year Ended June 30, 2020

6 PENSION PLANS – GASB 68 DISCLOSURES (continued)

	At 1% decrease (4.66%)	At current discount rate (5.66%)	At 1% increase (6.66%)
State	\$26,475,719,181	\$23,012,420,340	\$20,102,167,445
Local	22,918,608,260	18,143,832,135	14,120,406,763
Total	\$49,394,327,441	\$41,156,252,475	\$34,222,574,208

Collective Deferred Outflows of Resources and Deferred Inflows of Resources

The following presents a summary of changes in the collective deferred outflows of resources and deferred inflows of resources (excluding employer specific amounts) for the year ended June 30, 2019:

			Beginning			End
	Year of	Amortization	of year			of year
	deferral	period	Balance	Additions	Deductions	Balance
Deferred Outflows of Resources:						
State:						
Differences between expected and actual experience	2015	5.72 years	\$ 120,822,485		70,245,632	50,576,853
	2016	5.57 years	204,825,863		79,698,780	125,127,083
	2017	5.48 years	86,974,603		24,992,702	61,981,901
Subtotal			412,622,951		174,937,114	237,685,837
Changes of assumptions	2014	6.44 years	117,496,263		81,594,626	35,901,637
	2015	5.72 years	526,944,282		306,362,955	220,581,327
	2016	5.57 years	1,671,733,235		650,479,859	1,021,253,376
Subtotal		•	2,316,173,780		1,038,437,440	1,277,736,340
Difference between majorited and extent						
Differences between projected and actual investment earnings on pension plan investments	2015	5 years	85,258,264		85,258,264	
investment earnings on pension plan investments	2015	5 years	267,616,692		133,808,347	133,808,345
	2016	5 years 5 years	(192,255,103)		(64,085,035)	(128,170,068)
	2017	5 years	(93,581,177)		(23,395,294)	(70,185,883)
	2019	5 years	(93,381,177)	108,525,199	21,705,040	86,820,159
Subtotal	2019	3 years	 67,038,676	108,525,199	153,291,322	22,272,553
Subtotal State			 2,795,835,407	108,525,199	1,366,665,876	1,537,694,730
Subtotal State			 2,775,055,407	100,323,177	1,500,005,070	1,557,054,750
Local:						
Differences between expected and actual experience	2015	5.72 years	195,150,881		113,459,816	81,691,065
	2016	5.57 years	72,386,473		28,165,943	44,220,530
	2017	5.48 years	107,944,381		31,018,501	76,925,880
	2019	5.21 years		149,209,849	28,639,126	120,570,723
Subtotal			 375,481,735	149,209,849	201,283,386	323,408,198
Changes of assumptions	2014	6.44 years	155,843,811		108,224,870	47,618,941
	2015	5.72 years	703,384,183		408,944,294	294,439,889
	2016	5.57 years	2,385,275,715		928,122,846	1,457,152,869
Subtotal			 3,244,503,709		1,445,292,010	1,799,211,699
Subtotal Local			3,619,985,444	149,209,849	1,646,575,396	2,122,619,897
Total deferred outflows or resources			\$ 6,415,820,851	257,735,048	3,013,241,272	3,660,314,627

Notes to the Basic Financial Statements For the Fiscal Year Ended June 30, 2020

6 PENSION PLANS – GASB 68 DISCLOSURES (continued)

			Beginning			End
	Year of	Amortization	of year			of year
	deferral	period	Balance	Additions	Deductions	Balance
Deferred Outflows of Resources:						
State:						
Differences between expected and actual experience	2018	5.63 years	197,745,433		42,709,597	155,035,836
	2019	5.21 years		12,049,899	2,312,840	9,737,059
Subtotal			197,745,433	12,049,899	45,022,437	164,772,895
Changes of assumptions	2017	5.48 years	2,820,321,235		810,437,137	2,009,884,098
	2018	5.63 years	1,950,565,161		421,288,372	1,529,276,789
	2019	5.21 years		1,331,575,936	255,580,794	1,075,995,142
Subtotal			4,770,886,396	1,331,575,936	1,487,306,303	4,615,156,029
Subtotal State		-	4,968,631,829	1,343,625,835	1,532,328,740	4,779,928,924
Local:						
Differences between expected and actual experience	2018	5.63 years	101,525,444		21,927,742	79,597,702
Subtotal		\-	101,525,444		21,927,742	79,597,702
Changes of assumptions	2017	5.48 years	3,629,610,513		1,042,991,527	2,586,618,986
	2018	5.63 years	2,666,045,055		575,819,666	2,090,225,389
	2019	5.21 years		1,951,972,924	374,658,911	1,577,314,013
Subtotal		•	6,295,655,568	1,951,972,924	1,993,470,104	6,254,158,388
Differences between projected and actual investment		•				
earnings on pension plan investments	2015	5 years	(118,977,340)		(118,977,340)	
	2016	5 years	(665,141,404)		(332,570,701)	(332,570,703)
	2017	5 years	598,659,958		199,553,320	399,106,638
	2018	5 years	370,147,142		92,536,786	277,610,356
	2019	5 years		(74,646,907)	(14,929,381)	(59,717,526)
Subtotal		-	184,688,356	(74,646,907)	(174,387,316)	284,428,765
Subtotal Local		-	6,581,869,368	1,877,326,017	1,841,010,530	6,618,184,855
Total deferred inflows of resources		-	11,550,501,197	3,220,951,852	3,373,339,270	11,398,113,779

Amounts reported as deferred outflows of resources and deferred inflows of resources (excluding employer specific amounts) related to pensions will be recognized in pension expense as follows:

	State	Local	Total
Year ending			
June 30:			
2020	\$(402,064,526)	(520,291,557)	(922,356,083)
2021	(1,156,909,505)	(1,687,816,332)	(2,844,725,837)
2022	(1,100,595,185)	(1,507,121,650)	(2,607,716,835)
2023	(528,507,313)	(707,671,269)	(1,236,178,582)
2024	(54,157,665)	(72,664,150)	(126,821,815)
Total	\$(3,242,234,194)	(4,495,564,958)	(7,737,799,152)

Changes in Proportion

The previous amounts do not include employer specific deferred outflows of resources and deferred inflows of resources related to changes in proportion. These amounts should be recognized (amortized) by each employer over the average of the expected remaining service lives of all plan members, which is 5.21, 5.63, 5.48, 5.57, 5.72, and 6.44 years for the 2019, 2018, 2017, 2016, 2015, and 2014 amounts, respectively.

Notes to the Basic Financial Statements For the Fiscal Year Ended June 30, 2020

6 PENSION PLANS – GASB 68 DISCLOSURES (continued)

Pension Expense

The components of allocable pension expense, which exclude pension expense related to specific liabilities of individual employers, for State and local employers for the year ending June 30, 2019 are as follows:

<u>2020</u>	<u>2019</u>	<u>2018</u>
\$526,757,589	\$803,761,000	\$1,330,518,589
1,701,980,100	2,382,273,210	4,084,253,310
(355,581,371)	(553,610,183)	(909,191,554)
6,593,343	14,664,098	21,257,441
(446,287,688)	(1,478,181,305)	(1,924,468,993)
(237,877)	(6,923,099)	(7,160,976)
129,914,677	179,355,644	309,270,321
(448,868,863)	(548,178,094)	(997,046,957)
153,291,322	174,387,316	327,678,638
\$1,267,561,232	\$967,548,587	\$2,235,109,819
	\$526,757,589 1,701,980,100 (355,581,371) 6,593,343 (446,287,688) (237,877) 129,914,677 (448,868,863) 153,291,322	\$526,757,589 \$803,761,000 1,701,980,100 2,382,273,210 (355,581,371) (553,610,183) 6,593,343 14,664,098 (446,287,688) (1,478,181,305) (237,877) (6,923,099) 129,914,677 179,355,644 (448,868,863) (548,178,094) 153,291,322 174,387,316

Sensitivity of the Charter School's Proportionate Share of the Net Pension Liability to Changes in the Discount Rate

The following presents the Charter School's proportionate share of the net pension liability measured as of June 30, 2019 and 2018, respectively, calculated using the discount rate of 5.60% and 5.66%, respectively, as well as what the Charter School's proportionate share of the net pension liability would be if it were calculated using a discount rate that is 1-percentage-point lower or 1-percentage-point higher than the current rate:

		2018	
	1% Decrease (4.66%)	Current Discount Rate (5.66%)	1% Increase (6.66%)
Charter School's proportionate share of the net pension liability	-0-	-0- 2019	-0-
	1% Decrease (4.60%)	Current Discount Rate (5.60%)	1% Increase (6.60%)
Charter School's proportionate share of the net pension liability	\$671,709	\$569,245	\$466,781

Notes to the Basic Financial Statements For the Fiscal Year Ended June 30, 2020

6 PENSION PLANS – GASB 68 DISCLOSURES (continued)

Pension Plan Fiduciary Net Position

Detailed information about the pension plan's fiduciary net position is available in the separately issued State of New Jersey Divisions of Pensions and Benefits financial report at: http://www.nj.gov/treasury/pensions/financial-rprts-home.shtml

7 POST RETIREMENT BENEFITS

<u>State Health Benefit Program Fund - Local Education Retired (including Prescription Drug Program Fund)</u>

General Information about the OPEB Plan

The State of New Jersey Provides employer-paid coverage to members of the TPAF who retire from a board of education or county college with 25 year of service or on a disability retirement. Under the provision of Chapter 126, P. L. 1992, the State also provides employer-paid coverage to members of PERS and Alternate Benefits Program (ABP) who retire from a board of education or county college with 25 years of service or on a disability retirement if the member's employer does not provide this coverage. Certain local participating employers also provide post-retirement medical coverage to their employees. Retirees who are not eligible for employer paid health coverage at retirement can continue in the program if their employer participates in this program or if they are participating in the health benefits plan of their former employer and are enrolled in Medicare Parts A and B by paying the cost of the insurance for themselves and their covered dependents. In Fiscal Year 2019, the State paid PRM benefits for 153,893 State and local retirees.

The State funds post-retirement medical benefits on a "pay-as-you-go" basis, which means that the State does not pre-fund, or otherwise establish a reserve or other pool of assets against the PRM expenses that the State may incur in future years. For Fiscal Year 2019, the State contributed \$1.908 billion to pay for pay-as-you-go PRM benefit costs incurred by covered retirees. The State's "pay-as-you-go" contributions have remained consistent with Fiscal Year 2018 amounts. The State has appropriated \$1.612 billion in Fiscal Year 2020 as the State's contribution to fund pay-as-you-go PRM costs.

In accordance with the provisions of GASB Statement No. 75, Accounting and Financial Reporting for Postemployment Benefits Other Than Pensions, the State is required to quantify and disclose its obligations to pay Other Postemployment Benefits (OPEB) to retired plan members. This new standard supersedes the previously issued guidance, GASB Statement No. 45, Accounting and Financial Reporting for Postemployment Benefits Other Than Pensions, effective for Fiscal Year 2018. The State is now required to accrue a liability in all instances where statutory language names the State as the legal obligor for benefit payments. The Fiscal Year 2019 total State OPEB liability to provide these benefits is \$76.0 billion, a decrease of \$14.5 billion or 16 percent from the \$90.5 billion liability recorded in Fiscal Year 2018.

Notes to the Basic Financial Statements For the Fiscal Year Ended June 30, 2020

7 POST RETIREMENT BENEFITS (continued)

The School Employees Health Benefits Program (SEHBP) Act is found in New Jersey Statutes Annotated, Title 52, Article 17.25 et. seq. Rules governing the operation and administration of the program are found in Title 17, Chapter 9 of the New Jersey Administrative Code.

No assets are accumulated in a trust that meets the criteria in paragraph 4 of GASBS No. 75.

Total OPEB Liability

The State, a nonemployer contributing entity, is the only entity that have a legal obligation to make employer contributions to OPEB for qualified retired PERS and TPAF participants. The LEA's proportionate share percentage determined under paragraphs 193 and 203 through 205 of GASBS No. 75 is zero percent. Accordingly, the LEA did not recognize any portion of the collective net OPEB liability on the Statement of Net Position. Accordingly, the following OPEB liability note information is reported at the State's level and is not specific to the board of education/board of trustees.

Total Nonemployer OPEB Liability

The total nonemployer OPEB liability as of June 30, 2019 was determined by an actuarial valuation as of June 30, 2018, which was rolled forward to June 30, 2019. The actuarial assumptions vary for each plan member depending on the pension plan the member is enrolled in. This actuarial valuation used the following actuarial assumptions, applied to all periods in the measurement:

Total Nonemployer	OPEB Liability	\$41,729,081,045	
Inflation rate	2.50%		
	TPAF/ABP	PERS	PFRS
Salary increases:			
Through 2026	1.55 - 3.05%	2.00 -6.00%	3.25 - 15.25%
	based on service years	based on service years	based on service years
Thereafter	1.55 - 3.05%	3.00 - 7.00%	Applied to all
	based on service years	based on service years	future years

Preretirement mortality rates were based on the Pub-2010 Healthy "Teachers" (TPAF/ABP), "General" (PERS), and "Safety" (PFRS) classification headcount-weighted mortality table with fully generational mortality improvement projections from the central year using Scale MP-2019. Postretirement mortality rates were based on the Pub-2010 "General" classification headcount-weighted mortality table with fully generational mortality improvement projections from the central year using Scale MP-2019. Disability mortality was based on the Pub-2010 "General" classification headcount-weighted disabled mortality table with fully generational mortality improvement projections from the central year using Scale MP-2019

Notes to the Basic Financial Statements For the Fiscal Year Ended June 30, 2020

7 POST RETIREMENT BENEFITS (continued)

The actuarial assumptions used in the June 30, 2018 valuation were based on the results of actuarial experience studies for the periods July 1, 2015 - June 30, 2018, July 1, 2014 - June 30, 2018, and July 1, 2013 - June 30, 2018 for TPAF, PERS and PFRS, respectively.

(a) Health Care Trend Assumptions

For pre-Medicare medical benefits, the trend rate is initially 5.7% and decreases to a 4.5% long-term trend rate after eight years. For post-65 medical benefits, the actual fully-insured Medicare Advantage trend rate for fiscal year 2020 are reflected. The assumed post-65 medical trend is 4.5% for all future years. For prescription drug benefits, the initial trend rate is 7.5% and decreases to a 4.5% long-term trend rate after eight years. For the Medicare Part B reimbursement, the trend rate is 5.0%.

(b) Discount rate

The discount rate for June 30, 2019 was 3.5%. This represents the municipal bond return rate as chosen by the Division. The source is the Bond Buyer Go 20-Bond Municipal Bond Index, which includes tax-exempt general obligation municipal bonds with an average rating of AA/Aa or higher. As the long-term rate of return is less than the municipal bond rate, it is not considered in the calculation of the discount rate, rather the discount rate is set at the municipal bond rate.

(c) Sensitivity of Total Nonemployer OPEB Liability to changes in the discount rate:

The following presents the total nonemployer OPEB liability as of June 30, 2019, respectively, calculated using the discount rate as disclosed above as well as what the total nonemployer OPEB liability would be if it was calculated using a discount rate that is 1 -percentage point lower or 1 - percentage point higher than the current rate:

	At 1% decrease (2.50%)	At current rate (3.50%)	At 1% increase (4.50%)
_			
	\$49,298,534,898	\$41,729,081,045	\$35,716,321,820

(d) Sensitivity of Total Nonemployer OPEB Liability to changes in the healthcare trend rate:

The following presents the total nonemployer OPEB liability as of June 30, 2018 calculated using the healthcare trend rate as disclosed above as well as what the total nonemployer OPEB liability would be if it was calculated using a healthcare trend rate that is 1 -percentage point lower or 1 - percentage point higher than the current rate:

Notes to the Basic Financial Statements For the Fiscal Year Ended June 30, 2020

7 POST RETIREMENT BENEFITS (continued)

1% decrease	Healthcare cost trend rate	1% increase
\$34,382,902,820	\$41,729,081,045	\$51,453,912,586

OPEB Expense and Deferred Outflows of Resources and Deferred Inflows of Resources Related to OPEB

For the fiscal year ended June 30, 2020 the Charter School recognized OPEB expense of \$-0- as determined by the State of New Jersey Division of Pensions and Benefits. This expense and the related offsetting revenue are for benefits provided by the State through a defined benefit OPEB plan that meets the criteria in GASB Statement 75, in which there is a special funding situation.

In accordance with GASB Statement 75, as the Charter School's proportionate share of the OPEB liability is -0- there is no recognition of the allocation of the proportionate share of the deferred inflows and outflows of resources.

8. <u>COMPENSATED ABSENCES</u>

The Charter School accounts for compensated absences (e.g., unused vacation, sick leave) as directed by Governmental Accounting Standards Board Statement No. 16 (GASB 16), "Accounting for Compensated Absences". A liability for compensated absences attributable to services already rendered and not contingent on a specific event that is outside the control of the employer and employee is accrued as employees earn the rights to the benefits. Charter School employees are granted varying amounts of vacation and sick leave in accordance with the Charter School's personnel policy.

Upon termination or upon retirement, employees are currently not paid for accrued vacation or unused sick and personal days. The Board of the Charter School is currently reviewing the exiting compensated absences policies with the intent of addressing the issues of accumulation and payments upon termination.

As of June 30, 2020, Charter School-wide compensated absences amounted to \$-0-.

9. ECONOMIC DEPENDENCY

The Charter School receives a substantial amount of its support from federal and state governments. A significant reduction in the level of support, if it were to occur, could have an effect on the Charter School's programs and activities.

Notes to the Basic Financial Statements For the Fiscal Year Ended June 30, 2020

10. CONTINGENT LIABILITIES

The Charter School participates in a number of federal and state programs that are fully or partially funded by grants received from other governmental units. Expenditures financed by grants are subject to audit by the appropriate grantor government.

If expenditures are disallowed due to noncompliance with grant program regulations, the Charter School may be required to reimburse the grantor government. As of June 30, 2020, significant amounts of grant expenditures have not been audited by the various grantor agencies but the Charter School believes that disallowed expenditures, if any, based on subsequent audits will not have a material effect on any of the individual governmental funds or the overall financial position of the Charter School.

The Charter School's attorney's letter advises that there is no litigation, pending litigation claims, contingent liabilities, unasserted claims for assessments or statutory violations which involved the Charter School and which might materially affect the Charter School's financial position.

11. RISK MANAGEMENT

The Charter School is exposed to various risks of loss related to torts; theft of, damage to, and destruction of assets; errors and omissions; injuries to employees; and natural disasters.

Property and Liability Insurance - The Charter School maintains commercial insurance coverage for property, liability and surety bonds. A complete schedule of insurance coverage can be found in the Statistical Section (UNAUDITED) of this Comprehensive Annual Financial Report.

New Jersey Unemployment Compensation - The Charter School has elected to fund its New Jersey Unemployment Compensation Insurance under the "Benefit Reimbursement Method". Under this plan, the Charter School would be required to reimburse the New Jersey Unemployment Trust Fund For benefits paid to its former employees and charged to its account with the State. Under that method, the Charter School is billed for amounts due to the State.

12. <u>RECEIVABLES</u>

Receivables as of June 30, 2020 consisted of accounts, intergovernmental, grants and miscellaneous. All receivables are considered collectible in full. A summary of the principal items of intergovernmental receivables are as follows:

	<u>General</u>	Special <u>Revenue</u>	Proprietary <u>Fund</u>	<u>Total</u>
Receivables:				
Accounts	<u>\$15,982</u>	<u>\$229,245</u>	<u>-0-</u>	<u>\$245,227</u>
Gross Receivables	<u>\$15,982</u>	<u>\$229,245</u>	<u>-0-</u>	<u>\$245,227</u>

Notes to the Basic Financial Statements For the Fiscal Year Ended June 30, 2020

13 CAPITAL ASSETS

The school has Capital Assets recorded; such as furniture, fixtures and equipment and are summarized as follows:

Furniture, fixtures and equipment	\$145,136
Less: accumulated depreciation	(51,830)
Total	\$93,306

Depreciation expense of \$20,732 was charged to an unallocated function.

14. SUBSEQUENT EVENTS

The school has evaluated subsequent events occurring in the Independent Auditors Report of January 18, 2021, which is the date the financial statements were available to be issued. Based on this evaluation, the school has determined no subsequent events require disclosure in the financial statements.

Subsequent to the date of these Financial Statements the COVID-19 Corona Virus has continued to spread across the State of New Jersey and the Nation as a whole. The impact of this virus on the Charter School's operations in Fiscal Year 2021 cannot be reasonably estimated at this time but may negatively affect revenues.

15. RECONCILIATION OF GOVERNMENT-WIDE AND FUND FINANCIAL STATEMENTS

Explanation of Certain Differences Between the Governmental Fund Balance Sheet (B-1) and the Government-wide Statement of Net Position (A-1).

The governmental fund balance sheet includes reconciliation between fund balance - total governmental funds and net position - governmental activities as reported in the Government-wide statement of net position. One element of that reconciliation explains that long-term liabilities, including deferred pension liability are not due and payable in the current period and therefore are not reported in the funds.

The reconciliation is as follows:

Fund balance per B-1	\$ 1,993,775
Cost of capital assets net accumulated depreciation	93,306
Pension deferred outflows	676,528
Pension deferred inflows	(209,084)
Deferred pension liability as of June 30, 2020	(569,245)
Net position (per A-1) as of June 30, 2020	\$1,985,280

Notes to the Basic Financial Statements For the Fiscal Year Ended June 30, 2020

16. TERM LOAN – WORKING CAPITAL

The following represents short-term debt activity for the Fiscal Year ended June 30, 2020:

	Balance <u>07/01/19</u>		Additions	Deductions	Balance <u>June 30, 2020</u>	
Community Loan Fund of NJ, Inc.	\$		<u>\$525,000</u>	(\$525,000)	\$	

Community Loan Fund of NJ, Inc., is a third party lender. The purpose of this short-term obligation was for cash flow for operations. The total amount of the loan was \$525,000, due June 30, 2020. The loan was fully repaid at June 30, 2020. Fixed interest rate of 7.5%, collaterized by a first priority security interest under the UCC in all of the school's assets, interest paid was \$27,622 for year ending June 30, 2020. In addition, the school paid a 1% commitment fee of \$5,250.

17. LOAN PAYABLE PPP - SBA

The Company received a loan from Kabbage, Inc. in the amount of \$629,353 under the Paycheck Protection Program established by the Coronavirus Aid, Relief, and Economic Security (CARES) Act. The loan is subject to a note dated June 16, 2020 and may be forgiven to the extent proceeds of the loan are used for eligible expenditures such as payroll and other expenses described in the CARES Act. No determination has been made as to whether the Company will be eligible for forgiveness, in whole or in part. The loan bears interest at a rate of 1% and is payable in monthly installments of principal and interest over 24 months beginning 6 months from the date of the note. The loan may be repaid at any time with no prepayment penalty.

18. RENTAL COMMITTMENTS

The school has entered into several non-cancellable lease agreements:

- An agreement with Dawn Treader for gym use through June 30, 2021.
- Two lease agreements are with College Achieve Public Charter Schools, Inc.
- The lease for 190 Oliver Street has a 2 year term with one 2 year renewal through June 30, 2024.
- The lease for 21 Market Street was entered into September 1, 2018 for 10 years with three 5 year renewals through June 30, 2042.

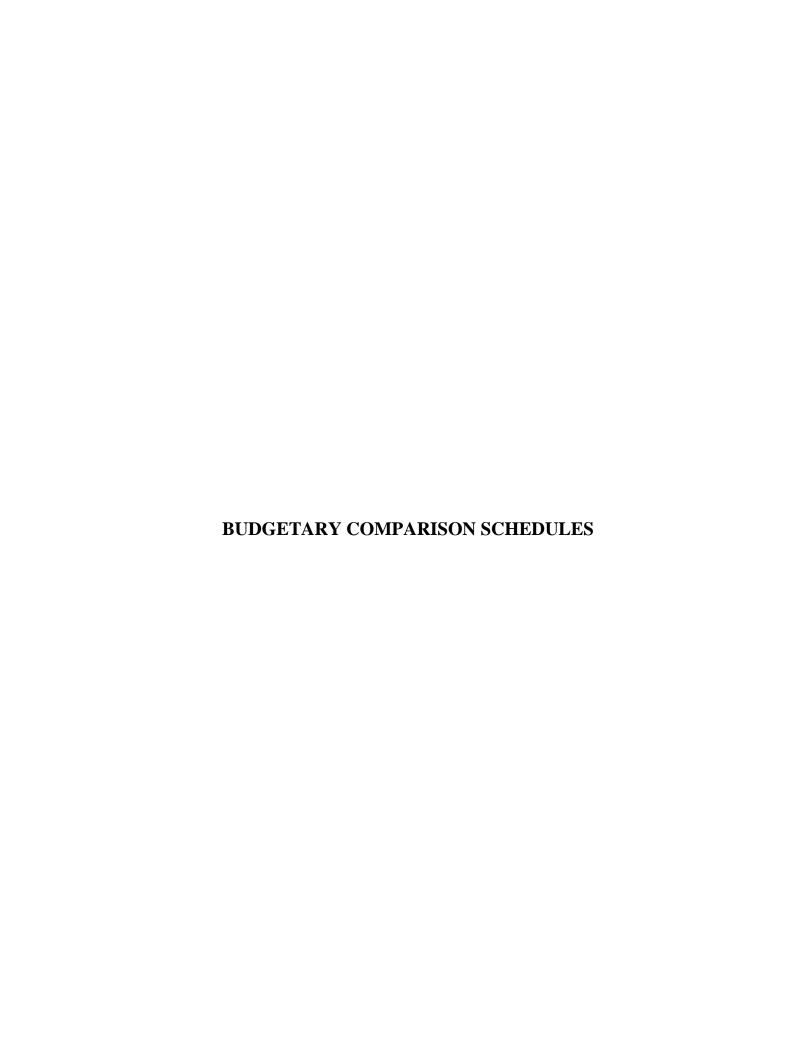
Notes to the Basic Financial Statements For the Fiscal Year Ended June 30, 2020

18. RENTAL COMMITMENTS (continued)

College Achieve Paterson Charter School Long Term Lease Schedule June 30,2020

	COMMITMENT FOR THE NEXT FIVE YEARS ENDED									
		2021		2022		2023		2024	2025	Total
Dawn Treader										
(Gym Rental)	\$	55,500	\$	-	\$	-	\$	-	\$ -	\$ 55,500
College Achieve Public Charter Schools,	Inc									
(190 Oliver Street)	\$	475,200	\$	475,200	\$	-	\$	-	\$ -	\$ 950,400
College Achieve Public Charter Schools,	Inc									
(21 Market Street)	\$	1,080,750	\$	1,080,750	\$	1,102,365	\$	1,124,412	\$ 1,124,412	\$ 5,512,689
Future Commitments	\$	1,611,450	\$	1,555,950	\$	1,102,365	\$	1,124,412	\$ 1,124,412	\$ 6,518,589

REQUIRED SUPPLEMENTARY INFORMATION PART II



Budgetary Comparison Schedule General Fund

For the Fiscal Year Ended June 30, 2020

	Original Budget	0		Final Budget	Actual	Variance Final to Actual	
REVENUES:		•					_
Local Sources:							
Local Share	\$ -	\$	-	\$ -	\$ 868,113	\$	(868,113)
State Share	9,070,372		0	9,070,372	8,625,758		444,614
Other Restricted Miscellaneous Revenues							
Miscellaneous				0	99,094		(99,094)
Total - Local Sources	9,070,372	-		9,070,372	9,592,965		(522,593)
Special Education	388,113		-	388,113	353,812		34,301
Security Aid	337,596		-	337,596	390,482		(52,886)
Adjustment Aid	198,648		-	198,648	198,648		
TPAF Long Term Disb (On-Behalf - Non-Budgeted)					499		(499)
TPAF Medical (On-Behalf - Non-Budgeted)					75,234		(75,234)
TPAF Pension (On-Behalf - Non-Budgeted)	-			-	202,798		(202,798)
TPAF Social Security (Reimbursed - Non-Budgeted)					168,587		(168,587)
Total State Sources	924,357	-		924,357	1,390,060		(465,703)
Federal Sources:							
Total - Federal Sources		•					
Total Revenues	9,994,729	-		9,994,729	10,983,025		(988,296)
EXPENDITURES:							
Current Expense:							
Regular Programs - Instruction							
Teachers Salary	2,619,200	117,30)7	2,736,507	2,711,099	\$	25,408
Other Salaries	20,000	40,00	00	60,000	56,655		3,345
Prof/Tech Services	808,662	336,30)6	1,144,968	897,800		247,168
Other Purchased Services (400-500 series)	1,319,671	24,97	74	1,344,645	1,343,775		870
General Supplies	356,000	(341,06	53)	14,937	7,537		7,400
Textbooks	122,000	77,39	96	199,396	198,792		604
Other Objects		26,40	00	26,400	26,400		_
TOTAL REGULAR PROGRAMS - INSTRUCTION	5,245,533	281,32	20	5,526,853	5,242,058		284,795

Budgetary Comparison Schedule General Fund

For the Fiscal Year Ended June 30, 2020

	Original Budget	Budget Transfers	Final Budget	Actual	Variance Final to Actual
Support Services - General Administrative					
Salaries of Administative Salaries	549,100	(194,971)	354,129	330,489	23,640
Salaries of Secretarial and Clerical Assistants	113,300	122,917	236,217	236,217	-
Cost of Benefits	1,078,814	(247,318)	831,496	761,891	69,605
Consultants	49,240	-	49,240	31,462	17,778
Other Purchased Services (400-500 series)	722,150	(115,468)	606,682	580,355	26,327
Communications/Telephone	66,000	2,742	68,742	60,917	7,825
Supplies and Materials	33,000	(3,037)	29,963	22,832	7,131
Other Objects	15,000	2,274	17,274	9,902	7,372
	2,626,604	(432,861)	2,193,743	2,034,065	159,678
Support Services - School Admin/Operation Plant Services					
Salaries	294,146	(13,221)	280,925	214,151	66,774
Purchased Professional and Technical Services	257,298	(6,580)	250,718	214,280	36,438
Other Purchased Services	150,000	66,945	216,945	208,632	8,313
Rental of Land and Building- other than Lease Purchase Agreements	1,177,750	96,245	1,273,995	1,266,192	7,803
Insurance	132,100	(14,792)	117,308	89,646	27,662
General Supplies	26,298	-	26,298	16,867	9,431
Transportation- Trips	-	-	-	-	-
Energy (Energy and Electricity)	85,000	11,900	96,900	94,594	2,306
Other Objects	-	11,044	11,044	11,044	-
Total Undist. Expend Other Oper. & Maint. Of Plant	2,122,592	151,541	2,274,133	2,115,406	158,727
Food Service and After Care Program			-		
Other Purchased Services	-	-	-	-	
Total Food Services		-	-	-	-
TPAF Long Term Disb (On-Behalf - Non-Budgeted)				499	(499)
TPAF Medical (On-Behalf - Non-Budgeted)				75,234	(75,234)
TPAF Pension (On-Behalf - Non-Budgeted)	-		-	202,798	(202,798)
TPAF Social Security (Reimbursed - Non-Budgeted)				168,587	(168,587)
TOTAL ON-BEHALF CONTRIBUTIONS			-	447,118	(447,118)
TOTAL UNDISTRIBUTED EXPENDITURES					
	4,749,196	(281,320)	4,467,876	4,596,589	(128,713)
TOTAL GENERAL CURRENT EXPENSE	9,994,729	-	9,994,729	9,838,647	156,082

Budgetary Comparison Schedule General Fund For the Fiscal Year Ended June 30, 2020

	Original Budget	Budget Transfers	Final Budget	Actual	Variance Final to Actual
CAPITAL OUTLAY					
Equipment					
Regular Programs - Instruction:					
Non-Instructional Equipment	-	-	-	-	-
Instructional Equipment	-	-	-	-	-
Interest Expense Current Loans	-	-	-	-	
Interest Expense- Mortgages	-	-	-	-	-
Building Improvements	-	-	-	-	-
Lease paymernts		-		-	
Total Equipment				-	
TOTAL EXPENDITURES- GENERAL FUND	9,994,729	-	9,994,729	9,838,647	156,082
Excess (Deficiency) of Revenues Over (Under) Expenditures		-	-	1,144,378	(1,144,378)
Other Financing Sources: Operating Transfer In: Total Other Financing Sources:		<u>-</u>		<u> </u>	<u> </u>
Excess (Deficiency) of Revenues and Other Financing Sources Over (Under) Expenditures and Other Financing Sources (Uses)	-	-	-	1,144,378	(1,144,378)
Fund Balance, July 1, 2019	_	_	849,397	849,397	
Fund Balance, June 30, 2020	\$ -	\$ -	\$ 849,397	\$ 1,993,775	\$ (1,144,378)

Exhibit C-2 Page 1

Budgetary Comparison Schedule Special Revenue Fund

	Budget	Transfers Budget	Actual	Variance Final to Actual
REVENUES:				,
Local Sources	\$ 96,000	\$ 96,000	\$ 96,000	
State Sources	-	-	-	
Federal Sources	390,204	390,204	390,204	
Total Revenues	486,204	486,204	486,204	
EXPENDITURES:				
Instruction				
Salaries of Teachers	30,990	30,990	30,990	
Other Salaries for Instruction	-	-	-	
Purchased Professional -Educational Services	-	-	-	
Purchased Professional and Technical Services	243,932	243,932	243,932	
Food Service Subsidy	-	-	-	
Other Purchased Services (400-500 series)	8,550	8,550	8,550	
Textbooks	-	-	-	
General Supplies	42,134	42,134	42,134	
Personal Services- Employee Benefits	37,000	37,000	37,000	
Instructional services	-	-	-	
Equipment- instructional	-	-	-	
Equipment- Non-instructional	-	-	-	
Total Instruction	362,606	- 362,606	362,606	
Support Services	<u> </u>			
Salaries of Supervisor of Instruction	112,080	112,080	112,080	
Salaries of Program Directors				
Salaries of Other Professional Staff	-	-	-	
Salaries of Secretaries & Clerical Assistants				
Other Salaries				
Personal Services - Employee Benefits	-	-	_	
Purchased Professional - Educational Services	_	-	_	
Other Purchased Professional Services				
Supplies	11,518	11,518	11,518	
Field Trips	,	,	,	
Scholarships				
Tuition				
Travel				
Other purchased Services (400-500 series)	_	_	_	
Building Improvements				
Total Support Services	123,598	123,598	123,598	

Budgetary Comparison Schedule Special Revenue Fund For the Fiscal Year Ended June 30, 2020

	Original Budget	Budget Transfers	Final Budget	Actual	Variance Final to Actual
Buildings Improvements					
Instructional Equipment Noninstructional Equipment					
Total Facilities Acquisition and Construction Services					
Transfer to Charter School					
Total Expenditures	486,204		486,204	486,204	
Other Financing Sources (Uses)					
Transfer in from General Fund Transfer Out to Whole School Reform (General Fund)					
Total Other Financing Sources (Uses)					
Total Outflows					
Excess (Deficiency) of Revenues Over (Under) Expenditures and Other Financing Sources (Uses)					

NOTES TO REQUIRED SUPPLEMENTARY INFORMATION

Required Supplementary Information Budgetary Comparison Schedule Note to RSI

For the Fiscal Year Ended June 30, 2020

Note A - Explanation of Differences between Budgetary Inflows and Outflows and GAAP Revenues and Expenditures

The general fund budget and the special revenue budget basis are GAAP, therefore no reconciliation is required

COLLEGE ACHIEVE PATERSON CHARTER SCHOOL SCHEDULE OF CHARTER SCHOOL CONTRIBUTIONS - PERS FOR THE FISCAL YEAR ENDED JUNE 30* (UNAUDITED)

Public Employees' Retirement System (PERS)

	<u>2019</u>	<u>2018</u>	<u>2017</u>
Charter School Proportion of the net pension liability (asset)	\$569,245	N/A	N/A
Charter School Proportionate share of the net pension liability (asset)	0.00316%	N/A	N/A
Charter School Covered employee payroll	\$274,890	N/A	N/A
Charter School Proportionate share of the net pension liability (asset) as a			
percentage of its covered-employee payroll	207.1%	N/A	N/A
Plan fiduciary net position as a percentage of the total pension liability	26.95%	N/A	N/A

^{*}Until a full ten year trend is compiled, information will be presented for those years for which the information is available.

COLLEGE ACHIEVE PATERSON CHARTER SCHOOL SCHEDULE OF CHARTER SCHOOL CONTRIBUTIONS - PERS FOR THE FISCAL YEAR ENDED JUNE 30* (UNAUDITED)

Public Employees' Retirement System (PERS)

	<u>2019</u>	<u>2018</u>	<u>2017</u>
Contractually required contribution	\$30,730	N/A	N/A
Contributions in relation to the contractually required contribution	(\$30,730)	N/A	N/A
Contribution deficiency (excess)	0	N/A	N/A
Charter School Covered employee payroll	N/A	N/A	N/A
Contributions as a percentage of covered employee payroll	N/A	N/A	N/A

^{*}Until a full ten year trend is compiled, information will be presented for those years for which the information is available.

COLLEGE ACHIEVE PATERSON CHARTER SCHOOL SCHEDULE OF THE CHARTER SCHOOL PROPORTIONATE SHARE OF NET PENSION LIABILITY - TPAF FOR THE FISCAL YEAR ENDED JUNE 30 (UNAUDITED)

Teachers' Pension and Annuity Fund (TPAF)

	<u>2019</u>	<u>2018</u>	<u>2017</u>
	37/4	37/4	37/4
Charter School Proportion of the net pension liability (asset)**	N/A	N/A	N/A
Charter School Proportionate share of the net pension liability (asset)**	N/A	N/A	N/A
State's proportionate share of the net pension liability			
(asset) associated with the Charter School	N/A	N/A	N/A
Total	N/A	N/A	N/A
Charter School Covered employee payroll	N/A	N/A	N/A
Charter School Proportionate share of the net pension liability (asset) as a			
percentage of its covered-employee payroll	N/A	N/A	N/A
Plan fiduciary net position as a percentage of the total pension liability	N/A	N/A	N/A

^{**}NOTE: TPAF is a special funding situation as defined by GASB Statement No. 68 in which the State of New Jersey is 100% responsible (employer) for contributions to the plan. Since the charter school does not contribute directly to liability to report in the financial the plan there is no net pension statements of the charter school.

COLLEGE ACHIEVE PATERSON CHARTER SCHOOL NOTES TO REQUIRED SUPPLEMENTARY INFORMATION PENSION SCHEDULES FOR THE FISCAL YEAR ENDED JUNE 30, 2020 (UNAUDITED)

Public Employees' Retirement System (PERS)

Changes of benefit terms. The vesting and benefit provisions are set by N.J.S.A. 43:15A. PERS provides retirement, death and disability benefits. All benefits vest after ten years of service, except for medical benefits, which vest after 25 years of service or under the disability provisions of PERS.

Changes of assumptions. Mortality rates were based on the RP-2000 Combined Healthy Male and Female Mortality Tables (setback 1 year for females) with adjustments for mortality improvements from the base year of 2012 Based on Projection Scale AA.

Teachers' Pension and Annuity Fund (TPAF)

Changes of benefit terms. The vesting and benefit provisions are set by N.J.S.A. 18A:66. TPAF provides retirement, death and disability benefits. All benefits vest after ten years of service, except for medical benefits, which vest after 25 years of service or under the disability provisions of TPAF. Members are always fully vested for their own contributions and, after three years of service credit, become vested for 2% of related interest earned on the contributions. In the case of death before retirement, members' beneficiaries are entitled to full interest credited to the members' accounts.

Changes of assumptions. Mortality rates were based on the RP-2000 Health Annuitant Mortality Table for Males or Females, as appropriate, with adjustments for mortality improvements based on Scale AA. Preretirement mortality improvements for active members are projected using Scale AA from the base year of 2000 until the valuation date plus 15 years to account for future mortality improvement. Post-retirement mortality improvements for non-disabled annuitants are projected using Scale AA from the base year of 2000 for males and 2003 for females until the valuation date plus 7 years to account for future mortality improvement.

COLLEGE ACHIEVE PATERSON CHARTER SCHOOL REQUIRED SUPPLEMENTARY INFORMATION

SCHEDULE OF CHANGES IN THE STATE'S TOTAL OPEB LIABILITY AND RELATED RATIOS STATE HEALTH BENEFIT LOCAL EDUCATION RETIRED EMPLOYEES PLAN (TPAF AND PERS) (UNAUDITED)

Fiscal Years*

	<u>2020</u>	<u>2019</u>	<u>2018</u>
The State of New Jersey's Total OPEB Liability			
Service Cost	\$1,734,404,850	\$1,984,642,729	\$2,391,878,884
Interest	1,827,787,206	1,970,236,232	1,699,441,736
Change in Benefit Terms			
Difference Between Expected and Actual Experience	(7,323,140,818)	(5,002,065,740)	
Benefit Payment	(1,280,958,373)	(1,232,987,247)	(1,242,412,566)
Contributions from Members	37,971,171	42,614,005	45,748,749
Changes of Assumptions or other inputs	622,184,027	(5,291,448,855)	(7,086,599,129)
Net change in total OPEB liability	(\$4,381,751,937)	(\$7,529,008,876)	(\$4,191,942,326)
Total OPEB Liability - Beginning	\$46,110,832,982	\$53,639,841,858	\$57,831,784,184
Total OPEB Liability - Ending	\$41,729,081,045	\$46,110,832,982	53,639,841,858
The State of New Jersey's total OPEB liability**	\$41,729,081,045	\$46,110,832,982	\$53,639,841,858
The State of New Jersey's OPEB liability attributable to the Charter School	\$0	\$0	\$0
The Charter School's proportionate share of the total OPEB liability	0	0	0
Charter School's covered employee payroll	0	0	0
Total Charter School's OPEB liability as a percentage of its covered-employee payroll	0.00%	0.00%	0.00%
Charter School's contribution	None	None	None
State's covered employee payroll	\$13,929,083,479	\$13,640,275,833	\$13,493,400,208
Total State's OPEB liability as a percentage of its covered-employee payroll	300.00%	338.05%	397.53%

^{**}Note: Other Post Employment Benefits (OPEB) for employees of the Teachers' Pension and Annuity Fund (TPAF) and the Public Employees Retirement System (PERS) is considered a special funding situation as defined by GASB Statement No. 75 in which the State of New Jersey is 100% responsible for contributions to the health insurance plan. The district (employer) does not contribute to the plan and the district's OPEB liability is zero.


^{***}Based on payroll on the June 30, 2016 and June 30, 2017 census data

^{*}Until a full ten year trend is compiled, information will be presented for those years for which information is available.

SPECIAL REVENUE FUND
Special Revenue Funds are used to account for the proceeds of special revenue resources (other than expendable trusts or major capital projects) that are legally restricted to expenditures for specific purposes.

Special Revenue Fund Combining Schedule of Revenues and Expenditures- Budgetary Basis For the Fiscal Year Ended June 30, 2020

	TOTAL	TITLE I PART A	TITLE III PART A	IDEA PART B REGULAR	IDEA PRESCHOOL	T-MOBILE GRANT
REVENUES						
Intergovernmental						
State						
Federal	\$390,204	\$229,172	\$48,050	\$110,860	\$2,122	\$0
Other Sources	96,000					96,000
Miscellaneous						
Total Revenues	486,204	229,172	48,050	110,860	2,122	96,000
EXPENDITURES						
Instruction						
Salaries	30,990	990	30,000			
Salaries -Other Instruction						
Other Purchased Services	8,550	3,000	5,550			
Purchased Prof. and Tech.and Edu Services	243,932	34,950		110,860	2,122	96,000
General Supplies	42,134	42,134				
Recruitment						
Personal Services - Employee Benefits	37,000	24,500	12,500			
Textbooks						
Instructional Services						
Equipment - Instructional						
Total Instruction	362,606	105,574	48,050	110,860	2,122	96,000
Support Services						
Salaries of Supervisors of Instruction	112,080	112,080				
Salaries of Program Directors						
Salaries of Other Prof. Staff						
Salaries of Secretarial and Clerical Ass't						
Personal Services - Employee Benefits						
Supplies and Materials	11,518	11,518				
Other Purchased Services						
Purchased Professional/Educational Services						
Class- room Improvements						
Building Improvements						
Non instructional Equipment						
Total Support Services	123,598	123,598		· ·		
TOTAL EXPENDITURES	\$486,204	\$229,172	\$48,050	\$110,860	\$2,122	\$96,000



ENTERPRISE FUND

Enterprise Funds are used to account for operations that are financed and operated in a manner similar to private business enterprises where the intent is that the cost of providing goods and services be financed through user charges or where the board has decided that periodical determination of revenues earned, expenses incurred, and/or net income is appropriate for capital maintenance, public policy, management control, accountability or other purposes.

Food Service Fund - The fund provides for the operation of food services in all schools.

Exhibit G-1

COLLEGE ACHIEVE PATERSON CHARTER SCHOOL

Statement of Net Position Proprietary Fund As of June 30, 2020

	Proprietary Fund Business-Type Activities Enterprise
ASSETS	
Current Assets	
Cash	\$89,514
Intergovernmental Receivable	
Other	0
Federal	0
State	0
Total Current Assets	89,514
Total Assets	\$89,514
LIABILITIES	
Total Current Liabilities	
Net Position	
Unrestricted	89,514
Invested in capital assets - net	
Total Net Position	\$89,514


Statement of Revenues, Expenses, and Changes in Fund Net Position Proprietary Fund

For the Fiscal Year Ended June 30, 2020

	Proprietary Fund Business-Type Activities
OPERATING REVENUES	Enterprise
Local Sources	
Daily Sales - Reimbursable Programs	
Self Pay Revenue	
Total Operating Revenues	
OPERATING EXPENSES	
Supplies, Materials & Other	(\$240,555)
Total Operating Expenses	(240,555)
Income (Loss) From Operations	(240,555)
Nonoperating Revenues	
State Sources	
State Sources	3,275
Federal Sources	
National Snack	
School Breakfast Program	75,669
National School Lunch Program	207,178
Total Nonoperating Revenues	286,122
Increase in Net Position	45,567
Total Net Position - July 1, 2019	43,947
Total Net Position - June 30, 2020	\$89,514

Statements of Cash Flows Proprietary Funds For the Fiscal Year Ended June 30, 2020

	Proprietary Fund Business-Type Activities
Cash flows from operating activities	
Cash Payments supplies, material and other	(317,867)
Net Cash (Used) by Operating Activities	(317,867)
Cash Flows from Noncapital Financing Activities	
Cash Received from State and Federal Subsidy Reimbursements	392,873
Net Cash Provided by Noncapital Financing Activities	392,873
Cash Flows from Investing Activities	
Net Cash Provided by Investing Activities	
Net Increase in Cash and Cash Equivalents	75,006
Cash and Cash Equivalents, Beginning of Year	14,508
Cash and Cash Equivalents, End of Year	\$89,514
Reconcilliation of Operating Income to Net Cash Used by Operating Activities	
Operating Income	\$45,567
Adjustments to Reconcile Operating Income to	+ 10,000
Net Cash Provided by Operating Activities	106,751
(Increase) Decrease in Accounts Receivable	,,
Change in Assets and Liabilities	(77,312)
Total Adjustment	29,439
Net Cash Provided by Operating Activities	\$75,006



COLLEGE ACHIEVE PATERSON CHARTER SCHOOL

Fiduciary Funds

Combining Statement of Agency Fund Net Position As of June 30, 2020

	Agency Fund	
	<u>Payroll</u>	<u>Total</u>
ASSETS		
Cash and cash equivalents	\$43,251	\$43,251
Total Assets	\$18,013	\$43,251
LIABILITIES AND FUND BALANCES		
Liabilities		
Payroll deductions and withholdings	\$43,251	\$43,251
Total Liabilities	43,251	43,251
Net Position		
Total Liabilities and Net Position	\$43,251	\$43,251

COLLEGE ACHIEVE PATERSON CHARTER SCHOOL

Nonexpendable Trust Fund
Combining Statement of Agency Fund Net Position
Fiduciary Funds
As of June 30, 2020

NOT APPLICABLE

COLLEGE ACHIEVE PATERSON CHARTER SCHOOL

Student Activity Agency Fund
Schedule of Receipts and Disbursements
Fiduciary Funds
For the Fiscal Year Ended June 30, 2020

NOT APPLICABLE

COLLEGE ACHIEVE PATERSON CHARTER SCHOOL

Payroll Agency Fund Schedule of Receipts and Disbursements Fiduciary Funds For the Fiscal Year Ended June 30, 2020

	Balance July 1, 2019	Additions	<u>Deletions</u>	Balance June 30, 2020
ASSETS				
Cash and Cash Equivalents		\$4,485,189	(\$4,495,189)	
Total Assets		4,485,189	(4,495,189)	
LIABILITIES				
Payroll Deductions and Withholdings		1,589,891	(1,589,891)	
Net Payroll		2,905,298	(2,905,298)	
Total Liabilities		\$4,495,189	(\$4,495,189)	

COLLEGE ACHIEVE PATERSON CHARTER SCHOOL

Unemployment Compensation Insurance Trust Fund
Statement of Receipts and Disbursements
Fiduciary Funds
For the Fiscal Year Ended June 30, 2020

NOT APPLICABLE

STATISTICAL SECTION

This part of the College Achieve Paterson Charter School comprehensive annual financial report presents detailed information as a context for understanding what the information in the financial statements, note disclosures, and required supplementary information says about the school's overall financial health.

Contents	Exhibits
Financial Trends	J-1 to J-5
These schedules contain trend information to help the reader understand how the government's financial performance and well-being have changed over time.	
Revenue Capacity	J-6 to J-9
These schedules contain information to help the reader assess the government's most significant local revenue source, the property tax.	
Debt Capacity	J-10 to J-13
These schedules present information to help the reader assess the affordability of the government's current levels of outstanding debt and the government's ability to issue additional debt in the future.	
Demographic and Economic Information	J-14 and J-15
These schedules offer demographic and economic indicators to help the reader understand the environment within which the government's financial activities take place.	
Operating Information	J-16 to J-20
These schedules contain service and infrastructure data to help the reader understand how the information in the government's financial report relates to	

Sources: Unless otherwise noted, the information in these schedules is derived from the comprehensive annual financial reports for the relevant year.

the services the government provides and the activities it performs.



COLLEGE ACHIEVE PATERSON CHARTER SCHOOL NET POSITION (DEFICIT) BY COMPONENT FOR THE FISCAL YEAR ENDED JUNE 30 ACCRUAL BASIS OF ACCOUNTING (UNAUDITED)

	 2020	 2019	 2018
Governmental activities			
Invested in capital assets, net	\$ 93,306	\$ 114,038	\$ 134,770
Unrestricted Fund Balance	1,993,775	849,397	13,172
Total governmental activities net position	\$ 2,087,081	\$ 963,435	\$ 147,942
Business-type activities			
Invested in capital assets, net			
Unrestricted	 89,514	 	 -
Total business-type activities net position	\$ 89,514	\$ 43,947	\$ -
School-wide			
Invested in capital assets, net	\$93,306	\$114,038	\$134,770
Unrestricted Fund Balance	2,083,289	893,344	13,172
Total school net position	\$ 2,176,595	\$ 1,007,382	\$ 147,942

Source: School Financial Statements

Exhibit J-2

COLLEGE ACHIEVE PATERSON CHARTER SCHOOL CHANGES IN NET POSITION (DEFICIT) FOR THE FISCAL YEAR ENDED JUNE 30 ACCRUAL BASIS OF ACCOUNTING (UNAUDITED)

	(UNAUDITED)		
	<u>2</u>	<u>2020</u> <u>2019</u>	<u>2018</u>
Expenses			
Governmental activities			
Instruction			
Regular	\$5,604,6	\$2,804,504	\$1,594,528
1105	φ2,00 .,.	φ2,001,201	ψ1,0 > 1,0 2 0
Support Services:			
General administration	2.157	662 2 220 062	1 004 006
	2,157,0		1,004,996
School Administrative Services	2,115,4		771,857
On-behalf TPAF Social Securituy	447,	,	85,399
Capital outlay		0 0	171,791
Unallocated depreciation	20,		10,366
Total governmental activities expenses	10,345,	580 6,479,846	3,638,937
	-		
Business-type activities:			
Food service	240,	555 237,374	0
Total business-type activities expense	240,		0
Total school expenses	\$10,586,		\$3,638,937
I			,,
Program Revenues			
Governmental activities:			
	¢40.67	204 #245 200	¢0.45.567
Operating grants and contributions	\$486,2	204 \$345,389	\$245,567
Capital grants and contributions			
Total governmental activities program revenues	486,2	204 345,389	245,567
Business-type activities:			
Charges for services			
Food service		0 0	0
Operating grants and contributions	286,	122 0	0
Capital grants and contributions			
Total business type activities program revenues	286,	122 0	0
Total school program revenues	\$772,		\$245,567
Total sensor program revenues	Ψ···=,	\$ \$ 10,000	\$2.0,007
Not (Eymanga)/Dayanya			
Net (Expense)/Revenue	(\$0.950 c	276) (\$6.124.457)	(\$2.202.270)
Governmental activities	(\$9,859,		
Business-type activities	\$45,		\$0
Total school-wide net expense	(\$9,813,	(\$6,090,510)	(\$3,393,370)
Governmental activities:			
Local share	\$868,	113 \$607,945	\$296,933
State Share	8,625,7	758 5,768,606	2,767,847
State and Federal Aid aid	1,390,0	060 549,363	246,321
Miscellaneous income	99,0	094 24,036	85,075
Increase (Decrease) in Net Capital Outlay		0 0	145,136
Transfers			-,
Total governmental activities	\$10,983,0	025 \$6,949,950	\$3,541,312
Total governmental activities	\$10,703,	Ψ0,747,730	ψ3,341,312
Business-type activities:			
**			
Investment earnings		0	0
Transfers		0 0	
Total business-type activities	610.000	0 0	0
Total school-wide	\$10,983,0	96,949,950	\$3,541,312
Change in Net Position			
Governmental activities	\$1,123,0	649 \$815,493	\$147,942
Business-type activities	\$43,9	947 \$43,947	\$0
Total school	\$1,167,		\$147,942
		_	

85

Source: School Financial Statements

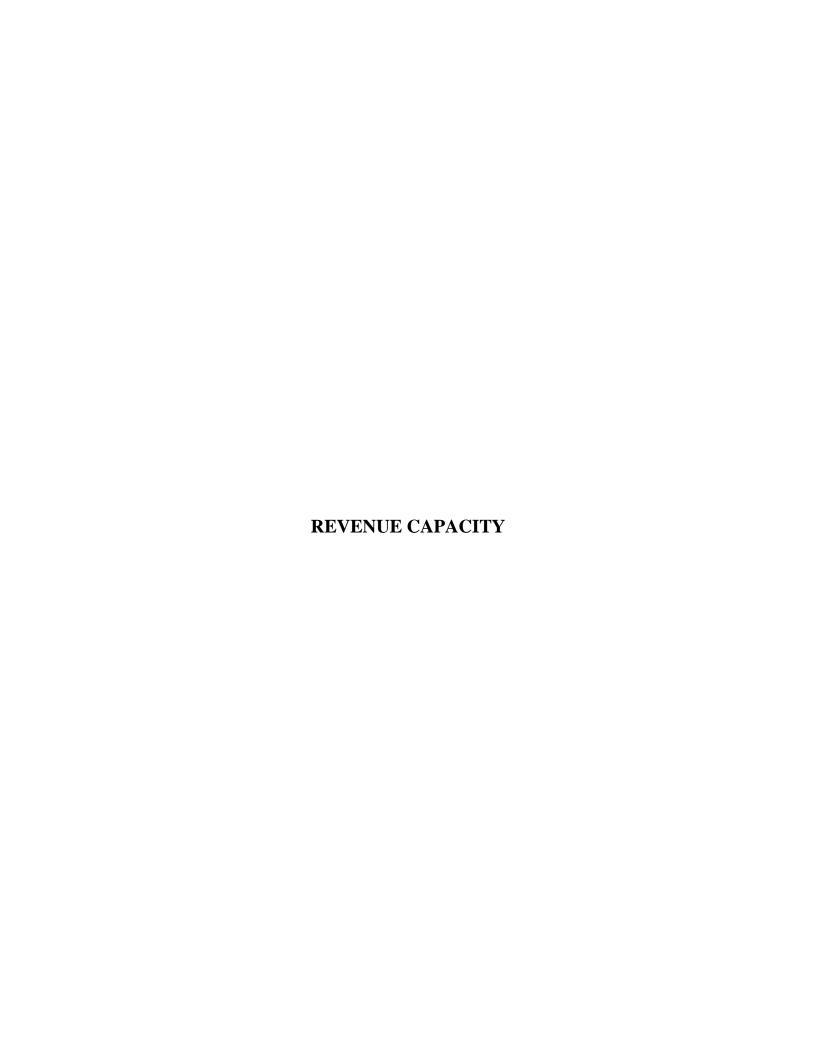
COLLEGE ACHIEVE PATERSON CHARTER SCHOOL FUND BALANCES - GOVERNMENTAL FUNDS FOR THE FISCAL YEAR ENDED JUNE 30 MODIFIED ACCRUAL BASIS OF ACCOUNTING (UNAUDITED)

	<u>2020</u>		<u>2019</u>	<u>2018</u>
General Fund				
Unreserved Fund Balance	\$ 1,993,778	\$ 8	349,397	\$ 13,172
Total general fund	\$ 1,993,778	\$ 8	349,397	\$ 13,172
All Other Governmental Funds	\$ -	\$	-	\$ -
Reserved				
Unreserved	 0		0	0
Total all other governmental funds				

Source: School Financial Statements

COLLEGE ACHIEVE PATERSON CHARTER SCHOOL GOVERNMENTAL REVENUES AND EXPENDITURES FOR THE FISCAL YEAR ENDED JUNE 30 MODIFIED ACCRUAL BASIS OF ACCOUNTING (UNAUDITED)

	<u>2020</u>	<u>2019</u>	<u>2018</u>
Revenues			
Local tax Levy	\$868,113	\$607,945	\$296,933
Other local revenue	195,094	24,036	85,075
State sources	10,015,818	6,317,969	3,014,168
Propriety	286,122	281,321	
Federal sources	390,204	345,389	245,657
Total revenue	11,755,351	7,576,660	3,641,833
Expenditures			
Instruction			
Regular Instruction	5,242,058	2,459,115	1,348,961
Support Services:			
General administration	2,034,065	2,228,063	1,004,996
School administrative services/Plant	2,115,403	1,330,158	771,857
TPAF Social Security	447,118	96,389	85,399
Capital outlay		0	171,791
Propriety	240,555	237,374	171,791
Special Revenue	486,204	345,389	245,657
Total expenditures	10,565,403	6,696,488	3,800,452
Excess (Deficiency) of revenues			
over (under) expenditures	118,948	880,172	(158,619)
Other Financing sources (uses)	<u> </u>		
Transfers in			
Transfers out			
Total other financing sources (uses)	0	0	0
Net change in fund balance	\$ 1,189,948	\$ 880,172	\$ (158,619)



COLLEGE ACHIEVE PATERSON CHARTER SCHOOL

General Fund - Other Local Revenue By Source For the Fiscal Year Ended June 30 (UNAUDITED)

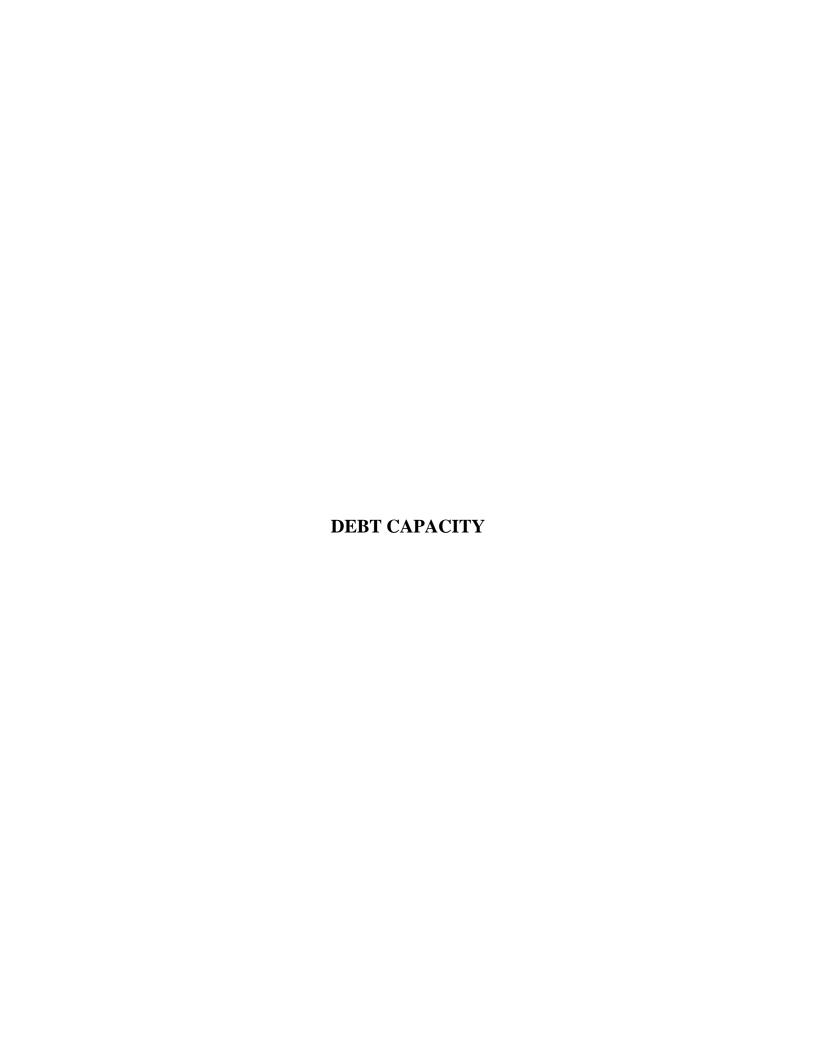
					Sale and		
	Sale of Capital			Prior Year	Leaseback of		
	Assets	Donations	Rentals	Refunds	Textbooks	Misc.	Totals
2018						\$85,075	\$85,075
2019						24,036	24,036
2020						99,094	99,094

Source: School Financial Statements

COLLEGE ACHIEVE PATERSON CHARTER SCHOOL Assessed Value and Actual Value of Taxable Property For the Fiscal Year Ended June 30, 2020

COLLEGE ACHIEVE PATERSON CHARTER SCHOOL Direct and Overlapping Property Tax Rates For the Fiscal Year Ended June 30, 2020

COLLEGE ACHIEVE PATERSON CHARTER SCHOOL Principal Property Taxpayers For the Fiscal Year Ended June 30, 2020



COLLEGE ACHIEVE PATERSON CHARTER SCHOOL Property Tax Levies and Collections For the Fiscal Year Ended June 30, 2020

COLLEGE ACHIEVE PATERSON CHARTER SCHOOL Ratios of Outstanding Debt by Type For the Fiscal Year Ended June 30, 2020

COLLEGE ACHIEVE PATERSON CHARTER SCHOOL Ratios of Net General Bonded Debt Outstanding For the Fiscal Year Ended June 30, 2020

COLLEGE ACHIEVE PATERSON CHARTER SCHOOL Direct and Overlapping Governmental Activities Debt For the Fiscal Year Ended June 30, 2020



COLLEGE ACHIEVE PATERSON CHARTER SCHOOL Legal Debt Margin Information For the Fiscal Year Ended June 30, 2020

COLLEGE ACHIEVE PATERSON CHARTER SCHOOL

Demographic and Economic Statistics For the Fiscal Year Ended June 30, 2020

OPERATING INFORMATION (UNAUDITED)

COLLEGE ACHIEVE PATERSON CHARTER SCHOOL Principal Employers For the Fiscal Year Ended June 30, 2020

Exhibit J-16

COLLEGE ACHIEVE PATERSON CHARTER SCHOOL Full-time Equivalent School Employees by Function/Program For the Fiscal Year Ended June 30 (UNAUDITED)

	2020	2019	2018
Function/Program			
Instruction			
Regular	53	31	19
Special education	2	2	1
Other special education	-	-	-
Vocational	-	-	-
Other instruction	-	-	-
Nonpublic school programs	-	-	-
Adult/continuing education programs	-	-	-
Support Services:			
Student & instruction related services	4	4	1
General administration	5	4	3
School administrative services	1	1	2
Other administrative services	-	-	-
Central services	-	-	-
Administrative Information Technology	-	-	-
Plant operations and maintenance	-	-	-
Pupil transportation	-	-	-
Other support services	-	-	-
Special Schools	-	-	-
Food Service	4	3	2
Child Care		-	-
Total	69	45	28

Source: School Personnel Records

COLLEGE ACHIEVE PATERSON CHARTER SCHOOL

Operating Statistics For the Fiscal Year Ended June 30 (UNAUDITED)

Pupil

						Teacher Ratio	_		(Initial	Year)
Fiscal Year	Enrollment	Operating Expenditures	Cost Per Pupil	Percentage Change	Teaching Staff	Elementary	Average Daily Enrollment (ADE)	Average Daily Attendance (ADA)	% Change in Average Daily Enrollment	Student Attendance Percentage
2018	75	1,739,827	23,198	N/A	10	10	72.0	262.2	N/A	96.00%
2019	212	6,696,488	31,587	36%	33	11:1	490.0	475	N/A	97.00%
2020	712	10,565,406	14,839	53%	54	13:1	737	696	N/A	95.00%

Sources: School records

COLLEGE ACHIEVE PATERSON CHARTER SCHOOL

School Building Information For the Fiscal Year Ended June 30 (UNAUDITED)

School Building	2020	2019	2018
Main Campus			
Square Feet	52,000	39,000	28,250
Capacity (students)			
Enrollment	712	212	75
Number of Schools at June 30			
Elementary	1	1	1

Source: School Office

COLLEGE ACHIEVE PATERSON CHARTER SCHOOL General Fund - Schedule of Required Maintenance For the Fiscal Year Ended June 30, 2020

COLLEGE ACHIEVE PATERSON CHARTER SCHOOL Insurance Schedule For the Fiscal Year Ended June 30, 2020

or the Fiscal Year Ended June 30, 202 (UNAUDITED)

	Coverage	Deductible
School Package Policy		
Commercial Property		
Each Occurrence	\$ 1,000,000	\$ 5,000
Damages/Rented Premises	500,000	0
Medical	20,000	0
Personal & Adv Injury	1,000,000	5,000
General Aggregate	3,000,000	5,000
Products -Comp/OP/AGG	3,000,000	5,000
Automobile	-	-
Umbrella	1,000,000	-
Workers' Compensation		
Each Accident	1,000,000	-
Disease - Each Employee	1,000,000	
Disease - Policy Limiy	1,000,000	
Property	-	-

CHARTER SCHOOL PERFORMANCE FRAMEWORK FINANCIAL INDICATORS

COLLEGE ACHIEVE PATERSON CHARTER SCHOOL FINANCIAL PERFORMANCE - FINANCIAL RATIOS FOR THE FISCAL YEAR ENDED JUNE 30 (UNAUDITED)

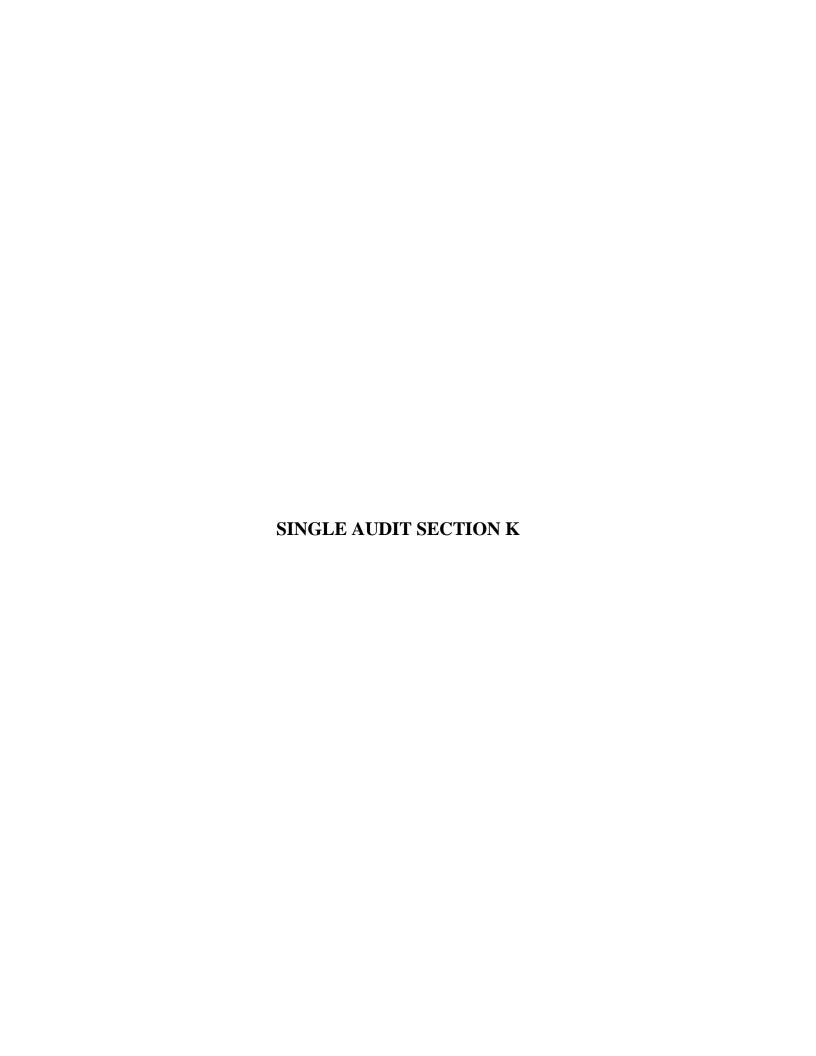
Charter School Performance Framework Financial Indicators Near Term Indicators

	2020	2019	2018
Cash and Cash Equivalents	2,741,996	667,587	23,430
Current Assets	3,006,000	930,560	289,151
Capital Assets-Net	93,306	114,038	134,770
Total Assets	3,099,306	1,044,598	423,921
Current Liabilities	923,031	37,216	275,979
Long Term Liabilities	923,031	0	0
Total Liabilities	923,031	37,216	275,979
Net Position	2,176,275	1,007,382	147,942
Total Revenue	11,755,351	7,576,660	3,641,743
Total Expenses	10,565,406	6,696,488	3,628,571
Total Expenses	10,303,100	0,070,100	3,020,371
Change in Net Position	1,189,945	880,172	13,172
Depreciation	20,732	20,732	10,366
Principal Payments	0	0	0
Interest payments	0	0	0
Final average daily enrollment	712	212	75
March 30th budgeted Enrollment	712	212	75 75
March 30th sudgeted Emonment	,12	212	,,,
Near term indicators	2020	2019	2018
CURRENT RATIO			
Unrestricted days cash	98	36	2.35
Enrollment variance	0%	0%	0%
Default	N/A	N/A	N/A

COLLEGE ACHIEVE PATERSON CHARTER SCHOOL FINANCIAL PERFORMANCE - FINANCIAL RATIOS FOR THE FISCAL YEAR ENDED JUNE 30 (UNAUDITED)

Charter School Performance Framework Financial Indicators Sustainability Indicators

	2020	2019	2018
Cash and Cash Equivalents	2,741,996	667,587	23,430
Current Assets	3,006,000	930,560	289,151
Capital Assets-Net	93,306	114,038	134,770
Total Assets	3,099,306	1,044,598	423,921
Current Liabilities	923,031	37,216	275,979
Long Term Liabilities	0	0	0
Total Liabilities	923,031	37,216	275,979
Net Position	2,176,275	1,007,382	147,942
Total Revenue	11,755,351	7,576,660	3,641,743
Total Expenses	10,565,406	6,696,488	3,628,571
Change in Net Position	1,189,945	880,172	13,172
Depreciation	20,732	20,732	10,366
Principal Payments	0	0	0
Interest payments	0	0	0
Final average daily enrollment	712	212	75
March 30th budgeted Enrollment	712	212	75
Sustainability Indicators	2020	2019	2018
Total Margin	10.1	11.6	.4%
Debt to Asset	N//A	N//A	N//A
Cash Flow	2,074,409	643,857	23,430
Debt Service Coverage Ratio	N/A	N/A	N/A



GERALD D. LONGO

CERTIFIED PUBLIC ACCOUNTANT
62 OLD QUEENS BLVD.
MANALAPAN, NEW JERSEY 07726-3648

TELEPHONE 732 446-4768

FAX 732 792-0868

EXHIBIT K-1

INDEPENDENT AUDITORS' REPORT ON INTERNAL CONTROL OVER FINANCIAL REPORTING AND ON COMPLIANCE AND OTHER MATTERS BASED ON AN AUDIT OF FINANCIAL STATEMENTS PERFORMED IN ACCORDANCE WITH GOVERNMENT AUDITING STANDARDS

The Honorable Chairman and Members of the Board of Trustees College Achieve Paterson Charter School County of Passaic Paterson, New Jersey

I have audited, in accordance with auditing standards generally accepted in the United States of America and the standards applicable to financial audits contained in *Government Auditing Standards*, issued by the Comptroller General of the United States and audit requirements as prescribed by the Office of School Finance, Department of Education, State of New Jersey, the financial statements of the governmental activities, the business-type activities, each major fund, and the aggregate remaining fund information of the College Achieve Paterson Charter School ("the Charter School"), in the County of Passaic, State of New Jersey, as of and for the year ended June 30, 2020, and the related notes to the financial statements, which collectively comprise the Charter School's basic financial statements, and have issued my report thereon, dated January 18, 2021.

Internal Control Over Financial Reporting

In planning and performing my audit of the financial statements, I considered the Charter School's internal control over financial reporting (internal control) to determine the audit procedures that are appropriate in the circumstances for the purpose of expressing my opinions on the financial statements, but not for the purpose of expressing an opinion on the effectiveness of the Charter School's internal control. Accordingly, I do not express an opinion on the effectiveness of the Charter School's internal control.

A *deficiency in internal control* exists when the design or operation of a control does not allow management or employees, in the normal course of performing their assigned functions, to prevent, or detect and correct, misstatements on a timely basis. A *material weakness* is a deficiency, or a combination of deficiencies, in internal control, such that there is a reasonable possibility that a material misstatement of the entity's financial statements will not be prevented, or detected and corrected on a timely basis. A *significant deficiency* is a deficiency, or a combination of deficiencies, in internal control that is less severe than a material weakness, yet important enough to merit attention by those charged with governance.

My consideration of internal control was for the limited purpose described in the first paragraph of this section and was not designed to identify all deficiencies in internal control that might be material weaknesses or significant deficiencies. Given these limitations, during my audit I did not identify any deficiencies in internal control that I consider to be material weaknesses. However, material weaknesses may exist that have not been identified.

Compliance and Other Matters

As part of obtaining reasonable assurance about whether the Charter School's financial statements are free of material misstatement, I performed tests of its compliance with certain provisions of laws, regulations, contracts, and grant agreements, noncompliance with which could have a direct and material effect on the determination of financial statement amounts. However, providing an opinion on compliance with those provisions was not an objective of my audit, and accordingly, I do not express such an opinion. The results of my tests disclosed no instances of noncompliance or other matters that are required to be reported under *Government Auditing Standards and audit requirements as prescribed by the Office of School Finance, Department of Education, State of New Jersey*.

Purpose of this Report

The purpose of this report is solely to describe the scope of my testing of internal control and compliance and the results of that testing, and not to provide an opinion on the effectiveness of the Charter School's internal control or on compliance. This report is an integral part of an audit performed in accordance with Government Auditing Standards and audit requirements as prescribed by the Office of School Finance, Department of Education, State of New Jersey in considering the Charter School's internal control and compliance. Accordingly, this communication is not suitable for any other purpose.

Licensed Public School Accountant No. 20CS00206400

Gerald D. Longo

Certified Public Accountant

Geral V. Congo

January 18, 2021

GERALD D. LONGO

CERTIFIED PUBLIC ACCOUNTANT 62 OLD QUEENS BLVD. MANALAPAN, NEW JERSEY 07726-3648

TELEPHONE 732 446-4768

FAX 732 792-0868

EXHIBIT K-2

INDEPENDENT AUDITOR'S REPORT ON COMPLIANCE FOR EACH MAJOR STATE PROGRAM AND REPORT ON INTERNAL CONTROL OVER COMPLIANCE REQUIRED BY THE STATE OF NEW JERSEY CIRCULAR LETTER 15-08-OMB

The Honorable Chairman and Members of the Board of Trustees College Achieve Paterson Charter School County of Passaic Paterson, New Jersey

Compliance

I have audited the College Achieve Paterson Charter School, in the County of Passaic, State of New Jersey's ("the Charter School") with the types of compliance requirements described in the State of New Jersey Department of Treasury Circular 15-08-OMB Compliance Supplement that could have a direct and material effect on each of the Charter School's major state programs for the fiscal year ended June 30, 2020. The Charter School's major state programs are identified in the Summary of Auditor's Results section of the accompanying Schedule of Findings and Questioned Costs.

Management's Responsibility

Management is responsible for compliance with the requirements of laws, regulations, contracts, and grants applicable to its federal and state programs.

Auditors' Responsibility

My responsibility is to express an opinion on compliance for each of the Charter School's major state programs based on my audit of the types of compliance requirements referred to above. I conducted my audit of compliance in accordance with auditing standards generally accepted in the United States of America; the standards applicable to financial audits contained in *Government Auditing Standards*, issued by the Comptroller General of the United States; the audit requirements of New Jersey Department of Treasury Circular 15-08-OMB *Single Audit Policy for Recipients of Federal Grants, State Grants and State Aid* and *audit requirements as prescribed by the Office of School Finance, Department of Education, State of New Jersey*.

Those standards, and State of New Jersey Circular 15- 08-OMB, and *audit requirements as prescribed by the Office of School Finance, Department of Education, State of New Jersey* require that I plan and perform the audit to obtain reasonable assurance about whether noncompliance with the types of compliance requirements referred to above that could have a direct and material effect on a major state program occurred. An audit includes examining, on a test basis, evidence about the Charter School's compliance with those requirements and performing such other procedures as I considered necessary in the circumstances.

I believe that my audit provides a reasonable basis for my opinion on compliance for each major state program. However, my audit does not provide a legal determination of the Charter School's compliance.

Opinion on Each Major State Program

In my opinion, the Charter School complied, in all material respects, with the types of compliance requirements referred to above that could have a direct and material effect on each of its major state programs for the fiscal year ended June 30, 2020.

Report on Internal Control over Compliance

Management of the Charter School is responsible for establishing and maintaining effective internal control over compliance with the types of compliance requirements referred to above. In planning and performing my audit of compliance, I considered the Charter School's internal control over compliance with the types of requirements that could have a direct and material effect on each major state program to determine the auditing procedures that are appropriate in the circumstances for the purpose of expressing an opinion on compliance for each major state program and to test and report on internal control over compliance in accordance with the State of New Jersey Circular 15-08-OMB, but not for the purpose of expressing an opinion on the effectiveness of internal control over compliance. Accordingly, I do not express an opinion on the effectiveness of the Charter School's internal control over compliance.

A deficiency in internal control over compliance exists when the design or operation of a control over compliance does not allow management or employees, in the normal course of performing their assigned functions, to prevent, or detect and correct, noncompliance with a type of compliance requirement of a state program on a timely basis. A material weakness in internal control over compliance is a deficiency, or combination of deficiencies, in internal control over compliance, such that there is a reasonable possibility that material noncompliance with a type of compliance requirement of a state program will not be prevented, or detected and corrected, on a timely basis. A significant deficiency in internal control over compliance is a deficiency, or a combination of deficiencies, in internal control over compliance with a type of compliance requirement of a state program that is less severe than a material weakness in internal control over compliance, yet important enough to merit attention by those charged with governance.

My consideration of internal control over compliance was for the limited purpose described in the first paragraph of this section and was not designed to identify all deficiencies in internal control over compliance that might be material weaknesses or significant deficiencies and therefore, material weaknesses or significant deficiencies may exist that have not been identified. I did not identify any deficiencies in internal control over compliance that I consider to be material weaknesses. However, material weaknesses may exist that have not been identified.

The purpose of this report on internal control over compliance is solely to describe the scope of my testing of internal control over compliance and the results of that testing based on the requirements of the State of New Jersey Circular 15-08-OMB. Accordingly, this report is not suitable for any other purpose.

Licensed Public School Accountant No. 20CS00206400

Gerald D. Longo

Certified Public Accountant

January 18, 2021

COLLEGE ACHIEVE PATERSON CHARTER SCHOOL Schedule of Expenditures of Federal Awards For the Fiscal Year Ended June 30, 2020

		Federal			. .					Refu of	•		Deferred Revenue/	Due to Grantor
Federal/Grantor	Federal CFDA	Award Identification	Cwamt	Amoud	Balance	Prior		Cash	Dudastaw	Pri Yea			(Accounts	at
Program Title	Number	Number	Grant Period	Award	July 1, 2019			ceived	Budgetar Expenditur			djust	Receivable) June 30, 2020	June 30, 2020
rrogram Title	Number	Number	<u>renou</u>	<u>Amount</u>	<u>2019</u>	Carry-over	Ke	<u>ccerveu</u>	Expenditui	es <u>Daiai</u>	ices A	ujust	<u>June 30, 2020</u>	<u>2020</u>
Enterprise Fund:														
U.S. Department of Agriculture														
Pass-Through Programs:														
Passed-Through New Jersey														
State Department of Agriculture														
National School Breakfast	10.553	191NJ304N1099 07/0	01/19-06/30/20	75,669	\$ (4,252)		\$	79,921	\$ 75.6	59			\$0	
National Lunch	10.555	191NJ304N1099 07/0		207,178	(13,861)			221,039	207,1				\$0	
Total Enterprise Fund/US Dept. of Ag	griculture, Pass	s Through Programs		.,	\$ (18,113)			300,960					\$0	
Special Revenue Fund:														
U.S. Department of Education														
Pass-Through Programs:														
Passed-Through New Jersey														
State Department of Education														
Title I PART A	84.01A	S010A180030 07/0	01/19-06/30/20	229,172	(97,094)	0		326,266	229,1	72			\$0	
Title I PART A	84.031	S010A180030 07/0	01/19-06/30/20	48,050	0	0		48,050	48,0	50			\$0	
IDEA PRESCHOOL	84.173	H173A180036 07/0	01/19-06/30/20	2,122	(409)			2,531	2,1	22			\$0	
IDEA BASIC PART B	84.027	H027A180100 07/0	01/19-06/30/20	110,860	(18,886)			129,746	110,8	50			\$0	
Total Special Revenue					(116,389)	0		506,593	390,2)4			0	0
						0								
Total Expenditures of Federal Awards	3				(\$134,502)	\$0		\$807,553	\$673,	51			\$0	0

See accompanying notes to Schedules of Expenditures of Federal and State award programs.

COLLEGE ACHIEVE PATERSON CHARTER SCHOOL

Schedule of Expenditures of State Financial Assistance For the Fiscal Year Ended June 30, 2020

									(Accts Rec)
State Grantor/Program Title	Grant or State	Grant	Award	Balance	Cash	Budgetary	Prior Years'		June 30,
	<u>Project Number</u>	<u>Period</u>	<u>Amount</u>	July 1, 2019	Received	Expenditures	Balances	Adjustments	<u>2020</u>
NJ DEPT. OF EDUCATION									
GENERAL FUND									
Equalization Aid - Local	20-495-034-5120-078	7/1/19-06/30/20	868,113		868,113	868,113			
Equalization Aid - State	20-495-034-5120-078	7/1/19-06/30/20	8,625,758		8,625,758	8,625,758			
Adjustment Aid	20-495-034-5120-085	7/1/19-06/30/20	198,648		198,648	198,648			
Special Education Aid	20-495-034-5120-089	7/1/19-06/30/20	353,812		353,812	353,812			
Security Aid	20-495-034-5120-084	7/1/19-06/30/20	390,482		390,482	390,482			
Reimbursed Social Security Tax	20-495-034-5094-003	7/1/19-06/30/20	168,587		168,587	168,587			
On-Behalf-Teachers' Pension and Annuity Pension LT Disability	20-495-034-5014-002	7/1/19-06/30/20	499		499	499			
On-Behalf-Teachers' Pension and Annuity Pension	20-495-034-5094-004	7/1/19-06/30/20	202,798		202,798	202,798			
On-Behalf-Teachers' Pension Medical	20-495-034-5094-001	7/1/19-06/30/20	75,234	_	75,234	75,234	· <u> </u>		
Total General Fund/ Total State Department of Education	1			<u>-</u>	10,883,931	10,883,931	_		
SPECIAL REVENUE FUND							_	_	
Total Special Revenue Fund							-	-	
NJ STATE DEPT OF AGRICULTURE - DIRECT PROGRAMS									
ENTERPRISE FUND									
State School Lunch	20-100-010-3350-023	7/1/19-06/30/20	3,274	(228)	3,502	3,274	_	-	0
Total State Financial Assistance				=	\$10,887,433	\$10,887,205	≡		
On-Behalf-Teachers' Pension and Annuity Pension LT Disability	20-495-034-5014-002	7/1/19-06/30/20	499		(499)	(499)			
On-Behalf-Teachers' Pension and Annuity Pension	20-495-034-5094-004	7/1/19-06/30/20	202,798		(202,798)	(202,798)			
On-Behalf-Teachers' Pension Medical	20-495-034-5094-001	7/1/19-06/30/20	75,234	_	(75,234)	(75,234)	<u>.</u>		
Less Amounts Not Subject to Single Audit On Behalf payments					(278,531)	(278,531)			
Total State Financial Assistance Subject to State Single Audit				_	\$10,608,674	10,608,674	_		

See accompanying notes to schedules of expenditures of Federal and State award programs.

COLLEGE ACHIEVE PATERSON CHARTER SCHOOL NOTES TO THE SCHEDULES OF EXPENDITURES OF FEDERAL AND STATE ASSISTANCE FOR THE FISCAL YEAR ENDED JUNE 30, 2020

NOTE 1. GENERAL

The accompanying schedules present the activity of all federal and state assistance programs of the College Achieve Paterson Charter School. The Board of Trustees is defined in the Notes to the school's basic financial statements. All federal and state awards received directly from federal and state agencies, as well as federal assistance and state financial assistance passed through other government agencies is included on the schedule of expenditures of federal awards and state financial assistance.

NOTE 2. BASIS OF ACCOUNTING

The accompanying schedules are presented on the budgetary basis of accounting with the exception of programs recorded in the enterprise fund, which are presented using the accrual basis of accounting. These basis of accounting are described in Note 1 to the Charter School's basic financial statements. The information in these schedules is presented in accordance with the requirements of Title 2 U.S. Code of Federal Regulations Part 200, *Uniform Administrative Requirements, Cost Principles, and Audit Requirements for Federal Awards* (Uniform Guidance); and the provisions of New Jersey Department of the Treasury Circular Letter 15-08 OMB *Single Audit Policy for Recipients of Federal Grants, State Grants and State Aid.* Therefore, some amounts presented in the schedules may differ from amounts presented in, or used in the preparation of, the basic financial statements.

NOTE 3. RELATIONSHIP TO BASIC FINANCIAL STATEMENTS

The basic financial statements present the general fund and special revenue fund on a GAAP basis. Budgetary comparison statements or schedules (RSI) are presented for the general fund and special revenue fund to demonstrate finance-related legal compliance in which certain revenue is permitted by law or grant agreement to be recognized in the audit year, whereas for GAAP reporting revenue is not recognized until the subsequent year or expenditures have been made.

The general fund is presented in the accompanying schedules on the modified accrual basis. The special revenue fund is presented in the accompanying schedules on the grant account budgetary basis, which recognizes encumbrances as expenditures and also recognizes the related revenues, whereas the GAAP basis does not. The net adjustment to reconcile from the budgetary basis to GAAP basis is \$-0-. See Note 1 for a reconciliation of the budgetary basis to the GAAP basis of accounting for the special revenue fund. Awards and financial assistance revenues are reported in the school's basic financial statements on a GAAP basis as follows:

COLLEGE ACHIEVE PATERSON CHARTER SCHOOL NOTES TO THE SCHEDULES OF EXPENDITURES OF FEDERAL AND STATE ASSISTANCE FOR THE FISCAL YEAR ENDED JUNE 30, 2020

	Federal	State	Total
General Fund	\$ -0-	\$10,883,931	\$10,883,931
Special Revenue Fund	390,204	0	390,204
Enterprise Fund	282,847	3,274	286,121
Total Awards and Financial Assistance	\$673,051	\$10,887,205	\$11,560,256

NOTE 4. RELATIONSHIP TO FEDERAL AND STATE FINANCIAL REPORTS

Amounts reported in the accompanying schedules agree with the amounts reported in the related federal and state financial reports.

NOTE 5. OTHER INFORMATION

The amount reported as TPAF Contributions represents the amount paid by the state on behalf of the Charter School for the year ended June 30, 2020. TPAF Social Security Contributions of \$168,587 represents the amount reimbursed by the state for the employer's share of social security contributions for TPAF members for the year ended June 30, 2020.

NOTE 6. ON-BEHALF PROGRAMS NOT SUBJECT TO STATE SINGLE AUDIT

On-behalf State Programs for TPAF Pension and Post-Retirement Medical Benefits Contributions are not subject to a State single audit and, therefore, are excluded from major program determination. The Schedule of State Financial Assistance provides a reconciliation of State financial assistance reported in the schools basic financial statements and the amount subject to State single audit and major program determination.

NOTE 7. DE MINIMIS INDIRECT COST RATE

The School has not elected to use the 10 percent de minimis indirect cost rate allowed under the Uniform Guidance.

COLLEGE ACHIEVE PATERSON CHARTER SCHOOL COUNTY OF PASSAIC, NEW JERSEY SCHEDULE OF FINDINGS AND QUESTIONED COSTS FOR THE FISCAL YEAR ENDED JUNE 30, 2020

PART 1 – SUMMARY OF AUDITOR'S RESULTS

Financial Statement Section

Type of auditor's report issued:	Unmo	dified	
	YES	<u>NO</u>	
Internal control over financial reporting:			
Material weakness(es) identified:		X	
Significant deficiencies identified not considered to be material weakness(es)?		X	None Reported
Noncompliance material to financial statements noted?		\mathbf{X}	
Federal Awards			N/A

Internal control over compliance:

Material weakness(es) identified?

Significant deficiencies identified not considered to be material weakness(es)?

Type of auditor's report on compliance for major programs:

Any audit findings disclosed that are required to be Reported in accordance with 2CFR 200.156(A)?

Identification of major programs:

CDFA Number(s) Name of Federal Program or

Cluster

None

Dollar threshold used to distinguish between type A and type B programs (.520)

Auditee qualified as low risk auditee:

COLLEGE ACHIEVE PATERSON CHARTER SCHOOL **COUNTY OF PASSAIC, NEW JERSEY** SCHEDULE OF FINDINGS AND QUESTIONED COSTS FOR THE FISCAL YEAR ENDED JUNE 30, 2020

PART 1 – SUMMARY OF AUDITOR'S RESULTS (continued)

State Awards Dollar threshold used to distinguish between type A and type B programs (.520)	YES \$750,0	NO	
Auditee qualified as low risk auditee:	X		
Type of auditor's report issued:	Unmod	ified	
Internal control over major programs:			
Material weakness(es) identified:		\mathbf{X}	
Significant deficiencies identified not considered to be material weakness(es)?		X	None Reported
Type of auditor's report on compliance for major programs:	Unmod	ified	
Any audit findings disclosed that are required to be Reported in accordance with NJOMB Circular Letter 15-08?		X	

Identification of major programs:

CDFA Number(s)	Name of State Program or Cluster
20-495-034-5120-078	Equalization Aid
20-495-034-5120-089	Special Education Aid
20-495-034-5120-084	Security Aid
20-495-034-5120-085	Adjustment Aid

COLLEGE ACHIEVE PATERSON CHARTER SCHOOL COUNTY OF PASSAIC, NEW JERSEY SCHEDULE OF FINDINGS AND QUESTIONED COSTS FOR THE FISCAL YEAR ENDED JUNE 30, 2020

PART II – SCHEDULE OF FINANCIAL STATEMENT FINDINGS

This section identifies the significant deficiencies, material weaknesses, fraud, illegal acts, violations of provisions of contracts and grant agreements and abuse related to the financial statements in accordance with Government Auditing Standards and with audit requirements prescribed by the Division of Administration and Finance, Department of Education, State of New Jersey.

No financial statement findings noted that are required to be reported under Government Auditing Standards.

COLLEGE ACHIEVE PATERSON CHARTER SCHOOL COUNTY OF PASSAIC, NEW JERSEY SCHEDULE OF FINDINGS AND QUESTIONED COSTS FOR THE FISCAL YEAR ENDED JUNE 30, 2020

PART III – SCHEDULE OF FEDERAL AND STATE AWARD FINDINGS AND QUESTIONED COSTS

This section identifies the significant deficiencies, material weaknesses, and instances of noncompliance including questioned costs, related to the audit of major federal and state programs, as required by The Uniform Guidance and New Jersey OMB's Circular 15-08.

No federal and state award findings and questioned costs noted that are required to be reported in accordance of The Uniform Guidance or with NJOMB Circular 15-08.

COLLEGE ACHIEVE PATERSON CHARTER SCHOOL SUMMARY OF SCHEDULE OF PRIOR-YEAR AUDIT FINDINGS AND QUESTIONED COSTS FOR THE FISCAL YEAR ENDED JUNE 30, 2020

Status of Prior Year Findings

This section identifies the status of prior-year findings related to the basic financial statements and federal and state awards that are required to be reported in accordance with Chapter 6.12 of *Government Auditing Standards*, U.S. Uniform Guidance (section .315(a)(b)) and New Jersey OMB's Circular 15-08.

In accordance with government auditing standards, my procedures included a review of all prior year recommendations. There were no prior year findings.