## **SCHOOL DISTRICT**

OF

## **LAKE COMO**

# LAKE COMO BOARD OF EDUCATION LAKE COMO, NEW JERSEY

ANNUAL COMPREHENSIVE FINANCIAL REPORT
FOR THE FISCAL YEAR ENDED JUNE 30, 2022

## ANNUAL COMPREHENSIVE FINANCIAL REPORT

## **OF THE**

## LAKE COMO BOARD OF EDUCATION

LAKE COMO, NEW JERSEY

FOR THE FISCAL YEAR ENDED JUNE 30, 2022

## PREPARED BY

# LAKE COMO BOARD OF EDUCATION FINANCE DEPARTMENT

		<u>Page</u>
	INTRODUCTORY SECTION	
	Letter of Transmittal	1.
	Roster of Officials	2.
	Consultants and Advisors	3.
	FINANCIAL SECTION	
	Independent Auditor's Report	4 to 6.
	Required Supplementary Information – Part I Management's Discussion and Analysis	7 to 12.
<u>Basic</u>	Financial Statements	
A.	District-wide Financial Statements:	
	A-1 Statement of Net Position	13.
	A-2 Statement of Activities	14.
B.	Fund Financial Statements:	
	Governmental Funds:	
	B-1 Balance Sheet	15.
	B-2 Statement of Revenues, Expenditures, and Changes in Fund	1.0
	Balances  B. 2. Basancilistics of the Statement of Bayanyas, Ermanditures, and	16.
	B-3 Reconciliation of the Statement of Revenues, Expenditures, and Changes in Fund Balances of Governmental Funds to the	
	Statement of Activities	17.
	Proprietary Funds:	
	B-4 Statement of Net Position	N/A
	B-5 Statement of Revenues, Expenses, and Changes in Fund Net Position	
	B-6 Statement of Cash Flows	N/A
	Fiduciary Funds:	
	B-7 Statement of Fiduciary Net Assets	N/A
	B-8 Statement of Changes in Fiduciary Net Position	N/A
	Notes to Financial Statements	18 to 28.


	Required Supplementary Information – Part II	<u>Page</u>
C.	Budgetary Comparison Schedules:	
	C-1 Budgetary Comparison Schedule – General Fund C-1b Budgetary Comparison Schedule – General Fund	29 to 32.
	Education Jobs Fund C-2 Budgetary Comparison Schedule – Special Revenue Fund	N/A 33.
	Notes to the Required Supplementary Information C-3 Budget to GAAP Reconciliation – Note to RSI	34.
	Required Supplementary Information – Part III	
L.	Schedules Related to Accounting and Reporting for Pensions (GASB 6	8)
	<ul> <li>L-1 Schedule of the District's Proportionate Share of the Net Pension Liability – PERS</li> <li>L-2 Schedule of District Contributions – PERS</li> <li>L-3 Schedule of the District's Proportionate Share of the Net Pension Liability – TPAF</li> </ul>	N/A N/A N/A
M.	Schedules Related to Accounting and Reporting for OPEB (GASB 75)	
	M-1 Schedule of the District's Proportionate Share of the Net OPEB Liability	N/A
	Other Supplementary Information	
D.	School Level Schedules:	
	D-1 Combining Balance Sheet D-2 Blended Resource Fund – Schedule of Expenditures Allocated by	N/A
	Resource Type – Actual	N/A
	D-3 Blended Resource Fund – Schedule of Blended Expenditures – Budget and Actual	N/A

		<b>Page</b>
E.	Special Revenue Fund:	
	E-1 Schedule of Revenues and Expenditures – Special Revenue Fund – Budgetary Basis	35.
	E-2 Preschool Education Aid - Schedule of Expenditures -	
	Budgetary Basis E-3 Early Childhood Program Aid Schedule of Expenditures —	36.
	Budgetary Basis E-4 Distance Learning Network Aid Schedule of Expenditures –	N/A
	Budgetary Basis	N/A
	E-5 Instructional Supplement Aid Schedule of Expenditures – Budgetary Basis	N/A
F.	Capital Projects Fund:	
	F-1 Summary Schedule of Project Revenues, Expenditures and	
	Changes in Fund Balance F-1a Summary Schedule of Revenues, Expenditures, Project Balance,	N/A
	And Project Status	N/A
	F-1b Schedule of Project Revenues and Expenditures	N/A
G.	Proprietary Fund:	
	Enterprise Fund:	27/1
	G-1 Combing Statement of Net Position G-2 Combing Statement of Revenues, Expenses and Changes in	N/A
	Fund Net Position	N/A
	G-3 Combining Statement of Cash Flows	N/A
	Internal Service Fund:	
	G-4 Combining Statement of Net Position	N/A
	G-5 Combining Statement of Revenues, Expenses, and Changes in Fund Net Position	N/A
	G-6 Combining Statement of Cash Flows	N/A
Н.	Fiduciary Funds:	
	H-1 Combining Statement of Fiduciary Net Position	N/A
	H-2 Combining Statement of Changes in Fiduciary Net Position H-3 Student Activity Agency Fund Schedule of Receipts and	N/A
	Disbursements	N/A
	H-4 Payroll Agency Fund Schedule of Receipts and Disbursements	N/A
	H-4a Summer Payroll – Schedule of Receipts and Disbursements	N/A

_	_		Page
I.	Long	g-Term Debt:	
	I-1	Schedule of Serial Bonds	N/A
	I-1a	Schedule of Loans Payable	N/A
	I-2	•	N/A
	I-3	Debt Service Fund Budgetary Comparison Schedule	N/A
		STATISTICAL SECTION (Unaudited)	
Introd	luction	n to the Statistical Section	
Finan	cial T	rends	
		Net Position by Component	37.
		Changes in Net Position	38.
		Fund Balances – Governmental Funds	39.
		Governmental Fund Expenditures By Function	40.
		General Fund Other Local Revenue by Source	41.
Reven		pacity	
	J-6	Assessed Value and Estimated Actual Value of Taxable Property	42.
	J-7	Direct and Overlapping Property Tax Rates	43.
	J-8	Principal Property Taxpayers*	44.
D 1.	J-9	Property Tax Levies and Collections	45.
Debt (			1.0
		Ratios of Outstanding Debt by Type	46.
		Ratios of General Bonded Debt Outstanding	46.
		Direct and Overlapping Governmental Activities Debt	47.
Domo		Legal Debt Margin Information	48.
Demo		ic and Economic Information  Demographic and Economic Statistics	49.
		Principal Employers	50.
Onara		nformation	50.
Opera		Full-time Equivalent District Employees by Function/Program	51.
		Operating Statistics	51. 52.
		School Building Information	52. 52.
	J-19		52. 52.
		Insurance Schedule	53.

<sup>\*</sup>Private citizens should be listed as Individual Taxpayer 1, Individual Taxpayer 2, etc.

		<u>Page</u>
K-1	Independent Auditor's Report on Internal Control Over Financial Reporting and on Compliance and Other Matters Based on an Audit Of Financial Statements Performed in Accordance with <i>Government</i>	
	Auditing Standards	54 & 55.
K-2	Independent Auditor's Report on Compliance for Each Major Program and on Internal Control Over Compliance Required by New Jersey	
	OMB Circular 15-08	N/A
K-3	Schedule of Expenditures of Federal Awards, Schedule A	N/A
K-4	Schedule of Expenditures of State Financial Assistance, Schedule B	56.
K-5	Notes to Schedules of Awards and Financial Assistance	57 & 58.
K-6	Schedule of Findings and Questioned Costs	59 to 61.
K-7	Summary Schedule of Prior Audit Findings	62.





## Lake Como Board of Education

Office of the School Business Administrator/Board Secretary
C/O Belmar Board of Education
1101 Main Street
Belmar, New Jersey 07719
(732) 681-8888 ext 1025
Fax (732) 681-8709

Mrs. Jacqueline Dahrouge Board President

Michael Bardsley, CPA
School Business Administrator/Board Secretary

Honorable President and Members of the Board of Education Lake Como School District County of Monmouth

February 15, 2023

Dear Board Members:

The annual comprehensive financial report of the Lake Como School District for the Fiscal Year ended June 30, 2022, is hereby submitted. Responsibility for both the accuracy of the data and completeness and fairness of the presentation, including all disclosures, rests with the management of the Lake Como Board of Education. To the best of our knowledge and belief, the data presented in this report is accurate in all material respects and is reported in a manner designed to present fairly the financial position and results of operations of the various funds and account groups of the district. All disclosures necessary to enable the reader to gain an understanding of the District's financial activities have been included.

The Lake Como District is a non-operating District. The district sends students to various Pre-K through 12 schools for regular and special education. There were 161 students in the 2020-2021 school year and 139 students in the 2021-2022 school year.

The economy of the Borough of the Lake Como is stable. The business district consists of restaurants, professional offices and retail establishments. The population increases in the summer and decreases for the remainder of the year.

During the 2021/2022 school year, the Lake Como Board of Education consisted of a five member Board of Education. The expenses of the district are managed by strict quality control methods, to ensure compliance with applicable laws and regulations according to GAAP. Revenues and expenditures are monitored to review cost analysis on appropriations approved by the voters of the community.

Sincerely,

Michael Bardsley

Michael Bardsley

Business Administrator/

## **LAKE COMO BOARD OF EDUCATION**

## LAKE COMO, NEW JERSEY

## ROSTER OF OFFICIALS

### **JUNE 30, 2022**

MEMBERS OF THE BOARD OF EDUCATION	TERM EXPIRES		
Debra Russo, President	2023		
BethAnn Witte, Vice-President	2024		
Nicolas Demauro	2023		
Jacqueline Dahrouge	2024		
Michele Cartaya	2025		
Other Officials			

Michael Bardsley, CPA, School Business Administrator/Board Secretary

#### LAKE COMO BOARD OF EDUCATION

#### CONSULTANTS AND ADVISORS

Audit Firm

Robert A. Hulsart and Company 2807 Hurley Pond Road P.O. Box 1409 Wall, NJ 07719

Attorney

Adams Gutierrez & Lattiboudere LLC 1037 Raymond Boulevard Suite 900 Newark, NJ 07102

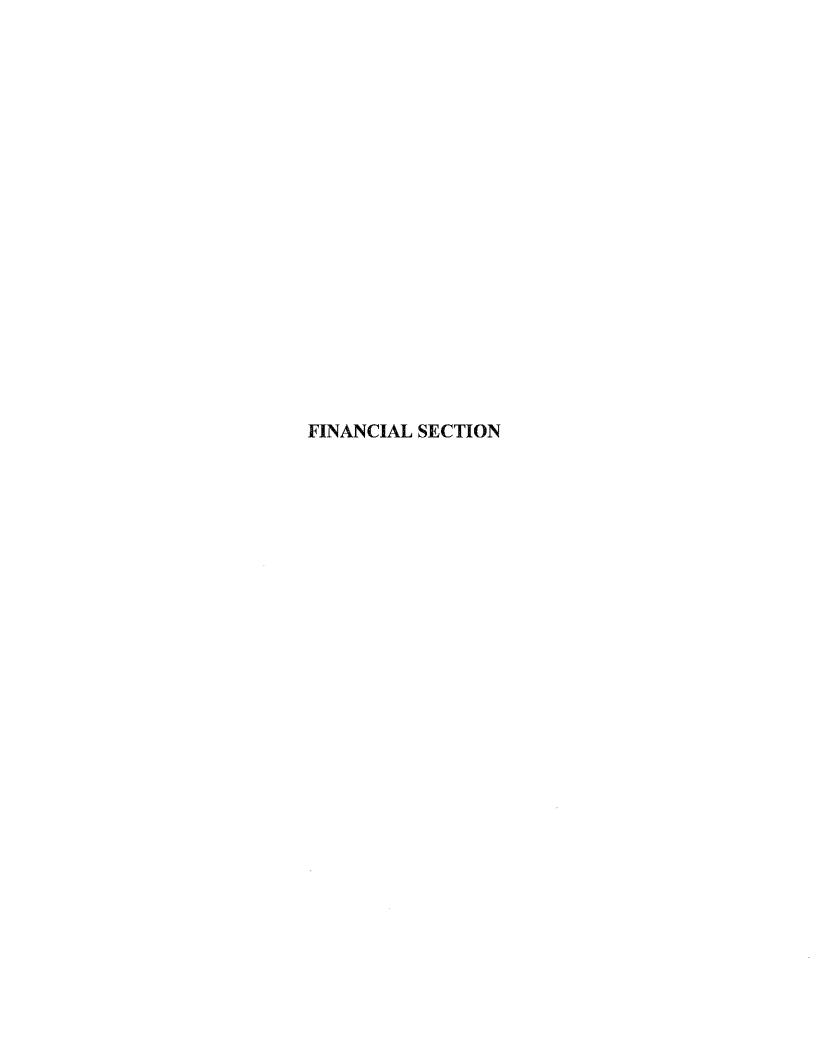
Official Depository

TD Bank Warren Avenue Spring Lake Heights, NJ 07762

Insurers

N.J. School Boards Association Insurance Group 450 Veterans Drive Burlington, NJ 08016

> CBIZ Insurance Group 291 South Street New Providence New Jersey 07974



## Robert A. Hulsart and Company

ARMOUR S. HULSART, C.P.A., R.M.A., P.S.A. (1959-1992) ROBERT A. HULSART, C.P.A., R.M.A., P.S.A. ROBERT A. HULSART, JR.,C.P.A., P.S.A.

E-mail: rah@monmouth.com 2807 Hurley Pond Road • Suite 100 P.O. Box 1409 Wall, New Jersey 07719-1409 (732) 681-4990

RICHARD J. HELLENBRECHT, JR., C.P.A., P.S.A.

#### **INDEPENDENT AUDITOR'S REPORT**

Honorable President and Members of the Board of Education Lake Como School District County of Monmouth Lake Como, New Jersey

#### Report on the Financial Statements

We have audited the accompanying financial statements of the governmental activities, each major fund, and the aggregate remaining fund information of the Board of Education of the Lake Como School District, in the County of Monmouth, State of New Jersey, as of and for the year ended June 30, 2022, and the related notes to the financial statements, which collectively comprise the District's basic financial statements as listed in the table of contents.

#### Management's Responsibility for the Financial Statements

Management is responsible for the preparation and fair presentation of these financial statements in accordance with accounting principles generally accepted in the United States of America; this includes the design, implementation, and maintenance of internal control relevant to the preparation and fair presentation of financial statements that are free from material misstatement, whether due to fraud or error.

#### **Auditors Responsibility**

Our responsibility is to express an opinion on these financial statements based on our audits. We conducted our audits in accordance with auditing standards generally accepted in the United States of America and the standards applicable to financial audits contained in *Government Auditing Standards*, issued by the Comptroller General of the United States. Those standards require that we plan and perform the audit to obtain reasonable assurance about whether the financial statements are free from material misstatement.

An audit involves performing procedures to obtain audit evidence about the amounts and disclosures in the financial statements. The procedures selected depend on the auditor's judgment, including the assessment of the risks of material misstatement of the financial statements, whether due to fraud or error. In making those risk assessments, the auditor considers internal control relevant to the entity's preparation and fair presentation of the financial statements in order to design audit procedures that are appropriate in the circumstances, but not for the purpose of expressing an opinion on the effectiveness of the entity's internal control. Accordingly we express no such opinion. An audit also includes evaluating the appropriateness of accounting policies used and the reasonableness of significant accounting estimates made by management, as well as evaluating the overall presentation of the financial statements.

We believe that the audit evidence we have obtained is sufficient and appropriate to provide a basis for our audit opinions.

#### **Opinions**

In our opinion, the financial statements referred to above present fairly, in all material respects, the respective financial position of the governmental activities, each major fund, and the aggregate remaining fund information of the Board of Education of the Lake Como School District, in the County of Monmouth, State of New Jersey, as of June 30, 2022, and the respective changes in financial position and, where applicable, cash flows thereof for the years then ended in accordance with accounting principles generally accepted in the United States of America.

#### Other Matters

#### Required Supplementary Information

Accounting principles generally accepted in the United States of America require that the Required Supplementary Information identified in the table of contents be presented to supplement the basic financial statements. Such information, although not a part of the basic financial statements, is required by the Governmental Accounting Standards Board who considers it to be an essential part of financial reporting for placing the basic financial statements in an appropriate operational, economic, or historical context. We have applied certain limited procedures to the required supplementary information in accordance with auditing standards generally accepted in the United States of America, which consisted of inquiries of management about the methods of preparing the information and comparing the information for consistency with management's responses to our inquiries, the basic financial statements, and other knowledge we obtained during our audit of the basic financial statements. We do not express an opinion or provide any assurance on the information because the limited procedures do not provide us with sufficient evidence to express an opinion or provide any assurance.

#### Other Information

Our audit was conducted for the purpose of forming opinions on the financial statements that collectively comprise the Lake Como School District's basic financial statements. The combining and individual non-major fund financial statements and schedule of expenditures of federal awards, as required by Title 2 U.S. Code of Federal Regulations Part 200, Uniform Administrative Requirements, Cost Principles, and Audit Requirements for Federal Awards (Uniform Guidance), and the schedule of state financial assistance as required by NJ OMB 15-08 and the introductory and statistical sections are presented for purposes of additional analysis and are not a required part of the basic financial statements.

The combing and individual non-major fund financial statements, schedule of expenditures of federal awards, as required by Title 2 U.S. Code of Federal Requirements Part 200, Uniform Administrative Requirements, Cost Principles, and Audit Requirements for Federal Awards (Uniform Guidance), the schedule of federal awards and the schedule of state financial assistance as required by NJ OMB 15-08 is the responsibility of management and was derived from and relates directly to the underlying accounting and other records used to prepare the basic financial statements. Such information has been subjected to the auditing procedures applied in the audit of the basic financial statements and certain additional procedures, including comparing and reconciling such information directly to the underlying accounting and other records used to prepare the basic financial statements or to the basic financial statements themselves, and other additional procedures in accordance with auditing standards generally accepted in the United States of America. In our opinion, the combining and individual nonmajor fund financial statements, schedule of expenditures of federal awards, as required by Title 2 U.S. Code of Federal Regulations Part 200, Uniform Administrative Requirements, Cost Principles, and Audit Requirements for Federal Awards (Uniform Guidance), and the schedule of state financial assistance as required by NJ OMB 15-08 is fairly stated, in all material respects, in relation to the basic financial statements as a whole.

The introductory and statistical sections have not been subject to the auditing procedures applied in the audit of the basic financial statements, and accordingly, we do not express an opinion or provide any assurance on it.

#### Other Reporting Required by Government Auditing Standards

In accordance with Government Auditing Standards, we have also issued our report dated February 15, 2023 on our consideration of the Lake Como Board of Education's internal control over financial reporting and our tests of its compliance with certain provisions of laws, regulations, contracts and grant agreements and other matters. The purpose of that report is to describe the scope of our testing of internal control over financial reporting and compliance and the results of that testing, and not to provide an opinion on internal control over financial reporting or on compliance. That report is an integral part of an audit performed in accordance with Government Auditing Standards in considering the Lake Como Board of Education's internal control over financial reporting and compliance.

Respectfully submitted,

ROBERT M. HULSART AND COMPANY

Robert A. Hulsart

Ligensed Public School Accountant

No. 322

Robert A. Hulsart and Company Wall Township, New Jersey

# REQUIRED SUPPLEMENTARY INFORMATION PART I

#### **MANAGEMENT'S DISCUSSION AND ANALYSIS**

#### FOR THE FISCAL YEAR ENDED JUNE 30, 2022

The discussion and analysis of Lake Como School District's financial performance provides an overall review of the School District's financial activities for the fiscal year ended June 30, 2022. The intent of this discussion and analysis is to look at the School District's financial performance as a whole; it should be read in conjunction with the Annual Comprehensive Financial Report's (ACFR) Letter of Transmittal which is found in the Introductory Section, and the School Board's financial statements found in the Financial Section and the notes thereto.

#### Financial Highlights

Key Financial highlights for the 2021-2022 fiscal year are as follows:

- General revenues accounted for \$3,637,070 in revenue or 94% percent of all revenues.
- Total assets of governmental activities increased by \$23,667.
- The School District had \$3,832,916 in expenses. General revenues (primarily property taxes) of \$3,637,070 were adequate to provide for these programs, along with \$214,707 of grant funding.
- The General Fund had \$3,637,070 in revenues and \$3,618,209 in expenditures. The General Fund's balance increased \$18,860 from 2021.

#### **Using this Annual Comprehensive Financial Report (ACFR)**

This annual report consists of a series of financial statements and notes to those statements. These statements are organized so the reader can understand Lake Como School District as a financial whole, an entire operating entity. The statements then proceed to provide an increasingly detailed look at specific financial activities

The Statement of Net Position and Statement of Activities provide information about the activities of the whole school district, presenting both an aggregate view of the School District's finances and a longer-term view of those finances. Fund financial statements provide the next level of detail. For governmental funds, these statements tell how services were financed in the short-term as well as what remains for future spending. In the case of Lake Como School District, the General Fund is the only fund.

#### Using this Annual Comprehensive Financial Report (ACFR) – (Continued)

The School Board's auditor has provided assurance in his Independent Auditor's Report, located immediately preceding this Management's Discussion and Analysis, that the Basic Financial Statements are fairly stated. A user of this report should read the Independent Auditor's Report carefully to ascertain the level of assurance being provided for each of the other parts of the Financial Section.

#### Reporting the School District as a Whole

#### Statement of Net Position and the Statement of Activities

While this document contains the large number of funds used by the School District to provide programs and activities, the view of the School District as a whole looks at all financial transactions and asks the question, "How did we do financially during the 2021-2022 fiscal year?" The Statement of Net Position and the Statement of Activities helps answer this question. These statements include all assets and liabilities using the accrual basis of accounting similar to the accounting used by most private-sector companies. This basis of accounting takes into account, all of the current year's revenues and expenses regardless of when cash is received or paid.

These two statements report the School District's net position and changes in those assets. This change in net position is important because it tells the reader that, for the school district as a whole, the financial positions of the School District has improved or diminished. The causes of this change may be the result of many factors, some financial, and some not. Non-financial factors include the School District's property tax base, current laws in New Jersey restricting revenue growth, facility condition, required educational programs and other factors.

In the Statement of Net Position and the Statement of Activities, the School District has the following type of activity:

• Governmental activities – All of the School District's programs and services are reported here including, but not limited to, support services, general administration and pupil transportation.

#### Reporting the School District's Most Significant Funds

#### **Fund Financial Statements**

The analysis of the School District's major (all) funds begins on Exhibit A-1. Fund financial reports provide detailed information about the School District's major funds. The School District uses many funds to account for a multitude of financial transactions. However, these fund financial statements focus on the School District's most significant funds. The School District only has one major governmental fund - General Fund.

#### Reporting the School District's Most Significant Funds - Continued

#### Governmental Funds

The School District's activities are reported in Governmental Funds, which focus on how money flows into and out of those funds and the balances left at year-end available for spending in the future years. These funds are reported using an accounting method called modified accrual accounting, which measures cash and all other financial assets that can readily be converted to cash. The Governmental Fund statements provide a detailed short-term view of the School District's general government operations and the basic services it provides. Governmental Fund information helps you determine whether there are more or fewer financial resources that can be spent in the near future to finance educational programs. The relationship (or differences) between governmental activities (reported in the Statement of Net Position and the Statement of Activities) and Governmental Funds is reconciled in the financial statements.

#### The School District as a Whole

Table 1 provides a summary of the School District's net position for the fiscal years ended 2022 and 2021.

## Table 1 Net Position

	2022	2021
Assets Current and Other Assets	\$ 687,382	663,715
<u>Liabilities</u> Deferred Revenue	32,418	27,612
Net Position Restricted	431,135	592,060
Unrestricted	223,829	44,043
Total Net Position	<u>\$ 654,964</u>	636,103

Table 2 shows the changes in net position for fiscal years ended 2022 and 2021.

Table 2 Changes in Net Position

	2022	_2021_
Revenues		•
General Revenues:		
Property Taxes	\$ 3,138,888	2,651,951
Grants and Entitlements	707,888	819,656
Other	5,001	<u> 10,962</u>
Total Revenues	_3,851,777	<u>3,482,569</u>
Program Expenses		
Instruction:		
Preschool - Inclusion	13,597	519
Support Services:		
Tuition	3,513,735	3,899,298
General Administration & Support	41,029	50,455
Pupil Transportation	232,881	173,777
Charter Schools	31,674	<u>33,844</u>
Total Expenses	3,832,916	4,157,893
Increase/(Decrease) in Net Position	<u>\$ 18,861</u>	_(675,324)

#### Governmental Activities

The unique nature of property taxes in New Jersey creates the need to routinely seek voter approval for the School District operations. Property taxes made up 81% percent of revenues for governmental activities for the Lake Como Public School District for fiscal year 2022. The District's total revenues were \$3,851,777 for the fiscal year ended June 30, 2022. State Grants accounted for another 19%.

#### The School Board' Funds

The School Board uses funds to control and manage money for particular purposes. The Fund's basic financial statements allow the School Board to demonstrate its stewardship over and accountability for resources received from the Borough of Lake Como's taxpayer's and other entities, including the State of New Jersey and the Federal Government. These statements also allow the reader to obtain more insight into the financial workings of the School Board, and assess further the School Board's overall financial health.

#### The School Board' Funds - (Continued)

As the School Board completed the fiscal year ended June 30, 2022, it reported a combined net position balance of \$654,964. The Reconciliation of the Statement of Revenues, Expenditures, and Changes in Fund Balances of Governmental Funds to the Statement of Activities presents the reader with a detailed explanation of the differences between the net change in fund balances and changes in activities.

The School Board's budget is prepared according to New Jersey law, and is based on accounting for certain transactions on a basis of cash receipts, disbursements and encumbrances. The most significant budgeted fund is the General Fund.

Over the course of the year, the School Board revises its budget as it attempts to take into consideration unexpected changes in revenue and expenditures.

A schedule showing the School Board's original and final budget compared with actual operating results is provided in the section of the ACFR, entitled Budgetary Comparison Schedules. The School Board generally did better than had been budgeted in its General Fund since it practices conservative budgetary practices in which revenues are forecasted very conservatively and expenditures are budgeted with worst-case scenarios in mind.

#### **Capital Assets**

At June 30, 2022, the School District had no capital assets.

#### **Debt Administration**

At June 30, 2022, the School District had no outstanding debt.

#### Economic Factors and Next Year's Budget

The Borough of Lake Como is primarily a residential community, with very few ratables. The majority of revenues needed to operate the District are derived from homeowners through property tax assessments and collections, which is voted by the residents annually.

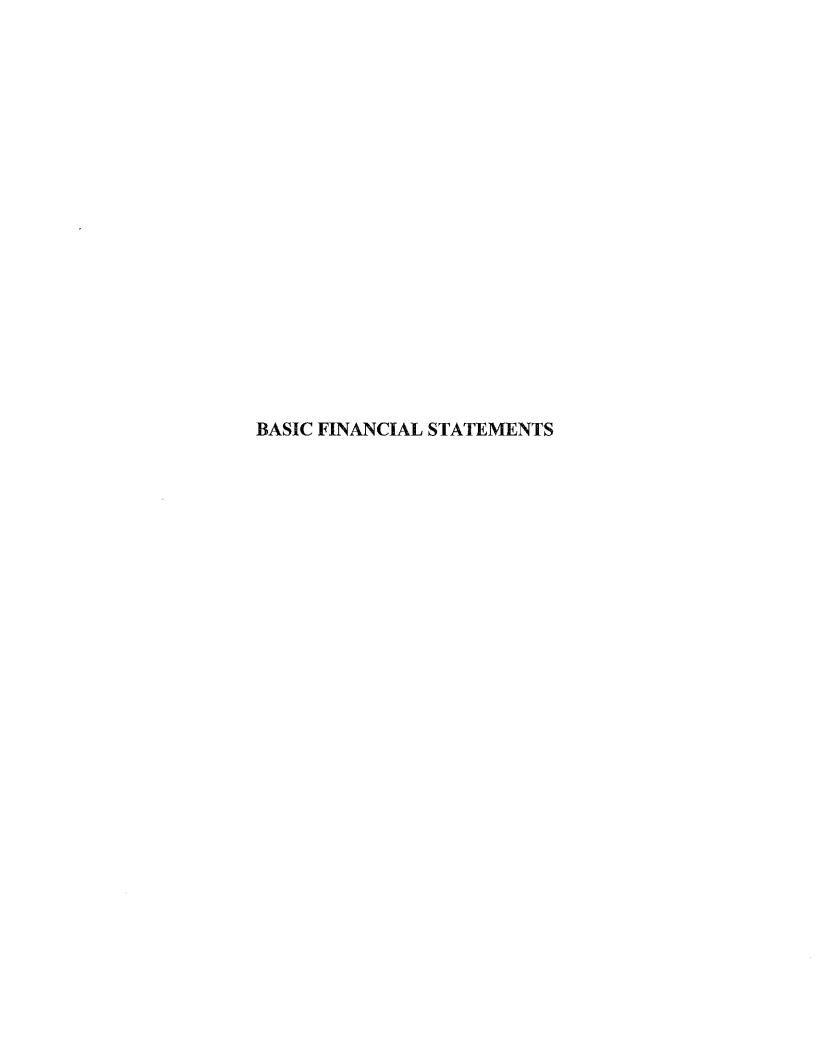
The \$223,829 is unrestricted net position for all governmental activities represent the accumulated results of all past years' operations. It means that if the School Board had to pay off all bills today, including all of the School Board's noncurrent liabilities such as compensated absences, the School Board would have a balance of \$223,829.

At this time, the most important factor affecting the budget is the unsettled situation with State Aid. While State aid may be frozen, the District may experience growth in student population. The tax levy will be the area that will need to absorb any increase in budget obligations.

In conclusion, the Lake Como School District has committed itself to financial excellence for many years. In addition, the School District's system for financial planning, budgeting, and internal financial controls are well regarded. The School District plans to continue its sound fiscal management to meet the challenge of the future.

#### Contacting the School District's Financial Management

This financial report is designed to provide our citizens, taxpayers, investors and creditors with a general overview of the School District's finances and to show the School District's accountability for the money it receives. If you have questions about this report or need additional information contact Mr. Michael Bardsley, School Business Administrator/Board Secretary at Lake Como Board of Education, P.O. Box 569, Lake Como, NJ 07719.



DISTRICT-WIDE FINANCIAL STATE	CMENTS – A

## STATEMENT OF NET POSITION

Exhibit A-1

## **JUNE 30, 2022**

	Governmental Activities	
Assets		
Cash-Unrestricted	\$ 119,053	119,053
Cash-Restricted	463,553	463,553
Receivables, Net	 104,776	104,776
Total Assets	\$ 687,382	687,382
Liabilities		
Deferred Revenue	 32,418	32,418
Total Liabilities	\$ 32,418	32,418
Net Position		
Restricted For:		
Other Purposes	\$ 431,135	431,135
Unrestricted	 223,829	223,829
Total Net Position	\$ 654,964	654,964

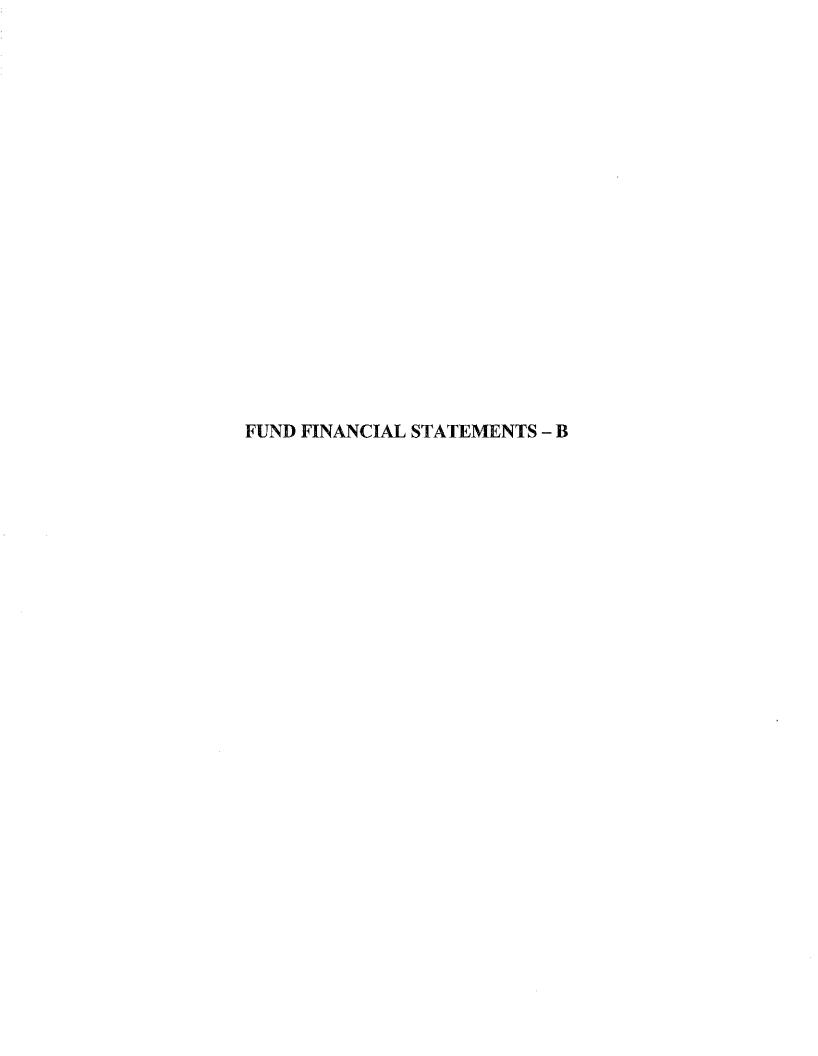
The accompanying notes to financial statements are an integral part of this statement.

#### STATEMENT OF ACTIVITIES

#### **JUNE 30, 2022**

Net (Expense) Revenue and **Program Revenues Changes in Net Position** Operating Grants and Charges for Governmental **Business-Type Expenses** Services Contributions **Activities** Activities Total Functions/Programs Governmental Activities: Regular Program-Preschool Inclusion \$ 13,597 13,597 Support Services: Tuition 3,513,735 201,110 (3,312,625)(3.312,625)Support Services (41,029)(41,029)41,029 31,674 (31,674)(31,674)Charter School Tuition Pupil Transportation 232,881 (232,881)(232,881)3,832,916 214,707 (3,618,209)(3,618,209)**Total Government Activities Total Primary Government** 3,832,916 214,707 (3,618,209)(3,618,209)General Revenues and Transfers Taxes: 3,138,888 3,138,888 Property Taxes, Levied for General Purpose, Net 5,001 Miscellaneous 5,001 493,181 493,181 Federal and State Aid Not Restricted 3,637,070 3,637,070 Total General Revenues and Transfers 18,861 18,861 Change in Net Position 636,103 636,103 Net Position - Beginning 654,964 Net Position - Ending 654,964

The accompanying Notes to Financial Statements are an integral part of this statement.



## **BALANCE SHEET**

## **GOVERNMENTAL FUNDS**

#### **JUNE 30, 2022**

	General Fund	Special Revenue	Total Governmental Funds
Assets			
Cash and Cash Equivalents-Unrestricted	\$ 119,053		119,053
Cash and Cash Equivalents-Restricted	431,135	32,418	463,553
Receivables from Other Governments	 104,776		104,776
Total Assets	\$ 654,964	32,418	687,382
Liabilities and Fund Balance			
Liabilities:			
Deferred Revenue	\$ 	32,418	32,418
Fund Balances:			
Restricted To:			
Emergency Reserve	250,000		250,000
Assigned Balances:			
Excess Surplus - Current Year	181,135		181,135
Unassigned:			·
General Fund	223,829		223,829
Total Fund Balances	 654,964		654,964
Total Liabilities and Fund Balances	\$ 654,964	32,418	
Net Position of Governmental Activities			\$ 654,964

The accompanying Notes to Financial Statements are an integral part of this Statement

### STATEMENT OF REVENUES, EXPENDITURES AND CHANGES IN FUND BALANCES

### **GOVERNMENTAL FUNDS**

#### **JUNE 30, 2022**

	General Fund	Special Revenue Fund	Governmental Funds
Revenues:			
Local Sources:			
Local Tax Levy	\$ 3,138,888		3,138,888
Miscellaneous	5,000	13,597	18,597
Total Local Sources	3,143,888	13,597	3,157,485
State Sources	493,181	201,110	694,291
Total Revenues	3,637,069	214,707	3,851,776
Expenditures:			
Instruction:			
Contribution to Preschool Inclusion	13,597		13,597
Support Services and Undistributed Costs:			
Tuition	3,299,028	214,707	3,513,735
Support Services	41,029		41,029
Pupil Transportation	232,881		232,881
Charter School Tuition	31,674		31,674
Total Expenditures	3,618,209	214,707	3,832,916
Excess (Deficiency) of Revenues Over (Under) Expenditures	18,860		18,860
Net Change in Fund Balances	18,860	-	18,860
Fund Balance - July 1	636,103		636,103
Fund Balance - June 30	\$ 654,963	-	654,963

The accompanying Notes to Financial Statements are an integral part of this statement.

#### RECONCILIATION OF THE STATEMENT OF REVENUES, EXPENDITURES

## AND CHANGES IN FUND BALANCES OF GOVERNMENTAL FUNDS

Exhibit B-3

#### TO THE STATEMENT OF ACTIVITIES

#### **JUNE 30, 2022**

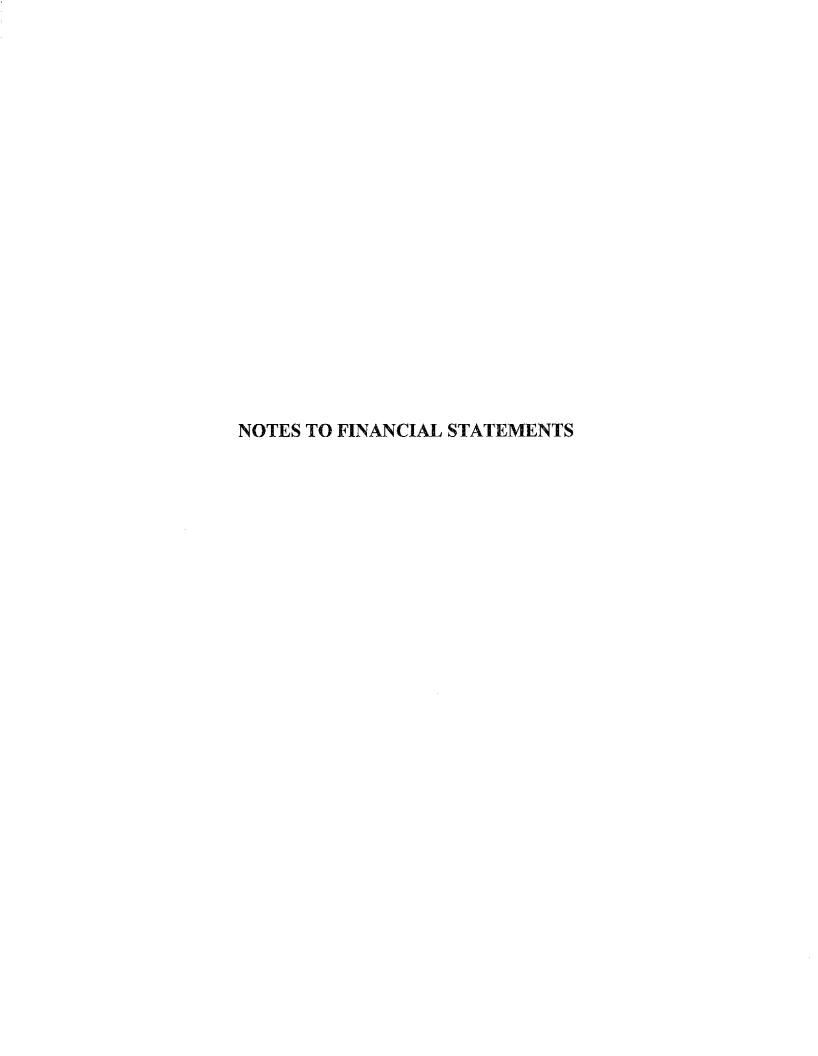
Total Net Change in Fund Balances - Governmental Funds (From B-2)

\$ 18,860

Change in Net Position of Governmental Activities

\$ 18,860

The accompanying Notes to Financial Statements are an integral part of this statement.



#### NOTES TO THE FINANCIAL STATEMENTS

#### JUNE 30, 2022

#### NOTE 1: Summary of Significant Accounting Policies

The financial statements of the Board of Education (Board) of the Lake Como School District (District) have been prepared in conformity with generally accepted accounting principles (GAAP) as applied to governmental units. The Governmental Accounting Standards Board (GASB) is the accepted standard-setting body for establishing governmental accounting and financial reporting principles. The more significant of the Board's accounting policies are described below.

#### A. Reporting Entity:

The Lake Como School District is a Type II district located in the County of Monmouth, State of New Jersey. As a Type II district, the School District functions independently through a Board of Education. The board is comprised of five members elected to three-year terms. The purpose of the district is to educate students in grades K-12. The Lake Como School District had an approximate enrollment at June 30, 2022 of zero students.

The primary criterion for including activities within the District's reporting entity, as set forth in Section 2100 of the GASB <u>Codification of Government Accounting and Financial Reporting Standards</u>, is whether:

- The organization is legally separate (can sue or be sued in their own name)
- The District holds the corporate powers of the organization
- The District appoints a voting majority of the organization's board
- The District is able to impose its will on the organization
- The organization has the potential to impose a financial/benefit/burden on the District
- There is a fiscal dependency by the organization on the District

#### B. Government-Wide and Fund Financial Statements

The School District's basic financial statements consist of government-wide statements, and fund financial statements which provide a more detailed level of financial information.

The government-wide financial statements (i.e., the statement of net position and the statement of activities) report information on all of the nonfiduciary activities of the government. For the most part, the effect of interfund activity has been removed from these statements. Governmental activities, which normally are supported by property taxes and intergovernmental revenues, are reported separately from business-type activities, which rely to a significant extent on fees and charges for support.

#### NOTE 1: <u>Summary of Significant Accounting Policies (Continued)</u>

#### B. Government-Wide and Fund Financial Statements (Continued)

The statement of activities demonstrates the degree to which the direct expenses of a given function or segment is offset by program revenues. Direct expenses are those that are specifically associated with a service, program, or department and, therefore, clearly identifiable to a particular function. It is the policy of the School District to not allocate indirect expenses to functions in the statement of activities. Program revenues include (1) charges to customers or applicants who purchase, use, or directly benefit from goods, services, or privileges provided by a given function or segment and (2) grants and contributions that are restricted to meeting the operational or capital requirements of a particular function or segment. Property taxes and other items not properly included among program revenues are reported instead as general revenues.

In regards to the fund financial statements, the School District segregates transaction related to certain functions or activities in separate funds in order to aid financial management and to demonstrate legal compliance. A fund is defined as a fiscal and accounting entity with a self-balancing set of accounts. Fund financial statements report detailed information about the School District. The focus of governmental fund financial statements is on major funds rather than reporting funds by type. Each major fund is presented in a single column. Fiduciary funds are reported by fund type.

## C. <u>Measurement Focus, Basis of Accounting and Financial Statement</u> Presentation

The government-wide statements report using the economic resources measurement focus and the accrual basis of accounting generally including the reclassification or elimination of internal activity (between or within funds). Proprietary and fiduciary fund financial statements also report using this same focus and basis of accounting although internal activity is not eliminated in these statements. Revenues are recorded when earned and expenses are recorded when a liability is incurred regardless of the timing of related cash flows. County tax revenues are recognized in the year for which they are levied while grants are recognized when grantor eligibility requirements are met. The Unemployment Trust Fund recognizes employer and employee contributions in the period in which contributions are due.

Governmental fund financial statements report using the current financial resources measurement focus and the modified accrual basis of accounting. Revenues are recognized when they are both measurable and available. Available means collectible within the current period or soon enough thereafter to apply current liabilities. The District considers revenues to be available if they are collected within 60 days of the end of the fiscal year. Expenditures are recorded when the related fund liability is incurred, except for long-term pension and compensated absences, which are reported as expenditures in the year due.

Major revenue sources susceptible to accrual includes Intergovernmental revenues, and the county tax levy. In general, other revenues are recognized when cash is received.

#### NOTE 1: Summary of Significant Accounting Policies (Continued)

## C. <u>Measurement Focus, Basis of Accounting and Financial Statement</u> Presentation (Continued)

Operating income reported in proprietary fund financial statements includes revenues and expenses related to the primary continuing operations of the fund. Principal operating revenues for proprietary funds are charges to customers for food sales and for services provided to other governmental entities. Principles operating expenses are the costs of providing goods or services and include administrative expenses and depreciation of capital assets. Other revenues and expenses are classified as non-operating in the financial statements.

#### D. Fund Accounting:

The accounts of the District are maintained in accordance with the principles of fund accounting to ensure observance of limitations and restrictions on the resources available. The principles of fund accounting require that resources be classified for accounting and reporting purposes into funds or account groups in accordance with activities or objectives specified for the resources. Each fund is a separate accounting entity with a self-balancing set of accounts. An account group, on the other hand, is a financial reporting device designed to provide accountability for certain assets and liabilities that are not recorded in the funds because they do not directly affect net expendable available financial resources. Funds are classified into three categories: governmental, proprietary and fiduciary. Each category, in turn, is divided into separate "fund types".

#### **Governmental Fund Types**

<u>General Fund</u>: The general fund is the general operating fund of the District and is used to account for all expendable financial resources except those required to be accounted for in another fund.

<u>Special Revenue Fund</u>: The District accounts for the proceeds of specific revenue sources (other than expendable trust or major capital projects) that are legally restricted to expenditures for specified purposes in the special revenue funds.

<u>Capital Projects Fund</u>: The capital projects fund is used to account for all financial resources to be used for the acquisition or construction of major capital facilities (other than those financed by proprietary funds).

<u>Debt Service Fund</u>: The debt service fund is used to account for the accumulation of resources for, and the payment of principal and interest on bonds issued to finance major property acquisition, construction and improvement programs.

#### **Proprietary Fund Type**

<u>Enterprise Fund</u>: To account for operations that are financed and operated in a manner similar to private business enterprises, in which the intent of the District is that the costs of providing goods or services to the District on a continuing basis be financed or recovered primarily through user charges.

#### NOTE 1: Summary of Significant Accounting Policies (Continued)

#### D. <u>Fund Accounting (Continued)</u>:

#### **Fiduciary Fund Types**

Agency Funds (Payroll and Student Activities Fund): Agency funds are used to account for the assets that the District holds on behalf of others as their agent. Agency funds are custodial in nature and do not involve measurement of results of operations.

<u>Trust and Agency Funds</u>: The trust and agency funds are used to account for assets held by the District on behalf of outside parties, including other governments, or on behalf of other funds within the District.

Expendable Trust Fund: An expendable trust fund is accounted for in essentially the same manner as the governmental fund types, using the same measurement focus and basis of accounting. Expendable trust funds account for assets where both the principal and interest may be spent. Expendable trust funds include Unemployment Compensation Insurance.

#### E. Basis of Accounting:

The modified accrual basis of accounting is used for measuring financial position and operating results of all governmental fund types, expendable trust funds and agency funds. Under the modified accrual basis of accounting, revenues are recognized when they become both measurable and available. "Measurable" means the amount of the transaction can be determined and "available" means collectible within the current period or soon enough thereafter to be used to pay liabilities of the current period. Expenditures are recognized in the accounting period in which the fund liability is incurred, except for principal and interest on general long-term debt which are recorded when due.

Ad Valorem (Property) Taxes are susceptible to accrual as under New Jersey State Statute a municipality is required to remit to its school district the entire balance of taxes in the amount voted upon or certified, prior to the end of the school year. The District records the entire approved tax levy as revenue (accrued) at the start of the fiscal year, since the revenue is both measurable and available. The District is entitled to receive moneys under the established payment schedule and the unpaid amount is considered to be an "accounts receivable".

The accrual basis of accounting is used for measuring financial position and operating results of proprietary fund types and nonexpendable trust funds. Under this method, revenues are recorded in the accounting period in which they are earned and expenses are recorded at the time liabilities are incurred.

#### NOTE 1: Summary of Significant Accounting Policies (Continued)

#### F. Budgets/Budgetary Control:

Annual appropriated budgets are prepared in the spring of each year for the general, special revenue, and debt service funds. Budgets are prepared using the modified accrual basis of accounting; the legal level of budgetary control is established at line item accounts within each fund. Line item accounts are defined as the lowest (most specific) level of detail as established pursuant to the minimum chart of accounts referenced in N.J.A.C. 6A:23-2.2(g)1. All budget amendments must be approved by School Board resolution. Budget amendments during the year ended June 30, 2022 were insignificant.

The Public School Education Act of 1975 limits the annual increase of any district's net current expense budget. The Commissioner of Education certifies the allowable amount for each district but may grant a higher level of increase if he determines that the sums so provided would be insufficient to meet the identified goals and needs of the district or that an anticipated enrollment increase requires additional funds.

The Commissioner must also review every proposed local school district budget for the next school year. He examines every item of appropriations for current expenses and budgeted capital outlay to determine their adequacy in relation to the identified needs and goals of the district. If, in his view, they are insufficient, the Commissioner must order remedial action. If necessary, he is authorized to order changes in the local district budget.

Once a budget is approved, it can be amended by transfers or additional appropriation of fund balances by approval of a majority of the members of the Board. Amendments are presented to the Board at their regular meetings. Each amendment must have Board approval. Such amendments are made before the fact, are reflected in the official minutes of the Board, and are not made after fiscal year-end as dictated by law. Individual transfers were not material in relation to the original appropriations. All uncommitted budget appropriations lapse at year-end.

#### G. Encumbrances:

Under encumbrance accounting purchase orders, contracts and other commitments for the expenditure of resources are recorded to reserve a portion of the applicable appropriation. Open encumbrances in governmental funds other than the special revenue fund are reported as reservations of fund balances at fiscal year end as they do not constitute expenditures or liabilities but rather commitments related to unperformed contracts for goods and services.

Open encumbrances in the special revenue fund for which the District has received advances are reflected in the balance sheet as deferred revenues at fiscal year end.

The encumbered appropriation authority carries over into the next fiscal year. An entry will be made at the beginning of the next fiscal year to increase the appropriation reflected in the certified budget by the outstanding encumbrance amount as of the current fiscal year end.

#### H. Short-Term Interfund Receivables/Payables:

Short-Term interfund receivables/payables represents amounts that are owed, other than charges for good or services rendered to/from a particular fund in the District and that are due within one year.

#### NOTE 1: Summary of Significant Accounting Policies (Continued)

#### I. <u>Inventories and Prepaid Expenses</u>

Inventories and prepaid expenses, which benefit future periods, are recorded as an expenditure during the year of purchase. The value of inventories remaining at the end of the fiscal year is not included on the balance sheet.

Enterprise fund inventories are valued at cost, which approximates market, using the first-in-first-out (FIFO) method. Prepaid expenses in the enterprise fund represent payments made to vendors for services that will benefit periods beyond June 30, 2022.

#### J. Capital Assets and Depreciation

Lake Como is a sending District only and has no fixed assets of June 30, 2022.

#### K. Unearned Revenue

Unearned revenue in the special revenue funds represent cash which has been received but not yet earned. See Note 1(F) regarding the special revenue fund.

#### L. Fund Equity

The governmental fund financial statements report reserved fund balance for amounts not available for appropriation or legally restricted for specified purposes.

#### M. Net Position

Net position represents the difference between the summation of assets and deferred outflows of resources, and the summation of liabilities and deferred inflows of resources. Net position is classified into the following three components:

**Net Investment in Capital Assets** – This component represents capital assets, net of accumulated depreciation, net of outstanding balances of borrowings used for the acquisition, construction, or improvement of those assets.

**Restricted** – Net Position is reported as restricted when there are limitations imposed on their use either through the enabling legislation adopted by the School District or through external restrictions imposed by creditors, grantors or laws or regulations of other governments.

*Unrestricted* – Net position is reported as unrestricted when it does not meet the criteria of the other two components of net position.

The School District applies restricted resources when an expense is incurred for purposes for which both restricted and unrestricted net position is available.

#### NOTE 1: Summary of Significant Accounting Policies (Continued)

#### Fund Balance

The School District reports fund balance in classifications that comprise a hierarchy based primarily on the extent to which the School District is bound to honor constraints on the specific purposes for which amounts in those funds can be spent. The School District's classifications, and policies for determining such classifications, are as follows:

**Nonspendable** – The nonspendable fund balance classification includes amounts that cannot be spent because they are either not in spendable form or are legally or contractually required to be maintained intact. The "not in spendable form" criterion includes items that are not expected to be converted to cash, such as inventories and prepaid amounts.

**Restricted** – The restricted fund balance classification includes amounts that are restricted to specific purposes. Such restrictions, or constraints, are placed on the use of resources either by being (1) externally imposed by creditors, grantors, contributors, or laws or regulations of other governments; or (2) imposed by law through constitutional provisions or enabling legislation.

Committed – The committed fund balance classification includes amounts that can only be used for specific purposes pursuant to constraints imposed by formal action of the School District's highest level of decision-making authority, which, for the School District, is the Board of Education. Such formal action consists of an affirmative vote by the Board of Education, memorialized by the adoption of a resolution. Once committed, amounts cannot be used for any other purpose unless the Board of Education removes, or changes, the specified use by taking the same type of action (resolution) if employed to previously commit those amounts.

Assigned – The assigned fund balance classification includes amounts that are constrained by the School District's *intent* to e used for specific purposes, but are neither restricted nor committed. *Intent* is expressed by either the Board of Education or by the business administrator, to which the Board of Education has delegated the authority to assign amounts to be used for specific purposes. Such authority of the business administrator is established by way of a formal job description for the position and standard operating procedures, approved by the Board of Education.

Unassigned — The unassigned fund balance classification is the residual classification for the general fund. This classification represents fund balance that has not been assigned to other funds and that has not been restricted, committed, or assigned to specific purposes within the general fund. The general fund is the only fund that reports a positive unassigned fund balance amount. In other governmental funds, if expenditures incurred for specific purposes exceed the amounts restricted, committed, or assigned to those purposes, it may be necessary to report a negative unassigned fund balance.

When expenditures are incurred for purposes for which both restricted and unrestricted fund balances are available, it is the policy of the School District to spend restricted fund balances first. Moreover, when expenditures are incurred for purposes for which amounts in any of the unrestricted fund balance classifications can be used, it is the policy of the School District to spend fund balances, if appropriate, in the following order; committed, assigned, then unassigned.

#### NOTE 2: Cash and Cash Equivalents and Investments

Cash and cash equivalents for all funds, include petty cash, change funds, cash in banks and all highly liquid investments with a maturity of three months or less at the time of purchase and are stated at cost plus accrued interest. Such is the definition of cash and cash equivalents used in the statement of cash flows for the proprietary funds. U.S. treasury and agency obligations and certificates of deposit with maturities of one year or less when purchased are stated at cost. All other investments are stated at fair value.

Investments are stated at cost, which approximates market. The District classifies certificates of deposit, which have original maturity dates of more than three months but less than twelve months from the date of purchase, as investments.

#### **Deposits**

New Jersey statutes require that school districts deposit public funds in public depositories located in New Jersey which are insured by the Federal Deposit Insurance Corporation, the Federal Savings and Loan Insurance Corporation, or by any other agency of the United States that insures deposits made in public depositories. School districts are also permitted to deposit public funds in the State of New Jersey Cash Management Fund.

New Jersey statutes require public depositories to maintain collateral for deposits of public funds that exceed depository insurance limits as follows:

The market value of the collateral must equal at least 5% of the average daily balance of collected public funds on deposit.

In addition to the above collateral requirement, if the public funds deposited exceed 75% of the capital funds of the depository, the depository must provide collateral having a market value at least equal to 100% of the amount exceeding 75%.

All collateral must be deposited with the Federal Reserve Bank of New York, the Federal Reserve Bank of Philadelphia, the Federal Home Loan Bank of New York, or a banking institution that is a member of the Federal Reserve System and has capital funds of not less than \$25,000.000.

#### **Investments**

New Jersey statutes permit the District to purchase the following types of securities:

- a. Bonds or other obligations of the United States or obligations guaranteed by the United States.
- Bonds of any Federal Intermediate Credit Bank, Federal Home
   Loan Bank, Federal National Mortgage Agency or any United
   States Bank for cooperatives which have a maturity date not greater than twelve months from the date of purchase.
- c. Bonds or other obligations of the school district.

#### NOTE 2: Cash and Cash Equivalents and Investments (Continued)

#### **Investments (Continued)**

As of June 30, 2022, the District's deposits and investments are summarized as follows:

 FDIC
 \$ 250,000

 GUPDA
 403,877

\$ 653,877

#### <u>Custodial Credit Risk – Deposits</u>

Custodial credit risk is the risk that, in the event of a bank failure, the government's deposits may not be returned to it. The District does not have a formal policy for custodial credit risk.

The District had no uninsured deposits.

As of June 30, 2022, cash and cash equivalents and investments of the District consisted of the following:

Cash and Cash <u>Equivalents</u> \$ 582,606

During the period ended June 30, 2022 the District did not hold any investments. The carrying amount of the District's cash and cash equivalents at June 30, 2022 was \$582,606 and the bank balance was \$653,877. Of the bank balance, \$250,000 was covered by federal depository insurance and \$403,877 was covered by a collateral pool maintained by the banks as required by New Jersey statutes.

#### NOTE 3: Pension Plans

The District is involved in a shared services agreement with the Belmar Board of Education. The District has no employees and therefore has no pension obligations.

#### NOTE 4: Contingent Liabilities

It is the opinion of the Board that there is no litigation threatened or pending that would materially affect the financial position of the School District.

Negligence and other types of liability suits of which the Board is aware appear to be within the stated policy limits and would be deferred by the respective carriers.

## NOTE 5: Equity Balance

At June 30, 2022 the General Fund equity balance was as follows:

Emergency Reserve	\$ 250,000
Tuition Reserve	75,599
Reserve for Encumbrances	105,536
Unrestricted	279,776
	<u>\$ 710,911</u>

Reserved excess surplus represents a calculation under N.J.S.A. 18A: 7F-7, which identifies an amount of surplus under the statute, which must be restricted for use in the next succeeding budget.

4% Calculation of Excess Surplus	
	<u>\$ 3,618,208</u>
Adjusted 2021-2022 General Fund Expenditures	<u>\$ 3,618,208</u>
4% of Adjusted 2021-2022 General Fund Expenditures	<u>\$ 144,728</u>
Enter Greater of Above or \$250,000 Increased by Allowable Adjustments	\$ 250,000 
Maximum Unreserved/Undesignated Fund Balance	<u>\$ 279,776</u>
Section 2 Total General Fund – Fund Balance @ June 30, 2022	\$ 710,911
Decreased By: Reserve for Encumbrances Other Reserves	(105,536) (325,599)
Total Unreserved/Undesignated Fund Balance	<u>\$ 279,776</u>
Reserved Fund Balance – Excess Surplus	<u>\$ 0</u>
Section 3 Excess Surplus – Current Year Reserved Fund Balance - Designated for Subsequent Years Expenditures	\$ 0 0
	<u>\$ 0</u>

## NOTE 5: Equity Balance (Continued)

Detail of Allowable Adjustments	
Extraordinary Aid	<u>\$ 29,776</u>
Detail of Reserved Fund Balance	
Tuition Reserve	\$ 75,599
Emergency Reserve	
	\$ 325,599

Unrestricted is surplus not previously committed or reserved for any other purpose.

## NOTE 6: Subsequent Events

Subsequent events have been evaluated through February 15, 2023, which is the date the financial statements were available to be issued. No additional subsequent event disclosures are required.

# REQUIRED SUPPLEMENTARY INFORMATION PART II

BUDGETARY COMPAR	RISON SCHEDULES – C	

:

## BUDGETARY COMPARISON SCHEDULE

Exhibit C-1 Sheet 1 of 4

## GENERAL FUND

	Original Budget	Budget Transfers	Final Budget	Actual	Variance Final to Actual
Revenues:			<u> </u>	<u>",                                     </u>	
Local Sources:					
Local Tax Levy	\$ 3,138,888	•	3,138,888	3,138,888	-
Miscellaneous	2,000		2,000	5,000	3,000
	3,140,888		3,140,888	3,143,888	3,000
State Sources:					
Transportation Aid	78,805		78,805	78,805	-
Equalization Aid	123,742		123,742	123,742	-
Special Education Aid	132,338		132,338	132,338	-
Security Aid	47,816		47,816	47,816	-
Extraordinary Aid	75,000		75,000	104,776	29,776
Total State Sources	457,701		457,701	487,477	29,776
Total Revenues	3,598,589		3,598,589	3,631,365	32,776

## **BUDGETARY COMPARISON SCHEDULE**

Exhibit C-1 Sheet 2 of 4

## GENERAL FUND

	Original	Budget	Final		Variance Final
T 174	Budget	Transfers	Budget	Actual	to Actual
Expenditures:					
Current Expense:					
Regular Programs-Instructions:	4				
Local Contribution to Preschool Inclusion	13,597		13,597	13,597	
Undistributed Expenditures:					
Instruction:					
Tuition to Other LEA - Regular	2,560,999		2,560,999	2,531,509	29,490
Tuition to Other LEA - Special	688,405	(42,763)	645,642	544,849	100,793
Tuition - County Vocational School:					
Regular	28,407		28,407	22,593	5,814
Special	43,605		43,605	23,562	20,043
Tuition - Private School For Disabled	271,085	(33,329)	237,756	176,515	61,241
Total Undistributed Expenditures - Instruction	3,592,501	(76,092)	3,516,409	3,299,028	217,381
Support Services-Attendance and Social Work Services					
Purchased Professional and Technical Services		2,000	2,000		2,000
I washing a little billion with a continue to the continue to			_,000		
Support Services-Speech					
Purchased Professional Educational Services	10,000		10,000	2,985	7,015
Support Services - General Administration:	4.500		4.500	2.700	000
Audit Fees	4,500	1.000	4,500	3,700	800
Purchased Technical Services	13,500	1,000	14,500	11,606	2,894
Total Support Services - General Administration	18,000	1,000	19,000	15,306	3,694

## **BUDGETARY COMPARISON SCHEDULE**

Exhibit C-1 Sheet 3 of 4

## **GENERAL FUND**

	Original Budget	Budget Transfers	Final Budget	Actual	Variance Final to Actual
Support Services - Central Services:	<del></del>				
Purchased Professional Services	20,040		20,040	18,809	1,231
Purchased Technical Services	3,600	2,329	5,929	3,929	2,000
Total Support Services - Central Services	23,640	2,329	25,969	22,738	3,231
Student Transportation Services:					
Contracted Services - Regular Students - ESCs	90,000	52,000	142,000	137,496	4,504
Contracted Services - Special Education - ESCs	120,000		120,000	90,856	29,144
Contracted Services - Aid in Lieu	2,000		2,000		2,000
Contracted Services (Between Home and					
School) - Joint Agreements	8,000		8,000	4,529	3,471
Total Student Transportation Services	220,000_	52,000	272,000	232,881	39,119
Charter School Tuition	12,911	18,763	31,674	31,674	
Total Expenditures	3,890,649	(2,000)	3,888,649	3,618,209	270,440
Excess (Deficiency) of Revenues Over					
(Under) Expenditures	(292,060)	2,000	(290,060)	13,156	303,216
Fund Balance July 1	697,754		697,754	697,754	
Fund Balance June 30	\$ 405,694	2,000	407,694	710,910	303,216

## **BUDGETARY COMPARISON SCHEDULE**

Exhibit C-1 Sheet 4 of 4

## **GENERAL FUND**

	Original Budget	Budget Transfers	Final Budget		Actual	Variance Final to Actual
Recapitulation:						
Emergency Reserve				\$	250,000	
Excess Surplus - Current Year					181,135	
Assigned Balances:						
Unassigned Fund Balance					279,776	
					710,911	
Reconciliation To Government Fund Statements (GAAP):						
Last State Aid Payment Not Recognized on GAAP Basis					(55,947)	
Fund Balance Government Funds (GAAP)				\$_	654,964	

Exhibit C-2

## LAKE COMO SCHOOL DISTRICT

#### BUDGETARY COMPARISON SCHEDULE

## SPECIAL REVENUE FUND

	Original Budget	Budget Transfers	Final Budget	Actual	Variance Final to Actual
Revenues:				<del>-</del>	
State Sources:	\$ 176,761	24,349	201,110	201,110	
Preschool Education Aid	176,761	24,349	201,110	201,110	
Local Sources:					
Contribution to Preschool Inclusion	13,597		13,597	13,597	-
Total Local Sources	13,597		13,597	13,597	
Total Revenues	\$ 190,358	24,349	214,707	214,707	<del></del>
Expenditures: Instruction: Tuition	\$ 214,707		214,707	214,707	-
Total Instruction	214,707		214,707	214,707	-
Support Services: Supplies and Materials Total Support Services			<u> </u>		<u>-</u>
Total Expenditures	\$ 214,707	-	214,707	214,707	

NOTES TO REQU	UIRED SUPPLEMEN	TARY INFORMATION

## REQUIRED SUPPLEMENTARY INFORMATION

Exhibit C-3

## **BUDGET-TO-GAAP RECONCILIATION**

## NOTE TO RSI

## FOR THE FISCAL YEAR ENDED JUNE 30, 2022

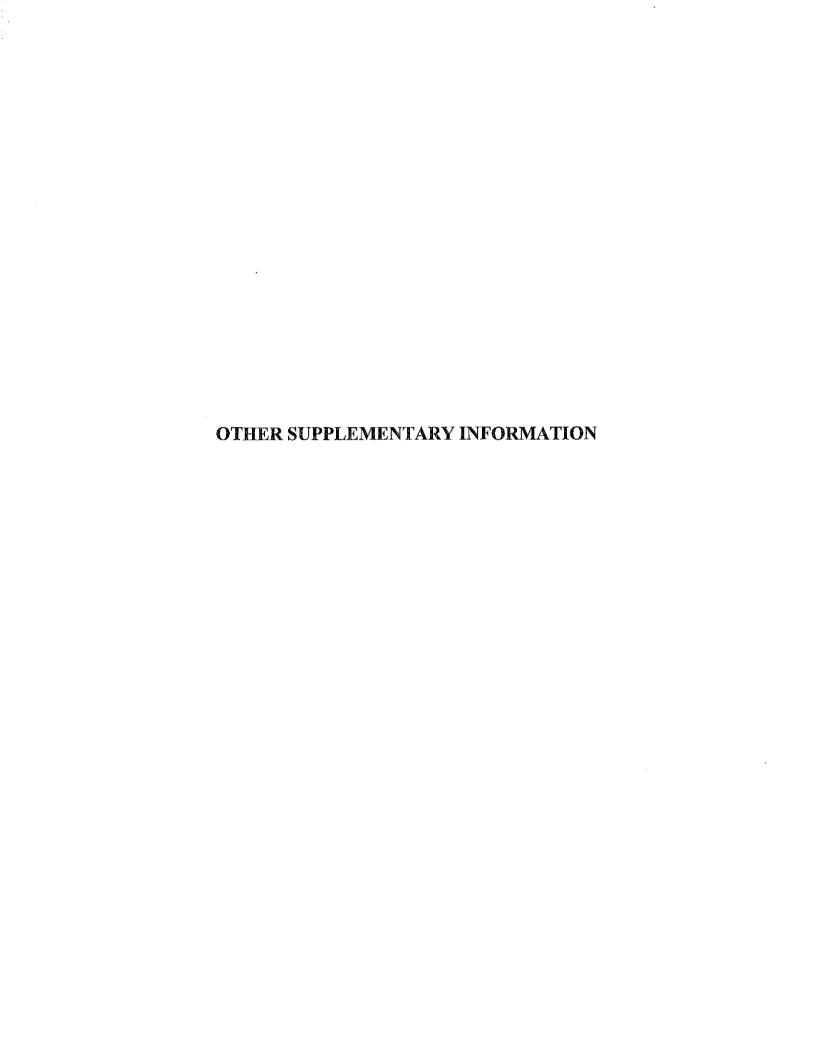
	General Fund	Special Revenue Fund
Sources/Inflows of Resources		
Actual amounts (budgetary) "revenues" from the		
budgetary comparison schedules	\$ 3,631,365	214,707
Difference - budget to GAAP:		
Encumbrances		(29,154)
State aid payment recognized for GAAP statements in		
the current year, previously recognized for budgetary purposes	61,651	
State aid payment recognized for budgetary purposes, not		
recognized for GAAP statements until the subsequent year.	(55,947)	h
Total revenues as reported on the statement of revenues,		
expenditures and changes in fund balances - governmental funds.	\$ 3,637,069	185,553
Uses/Outflows of Resources		
Actual amounts (budgetary basis) "total outflows" from		
the budgetary comparison schedule	\$ 3,618,208	214,707
Encumbrances		(29,154)
	·······	
Total expenditures as reported on the statement of revenues,		
expenditures, and changes in fund balances - governmental funds.	\$ 3,618,208	185,553

REQUIRED ST	UPPLEMENTAI	RY INFORMAT	TION – PART III	

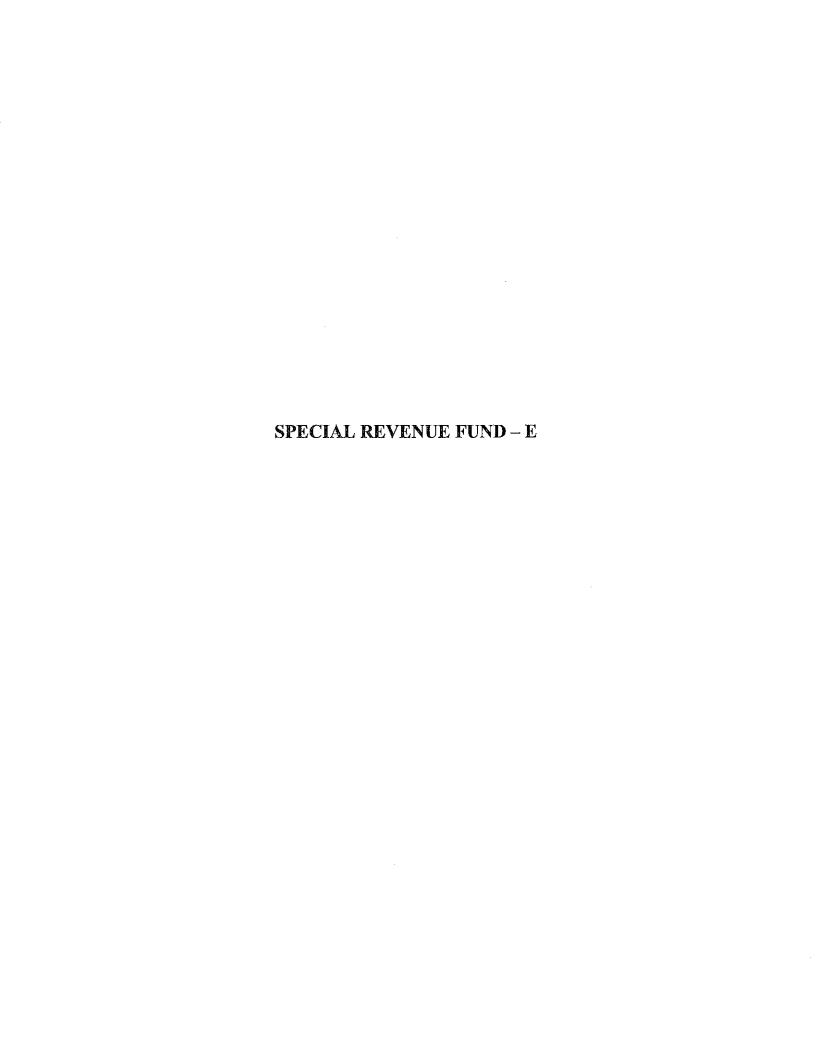
•

# SCHEDULES RELATED TO ACCOUNTING AND REPORTING FOR PENSIONS (GASB 68) – L

# SCHEDULES RELATED TO ACCOUNTING AND REPORTING FOR OPEB (GASB 75) - M



## SCHOOL LEVEL SCHEDULES – D



## SPECIAL REVENUE FUND

#### Exhibit E-1

#### SCHEDULE OF REVENUES AND EXPENDITURES - BUDGETARY BASIS

## FOR THE FISCAL YEAR ENDED JUNE 30, 2022

	Preschool Education Aid				
Revenues:	 				
State Sources	\$ 214,707	214,707			
Total Revenues	\$ 214,707	214,707			
Expenditures:					
Instruction:					
Tuition	 214,707	214,707			
Total Instruction	 214,707	214,707			
Total Expenditures	 214,707	214,707			

## SPECIAL REVENUE FUND

Exhibit E-2

## PRESCHOOL EDUCATION AID

#### **SCHEDULE OF EXPENDITURES - BUDGETARY BASIS**

#### FOR THE FISCAL YEAR ENDED JUNE 30, 2022

	Budgeted	Actual	Fa	ariance worable favorable)
Expenditures: Instruction:				
Tuition	\$ 214,707	214,707	P	<u>-</u>
Total Expenditures	\$ 214,707	214,707		_
Calculation of Budget and Carryover				
Total Revised 2021-2022 Preschool Education Aid A	llocation		\$	176,761
Add: Actual ECPA/PEA Carryover (June 30, 2021)			24,349	
Add: Budgeted Transfer from General Fund 2021-22		<b></b>	13,597	
Total Preschool Education Aid Funds Available for 2	021-2022 Budget			214,707
Less: 2021-2022 Budgeted Preschool Education Aid	(Including Prior Ye	ar Budget Carryover)		(214,707)
Available & Unbudgeted Preschool Education Aid Fu	ands as of June 30, 2	2022		-
Add: June 30, 2022 Unexpended Preschool Educatio			-	
Less: 2021-2022 Commissioner-Approved Transfer t			H	
2021-2022 Carryover - Preschool Education Aid Prog	gram		\$	<u>-</u>
2021-2022 Preschool Education Aid Carryover Budg	eted for Preschool F	Programs 2021-2022	\$	3,263

# CAPITAL PROJECTS FUND – F

# PROPRIETARY FUNDS – G

## FIDUCIARY FUND – H

## LONG-TERM DEBT – I

# STATISTICAL SECTION

(Unaudited)

## **NET POSITION BY COMPONENT**

## LAST TEN FISCAL YEARS

## UNAUDITED

2022	2021	2020	2019	2018	2017	2016	2015	2014	2013
			-	_	<u>-</u>				
\$ 431,135	542,060	1,040,796	1,425,559	1,793,296	1,559,442	1,121,091	549,230	315,581	15,581
 223,829	94,043	270,631	229,037	222,625	222,739	223,762_	219,670	201,633_	215,324
							·		
\$ 654,964	636,103	1,311,427	1,654,596	2,015,921	1,782,181	1,344,853	768,900	517,214	230,905
\$ \$	\$ 431,135 223,829	\$ 431,135 542,060 223,829 94,043	\$ 431,135 542,060 1,040,796 223,829 94,043 270,631	\$ 431,135 542,060 1,040,796 1,425,559 223,829 94,043 270,631 229,037	\$ 431,135 542,060 1,040,796 1,425,559 1,793,296 223,829 94,043 270,631 229,037 222,625	\$ 431,135 542,060 1,040,796 1,425,559 1,793,296 1,559,442 223,829 94,043 270,631 229,037 222,625 222,739	\$ 431,135 542,060 1,040,796 1,425,559 1,793,296 1,559,442 1,121,091 223,829 94,043 270,631 229,037 222,625 222,739 223,762	\$ 431,135 542,060 1,040,796 1,425,559 1,793,296 1,559,442 1,121,091 549,230 223,829 94,043 270,631 229,037 222,625 222,739 223,762 219,670	\$ 431,135 542,060 1,040,796 1,425,559 1,793,296 1,559,442 1,121,091 549,230 315,581 223,829 94,043 270,631 229,037 222,625 222,739 223,762 219,670 201,633

#### LAKE COMO BOARD OF EDUCATION

#### **CHANGES IN NET POSITION**

#### LAST TEN FISCAL YEARS

## UNAUDITED

	2022	2021	2020	2019	2018	2017	2016	2015	2014	2013
Expenses:					· <del></del>				_	
Governmental Activities	\$ 3,832,916	3,953,573	3,542,157	3,489,100	3,113,793	2,869,702	3,069,088	3,388,828	3,364,949	3,404,625
Net (Expense):										
Governmental Activities	3,832,916	3,953,573	3,542,157	3,489,100	3,113,793	2,869,702	3,069,088	3,388,828	3,364,949	3,404,625
General Revenues and Other										
Changes in Net Position:										
Governmental Activities	3,851,777	3,278,249	3,198,988	3,185,180	3,347,533	3,307,030	3,645,041	3,640,514	3,651,258	<u>3,</u> 582,662
Other Financing Sources (Uses):				(== .a=)						
Prior Year Audit Adjustment				(57,405)						
Change in Net Position:		//## 00 D	(0.40.160)	(2(1.225)	022.740	427.220	575.052	051 (96	207.200	179 027
Governmental Activities	\$ 18,861	(675,324)	(343,169)	(361,325)	233,740	437,328	575,953	251,686	286,309	178,037

J-2

#### LAKE COMO BOARD OF EDUCATION

#### **FUND BALANCES, GOVERNMENT FUNDS**

#### LAST TEN FISCAL YEARS

#### **UNAUDITED**

	2022	2021	2020	2019	2018	2017	2016	2015	2014	2013
General Fund: Reserved Unreserved	\$ 431,135 223,829	542,060 94,043	1,043,485 282,837	1,425,559 229,037	1,793,296 222,625	1,559,442 222,739	1,121,091 223,762	542,230 291,670	315,581 201,633	15,581 215,324
Total General Fund	\$ 654,964	636,103	1,326,322	1,654,596	2,015,921	1,782,181	1,344,853	833,900	517,214	230,905

J-3

#### LAKE COMO BOARD OF EDUCATION

#### **GOVERNMENTAL FUND EXPENDITURES BY FUNCTION**

#### LAST TEN FISCAL YEARS

#### UNAUDITED

	2022	2021	2020	2019	2018	2017	2016	2015	2014	2013
Revenues:	-									
Tax Levy	\$ 3,138,888	2,651,951	2,574,710	2,574,710	2,674,710	2,686,162	3,022,000	3,022,000	3,022,000	2,962,779
Other Local Revenue	5,000	10,962	6,739	10,708	61,429	933	507			
Federal Aid		13,232								
State Aid	510,525	806,424	735,973	639,473	610,221	619,935	622,534	618,892	629,258	618,072
Total Revenues	3,654,413	3,482,569	<u>3,317,422</u>	3,224,891	3,346,360	3,307,030	_3,645,041	3,640,892	3,651,258	3,580,851
Expenditures:										
Undistributed:										
Instruction	13,597	3,899,817	3,422,618	3,246,043	2,889,034	2,697,179	2,890,398	3,210,174	3,175,480	3,140,687
Students Support: - Special	3,302,013									
Support Services - General Adm./Central	38,043	50,455	35,179	34,256	38,984	35,557	29,565	26,195	24,529	24,853
Student Transportation	232,881	173,777	196,003	241,888	166,270	136,966	137,877	152,459	161,762	151,807
Education Jobs										
Reimbursed TPAF Pension										
Reimbursed TPAF Social Security	2.524.574	4 10 4 0 40	2.652.000	2.500.100	2.004.000	0.0/0.000	0.057.040	2 200 000	2 2 (1 551	2.212.212
Total Undistributed	3,586,534	4,124,049	3,653,800	3,522,187	3,094,288	2,869,702	3,057,840	_3,388,828	3,361,771	3,317,347
Special Schools:										
Transfer to Charter Schools	31,674	33,844_	6,791	6,624	19,505		11,248		3,178	87,278
Total Special Schools	31,674	33,844	6,791	6,624	19,505		11,248		3,178	87,278
Total Governmental Fund Expenditures	3,618,208	4,157,893	3,660,591	3,528,811	3,113,793	2,869,702	3,069,088	3,388,828	3,364,949	3,404,625
Adjustment				(57,405)						1,811
Net Change in Fund Balance	\$ 36,205	(675,324)	(343,169)	(361,325)	232,567	437,328	575,953	252,064	286,309	178,037

J-4

J-5

## GENERAL FUND OTHER LOCAL REVENUE BY SOURCE

## **LAST TEN FISCAL YEARS**

## UNAUDITED

Year Ended	Interest	Miscellaneous	Total
2013	\$ -	_	-
2014		_	-
2015	-	-	-
2016	<b>⊷</b>	507	507
2017	-	933	933
2018	-	4,024	4,024
2019		10,708	10,708
2020		6,739	6,739
2021		10,962	10,962
2022		5,000	5,000

			Percentage of
		<b>Estimated</b>	Net Assessed to
Year Ended	Net Assessed	Full Cash	<b>Estimated Full</b>
December 31,	Valuations	Valuations	Cash Valuations
2013	381,940,321	374,671,690	101.94%
2014	387,201,400	365,008,861	106.08%
2015	371,082,600	352,438,598	105.29%
2016	373,533,800	388,288,773	96.20%
2017	387,875,000	405,684,552	95.61%
2018	411,408,600	401,609,332	102.44%
2019	432,261,800	418,574,417	103.27%
2020	450,682,200	432,392,018	104.23%
2021	499,638,100	457,484,755	109.21%
2022	611,123,400	515,723,867	118.50%

**Source: Monmouth County** 

J-7

Assessment Year	School District	Municipal	County	Total
2013	0.773	0.589	.0.307	1.669
2014	0.781	0.623	0.296	1.700
2015	0.815	0.715	0.295	1.825
2016	0.719	0.731	0.314	1.764
2017	0.690	0.699	0.308	1.697
2018	0.625	0.640	0.292	1.557
2019	0.596	0.587	0.279	1.462
2020	0.588	0.563	0.275	1.426
2021	0.628	0.563	0.256	1.447
2022	0.524	0.460	0.220	1.204

Source: Municipal Tax Assessor

J-8

	Assessed Valuation	As a % of District's Net
Taxpayer	2019	Assessed Valuation
B & M ESTATES LLC	4,704,000	1.21%
ZERO'S ENTERPRISES, INC. % BAR A	2,706,300	0.69%
JNG LAND, LLC C/O GIACONA, GINA	1,820,700	0.47%
DYNAMIC REAL ESTATE HOLDINGS, LLC	1,728,200	0.44%
CARIOLA, RONALD L JR & MARCHELA	1,657,600	0,43%
FIERRO, BEVERLY & ANTHONY G	1,604,600	0.41%
CALDERA, PAUL & TRACY	1,168,800	0.30%
DACHOWSKI, MICHAEL T&SLICKIS, SHARON	1,488,200	0.38%
TRUESDALE, JUNE	1,456,300	0.37%
ANDERSON, RICHARD F & IRENE T	1,435,400	0.37%
	\$ 19,770,100	5.07%

Source: Municipal Tax Assessor.

J-9

Year Ended December 31,	Total Tax Levy	Current Tax Collections	Percent of Tax Levy Collected
2013	6,488,906	6,447,811	99%
2014	6,599,693	6,418,210	97%
2015	6,786,858	6,669,852	98%
2016	6,634,308	6,543,368	99%
2017	6,611,330	6,545,311	99%
2018	6,445,600	6,314,022	98%
2019	6,349,707	6,249,246	98%
2020	6,480,400	6,354,533	98%
2021	7,252,129	7,166,504	98%
2022	7,406,936	7,288,145	98%

Source: Municipal Tax Collector.

# LAKE COMO BOARD OF EDUCATION RATIO OF OUTSTANDING DEBT BY TYPE LAST TEN FISCAL YEARS UNAUDITED

J-10

Not Applicable - Lake Como has not issued any debt during the last ten fiscal years.

# LAKE COMO BOARD OF EDUCATION RATIO OF NET GENERAL BONDED DEBT TO ASSESSED VALUE AND NET BONDED DEBT PER CAPITA LAST TEN FISCAL YEARS UNAUDITED

J-11

Not Applicable - Lake Como has not issued any debt during the last ten fiscal years.

J-13

Year		Equalized Balance
2020		450,682,200
2021		432,261,800
2022	Annual of the Assessment of th	611,123,400
	\$	1,494,067,400
Average Equalized Valuation of Taxable Property	\$	498,022,466.67
School Borrowing Margin (4% of \$)	\$	19,920,899
Net Bonded School Debt as of June 30, 2022		
School Borrowing Margin Available		19,920,899

Year Ended	School District	Personal	Per Capita	Unemployment
December 31	Population **	Income	Income*	Rate
2011	1,760	105,380,000	59,875	9.3%
2012	1,738	107,750,786	61,997	12.0%
2013	1,726	108,567,126	62,901	13.7%
2014	1,714	113,156,566	66,019	6.4%
2015	1,726	119,801,660	69,410	5.8%
2016	<b>1,71</b> 1	123,616,328	72,248	5.8%
2017	1,706	129,512,696	75,916	5.0%
2018	1,694	134,623,874	79,471	4.1%
2019	1,740	143,638,740	82,551	7.7%
2020	1,742	166,470,746	95,563	6.3%

Source: State of New Jersey.

<sup>\*</sup> County-Wide Statistic

<sup>\*\*</sup> As of July 1

# **LAKE COMO BOARD OF EDUCATION**

# PRINCIPAL EMPLOYERS

# **CURRENT YEAR AND TEN YEARS AGO**

J-15

2021	2012				
DATA NOT AVAILABLE	DATA NOT AVAILABLE				

# LAKE COMO BOARD OF EDUCATION FULL-TIME EQUIVALENT DISTRICT EMPLOYEES BY FUNCTION/PROGRAM LAST TEN FISCAL YEARS UNAUDITED

J-16

							<u>2019*</u>	<u>2020*</u>	<u>2021*</u>	<u>2022</u>
	<u>2013*</u>	2014*	<u>2015*</u>	<u>2016*</u>	<u>2017*</u>	<u>2018*</u>				
Function/Program							-	-	-	-
Instruction							-	-	-	-
Regular	-	-	-	-	-	-	-	-	-	_
Special Education	-	~	-	-	_	_	-	-	-	-
Other Special Education	-	-	-	-	-	-	-	-	-	-
Vocational	-	-	-	-	-	_	-	-	-	-
Other Instruction	-	-	-	-	=	-	-	-	-	_
Nonpublic school programs	-	-	-	-	<del>-</del>	-				
Adult/continuing education programs	-	-	-	-	-	-				
							_	-	-	-
Support Services							_	-	-	-
Student & instruction related services	-	-	-	-	-	-	-	-	-	-
General administration	-	-	-	-	-	-	-	-	-	-
School administrative services	-	-	-	-	-	-	0.00	0.00	0.00	0.00
Other administrative services	-	-	-	-	-	_	_	-	_	-
Central Services	0.00	0.00	0.00	0.00	0.00	0.00	-	-	-	-
Administrative Information Technology	-	-	_	-	-	<del>-</del>	-	-	_	-
Plant operations & maintenance	_	-	_	-	-	-	-	_	-	_
Pupil transportation	-	-	-	-	-	-				
Other support services	-	-	-	-	-	-	-	-	_	_
							-	-	-	_
Special Schools	-	-	-	-	-	_	-	-	-	-
Food Service	-	-	<u>-</u>	-	-					
Child Care	_	-	-	-	-		-	<u>-</u>		_
						-				
Total	-	_	_			-				

<sup>\* -</sup> Lake Como entered into a shared services agreement with the Belmar School District

Source: District Personnel Records

# LAKE COMO BOARD OF EDUCATION OPERATING STATISTICS LAST TEN FISCAL YEARS PUPIL/TEACHER RATIO UNAUDITED

J-17

Not Applicable - Lake Como is a non-operating District

# LAKE COMO BOARD OF EDUCATION BUILDING INFORMATION LAST TEN FISCAL YEARS UNAUDITED

J-18

Not Applicable - Lake Como does not own a building

# LAKE COMO BOARD OF EDUCATION SCHEDULE OF REQUIRED MAINTENANCE FOR SCHOOL FACILITIES LAST TEN FISCAL YEARS UNAUDITED

J-19

Not Applicable - Lake Como does not own a building

	C	overage	Deductible
Comprehensive General Liability - Hartford Insurance Co. Insurance Group B.I. and P.D.	\$	500,000	5,000
Comprehensive Automobile Liability - Hartford Insurance Co			
Insurance Group		500.000	0
Non Owned Auto		500,000	-0-
Automobile Medical Payments		10,000	-0-
Worker's Compensation - N.J. School Boards		100,000	
Agreement Limit		500,000	
Board Secretary/Business Adminstrator - Surety Bond - N.J.			
N.J. School Boards Assoc.		150,000	-0-
Board of Education Members Liability	1	,000,000	

Source: District Records.

ARMOUR S. HULSART, C.P.A., R.M.A., P.S.A. (1959-1992) ROBERT A. HULSART, C.P.A., R.M.A., P.S.A. ROBERT A. HULSART, JR.,C.P.A., P.S.A.

E-mail: rah@monmouth.com 2807 Hurley Pond Road • Suite 100 P.O. Box 1409 Wall, New Jersey 07719-1409 (732) 681-4990

RICHARD J. HELLENBRECHT, JR., C.P.A., P.S.A.

# INDEPENDENT AUDITOR'S REPORT ON INTERNAL CONTROL OVER FINANCIAL REPORTING AND ON COMPLIANCE AND OTHER MATTERS BASED ON AN AUDIT OF FINANCIAL STATEMENTS PERFORMED IN ACCORDANCE WITH GOVERNMENT AUDITING STANDARDS

K-1

Honorable President and Members of the Board of Education Lake Como School District County of Monmouth Lake Como, New Jersey

We have audited, in accordance with the auditing standards generally accepted in the United States of America and the standards applicable to financial audits contained in *Government Auditing Standards* issued by the Comptroller General of the United States, the financial statements of the governmental activities, the business-type activities, each major fund, and the aggregate remaining fund information of the Lake Como Board of Education, County of Monmouth, State of New Jersey as of and for the year ended June 30, 2022, and the related notes to the financial statements, which collectively comprise the Lake Como Board of Education, County of Monmouth, State of New Jersey's basic financial statements, and have issued our report thereon dated February 15, 2023.

#### **Internal Control Over Financial Reporting**

In planning and performing our audit of the financial statements, we considered the Lake Como Board of Education, County of Monmouth, State of New Jersey's internal control over financial reporting (internal control) to determine the audit procedures that are appropriate in the circumstances for the purpose of expressing our opinions of the financial statements, but not for the purpose of expressing an opinion on the effectiveness of Lake Como Board of Education, County of Monmouth, State of New Jersey's internal control. Accordingly, we do no express an opinion on the effectiveness of the Lake Como Board of Education, County of Monmouth, State of New Jersey's internal control.

A deficiency in internal control exists when the design or operation of a control does not allow management or employees, in the normal course of performing their assigned functions, to prevent, or detect and correct, misstatements on a timely basis. A material weakness is a deficiency, or combination of deficiencies, in internal control, such that there is a reasonable possibility that a material misstatement of the entity's financial statements will not be prevented, or detected and corrected on a timely basis. A significant deficiency is a deficiency, or a combination of deficiencies, in internal control that is less severe than a material weakness, yet important enough to merit attention by those charged with governance.

Our consideration of internal control was for the limited purposes described in the first paragraph of this section and was not designed to identify all deficiencies in internal control that might be material weaknesses or, significant deficiencies. Given these limitations, during our audit we did not identify any deficiencies in internal control that we consider to be material weaknesses. However, material weaknesses may exist that have not been identified.

#### **Compliance and Other Matters**

As part of obtaining reasonable assurance about whether the Lake Como Board of Education, County of Monmouth, State of New Jersey's financial statements are free from material misstatement, we performed tests of it compliance with certain provisions of laws, regulations, contracts and grant agreements, noncompliance with which could have a direct and material effect on the determination of financial statement amounts. However, providing an opinion on compliance with those provisions was not an objective of our audit, and accordingly, we do not express such an opinion. The results of our tests disclosed no instances of noncompliance or other matters that are required to be reported under *Government Auditing Standards*.

#### Purpose of this Report

The purpose of this report is solely to describe the scope of our testing of internal control and compliance and the results of that testing, and not to provide an opinion on the effectiveness of the entity's internal control or on compliance. This report is an integral part of an audit performed in accordance with *Government Auditing Standards* in considering the entity's internal control and compliance. Accordingly, this communication is not suitable for any other purpose.

Respectfully submitted,

ROBERT A. HULSART AND COMPANY

Robert A. Hulsart

Licensed Public School Accountant No. 322 Robert A. Hulsart and Company Wall Township, New Jersey

Schedule B K-4

#### FOR THE FISCAL YEAR ENDED JUNE 30, 2022

State					Balance at June	e 30, 2021	_			Adjustment				MI	EMO
Grantor/Program		Program			Deferred		Carryover			Repayment of	Balan	ice at June 30,	2022		Total
State Department of	Grant or State	or Award	Grant :	Period	Revenue	Due To	(Walkover)	Cash	Budgetary	Prior Years	Accounts	Deferred	Due to	Budgetary	Cumulative
Education:	Project Number	Amount_	From	To	Accts. Receivable	Grantor	Amount	Received	Expenditures	Balances	Receivable	Revenue	<u>Grantor</u>	Receivable	Expenditures
Transportation Aid	22-495-034-5120-014	\$ 78,805	07/01/2021	06/30/2022	\$ -			67,056	(78,805)					(11,749)	78,805
Special Education Aid	22-495-034-5120-089	132,338	07/01/2021	06/30/2022				112,757	(132,338)					(19,581)	132,338
Security Aid	22-495-034-5120-084	47,816	07/01/2021	06/30/2022				41,102	(47,816)					(6,714)	47,816
Equalization Aid	22-495-034-5120-078	123,742	07/01/2021	06/30/2022				105,839	(123,742)					(17,903)	123,742
Non Public Transportation	21-495-034-5120-014	778	07/01/2020	06/30/2021	(778)			778							
Extraordinary Aid	21-495-034-5120-044	149,928	07/01/2020	06/30/2021	(149,928)			149,928							
Extraordinary Aid	22-495-034-5120-044	104,776	07/01/2021	06/30/2022		WE.			(104,776)		(104,776)				104,776
					(150,706)			477,460	(487,477)		(104,776)			(55,947)	487,477
Preschool Education Aid	22-495-034-5120-086	176,761	07/01/2021	06/30/2022				176,761	(176,761)						176,761
		•													
Total State Financial Assistance					\$ (150,706)	<u> </u>		654,221	(664,238)		(104,776)			(55,947)	664,238

Less On Behalf TPAF Pension System Contributions

Total for State Financial Assistance -Major Program Determination

\$ (664,238)

See accompanying Notes to Financial Statements.

#### **BOARD OF EDUCATION**

K-5

# LAKE COMO SCHOOL DISTRICT

#### NOTES TO SCHEDULES OF FINANCIAL ASSISTANCE

#### **JUNE 30, 2022**

# NOTE 1: General

The accompanying schedules of expenditures of federal awards and state financial assistance include federal and state award activity of the Board of Education, Lake Como School District. The Board of Education is defined in Note 1 to the Board's general-purpose financial statements. All federal and state awards received directly from federal and state agencies, as well as federal awards and state financial assistance passed through other government agencies is included on the schedule of expenditures of federal awards and state financial assistance.

# NOTE 2: Basis of Accounting

The accompanying schedules of expenditures of awards and financial assistance are presented on the budgetary basis of accounting with the exception of program recorded in the food service fund, which are presented using the accrual basis of accounting. These bases of accounting are described in the Note 1 to the Board's general-purpose financial statements.

#### NOTE 3: Relationship to General Purpose Financial Statements

The general-purpose financial statements present the general fund and special revenue fund on a GAAP basis. Budgetary comparison statements or schedules (RSI) are presented for the general fund and special revenue fund to demonstrate finance-related legal compliance in which certain revenue is permitted by law or grant agreement to be recognized in the audit year, whereas for GAAP reporting, revenue is not recognized until the subsequent year or when expenditures have been made.

The general fund is presented in the accompanying schedules on the modified accrual basis with the exception of the revenue recognition of the last state aid payment in the current budget year, which is mandated pursuant to *N.J.S.A.* 18A:22-44.2. For GAAP purposes that payment is not recognized until the subsequent budget year due to the state deferral and recording of the last state aid payment in the subsequent year.

The net adjustment to reconcile from the budgetary basis to the GAAP basis is \$5,704 for the general fund and \$-0- for the special revenue fund. See Note 1 for a reconciliation of the budgetary basis to the modified accrual basis of accounting for the general and special revenue funds. Awards and financial assistance revenues are reported in the Board's general-purpose financial statements on a GAAP basis as presented below:

# NOTE 3: Relationship to General Purpose Financial Statements (Continued)

	General Fund	Special <u>Revenue</u>
State Assistance Actual Amounts (Budgetary) "Revenues" from the		
* * * * * * * * * * * * * * * * * * * *	<b>ቀ</b> ለፀማ ለማማ	176 761
Schedule of Expenditures of State Financial Assistance	\$ 487,477	176,761
The Last State Aid Payment is Recognized as Revenue for Budgetary Purposes, and Differs from GAAP Which does not Recognize This Revenue Until the Subsequent Year When the State Recognizes the Related		
Expense (GASB 33)	<u> 5,704</u>	0
Total State Revenue as Reported on the Statement of Revenues, Expenditures and Changes in Fund Balances	<u>\$ 493,181</u>	<u>176,761</u>
Federal Assistance Actual Amounts (Budgetary) "Revenues" from the Schedule of Expenditures of Federal Awards	N/A	N/A

# NOTE 4: Relationship to Federal and State Financial Reports

Amounts reported in the accompanying schedules agree with the amounts reported in the related federal and state financial reports.

# SCHEDULE OF FINDINGS AND QUESTIONED COSTS

K-6

# FOR THE FISCAL YEAR ENDED JUNE 30, 2022

Part 1 - Summary of Auditor's Results

Financial Statement Section	Description Viscosities 1					
Financial Statement Section  Type of auditor's report issued:	<u>Unmodified</u>					
Internal control over financial reporting:						
1) Material weakness(es) identified?	Yes x No					
2) Reportable conditions(s) identified that are not considered to be material weaknesses?	Yes x None Reported					
Noncompliance material to general purpose financial statements noted?	Yes x No					
Federal Awards						
Not Applicable						
State Awards						

Not Applicable

# SCHEDULE OF FINDINGS AND QUESTIONED COSTS

# K-6

# FOR THE FISCAL YEAR ENDED JUNE 30, 2022

# Part II - Schedule of Financial Statement Findings

This section identifies the significant deficiencies, material weaknesses, and instances of noncompliance related to the basic financial statements that are required to be reported in accordance with Chapter 5.18 of *Government Auditing Standards*.

Finding: None

Criteria or specific requirement: N/A

Condition: N/A

Questioned Costs: N/A

Context: N/A

Effect: N/A

Cause: N/A

Recommendation: N/A

Management's Response: N/A

# SCHEDULE OF FINDINGS AND QUESTIONED COSTS

K-6

#### FOR THE FISCAL YEAR ENDED JUNE 30, 2022

Part III - Schedule of Federal Awards and State Financial Assistance Findings and Questioned Costs

This section identifies the significant deficiencies, material weaknesses, and instances of noncompliance including questioned costs, related to the audit of major federal and state programs, as required by Title 2 U.S. Code of Federal Regulations Part 200 and New Jersey OMB's Circular 15-08, as amended.

# **Current Year Federal Awards**

Not Applicable

# **Current Year State Awards**

Not Applicable

# SUMMARY SCHEDULE OF PRIOR AUDIT FINDINGS

K-7

# FOR THE FISCAL YEAR ENDED JUNE 30, 2022

# **Prior Audit Findings:**

None