ANNUAL COMPREHENSIVE FINANCIAL REPORT OF THE PEOPLE'S PREPARATORY CHARTER SCHOOL NEW JERSEY FOR THE YEAR ENDED JUNE 30, 2022

PEOPLE'S PREPARATORY CHARTER SCHOOL TABLE OF CONTENTS June 30, 2022

INTRODUCTORY SECTION

Letter of Transmittal
FINANCIAL SECTION
Independent Auditor's Report on General Purpose Financial Statements and Supplementary Schedule of Expenditures of Federal Awards and State Financial Assistance
Basic Financial Statements:
A. School-wide Financial Statements
A-1 Statement of Net Position
B. Fund Financial Statements:
Governmental Funds: B-1 Balance Sheet
B-2 Statement of Revenues, Expenditures and Changes in Fund Balances
B-3 Reconciliation of the Statement of Revenues, Expenditures, and Changes in Fund Balances of Governmental Funds to the Statement of Activities
Proprietary Funds:
B-4 Statement of Net Position
B-5 Statement of Revenues, Expenses, and Changes in Fund Net Position
Fiduciary Funds: B-7 Statement of Fiduciary Net Position – Not Applicable
B-8 Statement of Changes in Fiduciary Net Position – Not Applicable
Notes to Financial Statements
Required Supplementary Information - Part II
C. Budgetary Comparison Schedules:
C-1 Budgetary Comparison Schedule General Fund
Notes to Required Supplementary Information:
C-3 Budget to GAAP Reconciliation

PEOPLE'S PREPARATORY CHARTER SCHOOL TABLE OF CONTENTS June 30, 2022

Required Supplementary Information - Part III

L. S	chedules Related to Accounting and Reporting for Pensions (GASB 68):	
L-1	Schedule of the Charter School's Proportionate Share of the Net Pension Liability-PERS	71
	Schedule of Charter School Contributions - PERS	
L-3	Schedule of the Charter School Proportionate Share of the Net Pension Liability-TPAF	73
	Notes to Required Supplementary Information Pension Schedules	
M-1	Schedule of Changes in the State's Total OPEB Liability and Related Ratios	75
Oth	er Supplementary Information	
E. S	pecial Revenue Fund:	
E-1	Combining Schedule of Program Revenues and Expenditures,	
	Special Revenue Fund - Budgetary Basis	
E-2	Schedule of Preschool Education aid Budgetary Basis – Not Applicable	76
G. F	Proprietary Funds:	
Ente	erprise Fund:	
	Combining Statement of Net Position	
	Combining Statement of Revenues, Expenses and Changes in Fund Net Position	
G-3	Combining Statement of Cash Flows	79
	ıciary Funds:	
	Combining Statement of Fiduciary Net Position – Not Applicable	
	Combining Statement of Changes in Fiduciary Net Position – Not Applicable	
	Student Activity Agency Fund Schedule of Receipts and Disbursements – Not Applicable	
	Payroll Agency Fund Schedule of Receipts and Disbursements – Not Applicable	
H-5	Unemployment Compensation Insurance Trust Fund – Not Applicable	84
	inancial Trends:	
	Net Position by Component	
J-2	Changes in Net Position	
J-3	Fund Balances – Governmental Funds	
J-4	Changes in Fund Balances – Governmental funds	89
J. R	evenue Capacity:	
J-5	General Fund - Other Local Revenue by Source	
J-6	Assessed Value and Actual Value of Taxable Property – Not Applicable	
J-7	Direct and Overlapping Properties – Not Applicable	
J-8	Principal Property Taxpayers – Not Applicable	93

PEOPLE'S PREPARATORY CHARTER SCHOOL TABLE OF CONTENTS June 30, 2022

J. D	ebt Capacity:	
J-9	Property Tax Levies and Collections – Not Applicable	94
J-10	Ratios of Outstanding Debt by Type – Not Applicable	95
J-11	Ratios of Net General Bonded Debt Outstanding – Not Applicable	96
J-12	Direct and Overlapping Governmental Activities Debt – Not Applicable	97
J. D	emographic and Economic Information:	
J-13	Legal Debt Margin Information – Not Applicable	98
J-14	Demographic and Economic Statistics – Not Applicable	99
J. O	perating Information:	
J-15		
J-16	Full-time Equivalent School Employees by Function/Program	101
J-17	Operating Statistics	102
J-18	•	
J-19	•	
J-20	Insurance Schedule	105
J. C	harter School Performance Framework Financial Indicators:	
J-21	Near Term Indicators	106
SIN	GLE AUDIT SECTION K.	
K-1	Report on Compliance and on Internal Control over Financial Reporting Based on an Audit of	
K-2	Financial Statements Performed in Accordance with <i>Government Auditing Standards</i>	107
	Control Over Compliance in Accordance with The Uniform Guidance and New Jersey	
	OMB Circular letter 15-08	109
K-3	Schedule of Expenditures of Federal Awards, Schedule K-3	112
	Schedule of Expenditures of State Financial Assistance, Schedule K-4	
	Notes to the Schedule of Awards and Financial Assistance	
K-6	Schedule of Finding and Questioned Costs	
	Section I – Summary of Auditor's Results	116
	Section II – Financial Statement Findings	
	Section III – Federal Awards and State Financial Findings and Questioned Costs	
K-7	Summary Schedule of Prior Audit Findings	120



March 8, 2023

Commissioner
New Jersey Department of Education
100 Riverview Executive Plaza
CN 500
Trenton, NJ 08625

Dear Commissioner:

The Annual Comprehensive Financial Report of the People's Preparatory Charter School for the year ended June 30, 2022, is hereby submitted. Responsibility for both the accuracy of the data and completeness and fairness of the presentation, including all disclosures, rests with the management of the school. To the best of our knowledge and belief, the data presented in this report are accurate in all material respects and are reported in a manner designed to present fairly the financial position and results of operations of the various funds and account groups of the school. All disclosures necessary to enable the reader to gain an understanding of the school's financial activities have been included.

The Annual Comprehensive Financial Report is presented in four sections: introductory, financial, statistical and single audit. The introductory section includes this transmittal letter and list of principal officials. The financial section includes the general-purpose financial statements and schedules, as well as the auditor's report. The statistical section includes audited data from the school's first six fiscal years. The school is required to undergo an annual single audit in conformity with the requirements of 2 CFR 200-Uniform Administrative Requirements, Cost Principles and Audit Requirements for Federal Awards (U.S. Uniform Guidance), "Audits of State and Local Governments and Non-Profit Organizations," and the State Treasury Circular Letter 15-08 OMB, "Single Audit Policy for Recipients of Federal Grants, State Grants and State Aid Payments." Information related to this single audit, including the auditors' reports on internal control and compliance with applicable laws and regulations and findings and recommendations is included in the single audit section of this report.

1) <u>REPORTING ENTITY AND ITS SERVICES</u> The People's Preparatory Charter School ("PPCS") constitutes an independent reporting entity within the criteria adopted by the Governmental Accounting Standards Board (GASB). All funds and account groups of the entity are included in this report.

People's Prep received final approval for its charter from the state in July 2011, and the school opened its doors to its inaugural class on August 22, 2011. The school continued to grow by one class per year through the fall of 2014 when it reached full enrollment of 380 students in grades 9 through 12. People's Prep co-locates with a Newark Public Schools high school at 321 Bergen Street in Newark, New Jersey.

2) ENROLLMENT OUTLOOK: People's Prep finished the school year with an average daily enrollment of 350.9. In the 2022-2023 school year, we anticipate a full enrollment of 380 students.

3) MAJOR ACCOMPLISHMENTS

People's Preparatory Charter School's central, founding mission is to prepare students to graduate from the college of their choice as informed, involved, and resilient citizens. From Day One, we have been wholly committed to providing stable yet highly-responsive educational experiences which prove that children's zip codes are not indicative of their potential. When our doors opened in 2011, we welcomed a student body of 95 incoming 9th graders. Since then, over these past nine years, we have supported the academic pursuits of approximately 1,000 students.

People's Prep is the longest-established—and only—stand-alone charter high school in the city of Newark. We owe our endurance to the strength of our adaptive, innovative, educational program that is driven by the assertion that, regardless of a student's prior educational experience, they can achieve academic success within four years and graduate ready for college. The program contains four key design elements:

- College Readiness & Success;
- Holistic Academic Programming;
- Diverse Student Supports;
- Training/Retaining Great Teachers and Staff
- 4) INTERNAL ACCOUNTING CONTROLS: Management of the Charter School is responsible for establishing and maintaining an internal control structure designed to ensure that the assets of the school are protected from loss, theft or misuse and to ensure that adequate accounting data are compiled to allow for the preparation of financial statements in conformity with generally accepted accounting principles (GAAP). The internal control structure is designed to provide reasonable, but not absolute, assurance that these objectives are met. The concept of reasonable assurance recognized that: (1) the cost of a control should not exceed the benefits like to be derived: and (2) the valuation of costs and benefits requires estimates and judgments by management.

As a recipient of federal and state financial assistance, the school also is responsible for ensuring that an adequate control structure is in place to ensure compliance with applicable laws and regulations related to those programs. This internal control structure is also subject to periodic evaluation by the school management.

As part of the school's single audit described earlier, tests are made to determine the adequacy of the internal control structure, including that portion related to federal and state financial assistance programs, as well as to determine that the school has complied with applicable laws and regulations.

5) BUDGETARY CONTROLS: In addition to internal accounting controls, the school maintains budgetary controls. The objective of these budgetary controls is to ensure compliance with legal provisions embodied in the annual appropriated budget approved by the school and the State of New Jersey. Annual appropriated budgets are adopted for the general fund and the special revenue fund. The final budget amount as amended for the year ended is reflected in the financial section.

An encumbrance accounting system is used to record outstanding purchase commitments on a line item basis. Open encumbrances at year-end are either canceled or are included as reappropriations of fund balance in the subsequent year. Those amounts to be reappropriated are reported as reservations of fund balances at June 30, 2022.

- 6) ACCOUNTING SYSTEM AND REPORTS: The Charter Schools' accounting records reflect generally accepted accounting principles, as promulgated by the Government Accounting Standards Board (GASB). The accounting system of the school is organized on the basis of funds and account groups. These funds and account groups are explained in "Notes to the Financial Statements," Note 1.
- **FINANCIAL INFORMATION AT YEAR END:** As demonstrated by the various statements and schedules included in the financial section of report, the school continues to meet its responsibility for sound financial management. The following schedule presents a summary of the General, Special Revenue Fund and Proprietary Fund for the year ended June 30, 2022.

Revenue	Amount	Percent of Total		
Local	\$5,943,119	58%		
State	2,403,864	23%		
Other Local Revenue - General Fund	12,380	0%		
Special Revenue - Federal Aid	1,526,110	15%		
Proprietary Fund	412,476	_4%		
Total Revenues	\$10,297,949	<u>100%</u>		

The following schedule presents a summary of the General, Special Revenue and Proprietary fund expenditures for the year ended June 30, 2022.

Expenditures	Amount	Percent of Total		
General Fund	\$ 8,304,323	81%		
Special Revenue Fund	1,526,110	15%		
Proprietary Fund	385,324	4%		
Total Expenditures	\$10,215,757	<u>100%</u>		

- 8) <u>CASH MANAGEMENT:</u> The investment policy of the school is guided in large by the state Statute as detailed in "Notes to the Financial Statements," Note 2. The school had adopted a cash management plan, which requires it to deposit public funds in public depositories protected from loss under the provisions of the Governmental Unit Deposit Protection Act (GUDPA). GUDPA was enacted in 1970 to protect Governmental Units from a loss of funds on deposit with failed banking institutions in New Jersey. The law requires governmental units to deposit funds only in public depositories located in New Jersey, where the funds are secured in accordance with the Act.
- 9) <u>RISK MANAGEMENT:</u> The school carries various forms of insurance, including but not limited to general liability, automobile liability and comprehensive/collision, and hazard and theft insurance on property and Contents.

10) OTHER INFORMATION:

<u>Independent Audit</u> – State statutes require an annual audit by an independent Certified Public Accountant or Registered Municipal Accountant. The Accounting firm of Gerald D. Longo, CPA was selected by the Charter School.

In addition to meeting the requirements set forth in the state statutes, the Charter School is required to undergo an annual single audit in conformity with the provisions of the *Title 2 U.S. Code of Federal Regulations (CFR) Part 200, Uniform Administrative Requirements, Cost Principles, and Audit Requirements for Federal Awards* (Uniform Guidance), and the New Jersey OMB's Circular 15-08, "Single Audit Policy for Recipients of Federal Grants, State Grants, and State Aid. Information related to this single audit, including the auditor's report on internal control and compliance with applicable *laws and regulations* and findings and recommendations are included in the single audit section of this report.

Respectfully submitted,

Keith Rolin

Keith Robinson
Executive Director

PEOPLE'S PREPARATORY CHARTER SCHOOL

ROSTER OF TRUSTEES June 30, 2022

BOARD OF TRUSTEES	TERM EXPIRES
Jodi Nussbaum, Chair	6/2023
Karen Haynes-Blake	6/2024
Rose Chan Siow	6/2022
Kellen Murphy	5/2023
Suzette Unger	5/2023
Marie-Jouvelle Aubourg	10/2023
Matthew Frankel	6/2022
Anthony Bonanno	3/2024

CONSULTANTS AND ADVISORS JUNE 30, 2022

AUDIT FIRM

Gerald D. Longo, CPA 62 Old Queens Blvd. Manalapan, NJ 07726-3648

ATTORNEYS

Thomas O. Johnston, Esq. Johnston Law Firm LLC 151 Forest Street, Suite A Montclair, New Jersey 07042

OFFICIAL DEPOSITORY

PNC Bank



GERALD D. LONGO

CERTIFIED PUBLIC ACCOUNTANT 62 OLD QUEENS BLVD. MANALAPAN, NEW JERSEY 07726-3648

TELEPHONE 732 446-4768

FAX 732 792-0868

Independent Auditor's Report

The Honorable Chairman and Members of the Board of Trustees People's Preparatory Charter School County of Essex Newark, New Jersey

Report on the Audit of the Financial Statements

Opinions

I have audited the accompanying financial statements of the governmental activities, the business-type activities, each major fund, and the aggregate remaining fund information of the People's Preparatory Charter School, as of and for the year ended June 30, 2022, and the related notes to the financial statements, which collectively comprise the People's Preparatory Charter School's basic financial statements as listed in the table of contents.

In my opinion, the financial statements referred to above present fairly, in all material respects, the respective financial position of the governmental activities, the business-type activities, each major fund, and the aggregate remaining fund information of the People's Preparatory Charter School as of June 30, 2022, and the respective changes in financial position, and, where applicable, cash flows thereof for the year then ended in accordance with accounting principles generally accepted in the United States of America.

Basis for Opinions

I conducted my audit in accordance with auditing standards generally accepted in the United States of America, the standards applicable to financial audits contained in Government Auditing Standards, issued by the Comptroller General of the United States, and audit requirements as prescribed by the Office of School Finance, Department of Education, State of New Jersey. My responsibilities under those standards and Specifications are further described in the Auditor's Responsibilities for the Audit of the Financial Statements section of my report. I am required to be independent of the People's Preparatory Charter School and to meet my other ethical responsibilities, in accordance with the relevant ethical requirements relating to my audit. I believe the audit evidence I have obtained is sufficient and appropriate to provide a basis for my audit opinions.

Emphasis of Matter

Change in Accounting Principle

As discussed in the Notes to the financial statements, the People's Preparatory Charter School adopted the provisions of Governmental Accounting Standards Board Statement 87, Leases, effective July 1, 2021. My opinions are not modified with respect to this matter.

Responsibilities of Management for the Financial Statements

Management is responsible for the preparation and fair presentation of the financial statements in accordance with accounting principles generally accepted in the United States of America, and for the design, implementation, and maintenance of internal control relevant to the preparation and fair presentation of financial statements that are free from material misstatement, whether due to fraud or error.

In preparing the financial statements, management is required to evaluate whether there are conditions or events, considered in the aggregate, that raise substantial doubt about the People's Preparatory Charter School's ability to continue as a going concern for twelve months beyond the financial statement date, including any currently known information that may raise substantial doubt shortly thereafter.

Auditor's Responsibilities for the Audit of the Financial Statements

My objectives are to obtain reasonable assurance about whether the financial statements as a whole are free from material misstatement, whether due to fraud or error, and to issue an auditor's report that includes my opinions. Reasonable assurance is a high level of assurance but is not absolute assurance and therefore is not a guarantee that an audit conducted in accordance with generally accepted auditing standards, Government Auditing Standards, and the Specifications will always detect a material misstatement when it exists. The risk of not detecting a material misstatement resulting from fraud is higher than for one resulting from error, as fraud may involve collusion, forgery, intentional omissions, misrepresentations, or the override of internal control. Misstatements are considered material if there is a substantial likelihood that, individually or in the aggregate, they would influence the judgment made by a reasonable user based on the financial statements.

In performing an audit in accordance with generally accepted auditing standards, Government Auditing Standards, and the Specifications, I:

- Exercise professional judgment and maintain professional skepticism throughout the audit.
- Identify and assess the risks of material misstatement of the financial statements, whether due to fraud or error, and design and perform audit procedures responsive to those risks. Such procedures include examining, on a test basis, evidence regarding the amounts and disclosures in the financial statements.
- Obtain an understanding of internal control relevant to the audit in order to design audit procedures that are appropriate in the circumstances, but not for the purpose of expressing an opinion on the effectiveness of the People's Preparatory Charter School's internal control. Accordingly, no such opinion is expressed.

- Evaluate the appropriateness of accounting policies used and the reasonableness of significant accounting estimates made by management, as well as evaluate the overall presentation of the financial statements.
- Conclude whether, in my judgment, there are conditions or events, considered in the aggregate, that raise substantial doubt about the People's Preparatory Charter School's ability to continue as a going concern for a reasonable period of time.

I am required to communicate with those charged with governance regarding, among other matters, the planned scope and timing of the audit, significant audit findings, and certain internal control related matters that I identified during the audit.

Required Supplementary Information

Accounting principles generally accepted in the United States of America require that the management's discussion and analysis; the schedules related to accounting and reporting for Pensions and Post-Retirement Benefits and the other required supplementary information and notes to the required supplementary information be presented to supplement the basic financial statements. Such information is the responsibility of management and, although not a part of the basic financial statements, is required by the Governmental Accounting Standards Board who considers it to be an essential part of financial reporting for placing the basic financial statements in an appropriate operational, economic, or historical context. I have applied certain limited procedures to the required supplementary information in accordance with auditing standards generally accepted in the United States of America, which consisted of inquiries of management about the methods of preparing the information and comparing the information for consistency with management's responses to my inquiries, the basic financial statements, and other knowledge I obtained during my audit of the basic financial statements. I do not express an opinion or provide any assurance on the information because the limited procedures do not provide us with sufficient evidence to express an opinion or provide any assurance.

Other Information

My audit was conducted for the purpose of forming opinions on the financial statements that collectively comprise the People's Preparatory Charter School's basic financial statements. The accompanying Other Supplementary Information, as listed in the table of contents, is presented for purposes of additional analysis and is not a required part of the basic financial statements. The schedule of expenditures of federal and state awards is presented for purposes of additional analysis as required by Title 2 *U.S. Code of Federal Regulations (CFR) Part 200, Uniform Administrative Requirements, Cost Principles, and Audit Requirements for Federal Awards*, and New Jersey OMB's Circular 15-08, Single Audit Policy for Recipients of Federal Grants, State Grants and State Aid, and is also not a required part of the basic financial statements.

The combining fund financial statements and schedules and the schedule of expenditures of federal and state awards are the responsibility of management and were derived from and relate directly to the underlying accounting and other records used to prepare the basic financial statements. Such information has been subjected to the auditing procedures applied in the audit of the basic financial statements and certain additional procedures, including comparing and reconciling such information directly to the underlying accounting and other records used to prepare the basic financial statements or to the basic financial statements themselves, and other additional procedures in accordance with auditing standards

generally accepted in the United States of America. In our opinion, the combining fund financial statements and schedules and the schedule of expenditures of federal and state awards are fairly stated, in all material respects in relation to the basic financial statements as a whole.

Other Information

Management is responsible for the other information included in the annual report. The other information comprises the Introductory and Statistical Sections but does not include the basic financial statements and my auditor's report thereon. My opinions on the basic financial statements do not cover the other information, and I do not express an opinion or any form of assurance thereon.

In connection with my audit of the basic financial statements, my responsibility is to read the other information and consider whether a material inconsistency exists between the other information and the basic financial statements, or the other information otherwise appears to be materially misstated. If, based on the work performed, I conclude that an uncorrected material misstatement of the other information exists, I am required to describe it in my report.

Other Reporting Required by Government Auditing Standards

In accordance with Government Auditing Standards, I have also issued my report dated March 8, 2023, on my consideration of the People's Preparatory Charter School's internal control over financial reporting and on my tests of its compliance with certain provisions of laws, regulations, contracts, and grant agreements and other matters. The purpose of that report is solely to describe the scope of my testing of internal control over financial reporting and compliance and the results of that testing, and not to provide an opinion on the effectiveness of the People's Preparatory Charter School's internal control over financial reporting or on compliance. That report is an integral part of an audit performed in accordance with Government Auditing Standards in considering the People's Preparatory Charter School's internal control over financial reporting and compliance.

Licensed Public School Accountant No. 20CS00206400

Gerald D. Longo

Certified Public Accountant

Secolo Congo

March 8, 2023

REQUIRED SUPPLEMENTARY INFORMATION MANAGEMENT'S DISCUSSION AND ANALYSIS

This section of People's Preparatory Charter School annual financial report presents its discussion and analysis of the Board's financial performance during the year ended on June 30, 2022. Please read it in conjunction with the transmittal letter at the front of this report and the Board's financial statements, which immediately follows this section.

FINANCIAL HIGHLIGHTS

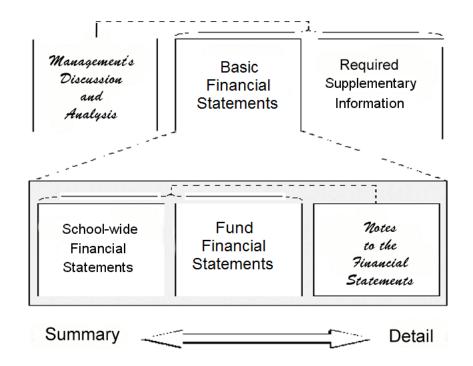
Key financial highlights for the 2021-22 year end include the following:

- Total Net Position Governmental is \$952,584 after net pension adjustment of (\$4,668,344).
- The unassigned General Fund balance at June 30, 2022 is \$4,095,463.
- Total Capital Reserve at June 30, 2022 is \$1,300,000

OVERVIEW OF THE FINANCIAL STATEMENTS

The financial section of the annual report consists of four parts – Independent Auditor's Report, required supplementary information that includes the management's discussion and analysis (this section), the basic financial statements, and supplemental information. The basic financial statements include two kinds of statements that present different views of the People's Preparatory Charter School.

Figure A-1. Required Components of the Board's Annual Financial Report



- The first two statements are school-wide financial statements that provide both short-term and long-term information about the People's Preparatory Charter School's overall financial status.
- The remaining statements are fund financial statements that focus on individual parts of the People's Preparatory Charter School, reporting the People's Preparatory Charter School's operation in more detail than the school-wide statements.
- The governmental funds statements tell how basic services such as regular and special education were financed in short term as well as what remains for future spending.
- Proprietary funds statements offer short- and long-term financial information about the Food Service activities the People's Preparatory Charter School operates like businesses.

The financial statements also include notes that explain some of the information in the statements and provide data that are more detailed. Figure A-1 summarizes the major features of the People's Preparatory Charter School's financial statements, including the portion of the People's Preparatory Charter School's activities they cover and the types of information they contain. The remainder of this overview section of management's discussion and analysis highlights the structure and contents of each of the statements.

Figure A-2 - Major Features of the School-wide and Financial Statements

	School-wide <u>Statement</u> s	Fund Financial Sta	atements
		Governmental Funds	Proprietary Funds
Scope	Entire school (except fiduciary funds)	The activities of the People's Preparatory Charter School that are for the school operations and not proprietary or fiduciary, such as teachers' salaries, special education and building maintenance, food service, and community education	Activities the People's Preparatory Charter School operates similar to private businesses: Internal service fund
Required financial statements	Statement of net position	Balance sheet	Statement of net position
	Statement of activities	Statement of revenue expenditures and changes in fund balances	Statement of revenue, expenses, and changes in fund net position
Accounting Basis and measurement focus	Accrual accounting and economic resources focus	Modified accrual accounting and current financial focus	Statement of cash flows Accrual accounting and economic resources focus
Type of asset/liability information	All assets and liabilities, both financial and capital, short-term and long-term	Generally assets expected to be used up and liabilities that come due during the year or soon there after; no capital assets or long-term liabilities included	All assets and liabilities, both financial and capital, and short-term and long- term
Type of inflow/out flow information	All revenues and expenses during year, regardless of when cash is received or paid	Revenues for which cash is received during or soon after the end of the year; expenditures when goods or services have been received and the related liability is due and payable	All revenues and expenses during the year, regardless of when cash is received or paid

School-wide Statements

The school-wide statements report information about the People's Preparatory Charter School as a whole using accounting methods similar to those used by private-sector companies. The statement of net position includes all of the People's Preparatory Charter School's assets and liabilities. All of the current year's revenue and expenses are accounted for in the statement of activities regardless of when cash is received or paid.

The two school-wide statements report the People's Preparatory Charter School's net position and how they have changed. Net position – the difference between the People's Preparatory Charter School's assets and liabilities – are one way to measure the People's Preparatory Charter School's financial health or position.

In the school-wide financial statements, the People's Preparatory Charter School's activities are shown in two categories:

- Governmental activities- Most of the People's Preparatory Charter School's basic services are included here, such as regular and special education, transportation, administration, food services, and community education. Property taxes and state aid finance most of these activities.
- Business-type activities- The People's Preparatory Charter School's Food Service Fund and the after school program are included here.

Fund Financial Statements

The fund financial statements provide more detailed information about the People's Preparatory Charter School's funds – focusing on its most significant or "major" funds – not the People's Preparatory Charter School as a whole.

Funds are accounting devices the People's Preparatory Charter School uses to keep track of specific sources of funding and spending on particular programs:

Some funds are required by State law.

The People's Preparatory Charter School use other funds, established in accordance with the State of New Jersey Uniform Chart, to control and manage money for particular purposes (e.g., repaying its long-term debts) or to show that it is properly using certain revenues (e.g., federal funds).

The People's Preparatory Charter School has three kinds of funds:

• **Governmental funds**- Most of the People's Preparatory Charter School's basic services are included in governmental funds, which generally focus on (1) how cash and other financial

assets that can readily be converted to cash flow in and out and (2) the balances left at year-end that are available for spending. Consequently, the governmental funds statements provide a detailed short-term view that helps to determine whether there are more or fewer financial resources that can be spent in the near future to finance the People's Preparatory Charter School's programs. Because this information does not encompass the additional long-term focus of the school-wide statements, we provide additional information at the bottom of the governmental funds statements that explain the relationship (or differences) between them.

- Proprietary funds- Services for which the People's Preparatory Charter School charges a
 fee are generally reported in proprietary funds. Proprietary funds are reported in the same
 way as the school-wide statements.
- Fiduciary funds- The People's Preparatory Charter School is the trustee, or fiduciary, for assets that belong to others such as scholarship fund, payroll and payroll agency funds, and student activity funds. The People's Preparatory Charter School is responsible for ensuring that the assets reported in these funds are used for their intended purposes. All of the People's Preparatory Charter School's fiduciary activities are reported in a separate statement of fiduciary net position and a statement of changes in fiduciary net position. I exclude these activities from the People's Preparatory Charter School's government-wide financial statements because the People's Preparatory Charter School cannot use these assets to finance its operations.

FINANCIAL ANALYSIS OF THE PEOPLE'S PREPARATORY CHARTER SCHOOL AS A WHOLE

Net position. The People's Preparatory Charter School's Net Position – School Wide is \$1,043,156 as of June 30, 2022. (See Table A-1).

Governmental	\$	952,584
Proprietary Fund	_	90,572
Total	<u>\$1</u>	<u>,043,156</u>

The Statement of Net Position reflects total capital assets of \$1,412,209, net of assumed depreciation from inception of \$1,186,744 leaving a net balance of \$225,465.

The People's Preparatory Charter School's financial position is the product of these factors:

- Special Revenues and Expenditures were \$1,526,110.
- General Fund Revenues were \$8,359,363.
- General Fund Expenditures were \$8,304,323.

Table A-1 PEOPLE'S PREPARATORY CHARTER SCHOOL Statement of Net Position - School Wide As of June 30, 2022

ŕ		<u>Total</u>
Current and Other Assets Pension Deferred Outflows Capital Assets - Net	\$	5,690,659 1,370,283 225,465
Total Assets and Pension Deferred Outflows	\$	7,286,407
Current and Other Liabilities Net Pension Liability - noncurrent Pension Deferred Inflows	\$	204,624 3,467,908 2,570,719
Total Liabilities and Pension Deferred Inflows	\$	6,243,251
Net Assets: Invested In Capital Assets Restricted Capital Reserve Unrestricted (Deficit) Total Net Position	\$ \$	225,465 1,300,000 (482,309) 1,043,156
Total Liabilities, Deferred Inflows and Net Position	\$	7,286,407
Fund Balance July 1, 2021 Net Increase in Fund balance Invested In Capital Assets, net Net Position before Pension Adjustment Less: Pension (Deficit) Adjustment (Note 15)	\$	5,403,843 82,192 225,465 5,711,500 (4,668,344)
Net Position - June 30, 2022	\$	1,043,156

Total Governmental and Business Activities revenues & beginning assets are adjusted by net adjusted expenditures resulting in a calculation of net position of \$1,043,156 as of June 30, 2022.

Table A-2
PEOPLE'S PREPARATORY CHARTER SCHOOL
Changes in Net Position (Deficit) - School Wide
For the Fiscal Year Ended June 30, 2022

Revenues	Total	%
Program revenues		
Charges for services	\$ -	
Operating grants and contributions		
General revenues		
Local Share	5,943,119	58%
State Aid-Unrestricted	2,403,864	23%
Federal Aid	1,526,110	15%
Other	12,380	0%
Proprietary Fund	412,476	4%
Total revenues	\$ 10,297,949	100%
Expenses		
Regular Instruction	3,257,364	32%
General Administrative	4,942,581	48%
School Administrative	680,169	7%
On-behalf TPAF Social Security/Pension/Medical	950,319	9%
Capital Outlay	0	0%
Proprietary Fund	385,324	4%
Total expenses	\$ 10,215,757	100%
Increase in net position	82,192	
Net Position, Beginning July 1, 2021	674,635	
(Decrease) in Capital Outlay	(25,927)	
Net Position, Before Pension Adjustment	\$ 730,900	
Pension Adjustments Net (Note 15)	312,256	
Net Position - Ending June 30, 2022	\$ 1,043,156	

Table A-3 (See Exhibit A-2) PEOPLE'S PREPARATORY CHARTER SCHOOL Changes in Total and Net Cost of Services - Governmental For the Fiscal Year Ended June 30, 2022

Functions/Programs	Source	Total Cost of Services	Net Cost of Services
School Wide Activities			
Instruction	B-2	\$ 3.257.364	\$ 2.262.066
Regular	D-Z	\$ 3,257,364	\$ 2,263,966
Support Services			
General Administrative Services	B-2	4,942,581	4,409,869
School Administrative Services	B-2	680,169	680,169
On-behalf TPAF Social Security / Pension / Medical	B-2	950,319	950,319
Capital Outlay	B-2	-	-
Proprietary	G-2	385,324	385,324
Total School Wide Activities		\$ 10,215,757	\$ 8,689,647

FINANCIAL ANALYSIS OF THE PEOPLE'S PREPARATORY CHARTER SCHOOL FUNDS

The financial performance of the People's Preparatory Charter School as a whole is reflected in its governmental activities Exhibit A-2. As the People's Preparatory Charter School completed the year, its general funds reported a combined unassigned General Fund balance of \$4,095,423 and Proprietary Balance Fund of \$90,572.

Revenues for the People's Preparatory Charter School's school wide funds were \$10,297,949 (Table A-2) while total expenses were \$10,215,757 (Table A-3) (Exhibit B-2 and G-2).

GENERAL FUND

The General Fund includes the primary operations of the People's Preparatory Charter School in providing educational services to students in grades 9 through 12.

The following schedule presents a summary of Revenues – School Wide.

Table A-4 (See Exhibit B-2) PEOPLE'S PREPARATORY CHARTER SCHOOL Changes in Revenues - School Wide For the Fiscal Years Ended June 30

	,	Year Ended	,	Year Ended		Increase
Revenues - School Wide	Ju	ine 30, 2022	Jι	ine 30, 2021	(1	Decrease)
Local Sources:						
Local Share	\$	5,943,119	\$	5,014,004	\$	929,115
Other Local Revenue		47,122		1,005,238		(958,116)
Total Local Sources	\$	5,990,241	\$	6,019,242	\$	(29,001)
Intergovernmental						
State Sources		2,409,214		3,251,791		(842,577)
Federal Sources		1,898,494		983,300		915,194
Total Intergovernmental Sources	\$	4,307,708	\$	4,235,091	\$	72,617
Total Revenue - School Wide	\$	10,297,949	\$	10,254,333	\$	43,616

The following schedule presents a summary of Expenditures – School Wide.

Table A-5 (See Exhibit B-2 and G-2) PEOPLE'S PREPARATORY CHARTER SCHOOL Changes in Expenditures - School Wide For the Fiscal Years Ended June 30

Expenditures - School Wide	Year Ended 06/30/2022		Year Ended 06/30/2021			Amount of Increase Decrease)
Current:						
Regular Instruction	\$	3,257,364	\$	3,973,110	\$	(715,746)
General Administrative Services		4,942,581		3,444,586		1,497,995
School Administration		680,169		582,884		97,285
On-behalf TPAF Social Security / Pension / Medical		95,031		763,236		(668,205)
Capital outlay		-		-		-
Proprietary Fund		385,324		56,127		329,197
Total Expenditures - School Wide	\$ 9,360,469		\$ 8,819,943		13 \$ 540,526	

UNASSIGNED FUND BALANCE AS A PERCENTAGE OF EXPENDITURES

The following table shows the General Fund unassigned fund balance.

Table A-6 PEOPLE'S PREPARATORY CHARTER SCHOOL Changes in Unassigned Fund Balance General Fund For the Fiscal Years Ended June 30

	<u>2022</u>	<u>2021</u>	<u>2020</u>	<u>2019</u>	<u>2018</u>	<u>2017</u>
Unassigned						
Fund Balance	4,095,463	4,040,423	2,619,430	2,556,715	2,332,991	2,297,819
Expenditures	10,215,757	8,819,893	8,543,314	8,482,624	8,607,797	8,270,411
Percentage	40%	46%	31%	30%	27%	28%

The People's Preparatory Charter School values its fund balances as a vehicle for addressing unbudgeted and emergent needs that occur during school year. The amount of unassigned General Fund balance designated to support the subsequent years budgets \$4,095,463 for the 2022-23 school year.

CAPITAL ASSET AND DEBT ADMINISTRATION

Capital Assets

As of June 30, 2022, in the General Fund, the People's Preparatory Charter School had invested \$1,412,209 in a broad range of capital assets, computer and audio-visual equipment, and administrative offices, etc. (More detailed information about capital assets can be found in Note 12 to the financial statements). Total depreciation expense for the year was \$112,738.

Table A-7 PEOPLE'S PREPARATORY CHARTER SCHOOL Captial Assets - School Wide For the Fiscal Year Ended June 30, 2022

Furniture and Equipment	\$1,412,209
Total - General Fund	\$1,412,209
Less: Accumulated Depreciation	(1,186,744)
Total - Net Capital Assets General Fund	\$225,465

FACTORS BEARING ON THE SCHOOL'S FUTURE

While many factors influence the Charter School's future, the availability of State funding and the economy will have the most impact on educational and fiscal decisions in the future.

These and many other factors were considered by the Charter School's administration during the process of developing the fiscal year 2022-23 budget. The primary factors were the Charter School's projected student population, anticipated state and federal aid as well as increasing salary and related benefit costs. These indicators were considered when adopting the budget for fiscal year 2022-2023.

CONTACTING THE PEOPLE'S PREPARATORY CHARTER SCHOOL'S FINANCIAL MANAGEMENT

This financial report is designed to provide our citizens, taxpayers, customers, and investors and creditors with a general overview of the People's Preparatory Charter School's finances and to demonstrate the People's Preparatory Charter School's accountability for the money it receives. If you have questions about this report or need additional financial information, contact the Business Office, People's Preparatory Charter School, 321 Bergen Street, Newark, New Jersey 07103.

The basic financial statements provide a financial overview of the People's Preparatory Charter School's operations. These financial statements present the financial position and operating results of all funds as of June 30, 2022.	



PEOPLE'S PREPARATORY CHARTER SCHOOL Statement of Net Position As of June 30, 2022

	Governmental Activities			iness-type ctivities		Total
ASSETS Cash and Cash Equivalents - Unrestricted Prepaid Expenditures	\$	2,733,396 439,000	\$	-	\$	2,733,396 439,000
Interfund		17,589	\$	(17,589)		
Receivables Cash and Cash Equivalents - Restricted		1,110,102		108,161		1,218,263
Cash and Cash Equivalents - Restricted Capital assets, net		1,300,000 225,465		_		1,300,000 225,465
Total assets		5,825,552		90,572		5,916,124
Deferred outflows of resources						
Pension deferred outflows		1,370,283				1,370,283
Total assets and deferred outflows	Ş	7,195,835	Ş	90,572	Ş	7,286,407
LIABILITIES						
Accounts payable	\$	128,243		-	\$	128,243
Deferred revenue		76,381				76,381
Net pension liability - noncurrent		3,467,908				3,467,908
Total liabilities		3,672,532		-		3,672,532
Deferred inflows of pensions		2,570,719				2,570,719
Total liabilities and deferred inflows of pensions	\$	6,243,251			\$	6,243,251
NET POSITION						
Invested in capital assets, net Restricted for:		225,465		-		225,465
Capital reserve		1,300,000				1,300,000
Unrestricted (Deficit)		(572,881)		90,572	_	(482,309)
Total Net Position	\	952,584	\$	90,572	\$	1,043,156
Total liabilities, deferred inflows and net position	\$	7,195,835	\$	90,572	\$	7,286,407
Fund Balance June 30, 2022 - B-1		\$5,395,463				
Cost of capital assets net accumulated depreciation		225,465				
Net position before pension adjustments		5,620,928	-			
Less pension adjustments net (Note 15) (Deficit)		(4,668,344)	_			
Total net position - June 30, 2022	Ş	952,584	=			

The accompanying Notes to the Basic Financial Statements are an integral part of this statement.

PEOPLE'S PREPARATORY CHARTER SCHOOL Statement of Activities

For the Fiscal Year Ended June 30, 2022

Exhibit A-2

Program Revenues Changes in Net Position Operating Capital Charges for **Grants and Grants and** Governmental **Business-type Functions/Programs** Services Contributions Contributions **Activities Activities Expenses** Total Governmental activities: Instruction: Regular \$ (3,257,364) (993,398)(2,263,966)(2,263,966) \$ Support services: General administatrion (4,942,581)(532,712)(4,409,869)(4,409,869)(680, 169)School administrative services/ operations plant serv. (680, 169)(680, 169)On - behalf TPAF Social Security/Pension/Medical (950,319)(950,319)(950,319)Capital Outlay (1,526,110) (8,304,323) (8,304,323) Total governmental activities (9,830,433) Business-type activities: Food Service and After School Program (385, 324)(385, 324)(385, 324)(385, 324)Total business-type activities (385, 324)(385, 324)(385, 324)(385, 324)Total primary government (10,215,757) \$ (385,324) \$ (1,526,110) (8,304,323) \$ (385,324) (8,689,647) General revenues: **Local Share** 5,943,119 0 5,943,119 State Share 2,403,864 5,350 2,409,214 State and Federal Aid 372,384 372,384 Miscellaneous Income 12,380 34,742 47,122 Decrease in net Capital Outlay (25,927)(25,927)Total general revenues, special items, 412,476 8,333,436 8,745,912 Change in Net Position Increase 29,113 27.152 56,265 Net Pension Adjustment 312,256 312,256 Net Position - beginning - July 1, 2021 611,215 63,420 674,635 952,584 90,572 Net Position - ending - June 30, 2022 1,043,156

The accompanying Notes to the Basic Financial Statements are an integral part of this document.





PEOPLE'S PREPARATORY CHARTER SCHOOL

Balance Sheet Governmental Funds As of June 30, 2022

	General Fund	Special Revenue Fund	Total Governmental Funds
ASSETS			
Cash and Cash Equivalents - Unrestricted	\$ 2,733,396	\$ -	\$ 2,733,396
Receivables	30,534	1,079,568	1,110,102
Prepaid Expenses	439,000	, ,	439,000
Cash Restricted Capital Reserve	1,300,000		1,300,000
Interfund	1,020,776	(1,003,187)	17,589
Total assets	\$ 5,523,706	\$ 76,381	\$ 5,600,087
LIABILITIES AND FUND BALANCES Liabilities:	· · · · · ·	<u> </u>	
Accounts payable	\$ 128,243	\$ -	\$ 128,243
Deferred revenue	-	76,381	76,381
Total liabilities	128,243	76,381	204,624
Fund Balances:			
Reserved for:			
Capital reserve	1,300,000	-	1,300,000
Unassigned, reported in:	, ,		, ,
General fund	4,095,463	_	4,095,463
Total Fund balances	5,395,463		5,395,463
Total liabilities and fund balances	\$ 5,523,706	\$ 76,381	\$ 5,600,087
Amounts reported for <i>governmental activities</i> (A-1) are different because: Governmental Fund Balance June 30, 2022	in the statement of net assets		\$ 5,395,463
Capital assets used in governmental activities and therefore are not reported in the funds. Tand the accumulated depreciation		\$1,412,209 (1,186,744)	, ,,,,,,,,,,,,,,,,,,,,,,,,,,,,,,,,,,,,,
·			225,465
Net position before pension adjustments			5,620,928
Deferred Outflows related to pension contribu- Liability measurement date and other deferred resources and therefore, are not reported in the	d items are not current financial		1,370,283
Deferred Inflows related to pension actuarial gin actual returns and assumed returns and oth liabilities in the fund statements. (See Note 15	er deferred items are not reported as		(2,570,719)
Long-term liabilities, including net pension liab current period and therefore are not reported (See Note 15)			(3,467,908)
Net position of governmental activities - June	30, 2022		\$ 952,584
The accompanying Notes to the Basic Financia	al Statements are an integral part of th	nis document.	<u></u>

PEOPLE'S PREPARATORY CHARTER SCHOOL Statement of Revenues, Expenditures, And Changes in Fund Balances Governmental Funds For the Fiscal Year Ended June 30, 2022


			Special		Total	
	General		Revenue		Go	vernmental
		Fund	Fund			Funds
REVENUES						
Local sources:						
State / Local Share	\$	5,943,119			\$	5,943,119
Miscellaneous		12,380		2,793		15,173
Total - Local Sources		5,955,499		2,793		5,958,292
State Sources		2,403,864		=		2,403,864
Federal Sources		-		1,523,317		1,523,317
Total Revenues	\$	\$ 8,359,363		1,526,110		9,885,473
EXPENDITURES						
Current:						
Regular instruction	\$	2,263,966	\$	993,398	\$	3,257,364
Support services- General Administrative		4,409,869		532,712		4,942,581
Support Services- School Admin/ operations plant serv		680,169				680,169
On-behalf TPAF Social Security / Pension / Medical		950,319				950,319
Capital outlay		-				-
Total expenditures	_	8,304,323		1,526,110		9,830,433
Excess (Deficiency) of revenues						_
over expenditures		55,040				55,040
OTHER FINANCING COURGES (MCFC)						_
OTHER FINANCING SOURCES (USES) Transfers in						
Transfers out		-				-
Total other financing sources and uses		<u>-</u>				
Total Other Illiancing Sources and uses						
Not above in fixed helevons Ingress		FF 040				FF 040
Net change in fund balances - Increase Fund balance - July 1, 2021		55,040 4,040,423				55,040 4 040 422
Fund balance - July 1, 2021 Fund balance - June 30, 2022	\$	4,040,423			\$	4,040,423 4,095,463
Turia balance - Julie 30, 2022	٧	7,090,403			<u>ٻ</u>	+,033,403

The accompanying Notes to the Basic Financial Statements are an integral part of this document.

PEOPLE'S PREPARATORY CHARTER SCHOOL Reconciliation of the Statement of Revenues, Expenditures, and Changes in Fund Balances of Governmental Funds to the Statement of Activities For the Fiscal Year Ended June 30, 2022

		C	General Fund
Total net change in fund balances - governmental funds (from B-2)		\$	55,040
Amounts reported for governmental activities in the statement of activities (A-2) are different because:			
Capital outlays are reported in governmental funds as expenditures. However, in the statement of activities, the cost of those assets is allocated over their estimated useful lives as depreciation expense. This is the amount by which capital outlays exceeded depreciation in the period.			
Depreciation expense Capital outlays	\$ (112,738) 86,811		
Change in net position of governmental activities - Increase (Per Exhibit A-2)		\$ \$	(25,927) 29,113

The accompanying Notes to the Basic Financial Statements are an integral part of this statement.



PEOPLE'S PREPARATORY CHARTER SCHOOL Statement of Net Assets Proprietary Funds As of June 30, 2022

	Business-type Activities Proprietary funds
ASSETS	
Current assets:	
Cash and Cash Equivalents	\$ -
Accounts receivable - Federal	106,741
Accounts receivable - State	1,420
Total current assets	108,161
Total assets	\$ 108,161
LIABILITIES	
Current liabilities:	
Interfund	\$ 17,589
Total current liabilities	17,589
Total liabilities	17,589
NET POSITION	
Unrestricted	90,572
Total net position	90,572
Total Liabilities and Net Position	\$ 108,161

The accompanying Notes to the Basic Financial Statements are an integral part of this statement.

Exhibit B-5

PEOPLE'S PREPARATORY CHARTER SCHOOL Statement of Revenues, Expenses, and Changes in Fund Net Assets Proprietary Fund For the Fiscal Year June 30, 2022

	roprietary Fund Food Services
Local Sources	
Other Grants	\$846
PEBT 22	628
PEBT	614
EM Schools	32,654
Total Operating Revenues	34,742
OPERATING EXPENSES	
Salaries, wages and employee benefits	(50,000)
Supplies, Materials & Other	(289,483)
Rent and Overhead	(45,841)
Total Operating Expenses	(385,324)
Income (Loss) From Operations	(350,582)
Nonoperating Revenues	
State Sources	
State Sources	5,350
Federal Sources	
School Breakfast Program	99,829
National School Lunch Program	226,644
National School Snack Program	45,911
Total Nonoperating Revenues	377,734
Net Income (Loss) Before Transfer In	27,152
Transfer from General Fund	
Change in Net Position	27,152
Total Net Position- Beginning of Year	63,420
Total Net Position- End of Year	\$90,572

The accompanying Notes to the Basic Financial Statements are an integral part of this statement.

PEOPLE'S PREPARATORY CHARTER SCHOOL Statement of Cash Flows Proprietary Funds For the Fiscal Year Ended June 30, 2022

CASH FLOWS FROM OPERATING ACTIVITIES Miscellaneous Income \$34,742 Payments to suppliers (385,324) Net cash provided by (used for) operating activities (350,582) CASH FLOWS FROM NONCAPITAL FINANCING ACTIVITIES State and Federal Sources Operating subsidies and transfers to other funds 290,197 Net cash provided by non-capital financing activities 290,197 CASH FLOWS FROM INVESTING ACTIVITIES Net increase (decrease) in cash and cash equivalents (60,385) Cash and cash equivalents - beginning of year 42,896 Cash and cash equivalents - end of year \$ (17,489) Reconciliation of operating income (loss) to net cash provided (used) by operating activities: \$ 27,152 Operating income (loss) Adjustments to reconcile operating income (loss) to net cash provided by (used for) operating activities (Increase) decrease in accounts receivable, net (87,537) Total adjustments (87,537) Net cash provided by (used in) operating activities \$ (60,385)	, and the second	Business-type Activities
Miscellaneous Income \$34,742 Payments to suppliers (385,324) Net cash provided by (used for) operating activities (350,582) CASH FLOWS FROM NONCAPITAL FINANCING ACTIVITIES State and Federal Sources Operating subsidies and transfers to other funds 290,197 Net cash provided by non-capital financing activities 290,197 CASH FLOWS FROM INVESTING ACTIVITIES Net increase (decrease) in cash and cash equivalents (60,385) Cash and cash equivalents - beginning of year 42,896 Cash and cash equivalents - end of year \$ (17,489) Reconciliation of operating income (loss) to net cash provided (used) by operating activities: \$ 27,152 Operating income (loss) Adjustments to reconcile operating income (loss) to net cash provided by (used for) operating activities (Increase) decrease in accounts receivable, net (87,537) Total adjustments		Proprietary Funds
Payments to suppliers Net cash provided by (used for) operating activities CASH FLOWS FROM NONCAPITAL FINANCING ACTIVITIES State and Federal Sources Operating subsidies and transfers to other funds Net cash provided by non-capital financing activities CASH FLOWS FROM INVESTING ACTIVITIES Net increase (decrease) in cash and cash equivalents Cash and cash equivalents - beginning of year Cash and cash equivalents - end of year Reconciliation of operating income (loss) to net cash provided (used) by operating activities: \$ 27,152 Operating income (loss) Adjustments to reconcile operating income (loss) to net cash provided by (used for) operating activities (Increase) decrease in accounts receivable, net (87,537) Total adjustments	CASH FLOWS FROM OPERATING ACTIVITIES	
Net cash provided by (used for) operating activities (350,582) CASH FLOWS FROM NONCAPITAL FINANCING ACTIVITIES State and Federal Sources Operating subsidies and transfers to other funds 290,197 Net cash provided by non-capital financing activities 290,197 CASH FLOWS FROM INVESTING ACTIVITIES Net increase (decrease) in cash and cash equivalents (60,385) Cash and cash equivalents - beginning of year 42,896 Cash and cash equivalents - end of year \$ (17,489) Reconciliation of operating income (loss) to net cash provided (used) by operating activities: \$ 27,152 Operating income (loss) Adjustments to reconcile operating income (loss) to net cash provided by (used for) operating activities (lncrease) decrease in accounts receivable, net (87,537) Total adjustments	Miscellaneous Income	\$34,742
CASH FLOWS FROM NONCAPITAL FINANCING ACTIVITIES State and Federal Sources Operating subsidies and transfers to other funds	Payments to suppliers	(385,324)
State and Federal Sources Operating subsidies and transfers to other funds Net cash provided by non-capital financing activities CASH FLOWS FROM INVESTING ACTIVITIES Net increase (decrease) in cash and cash equivalents Cash and cash equivalents - beginning of year Cash and cash equivalents - end of year Reconciliation of operating income (loss) to net cash provided (used) by operating activities: Operating income (loss) Adjustments to reconcile operating income (loss) to net cash provided by (used for) operating activities (lncrease) decrease in accounts receivable, net Total adjustments (87,537)	Net cash provided by (used for) operating activities	(350,582)
Operating subsidies and transfers to other funds Net cash provided by non-capital financing activities CASH FLOWS FROM INVESTING ACTIVITIES Net increase (decrease) in cash and cash equivalents Cash and cash equivalents - beginning of year Cash and cash equivalents - end of year Reconciliation of operating income (loss) to net cash provided (used) by operating activities: Operating income (loss) Adjustments to reconcile operating income (loss) to net cash provided by (used for) operating activities (Increase) decrease in accounts receivable, net Total adjustments (87,537)	CASH FLOWS FROM NONCAPITAL FINANCING ACTIVITIES	
Net cash provided by non-capital financing activities CASH FLOWS FROM INVESTING ACTIVITIES Net increase (decrease) in cash and cash equivalents Cash and cash equivalents - beginning of year Cash and cash equivalents - end of year Reconciliation of operating income (loss) to net cash provided (used) by operating activities: Operating income (loss) Adjustments to reconcile operating income (loss) to net cash provided by (used for) operating activities (Increase) decrease in accounts receivable, net Total adjustments (87,537)	State and Federal Sources	
CASH FLOWS FROM INVESTING ACTIVITIES Net increase (decrease) in cash and cash equivalents (60,385) Cash and cash equivalents - beginning of year 42,896 Cash and cash equivalents - end of year \$ (17,489) Reconciliation of operating income (loss) to net cash provided (used) by operating activities: \$ 27,152 Operating income (loss) Adjustments to reconcile operating income (loss) to net cash provided by (used for) operating activities (Increase) decrease in accounts receivable, net (87,537) Total adjustments (87,537)	Operating subsidies and transfers to other funds	290,197
Net increase (decrease) in cash and cash equivalents Cash and cash equivalents - beginning of year Cash and cash equivalents - end of year Reconciliation of operating income (loss) to net cash provided (used) by operating activities: Operating income (loss) Adjustments to reconcile operating income (loss) to net cash provided by (used for) operating activities (Increase) decrease in accounts receivable, net Total adjustments (60,385) (17,489)	Net cash provided by non-capital financing activities	290,197
Cash and cash equivalents - beginning of year Cash and cash equivalents - end of year Reconciliation of operating income (loss) to net cash provided (used) by operating activities: Operating income (loss) Adjustments to reconcile operating income (loss) to net cash provided by (used for) operating activities (Increase) decrease in accounts receivable, net Total adjustments (87,537)	CASH FLOWS FROM INVESTING ACTIVITIES	
Cash and cash equivalents - end of year \$ (17,489) Reconciliation of operating income (loss) to net cash provided (used) by operating activities: \$ 27,152 Operating income (loss) Adjustments to reconcile operating income (loss) to net cash provided by (used for) operating activities (Increase) decrease in accounts receivable, net (87,537) Total adjustments (87,537)	Net increase (decrease) in cash and cash equivalents	(60,385)
Reconciliation of operating income (loss) to net cash provided (used) by operating activities: \$ 27,152 Operating income (loss) Adjustments to reconcile operating income (loss) to net cash provided by (used for) operating activities (Increase) decrease in accounts receivable, net (87,537) Total adjustments (87,537)	Cash and cash equivalents - beginning of year	42,896
(used) by operating activities:\$ 27,152Operating income (loss)4Adjustments to reconcile operating income (loss) to net cash provided by (used for) operating activities(87,537)(Increase) decrease in accounts receivable, net(87,537)Total adjustments(87,537)	Cash and cash equivalents - end of year	\$ (17,489)
Operating income (loss) Adjustments to reconcile operating income (loss) to net cash provided by (used for) operating activities (Increase) decrease in accounts receivable, net (87,537) Total adjustments (87,537)	Reconciliation of operating income (loss) to net cash provided	
Adjustments to reconcile operating income (loss) to net cash provided by (used for) operating activities (Increase) decrease in accounts receivable, net (87,537) Total adjustments (87,537)	(used) by operating activities:	\$ 27,152
(used for) operating activities(87,537)(Increase) decrease in accounts receivable, net(87,537)Total adjustments(87,537)	Operating income (loss)	
(Increase) decrease in accounts receivable, net Total adjustments (87,537)		
Total adjustments (87,537)		(87,537)
·		
	Net cash provided by (used in) operating activities	\$ (60,385)

The accompanying Notes to the Basic Financial Statements are an integral part of this statement.



Exhibit B-7

PEOPLE'S PREPARATORY CHARTER SCHOOL Statement of Fiduciary Net Position Fiduciary Funds As of June 30, 2022

NOT APPLICABLE

Exhibit B-8

PEOPLE'S PREPARATORY CHARTER SCHOOL Statement of Changes in Fiduciary Net Assets Fiduciary Funds For the Fiscal Year Ended June 30, 2022

NOT APPLICABLE



1. <u>DESCRIPTION OF THE CHARTER SCHOOL AND REPORTING ENTITY</u>

People's Preparatory Charter School ("Charter School") is an instrumentality of the State of New Jersey, established to function as an education institution. The Board of Trustees (the 'Board") consists of appointed officials and are responsible for the fiscal control of the Charter School. A director is appointed by the Board and is the administrative control of the Charter School.

A reporting entity is comprised primary government, component units and other organizations that are included to insure that the financial statements of the Charter School are not misleading. The primary government consists of all funds, departments, boards and agencies that are not legally separate from the Charter School. For the Charter School, this includes general operations, food service and student related activities for the Charter School.

The primary criterion for including activities within the Charter School's reporting entity, as set forth in Section 2100 of the GASB Codification of Governmental Accounting and Financial Reporting Standards, is the degree of oversight responsibility maintained by the Charter School. Oversight responsibility includes financial interdependency, section of governing authority, designation of management, ability to significantly influence operations and accountability for fiscal matters. The combined financial statements include all funds of the Charter School over which the Board exercises operating control. There were no additional entities required to be included in the reporting entity under the criteria as described above, in the current fiscal year. Furthermore, the Charter School is not includable in any other reporting entity on the basis of such criteria.

2. SUMMARY OF SIGNIFICANT ACCOUNTING POLICIES

This summary of significant accounting policies of the Charter School is presented to assist in understanding the Charter School's financial statements and notes are a representation of the Charter School's management, who is responsible for their integrity and objectivity. These accounting policies conform to generally accepted accounting principles in the United States as applied to governmental units and have been consistently applied in the preparation of these financial statements.

The financial statements of the Charter School have been prepared in conformity with generally accepted accounting principles (GAAP) as applied to governmental units. GASB is the accepted standard-setting body for establishing governmental accounting and financial reporting principles.

A. Basis of Presentation

The Charter School's basic financial statements consists of government-wide statements, including a statement of net assets and a statement of activities, and fund financial statements that provide a more detailed level of financial information.

2. **SUMMARY OF SIGNIFICANT ACCOUNTING POLICIES (continued)**

The statement of net position and the statement of activities display information about the Charter School as a whole. These statements include the financial activities of the primary government, except for fiduciary funds.

Government-Wide Statements

The statement of net position presents the financial condition of the governmental activities of the Charter School at fiscal year-end. The statement of activities presents a comparison between direct expenses and program revenues for each program or function of the Charter School's governmental activities. Direct expenses are those that are specifically associated with a service, program or department and therefore clearly identifiable to a particular function. Program revenues include charges paid by the recipient of the goods or services offered by the program, grants and contributions that are restricted to meeting the operational or capital requirements of a particular program. Revenues that are not classified as program revenues are presented as general revenues of the Charter School, with certain limited expectations. The comparison of direct expenses with program revenues identifies the extent to which each governmental function is self-financing or draws from the general revenues of the Charter School.

Fund Financial Statements

During the fiscal year, the Charter School segregates transactions related to certain Charter School functions or activities in separate funds in order to aid financial management and to demonstrate legal compliance.

Fund financial statements are designed to present financial information of the Charter School at this more detailed level. The focus of governmental and enterprise fund financial statements is on major funds. Each major fund is presented in a separate column.

B. Fund Accounting

The Charter School uses funds to maintain its financial records during the fiscal year. A fund is defined as a fiscal and accounting entity with a self-balancing set of accounts.

Governmental Funds

Government funds are those through which most governmental functions typically are financed. Governmental fund reporting focuses on the sources, uses and balances of current financial resources. Expendable assets are assigned to the various governmental funds according to the purposes for which they may or must be used. Current liabilities are assigned to the fund from which they will be paid. The difference between governmental fund assets and liabilities is reported as fund balance. The following are the Charter School's major governmental funds:

2. **SUMMARY OF SIGNIFICANT ACCOUNTING POLICIES (continued)**

<u>General Fund</u> - The General Fund is the general operating fund of the Charter School. It is used to account for all financial resources except those required to be accounted for in another fund. Included are certain expenditures for vehicles and movable instructional or noninstructional equipment that are classified in the Capital Outlay subfund.

As required by the New Jersey State Department of Education, the Charter School included budgeted capital outlay in this fund. Generally accepted accounting principles as they pertain to governmental entities state that General Fund resources may be used to directly finance capital outlays for long-lived improvements as long as the resources in such cases are derived exclusively from unrestricted revenues.

Resources for budgeted capital outlay purposes are normally derived from State of New Jersey Aid, district taxes and appropriated fund balance. Expenditures are those that result in the acquisition of or additions to fixed assets for land, existing buildings, improvements of grounds, construction of buildings, additions to or remodeling of buildings that the purchase of built-in equipment. These resources can be transferred from and to Current Expense by board resolution.

<u>Special Revenue Fund</u> - The Special Revenue Fund is used to account for the proceeds of specific revenue from State and Federal Government, (other than major capital projects, Debt Service of the Enterprise Funds) and local appropriations that are legally restricted to expenditures for specified purposes.

Proprietary Funds

The focus of Proprietary Fund measurement is upon determination of net income, financial position and cash flows. The generally accepted accounting principles applicable are those similar to businesses in the private sector. The following is a description of the proprietary fund of the Charter School:

Enterprise Fund - The Enterprise Fund is utilized to account for operations that were financed and operated in a manner similar to private business enterprises - where the intent of the Charter School is that the costs (i.e. expenses including depreciation and indirect costs) of providing goods or services to the students on a continuing education basis be financed or recovered primarily through user charges; or, where the Charter School has decided that periodic determination of revenues earned, expenses incurred, and/or net income is appropriate for capital maintenance, public policy, management control, accountability or other purposes.

All proprietary funds are accounted for on a cost of services or "capital maintenance" measurement focus. This means that all assets and all liabilities, whether current or noncurrent, associated with their activity are included on their balance sheets. Their reported fund equity (net position) is segregated into invested in capital assets net of related debt and unrestricted net position, if

2. <u>SUMMARY OF SIGNIFICANT ACCOUNTING POLICIES (continued)</u>

applicable. Proprietary fund type operating statements present increases (revenues) and decreases (expenses) in net total position.

Depreciation of fixed assets used by proprietary funds is charged as an expense against their operations.

Fiduciary Funds

Fiduciary Funds are used to account for assets held by the Charter School in a trustee capacity or as an agent for individuals, private organizations, other governments and/or other funds. As of June 30, 2022, there was no Fiduciary Fund due to the adoption of GASB Statement No. 84, Fiduciary Activities.

C. Measurement Focus and Basis of Accounting

Measurement focus is a term used to describe "which" transactions are recorded within the various financial statements. **Basis of accounting** refers to "when" transactions are recorded regardless of the measurement focus applied.

Measurement Focus

On the government-wide statements of net position and the statement of activities, both governmental and business-like activities are presented using the economic resources measurement focus. The accounting and financial reporting treatment applied to a fund is determined by its measurement focus. All governmental funds and expendable trust funds are accounted for using a current financial resources measurement focus. With this measurement focus, only current assets and current liabilities generally are included on the balance sheet.

Operating statement of these funds present increases (i.e., revenues and other financing sources), and decreases (i.e. Expenditures and other finances uses) during a given period. These funds use fund balance as their measure of available spendable financial resources at the end of the period.

All proprietary funds are accounted for on a flow economic resources measurement focus. With this measurement focus, the accounting adjectives are the determination of operating income, changes in net position (or cost recovery). financial position, and cash flow. All assets and all liabilities, whether current or non-current, associated with their activities are included on the balance sheet. Fund equity (i.e., net total assets) is classified as net position.

2. <u>SUMMARY OF SIGNIFICANT ACCOUNTING POLICIES (continued)</u>

Basis of Accounting

In the government wide statement of net position and statements of activities. both governmental and business like activities are presented using the accrual basis of accounting. Under the accrual basis of accounting revenues are recognized when earned and expenses are recognized when the liability, resulting from exchange and exchange like transactions, is incurred (i.e. the exchange takes place).

In the fund financial statements, governmental fund and agency funds are presented on the modified accrual basis of accounting. Under the modified accrual basis of accounting. revenues are recognized when they become both measurable and available. "Measurable" means the amount of the transaction can be determine and "available" means collectible with the current period or soon enough thereafter to be used to pay liabilities of the current period. State equalization monies are recognized as revenue during the period in which they are appropriated. A one-year availability period is used for revenue recognition for all other governmental funds revenues.

D. Budgets/Budgetary Control

Annual appropriated budgets are prepared in the spring of each year for the general and special revenue funds. The budgets are submitted to the county office for approval. Budgets are prepared using the modified accrual basis of accounting, except for the special revenue fund as described later. The legal level of budgetary control is established at line item accounts within each fund. Line item accounts are defined as the lowest (most specific) level of detail as established pursuant to the minimum chart of accounts referenced in N.J.A.C. 6:20-2A.2(m)1. Transfers of appropriations may be made by School Board resolution at any time during the fiscal year subject to the limitation of P.L 2004 c73 (S 1701).

Formal budgetary integration into the accounting system is employed as a management control device during the year. For governmental funds, there are no substantial differences between the budgetary basis of accounting and accounting principles generally accepted in the United States of America (GAAP) with the exception of the legally mandated revenue recognition of the last state aid payment for budgetary purposes only and the special revenue fund as noted below. Encumbrance accounting is also employed as an extension of formal budgetary integration in the governmental fund types. Unencumbered appropriations lapse at fiscal year end.

The accounting records of the special revenue fund are maintained on the grant accounting budgetary basis. The grant accounting budgetary basis differs from GAAP in that the grant accounting budgetary basis recognizes encumbrances as expenditures and also recognizes the related revenues, whereas the GAAP basis does not. Sufficient supplemental records are maintained to allow for the presentation of GAAP basis financial reports.

2. <u>SUMMARY OF SIGNIFICANT ACCOUNTING POLICIES (continued)</u>

Exhibit C-3 represents a reconciliation of the General Fund revenues and Special Revenue Fund revenues and expenditures from the budgetary basis of accounting as presented in the Budgetary Comparison Schedule - General Fund and Special Revenue Fund to the GAAP basis of accounting as presented in Exhibit B-2.

E. <u>Budgets/Budgetary Control</u>

Annual appropriated budgets are prepared in the spring of each year for the general and special revenue funds. The budgets are submitted to the county office for approval. Budgets are prepared using the modified accrual basis of accounting, except for the special revenue fund as described later. The legal level of budgetary control is established at line item accounts within each fund. Line item accounts are defined as the lowest (most specific) level of detail as established pursuant to the minimum chart of accounts referenced in N.J.A.C. 6:20-2A.2(m)1. Transfers of appropriations may be made by School Board resolution at any time during the fiscal year subject to the limitation of P.L 2004 c73 (S 1701).

Formal budgetary integration into the accounting system is employed as a management control device during the year. For governmental funds, there are no substantial differences between the budgetary basis of accounting and accounting principles generally accepted in the United States of America (GAAP) with the exception of the legally mandated revenue recognition of the last state aid payment for budgetary purposes only and the special revenue fund as noted below. Encumbrance accounting is also employed as an extension of formal budgetary integration in the governmental fund types. Unencumbered appropriations lapse at fiscal year end.

The accounting records of the special revenue fund are maintained on the grant accounting budgetary basis. The grant accounting budgetary basis differs from GAAP in that the grant accounting budgetary basis recognizes encumbrances as expenditures and also recognizes the related revenues, whereas the GAAP basis does not. Sufficient supplemental records are maintained to allow for the presentation of GAAP basis financial reports.

Exhibit C-3 represents a reconciliation of the General Fund revenues and Special Revenue Fund revenues and expenditures from the budgetary basis of accounting as presented in the Budgetary Comparison Schedule - General Fund and Special Revenue Fund to the GAAP basis of accounting as presented in Exhibit B-2.

F. Encumbrances

Under encumbrance accounting purchase orders, contracts and other commitments for the expenditure of resources are recorded to reserve a portion of the applicable appropriation. Open encumbrances in governmental funds, other than the special revenue fund, are reported as

2. **SUMMARY OF SIGNIFICANT ACCOUNTING POLICIES (continued)**

reservations of fund balances at fiscal year end as they do not constitute expenditures or liabilities but rather commitments related to unperformed contracts for goods and services.

Open encumbrances in the special revenue fund, for which the Charter School has received advances, are reflected in the balance sheet as deferred revenues at fiscal year end. There were \$0 of encumbrances at June 30, 2022. The encumbered appropriation authority carries over into the next fiscal year. An entry will be made at the beginning of the next fiscal year to increase the appropriation reflected in the certified budget by the outstanding encumbrance amount as of the current fiscal year end.

G. Cash, Cash Equivalents and Investments

Cash and cash equivalents include petty cash, cash in banks and all highly liquid investments with a maturity of three months or less at the time of purchase and are stated at cost plus accrued interest. U.S. Treasury and agency obligations and certificates of deposit with maturities of one year or less when purchased are stated at cost. All other investments are stated at fair value.

New Jersey Charter Schools are limited as to the types of investments and types of financial institutions they may invest in. New Jersey statute 18A:20-37 provides a list of permissible investments that may be purchased by New Jersey Charter Schools.

Additionally, the Charter School has adopted a cash management plan that requires it to deposit public funds in public depositories protected from loss under the provisions of the Governmental Unit Deposit Protection Act ("GUDPA"). GUDPA was enacted in 1970 to protect Governmental Units from a loss of funds on deposit with a failed banking institution in New Jersey.

N.J.S.A. 17:9-41 et. seq. establishes the requirements for the security of deposits of governmental units. The statute requires that no governmental unit shall deposit public funds in a public depository unless such funds are secured in accordance with the Act. Public depositories include Savings and Loan institutions, banks (both state and national banks) and savings banks, the deposits

of which are federally insured. All public depositories must pledge collateral, having a market value at least equal to five percent of the average daily balance of collected public funds, to secure the deposits of Governmental Units. If a public depository fails, the collateral it has pledged, plus the collateral of all other public depositories, is available to pay the full amount of their deposits to the Governmental Units.

2. <u>SUMMARY OF SIGNIFICANT ACCOUNTING POLICIES (continued)</u>

H. Inventories and Prepaid Expenses

Inventories and prepaid expenses, which benefit future periods, other than those recorded in the enterprise fund are recorded as an expenditure during the year of purchase.

Inventories in the Proprietary Funds are valued at cost, which approximates market, using the first-in-first-out (FIFO) method.

I. Short-Term Interfund Receivables/Payables

Short-term interfund receivables/payables represent amounts that are owed, other than charges for goods or services rendered to/from a particular fund in the Charter School and that are due within one year.

J. Capital Assets

General Fund capital assets result from expenditures in the governmental funds. These assets are reported in the governmental activities column of the government-wide statement of net position but are not reported in the fund financial statements.

All capital assets are capitalized at cost (or estimated historical cost) and updated for additions and retirements during the year. Donated fixed assets are recorded at their fair market value as of the date received. The Charter School maintains a capitalization threshold of \$2,000. Improvements are capitalized; the costs of normal maintenance and repairs that do not add to the value of the asset or materially extend an asset's life are not.

All reported capital assets except for land are depreciated. Improvements are depreciated over the remaining useful lives of the related capital assets. Depreciation is computed using the straight-line method over the following useful lives:

Description of Capital Cost	<u>Estimated Lives (Years)</u>
-	
Right-of-Use Assets	*
Furniture and Equipment	7
*Shorter of Useful Life or Lease Term	

2. <u>SUMMARY OF SIGNIFICANT ACCOUNTING POLICIES (continued)</u>

K. Accrued Liabilities and Long-Term Obligations

All payables, accrued liabilities and long-term obligations are reported in the government-wide financial statements. In general, payables and accrued liabilities those, once incurred, are paid in a timely manner and in full from current financial resources are reported as obligations of the governmental funds. However, the noncurrent portion of compensated absences and mortgage payable that will be paid from governmental funds are reported as a liability in the fund financial statements only to the extent that they are normally expected to be paid with expendable, available financial resources.

L. Net Position/Fund Balance

School-Wide Statements

In the school-wide statements, there are three classes of net position:

- Invested in Capital Assets consists of net capital assets (cost less accumulated depreciation) reduced by outstanding balances of related debt obligations from the acquisition, construction or improvement of those assets. Deferred outflows of resources and deferred inflows of resources attributable to the acquisition, construction or improvement of those assets or related debt also should be included. Also included in invested in capital assets are amounts the Charter School prepaid in advance of the work performed.
- Restricted Net Position reports net position when constraints placed on the residual
 amount of noncapital assets are either externally imposed by creditors (such as through
 debt covenants), grantors, contributors, or laws or regulations of other governments, or
 imposed by law through constitutional provisions or enabling legislation.
- Unrestricted Net Position any portion of net position not already classified as either net invested in capital assets or net position - restricted is classified as net position – unrestricted, which includes deferred inflows and outflows

2. **SUMMARY OF SIGNIFICANT ACCOUNTING POLICIES (continued)**

Fund Balance and Equity

The Charter School follows GASB Statement No. 54, Fund Balance Reporting and Governmental Fund Type Definitions ("GASB 54"), in establishing fund balance classifications that comprise a hierarchy based primarily on the extent to which government is bound to observe constraints imposed upon the use of resources reported in governmental funds. Under GASB 54, fund balances in the governmental funds' financial statements are reported under the modified accrual basis of accounting and classified into the following five categories, as defined below:

- 1. Nonspendable includes amounts that cannot be spent because they either (a) not in spendable form or (b) legally or contractually required to be maintained intact. Assets included in this fund balance category include prepaid assets, inventories, long-term receivables, and corpus of any permanent funds.
- 2. Restricted includes amounts that can be spent only for the specific purposes stipulated by constitution, external resource providers, or through enabling legislation.
- 3. Committed includes amounts that can be used only for the specific purposes determined by a formal action of the government's highest level of decision-making authority.
- 4. Assigned amounts intended to be used by the government for specific purposes but do not meet the criteria to be classified as restricted or committed.
- 5. Unassigned includes all spendable amounts not contained in the other classifications.

When both restricted and unrestricted resources are available for use, it is the Charter School's policy to use restricted resources first, then unrestricted resources as they are needed. For the unrestricted fund balance, the Charter School first spends committed funds, then assigned funds, and finally, unassigned funds.

M. Unearned/Deferred Revenue

Unearned/Deferred revenue in the special revenue fund represents cash that has been received but not yet earned.

N. Fund Equity

Reserves represent those portions of fund equity not available for appropriation for expenditure or legally segregated for a specific future use. Designated fund balances represent plans for future use of financial resources.

2. <u>SUMMARY OF SIGNIFICANT ACCOUNTING POLICIES (continued)</u>

O. <u>Use of Estimates</u>

The preparation of financial statements in conformity with generally accepted accounting principles require management to make estimates and assumptions that affect reported amounts and disclosures. Actual results could differ from those estimates.

P. On-Behalf Payments

Revenues and expenditures of the General Fund include payment made by the state of New Jersey for Pension and social security contributions for certified teacher members of the New Jersey Teachers Pension and Annuity Fund. The amounts are not required to be included in the Charter School's annual budget.

Q. <u>Deferred Outflows/Inflows</u>

Deferred amounts on net pension liability are reported in the school-wide statement of net position and result from: (I) differences between expected and actual experience; (2) changes in assumptions; (3) net difference between projected and actual investment earnings on pension plan investments; (4) changes in proportion and differences between employer contributions and proportionate share of contributions; and (5) contributions made subsequent to the measurement date. These amounts are deferred and amortized over future years.

In addition to liabilities, the statement of net position will sometimes report a separate section for deferred inflows of resources. This separate financial statement element, deferred inflows of resources, represents an acquisition of net position that applies to a future period(s) and so will not be recognized as an inflow of resources (revenue) until that time. The School has one type which arise only under the accrual basis of accounting that qualify for reporting in this category. The item that qualifies for reporting in this category is the deferred amounts on net pension liability. Deferred amounts on net pension liability are reported in the school-wide statement of net position and result from: (I) differences between expected and actual experience; (2) changes in assumptions; (3) net difference between projected and actual investment earnings on pension plan investments; and (4) changes in proportion and differences between employer contributions and proportionate share of contributions. These amounts are deferred and amortized over future years.

R. Compensated Absences

The Charter School accounts for compensated absences (e.g., unused vacation, sick leave) as directed by Governmental Accounting Standards Board Statement No. 16 (GASB 16), "Accounting for Compensated Absences". A liability for compensated absences attributable to services already rendered and not contingent on a specific event that is outside the control of the employer and employee is accrued as employees earn the rights to the benefits.

2. SUMMARY OF SIGNIFICANT ACCOUNTING POLICIES (continued)

Charter School employees are granted varying amounts of vacation and sick leave in accordance with the Charter School's personnel policy. The Charter School's policy permits employees to accumulate unused sick and personal days and carry forward the full amount to subsequent years. Upon termination or upon retirement, employees are currently not paid for accrued vacation or unused sick and personal days.

As of June 30, 2022, Charter School-wide compensated absences amounted to \$-0-.

S. Fair Value of Financial Instruments

The Charter School follows the accounting and disclosure standards pertaining to GASB No. 72, Fair Value Measurement and Application, for qualifying assets and liabilities. Fair value is defined as the price that the Charter School would receive upon selling an asset or pay to settle a liability in an orderly transaction between market participants at the measurement date.

The Charter School uses a framework for measuring fair value that includes a hierarchy that categorizes and prioritizes the sources used to measure and disclose fair value. This hierarchy is broken down into three levels based on inputs that market participants would use in valuing the financial instruments based on market data obtained from sources independent of the Charter School. Inputs refer broadly to the assumptions that market participants would use in pricing the financial instrument, including assumptions about risk. Inputs may be observable or unobservable. Observable inputs are inputs that are developed using market data, such as publicly available information about actual events or transactions, and which reflect the assumptions that market participants would use when pricing an asset or liability. Unobservable inputs are inputs for which market data are not available and that are developed using the best information available about the assumptions that market participants would use when pricing an asset or liability.

The three-tier hierarchy of inputs is summarized in the three broad levels as follows:

- **Level 1** Inputs that reflect unadjusted quoted prices in active markets for identical assets at the measurement date.
- **Level 2** Inputs other than quoted prices that are observable for the asset either directly or indirectly, including inputs in markets that are not considered to be active.
- **Level 3** Inputs that are unobservable and which require significant judgment or estimation.

An asset or liability's level within the framework is based upon the lowest level of any input that is significant to the fair value measurement.

2. <u>SUMMARY OF SIGNIFICANT ACCOUNTING POLICIES (continued)</u>

T. Adoption of New Accounting Standard

GASB 84: Fiduciary Activities

During fiscal year 2021, the Charter School adopted GASB Statement No. 84, Fiduciary Activities (GASB 84). GASB 84 enhances the identification of fiduciary activities for accounting and financial reporting purposes and how those activities should be reported. Specifically, GASB 84 establishes criteria for identifying fiduciary activities of all state and local governments. The focus of the criteria generally is on (1) whether a government is controlling the assets of the fiduciary activity and (2) the beneficiaries with whom a fiduciary relationship exists. As part of the adoption, the Charter School no longer considers activities in the Unemployment Fund Account, Payroll Agency Fund and Student activities as fiduciary activities applicable under GASB 84. As a result, the Charter School no longer presents a Statement of Fiduciary Net Position, and records payroll deductions and withholdings payable, unemployment activities in the General Fund in the Governmental Fund financial statements. Student activities are recorded in the Special Revenue Fund in the Governmental Fund financial statements.

In Fiscal Year 2022, the People's Preparatory Charter School implemented the following GASB Standard:

GASB 87: Leases

During fiscal year 2022, the Charter School adopted GASB Statement No. 87, Leases (GASB 87), which requires the Charter School to recognize intangible right-to-use lease assets and lease liabilities for its lessee agreements. The adoption of this GASB did not impact the Charter School's beginning net position for the fiscal year ended June 30, 2022.

The Charter School accounts for any lease with a term greater than one year in accordance with GASB 87. The lease terms are defined as the noncancellable period of any lease, plus any options to extend under such leases, when management is reasonably certain those options will be exercised. Accordingly, the net present value of the estimated future minimum payments are reflected as a right-to-use lease asset and lease liability. The right-to- use lease assets will be recognized on a straight-line basis over the lesser of the life of the asset or the remaining lease period.

3. CASH, CASH EQUIVALENTS AND INVESTMENTS

Custodial Credit Risk Related to Deposits - Custodial credit risk is the risk that, in the event of a bank failure, the Charter School's deposits might not be recovered. Although the Charter School does not have a formal policy regarding custodial credit risk, N.J.S.A. 17:9-41 et seq. requires that

3. CASH, CASH EQUIVALENTS AND INVESTMENTS (continued)

governmental units shall deposit public funds in public depositories protected from loss under the provisions of the Governmental Unit Deposit Protection Act (GUDPA). Under the Act, the first \$250,000 of governmental deposits in each insured depository is protected by the Federal Deposit Insurance Corporation (FDIC). Public funds owned by the Charter School in excess of FDIC insured amounts are protected by GUDPA. However, GUDPA does not protect intermingled agency funds such as salary withholdings, and student activity funds, or funds that may pass to the Charter School relative to the happening of a future condition. Such funds are classified as uninsured and uncollateralized. As of June 30, 2022, the Charter School's cash balance was insured for \$250,000 by the FDIC and the remaining balance was subject to the provisions of the GUDPA.

The Board is permitted to invest public funds in accordance with the types of securities authorized by N.J.S.A. 18A:20-37. Examples of the allowable investments are bonds or other obligations of the United States or obligations guaranteed by the United States of America, Government Money Market Mutual Funds, bonds or other obligations of the Charter School or bonds or other obligations of the local unit or units within which the Charter School is located, Local Government investment pools, and agreements or the repurchase of fully collateralized securities, if transacted in accordance with the above statute.

As of June 30, 2022, the Charter School had no investments.

4. PENSION PLANS

<u>Description of Plans</u> - Substantially all of the employees of the School are covered by either the Public Employee's Retirement System or the Teacher's Pension and Annuity Fund (both of which are contributory defined benefits plans). Both were established by state statute and are administered by the New Jersey Division of Pension and Benefit (Division). According to the State of New Jersey Administrative Code, all obligations of both Systems will be assumed by the State of New Jersey should the Systems terminate. The Division issues a publicly available financial report that includes the financial statements and required supplementary information for the Public Employees Retirements System and the Teacher's Pension and Annuity Fund. These reports may be obtained by writing to the Division of Pensions and Benefits, PO Box 295, Trenton, New Jersey, 08625.

<u>Teachers' Pension and Annuity Fund (TPAF)</u> - The Teachers' Pension and Annuity Fund was established as of January 1,1955, under the provisions of N.J.S.A. 18A:66 to provide coverage including post-retirements health care to substantially all full time certified teachers or professional staff of the public school systems in the State.

The Teachers' Pension and Annuity Fund is considered a cost-sharing multiple-employer plan with a special funding situation, as under current statute, all employer contributions are made by the State of New Jersey on behalf of the School and the systems other related non-contributing employers.

4. PENSION PLANS (continued)

Membership is mandatory for substantially all teachers or members of the professional staff certified by the State Board of Examiners, and employees of the Department of Education who have titles that are unclassified, professional and certified.

<u>Public Employees' Retirement System (PERS)</u> - The public Employees' Retirement Systems (PERS) was established as of January 1, 1955 under the provisions of N.J.S.A. 43:15A to provide coverage including post-retirement health care to substantially all full time employees of the State or any county municipality, School, or public agency provided the employee is not a member of another state-administered retirement system.

The public Employees' Retirement System is a cost-sharing multiple-employer plan. Membership is mandatory for substantially all full time employees of the State of New Jersey or any county, municipality, School, or public agency, provided the employee is not required to be a member of another state administered retirement system or other state or local jurisdiction.

<u>Defined Contribution Retirement Program (DCRP)</u> - The Defined Contribution Retirement Program (DCRP) was established under the provision of Chapter 92, P.L. 2007 and Chapter 103, P.L. 2007 to provide coverage to elected and certain appointed officials, effective July 1, 2007. Membership is mandatory for such individuals with vesting occurring after one year of membership.

<u>Vesting and Benefit Provisions</u> - The vesting and benefit provisions for PERS are set by N.J.S.A 43:15a and 43:03B and N.J.S.A. 18A: for TPAF. All benefits vest after eight to ten years of service, except for medical benefits that vest after 25 years of service. Retirements benefits for age and service are available at age 55 and are generally determine to be 1/55 of the final average salary for each year of service credit as defined.

Final average salary equals the average salary for the final three years of service prior to retirement (or highest three years' compensation if other than the final three years). Members may seek early retirement after achieving 25 years of service credit or they may elect deferred retirement after achieving eight to ten years of service in which case benefits would begin the first day of the month after the member attains normal retirement age.

The TPAF and PERS provides for specified medical benefits for member who retire after achieving 25 years of qualified service, as defined, or under the disability provisions of the System.

Members are always fully vested for their own contributions and, after three years of service credit, become vested for 2% of related interest earned on the contributions. In the case of death before retirement, members' beneficiaries are entitled to full interest credited to the member's accounts.

<u>Significant Legislation</u> - Effective June 28, 2011, P.L. 2011, c. 78 enacted certain changes in the operations and benefit provisions of the TPAF and the PERS systems.

4. PENSION PLANS (continued)

<u>Pension Plan Design Changes</u> - Effective June 28, 2011, P.L. 2011, c. 78, new members of TPAF and PERS, hired on or after June 28, 2011, will need 30 years of creditable service and have attained the age of 65 for receipt of the early retirement benefit without a reduction of 1/4 of 1% for receipt of the early retirement benefit without a reduction of 1/4 of 1% for each month that the member is under age 65. New members will be eligible for a service retirement benefit at age 65.

Funding Changes - Under the new legislation, the methodology for calculating the unfunded accrued liability payment portion of the employer's annual pension contribution to the PERS, and TPAF. The unfunded actuarial accrued liability (UAAL) will be amortized for each plan over an openended 30 year period and paid in level dollars. Beginning with the July 1, 2019 actuarial valuation (July 1, 2019 for PERS), the UAAL will be amortized over a closed 30 year period until the remaining period reaches 20, when the amortization period will revert to an open-ended 20 year period.

COLA Suspension

The payment of automatic cost-of-living adjustment to current and future retirees and beneficiaries are suspended until reactivated as permitted by this law.

Contribution Requirements

The contribution policy is set by N.J.S.A. 43:15A and N.J.S.A. 18:66, and requires contributions by active members and contributing employers. Plan member and employer contributions may be amended by State of New Jersey legislation.

Effective June 28, 2011, P.L. 2001, c. 78 provides for increases in the employee contribution rates: from 5.5% to 6.5% plus an additional 1% phased-in over 7 years beginning in the first year, meaning after 12 months, after the law's effective date for TPAF and PERS.

Employers are required to contribute at an actuarially determined rate in both TPAF and PERS. The actuarially determined contribution includes funding for cost-of-living adjustments, non-contributory death benefits, and post-retirement medical premiums. Under current statute the School is a non-contributing employer of TPAF (i.e., the State of New Jersey makes the employer contribution on behalf of public school districts and Schools).

Annual Pension Costs (APC)

Per the requirements of GASB Statement No. 27 for the year ended June 30, 2011 for TPAF, which is a cost sharing plan with special funding situations, annual pension cost differs from the annual required contribution. For PERS, which is a cost sharing multi-employer defined benefit pension plan, the annual pension cost equals contributions made. TPAF employer contributions are made

4. PENSION PLANS (continued)

annually by the State of New Jersey to the pension system on behalf of the Board. PERS employer contributions are made annually by the Board to the pension system in accordance with Chapter 114, P.L. 1997. In the DCRP, which is a defined contribution plan, member contributions are matched by a 3% employer contribution.

The School's contribution to PERS for the year ended June 30, 2022 was \$342,829.

In accordance with N.J.S.A 18A:66-66 the School recorded as revenue for the year ended June 30, 2022 for the employer's share of social security contributions for TPAF members, as calculated on their base salaries in the amount of \$115,879. Also the State paid \$792,429 into the TPAF pension representing on-behalf employer's portion of the TPAF Pension System Contributions, TPAF Post-Retirement Medical Benefits Contributions and TPAF Long Term Disability Insurance Premium Contributions for the School. These amounts have been included in the school wide financial statements and the fund financial statements as a revenue and expenditure in accordance with GASB No. 24.

5. <u>PENSION PLANS – GASB 68 DISCLOSURES</u>

Teachers' Pension and Annuity Fund (TPAF)

Summary of Significant Accounting Policies

For purposes of measuring the net pension liability, deferred outflows of resources and deferred inflows of resources related to pensions, and pension expense, information about the fiduciary net position of the Teachers' Pension and Annuity Fund (TPAF) and additions to/deductions from the TPAF's fiduciary net position have been determined on the same basis as they are reported by the TPAF. For this purpose, benefit payments (including refunds of employee contributions) are recognized when due and payable in accordance with the benefit terms. Investments are reported at fair value.

Pension Liabilities, Pension Expense, and Deferred Outflows of Resources and Deferred Inflows of Resources Related to Pension

The employer contributions for the Charter School are legally required to be funded by the State in accordance with N.J.S.A 18:66-33. Therefore, the Charter School (employer) is considered to be in a special funding situation as defined by GASB Statement No. 68 and the State is treated as a non-employer contributing entity. Since the Charter School (employer) does not contribute directly to the plan (except for employer specific financed amounts), there is no net pension liability or deferred outflows or inflows to report in the financial statements of the Charter School. However, the state's portion of the net pension liability that was associated with the Charter School was \$7,807,378 as measured on June 30, 2021 and \$11,204,510 as measured on June 30, 2020.

5. PENSION PLANS – GASB 68 DISCLOSURES (continued)

For the year ended June 30, 2022, the Charter School recognized pension expense of \$183,711 and revenue of \$183,711 for support provided by the State. The measurement period for the pension expense and revenue reported in the Charter School's financial statements (A-2) at June 30, 2022 is based upon changes in the collective net pension liability with a measurement period of June 30, 2021 through June 30, 2020. Accordingly, the pension expense and the related revenue associated with the support provided by the State are based upon the changes in the collective net pension liability between July 1, 2020 and June 30, 2021.

Although the Charter School does not report net pension liability or deferred outflows or inflows related to the TPAF, the following schedule illustrates the collective net pension liability and deferred items and the State's portion of the net pension liability associated with the Charter School. The collective amounts are the total of all New Jersey local governments participating in the TPAF plan.

The collective amounts are the total of all New Jersey local governments participating in the TPAF plan.

	<u>June 30, 2020</u>	<u>June 30, 2021</u>
Collective deferred outflows of resources	\$9,458,881,999	\$6,356,228,800
Collective deferred inflows of resources	\$14,424,322,612	\$27,175,330,929
Collective net pension liability (Non-employer - State of		
New Jersey)	\$ 65,848,796,740	\$48,165,991,182
State's portion of the net pension liability that was		
associated with the Charter School	\$11,204,510	\$7,807,378
State's portion of the net pension liability that was		
associated with the Charter School as a percentage of		
the collective net pension liability	.017016%	.01624%

Actuarial Assumptions

The total pension liability for the June 30, 2021 measurement date was determined by an actuarial valuation as of July 1, 2020, which was rolled forward to June 30, 2021. This actuarial valuation used the following actuarial assumptions, applied to all periods in the measurement:

Inflation (Price): 2.75% Inflation (Wage): 3.25%

Salary Increases: 2011-2026 1.55 - 4.45% based on years of service Salary Increases: Thereafter 2.75 - 5.65% based on years of service

Investment Rate of Return: 7%

5. PENSION PLANS – GASB 68 DISCLOSURES (continued)

Pre-retirement mortality rates were based on the Pub-2010 Teachers Above-Median Income Employee mortality table with a 93.9% adjustment for males and 85.3% adjustment for females, and with future improvement from the base year of 2010 on a generational basis. Postretirement mortality rates were based on the Pub-2010 Teachers Above-Median Income Healthy Retiree mortality table with a 114.7% adjustment for males and 99.6% adjustment for females, and with future improvement from the base year of 2010 on a generational basis. Disability mortality rates were based on the Pub-2010 Non-Safety Disabled Retiree mortality table with a 106.3% adjustment for males and 100.3% adjustment for females, and with future improvement from the base year of 2010 on a generational basis. Mortality improvement is based on Scale MP-2020.

The actuarial assumptions used in the July 1, 2019 valuation were based on the results of an actuarial experience study for the period July 1, 2015 to June 30, 2018.

Long-Term Expected Rate of Return

In accordance with State statute, the long-term expected rate of return on plan investments (7% at June 30, 2021) is determined by the State Treasurer, after consultation with the Directors of the Division of Investments and Division of Pensions and Benefits. The long term expected of return was determined using a building block method in which best estimate ranges of expected future real rates of return (expected returns, net of pension plan investment expense and inflation) are developed for each major asset class.

These ranges are combined to produce the long-term expected rate of return by weighting the expected future real rates of return by the target asset allocation percentage and by adding expected inflation. Best estimates of arithmetic real rates of return for each major asset class included in TPAF's target asset allocation as of June 30, 2021, are summarized in the following table:

		Long Term
	Target	Expected Real
Asset Class	Allocation	Rate of Return
US equity	27.00%	8.09%
Non-U.S. developed markets equity	13.50%	8.71%
Emerging markets equity	5.50%	10.96%
Private equity	13.00%	11.30%
Real estate	8.00%	9.15%
Real assets	3.00%	7.40%
High yield	2.00%	3.75%
Private credit	8.00%	7.60%
Investment grade credit	8.00%	1.68%
Cash equivalents	4.00%	0.50%
U.S. Treasuries	5.00%	0.95%
Risk mitigation strategies	3.00%	3.35%

5. PENSION PLANS – GASB 68 DISCLOSURES (continued)

Discount Rate

The discount rate used to measure the total pension liability was 7.00% as of June 30, 2021. The projection of cash flows used to determine the discount rate assumed that contributions from plan members will be made at the current member contribution rates and that contributions from employers will be based on 100% of the actuarially determined contributions for the State. Based on those assumptions, the plan's fiduciary net position was projected to be available to make all projected future benefit payments of current plan members. Therefore, the long-term expected rate of return on plan investments was applied to all projected benefit payments in determining the total pension liability.

Sensitivity of the of the Net Pension Liability to Changes in the Discount Rate

	At Current	At 1%
At 1% Decrease	Discount Rate	Increase
(6.00%)	(7.00%)	(8.00%)
\$56,988,413,045	\$48,165,991,182	\$40,755,711,188

Pension Plan Fiduciary Net Position

Detailed information about the pension plan's fiduciary net position is available in the separately issued State of New Jersey Divisions of Pensions and Benefits financial report at: http://www.nj.gov/treasury/pensions/gasb-notices.shtml.

Public Employees' Retirement System (PERS)

Summary of Significant Accounting Policies

For purposes of measuring the net pension liability, deferred outflows of resources and deferred inflows of resources related to pensions, and pension expense, information about the fiduciary net position of the PERS and additions to/deductions from PERS fiduciary net position have been determined on the same basis as they are reported by PERS. For this purpose, benefit payments (including refunds of employee contributions) are recognized when due and payable in accordance with the benefit terms. Investments are reported at fair value.

Pension Liabilities, Pension Expense, and Deferred Outflows of Resources and Deferred Inflows of Resources Related to Pension

At June 30, 2022, the Charter School reported a liability of \$3,467,908 for its proportionate share of the net pension liability. The net pension liability was measured as of June 30, 2021, and the total

5. PENSION PLANS – GASB 68 DISCLOSURES (continued)

pension liability was determined by an actuarial valuation as of July 1, 2020, which was rolled forward to June 30, 2021.

The Charter School's proportion of the net pension liability is based on the ratio of the contributions as an individual employer to total contributions to the PERS during the years ended June 30, 2021. At June 30, 2021, the Charter School's proportion was .029274%.

For the year ended June 30, 2022, the Charter School recognized pension expense of \$135,906. At June 30, 2022, the Charter School reported deferred outflows of resources and deferred inflows of resources related to PERS from the following sources:

	Deferred Outflows of	Deferred Inflows of
	Resources	Resources
Differences between expected and actual		
experience	\$ 54,693	\$ 24,826
Changes of assumptions	18,061	1,234,598
Net difference between projected and actual		
earnings on pension plan investments	-0-	913,538
Changes in proportion and differences between		
Charter School contributions and proportionate		
share of contributions	954,800	397,757
Charter School contributions subsequent to the		
measurement date.	342,829	0
Total	\$1,370,383	\$2,570,719

The Charter School reported \$342,829 as deferred outflows of resources related to pensions resulting from school Charter School contributions subsequent to the measurement date (i.e. for the school year ended June 30, 2022, the plan measurement date was June 30, 2019) will be recognized as a reduction of the net pension liability measured as of June 30, 2022.

Amounts reported as deferred outflows of resources and deferred inflows of resources related to pensions will be recognized in pension expense as follows:

5. PENSION PLANS – GASB 68 DISCLOSURES (continued)

	Year Ended	
	June 30:	
2021	(\$818,284)	
2022	(584,253)	
2023	(398,361)	
2024	(299,449)	
2025	116	
Total:	(\$2,100,231)	

	<u>June 30, 2020</u>	<u>June 30, 2021</u>
Collective deferred outflows of resources	\$2,347,583,337	\$1,164,738,169
Collective deferred inflows of resources	\$7,849,949,467	\$7,422,916,600
Collective net pension liability (Non-State-Local Group)	\$16,435,616,426	\$11,972,782,878
Charter School's proportion of net pension liability	4,408,295	\$3,467,908
Charter School's proportion percentage	.027032%	.029274%

Actuarial Assumptions

The collective total pension liability for the June 30, 2020 measurement date was determined by an actuarial valuation as of July 1, 2019, which was rolled forward to June 30, 2020. This actuarial valuation used the following actuarial assumptions:

Inflation rate:

Price 2.75%

Wage 3.25%

Salary Increases:

Through 2026 2.00% - 6.00% - based on years of service

Thereafter 3.00 – 7.00% - based on years of service

Investment Rate of Return: 7.00%

Pre-retirement mortality rates were based on the Pub-2010 General Below-Median Income Employee mortality table with an 82.2% adjustment for males and 101.4% adjustment for females, and with future improvement from the base year of 2010 on a generational basis. Post-retirement mortality rates were based on the Pub-2010 General Below-Median Income Healthy Retiree mortality table with a 91.4% adjustment for males and 99.7% adjustment for females, and with future improvement from the base year of 2010 on a generational basis. Disability retirement rates used to value disabled retirees were based on the Pub-2010 Non-Safety Disabled Retiree mortality table with a 127.7% adjustment for males and 117.2% adjustment for females, and with future

5. PENSION PLANS – GASB 68 DISCLOSURES (continued)

improvement from the base year of 2010 on a generational basis. Mortality improvement is based on Scale MP-2019.

Sensitivity of the Charter School's Proportionate Share of the Net Pension Liability to Changes in the Discount Rate

The following presents the Charter School's proportionate share of the net pension liability measured as of June 30, 2021, calculated using the discount rate of 7.00%, as well as what the Charter School's proportionate share of the net pension liability would be if it were calculated using a discount rate that is one-percentage-point lower or one-percentage-point higher than the current rate:

	2021		
	Current		
	1% Decrease (6.00%)	Discount Rate (7.00%)	1% Increase (8.00%)
Charter School's proportionate share of the net pension liability	\$3,988,094	\$3,467,908	\$2,947,721

Pension Plan Fiduciary Net Position

Detailed information about the pension plan's fiduciary net position is available in the separately issued State of New Jersey Divisions of Pensions and Benefits financial report at: http://www.nj.gov/treasury/pensions/gasb-notices.shtml.

Long-Term Expected Rate of Return

The actuarial assumptions used in the July 1, 2019 valuation were based on the results of an actuarial experience study for the period July 1, 2014 to June 30, 2018. It is likely that future experience will not exactly conform to these assumptions. To the extent that actual experience deviates from these assumptions, the emerging liabilities may be higher or lower than anticipated. The more the experience deviates, the larger the impact on future financial statements.

In accordance with State statute, the long-term expected rate of return on plan investments (7.00% at June 30, 2021) is determined by the State Treasurer, after consultation with the Directors of the Division of Investments and Division of Pensions and Benefits, the Board of Trustees and the actuaries. The long-term expected rate of return was determined using a building block method in which best-estimate ranges of expected future real rates of return (expected returns, net of pension plan investment expense and inflation) are developed for each major asset class. These ranges are combined to produce the long-term expected rate of return by weighting the expected future real rates of return by the target asset allocation percentage and by adding expected inflation. Best estimates of arithmetic real rates of return for each major asset class included in PERS's target asset allocation as of June 30, 2021, are summarized in the following table:

5. PENSION PLANS – GASB 68 DISCLOSURES (continued)

		Long Term
	Target	Expected Real
Asset Class	Allocation	Rate of Return
US equity	27.00%	8.09%
Non-U.S. developed markets equity	13.50%	8.71%
Emerging markets equity	5.50%	10.96%
Private equity	13.00%	11.30%
Real estate	8.00%	9.15%
Real assets	3.00%	7.40%
High yield	2.00%	3.75%
Private credit	8.00%	7.60%
Investment grade credit	8.00%	1.68%
Cash equivalents	4.00%	0.50%
U.S. Treasuries	5.00%	0.95%
Risk mitigation strategies	3.00%	3.35%

Discount Rate

The discount rate used to measure the total pension liability was 7.00% as of June 30, 2021. The projection of cash flows used to determine the discount rate assumed that contributions from plan members will be made at the current member contribution rates and that contributions from employers and the nonemployer contributing entity will be based on 100% of the actuarially determined contributions for the State employer and 100% of actuarially determined contributions for the local employers. Based on those assumptions, the plan's fiduciary net position was projected to be available to make all projected future benefit payments of current plan members. Therefore, the long-term expected rate of return on plan investments was applied to all projected benefit payments to determine the total pension liability.

6. POST RETIREMENT MEDICAL BENEFITS

Plan description and benefits provided

The State provides post-retirement medical (PRM) benefits for certain State and other retired employees meeting the service credit eligibility requirements.

The State of New Jersey reports a liability as a result of its statutory requirements to pay other post-employment (health) benefit for State Health Benefit Local Education Retired Employees Plan. The State Health Benefit Local Education Retired Employees Plan is a multiple-employer defined benefit OPES plan that is administered on a pay-as- you-go basis. Accordingly, no assets are accumulated in a qualifying trust that meets the criteria in paragraph 4 of GASB Statement No. 75, Accounting and Financial Reporting for the Postemployment Benefits Other Than Pensions . The State Health Benefit Local Education Retired Employees Plan provides medical, prescription drug, and Medicare Part B reimbursement to retirees and their covered dependents of local education employers.

6. POST RETIREMENT MEDICAL BENEFITS (continued)

The employer contributions for the participating local education employers are legally required to be funded by the State of New Jersey in accordance with N.J.S.A 52:14-17.32f. According to N.J.S.A 52:14-17.32f, the State provides employer-paid coverage to employees who retire from a board of education or county college with 25 years or more of service credit in, or retires on a disability pension from, one or more of the following plans: the Teachers' Pension and Annuity Fund (TPAF), the Public Employees' Retirement System (PERS), the Police and Firemen Retirement System (PFRS), or the Alternate Benefit Program (ABP). Pursuant to Chapter 78, P.L, 2011, future retirees eligible for postretirement medical coverage who have less than 20 years of creditable service on June 28, 2011 will be required to pay a percentage of the cost of their health care coverage in retirement provided they retire with 25 or more years of pension service credit. The percentage of the premium for which the retiree will be responsible will be determined based on the retiree's annual retirement benefit and level of coverage.

The total nonemployer OPEB liability does not include certain other postemployment benefit obligations that are provided by the local education employers. The reporting of these benefits are the responsibility of the individual local education employers.

Total Nonemployer OPEB Liability

The State, a nonemployer contributing entity, is the only entity that has a legal obligation to make employer contributions to OPEB for qualified retired PERS and TPAF participants. The LEA's proportionate share percentage determined under paragraphs 193 and 203 through 205 of GASBS No. 75 is zero percent. Accordingly, the LEA did not recognize any portion of the collective net OPEB liability on the Statement of Net Position. Accordingly, the following OPEB liability note information is reported at the State's level and is not specific to the Charter School.

Actuarial assumptions and other imputes The June 30, 2022 GASB 75 reporting is based on a measurement date of June 30, 2021. The total nonemployer OPEB liability as of June 30, 2021 was determined by an actuarial valuation as of June 30, 2020, which was rolled forward to June 30, 2021. The actuarial assumptions used in the June 30, 2020 valuation were based on the results of actuarial experience studies for the periods July 1, 2015 - June 30, 2018 and July 1, 2014 - June 30, 2018, for TPAF and PERS, respectively. The actuarial assumptions vary for each plan member depending on the pension plan the member is enrolled in. This actuarial valuation used the following actuarial assumptions, applied to all periods in the measurement:

6. POST RETIREMENT MEDICAL BENEFITS (continued)

Inflation Rate 2.50%

Salary Increases*

PERS:

Initial Fiscal Year Applied Through 2026

Rate 2.00% to 6.00% Rate Thereafter 3.00% to 7.00%

TPAF:

Initial Fiscal Year Applied Through 2026

Rate 1.55% to 4.45% Rate Thereafter 2.75% to 4.45%

Discount rate (2021) 2.16% Discount rate (2022) 2.21%

Healthcare cost trend rates (PPO 5.74%, increasing to 12.93% in fiscal year 2025 and

Plans) decreases to 4.5% after eleven years

Healthcare cost trend rates (HMO 6.01%, increasing to 15.23.93% in fiscal year 2025 and

Plans) decreases to 4.5% after eleven years

Healthcare cost trend rates 6.75%, increasing to 4.5% long term trend rate after

(Prescription Drug Benefits) seven years Healthcare cost trend rates 5.00%

(Medicare Part B reimbursement)

Healthcare cost trend rates 5.65%

(Medicare Advantage)

The discount rate for June 30, 2021 2.16%. This represents the municipal bond return rate as chosen by the Division. The source is the Bond Buyer Go 20-Bond Municipal Bond Index, which includes tax-exempt general obligation municipal bonds with an average rating of AA/Aa or higher. As the long-term rate of return is less than the municipal bond rate, it is not considered in the calculation of the discount rate, rather the discount rate is set at the municipal bond rate.

Preretirement mortality rates were based on the Pub-2010 Healthy "Teachers" (TPAF/ABP), "General" (PERS), and "Safety" (PFRS) classification headcount-weighted mortality table with fully generational mortality improvement projections from the central year using Scale MP-2021. Postretirement mortality rates were based on the Pub-2010 "General" classification headcount-weighted mortality table with fully generational mortality improvement projections from the central year using Scale MP-2021. Disability mortality was based on the Pub-2010 "General" classification headcount-weighted disabled mortality table with fully generational mortality improvement projections from the central year using Scale MP-2021 for current disables retirees. Future disabled retirees was based on the Pub-2010 "Safety" (PFRS), "General" (PERS), and "Teachers" (TPAF/ABP) classification headcount-weighted disabled mortality table with fully generational mortality improvement projections from the central year using Scale MP-2021.

6. <u>POST RETIREMENT MEDICAL BENEFITS (continued)</u>

Changes in the Total OPEB Liability reported by the State of New Jersey:

	Total OPEB Liability
The State's Total OPEB Liability Balance at June 30, 2020 Changes for the year:	\$67,809,962,608
Service Cost	3,217,184,264
Interest on the Total OPEB Liability	1,556,661,679
Changes in Benefit Terms	(63,870,842)
Differences Between Expected and Actual Experience	(11,385,071,658
Changes of Assumptions	59,202,105
Gross Benefit Payments	-
Contributions from Members	(1,186,417,186)
Net Changes	(7,802,311,638)
The State's Total OPEB Liability Balance at June 30, 2021	\$60,007,650,970
The State's Total OPEB Liability attributable to the Charter School	\$3,686,520

Benefit Changes: The decrease in liability from June 30, 2020 to June 30, 2021 is due to employers adopting Chapter 44 provisions.

Changes of assumptions and other inputs reflects a change in the discount rate from 2.21 percent in 2020 to 2.16 percent in 2021 and other changes.

Sensitivity of the total OPEB liability to changes in the discount rate. The following presents the total OPEB liability of the State for school board retirees, as well as what the State's total OPEB liability for school board would be if it were calculated using a discount rate that is 1-percentage point lower or 1- percentage-point higher than the current discount rate:

	June 30, 2021		
	At 1% Decrease	At Discount Rate	At 1% Increase
	1.16%	2.16%	3.16%
Total OPEB Liability (School Retirees)	\$71,879,745,555	\$60,007,650,970	\$50,659,089,138
	June 30, 2020		
	At 1% Decrease	At Discount Rate	At 1% Increase
	1.21%	2.21%	3.21%
Total OPEB Liability (School Retirees)	\$81,748,410,002	\$67,809,962,608	\$56,911,439,160

6. POST RETIREMENT MEDICAL BENEFITS (continued)

Sensitivity of the total OPEB liability to changes in the healthcare cost trend rates. The following presents the total OPEB liability of the State, as well as what the State's total OPEB liability would be if it were calculated using healthcare cost trend rates that are 1-percentage-point lower or 1-percentage-point higher than the current healthcare cost trend rates:

	June 30, 2021		
		Health Care Cost	
	At 1% Decrease	Trend Rate	At 1% Increase
Total OPEB Liability (School Retirees)	\$48,576,388,471	\$60,007,650,970	\$75,358,991,782
	June 30, 2020		
		Health Care Cost	
	At 1% Decrease	Trend Rate	At 1% Increase
Total OPEB Liability (School Retirees)	\$54,738,488,540	\$67,809,962,608	\$83,375,182,975

OPEB Expense and Deferred Outflows of Resources and Deferred Inflows of Resources Related to OPEB

For the year ended June 30, 2021, the Charter School recognized OPEB expense and related revenue of \$959,669 determined by the State as the total OPEB liability for benefits provided through a defined benefit OPEB plan that is not administered through a trust that meets the criteria in paragraph 4 of GASBS No. 75 and in which there is a special funding situation.

In accordance with GASBS No. 75, the Charter School's proportionate share of school retirees OPEB is zero, and there is no recognition of the allocation of proportionate share of deferred outflows of resources and deferred inflows of resources. At June 30, 2021, the State reported deferred outflows of resources and deferred inflows of resources related to retired school employee's OPEB from the following sources:

	Deferred	Deferred
	Outflows of	Inflows of
Differences between expected and actual experience	\$9,045,886,863	\$18,009,362,976
Changes of assumptions or other inputs	10,179,536,966	6,438,261,807
Total	\$10,179,536,966	\$24,447,624,783

Amounts reported as deferred outflows of resources and deferred inflows of resources related to retired school employee's OPEB will be recognized in OPEB expense as follows:

PEOPLE'S PREPARATORY CHARTER SCHOOL Notes to the Basic Financial Statements For the Fiscal Year Ended June 30, 2022

6. POST RETIREMENT MEDICAL BENEFITS (continued)

Fiscal Year	
Ending June 30,	Total
2022	(\$1,182,303,041)
2023	(\$1,182,303,041)
2024	(\$1,182,303,041)
2025	(\$1,182,303,041)
2026	(840,601,200)
Thereafter	347,612,410
	(\$5,222,200,954)

7. DEFERRED COMPENSATION

The Charter School offers its employees a deferred compensation plan created in accordance with the IRS code 403(b). The plan permits participants to defer a portion of their salaries until future years.

8. ECONOMIC DEPENDENCY

The Charter School receives a substantial amount of its support from federal and state governments. A significant reduction in the level of support, if it were to occur, could have an effect on the Charter School's programs and activities.

9. **CONTINGENT LIABILITIES**

The Charter School participates in a number of federal and state programs that are fully or partially funded by grants received from other governmental units. Expenditures financed by grants are subject to audit by the appropriate grantor government.

If expenditures are disallowed due to noncompliance with grant program regulations, the Charter School may be required to reimburse the grantor government. As of June 30, 2022, significant amounts of grant expenditures have not been audited by the various grantor agencies but the Charter School believes that disallowed expenditures, if any, based on subsequent audits will not have a material effect on any of the individual governmental funds or the overall financial position of the Charter School.

The Charter School's attorney's letter advises that there is no litigation, pending litigation claims, contingent liabilities, unasserted claims for assessments or statutory violations which involved the Charter School and which might materially affect the Charter School's financial position.

PEOPLE'S PREPARATORY CHARTER SCHOOL Notes to the Basic Financial Statements For the Fiscal Year Ended June 30, 2022

10. RISK MANAGEMENT

The Charter School is exposed to various risks of loss related to torts; theft of, damage to, and destruction of assets; errors and omissions; injuries to employees; and natural disasters.

Property and Liability Insurance - The Charter School maintains commercial insurance coverage for property, liability and surety bonds. A complete schedule of insurance coverage can be found in the Statistical Section (UNAUDITED) of this Annual Comprehensive Financial Report.

New Jersey Unemployment Compensation Insurance - The Charter School has elected to fund its New Jersey Unemployment Compensation under the "Contributory Method". Under this plan, the Charter School is required to remit employee withholdings to the State on a quarterly basis. All of the Charter School's claims are paid by the State.

11. RECEIVABLES

Receivables as of June 30, 2022 consisted of accounts, intergovernmental and miscellaneous.

All receivables are considered collectible in full. A summary of the principal items of intergovernmental receivables are as follows:

		Special		
	General <u>Fund</u>	Revenue <u>Fund</u>	Proprietary <u>Fund</u>	<u>Total</u>
Receivables:				
Accounts	<u>\$30,534</u>	<u>\$1,079,568</u>	<u>\$108,161</u>	<u>\$1,218,263</u>
Gross Receivables	<u>\$30,534</u>	<u>\$1,079,568</u>	<u>\$108,161</u>	<u>\$1,218,263</u>

12. CAPITAL ASSETS

The following schedule is a summarization of the governmental activities changes in capital assets for the year ended June 30, 2022:

PEOPLE'S PREPARATORY CHARTER SCHOOL Notes to the Basic Financial Statements For the Fiscal Year Ended June 30, 2022

12. CAPITAL ASSETS (continued)

	Beginning Balance June 30, 2021	Net Additions (Deletions)	Ending Balance June 30, 2022
Governmental Activities Capital assets, being depreciated: Furniture and Equipment Total capital assets being	\$1,325,398 \$1,325,398	\$ 86,811 \$86,811	\$1,412,209 \$1,412,209
Less accumulated depreciation for: Furniture and Equipment Total accumulated depreciation Total capital assets net	1,074,006 1,074,006 \$251,392	112,738 112,738 (\$112,738)	1,186,744 1,186,744 \$225,415

Depreciation expense of \$112,738 was charged to an unallocated function.

13. CAPITAL RESERVE

The school established a \$1,300,000 Capital Reserve of its unrestricted fund balance in anticipation of the cost of acquiring renovating and moving their school to a new facility to accommodate the expansion of their student base at June 30, 2022.

14. SUBSEQUENT EVENTS

The Charter School has evaluated subsequent events occurring after the financial statement date through March 8, 2023 which is the date the financial statements were available to be issued. Based upon this evaluation, the Charter School has determined that the following subsequent events needed to be disclosed:

COVID 19

During fiscal year 2022, COVID-19 continued to be recognized as a global pandemic. Federal, state and local governments in the United States have imposed restrictions on travel and business operations. While the business disruption is currently expected to be temporary, there is considerable uncertainty around the duration and the impact it will have on the Charter School's operations and financial position. As a result, the adverse impact COVID-19 will have on the Charter School's businesses, operating results, cash flows, and financial condition is uncertain. It is management's opinion that the adverse impact would not be material.

Purchase of Building and Prepaid Expenditures

In November 2022, the school purchased a building located at 621-635 Clinton Ave, Newark, NJ. The purchase price was \$2,500,000 including additional settlement fees of \$146,903 for a total of \$2,646,903. A total of \$439,000 was expended prior to June 30, 2022 and is reflected as prepaid expenses. In addition, the school approved in FY 2022 an architectural contract for the first design phase of the project. The 1st phase is not to exceed \$500,000.

PEOPLE'S PREPARATORY CHARTER SCHOOL Notes to the Basic Financial Statements For the Fiscal Year Ended June 30, 2022

14. SUBSEQUENT EVENTS (continued)

Merger

On February 1, 2023, The New jersey Dept. of Education approved a merger of Achieve Community Charter School (ACCS) with People's Preparatory Charter School (People's Prep) for the 2023-2024 school year. The approval will be effective to consolidate ACCS and People's Prep by June 30, 2023. The new entity will be named People's Achieve Community Charter School. ACCS's approved maximum enrollment beginning in 2023-2024 is 611 seats serving kindergarten through grade 7 and increases to 714 seats in kindergarten through grade 8 by the end of its charter term in 2025-2026. People's Prep's approved maximum enrollment is 380 seats serving grades 9 through 12 from 2023-2024 through 2024-2025. At the end of the proposed consolidation charter term, the sum of the maximum approved enrollments for ACCS and People's Prep totals 1094 seats, serving kindergarten through grade 12 in 2027-2028 which agrees to the 1094 maximum seats requested in the consolidated application.

15. RECONCILIATION OF GOVERNMENT-WIDE AND FUND FINANCIAL STATEMENTS

Explanation of Certain Differences Between the Governmental Fund Balance Sheet (B-1) and the Government-wide Statement of Net Position (A-1).

The governmental fund balance sheet includes reconciliation between fund balance - total governmental funds and net position - governmental activities as reported in the Government-wide statement of net position. One element of that reconciliation explains that long-term liabilities, including deferred pension liability are not due and payable in the current period and therefore are not reported in the funds. The reconciliation is as follows:

Fund balance per B-1	\$5,395,463
Cost of capital assets net accumulated depreciation	225,465
Pension deferred outflows	1,370,283
Pension deferred inflows	(2,570,719)
Deferred pension liability as of June 30, 2022	(3,467,908)
Net position – Governmental (per A-1) as of June 30, 2022	\$952,584

16. RENTAL COMMITMENTS

The Charter School has entered into a non-cancellable lease agreement with Newark Board of Education in August, 2012. In May 2017, the Charter School made a fifth amendment to the lease for an additional two year term ending July 2020 with a five year renewal option. In July, 2020 the lease was renewed for FY 2021-22. Total rent expense for year ended June 30, 2022 amounted to \$204,056. The lease includes a 1.9% increase per year. A new lease has not been finalized and is currently being negotiated.

PEOPLE'S PREPARATORY CHARTER SCHOOL Notes to the Basic Financial Statements For the Fiscal Year Ended June 30, 2022

16. RENTAL COMMITMENTS (continued)

Amounts of future minimum commitments for rent in the next year is as follows:

	Base
Year Ended	Rent
June 30:	Amount
2023	\$248,382
Total:	\$248,382

REQUIRED SUPPLEMENTARY INFORMATION PART II



Exhibit C-1

PEOPLE'S PREPARATORY CHARTER SCHOOL

Budgetary Comparison Schedule General Fund

For the Fiscal Year Ended June 30, 2022

	Original Budget	Budget Transfers	J		Variance Final to Actual	
REVENUES:						
Local Sources:						
State / Local Share	\$ 6,046,663	\$ -	\$ 6,046,663	\$ 5,943,119	\$ 103,544	
Miscellaneous			0	12,380	(12,380)	
Total - Local Sources	6,046,663	-	6,046,663	5,955,499	91,164	
Special Education Aid	301,782	-	301,782	301,782	-	
Security Aid	166,600	-	166,600	166,600	-	
State Aid Adjustment	985,163		985,163	985,163	-	
TPA FLT Disability (On-Behalf - Non-Budgeted)				766	(766)	
TPAF Medical (On-Behalf - Non-Budgeted)				157,890	(157,890)	
TPAF Pension (On-Behalf - Non-Budgeted)	-		-	675,784	(675,784)	
TPAF Social Security (Reimbursed - Non-Budgeted)				115,879	(115,879)	
Total State Sources	1,453,545		1,453,545	2,403,864	(950,319)	
Federal Sources:						
Medical Assistance Program SEMI						
Total - Federal Sources				-	-	
Total Revenues	7,500,208		7,500,208	8,359,363	(859,155)	
EXPENDITURES:						
Current Expense:						
Regular Programs - Instruction						
Teachers Salary	2,939,376	(843,732)	2,095,644	2,095,644	\$ -	
Other Salaries	704,405	(704,405)	-	-	-	
Prof/Tech Services	70,000	(5,953)	64,047	64,047	-	
Other Purchased Services (400-500 series)	99,780	(38,329)	61,451	48,445	13,006	
General Supplies	37,500	57,508	95,008	25,628	69,380	
Textbooks	1,400	8,827	10,227	713	9,514	
Other Objects	73,500	(42,866)	30,634	29,489	1,145	
TOTAL REGULAR PROGRAMS - INSTRUCTION	3,925,961	(1,568,950)	2,357,011	2,263,966	93,045	

PEOPLE'S PREPARATORY CHARTER SCHOOL Budgetary Comparison Schedule General Fund For the Fiscal Year Ended June 30, 2022

	Original Budget	Budget Transfers	Final Budget	Actual	Variance Final to Actual
_					
Support Services - General Administrative		. === ===			
Salaries of Administative Salaries	553,815	1,535,039	2,088,854	2,088,854	-
Salaries of Secretarial and Clerical Assistants	160,302	193,242	353,544	353,544	-
Purch Prof/ Tech Svc	213,886	44,663	258,549	258,549	-
Cost of Benefits	1,150,600	79,183	1,229,783	1,229,783	-
Consultants	70,000	(5,953)	64,047	64,047	-
Other Purchased Services (400-500 series)	199,080	127,939	327,019	327,019	-
Communications/Telephone	14,100	29,345	43,445	43,445	-
Supplies and Materials	5,000	23,029	28,029	28,029	-
Other Objects	8,167	8,432	16,599	16,599	
<u>-</u>	2,374,950	2,034,919	4,409,869	4,409,869	
Support Services - School Admin/Operation Plant Services					
Salaries	255,430	(68,316)	187,114	158,055	29,059
Purchased Professional and Technical Services	171,000	11,079	182,079	182,079	-
Other Purchased Services	38,600	(21,450)	17,150	3,050	14,100
Rental of Land and Building- other than Lease Purchase Agi	550,404	(346,348)	204,056	204,056	-
Insurance	85,463	(6,307)	79,156	79,156	-
General Supplies	22,500	(9,506)	12,994	12,994	-
Transportation- Trips	48,700	(10,175)	38,525	38,525	-
Energy (Energy and Electricity)	-	-	-	-	-
Other Objects	17,200	(14,946)	2,254	2,254	-
Total Undist. Expend Other Oper. & Maint. Of Plant	1,189,297	(465,969)	723,328	680,169	43,159
Food Service and After Care Program			<u>, </u>		
Other Purchased Services	-	-	-	-	-
Total Food Services	-	-	-	-	-
TPA FLT Disability (On-Behalf - Non-Budgeted)				766	(766)
On-behalf TPAF Medical Contributions (non-budgeted)				157,890	(157,890)
On-behalf TPAF pension Contributions (non-budgeted)				675,784	(675,784)
Reimbursed TPAF Social Security Contributions (non-budge				115,879	(115,879)
TOTAL ON-BEHALF CONTRIBUTIONS				950,319	(950,319)
TOTAL UNDISTRIBUTED EXPENDITURES					
_	3,564,247	1,568,950	5,133,197	6,040,357	(907,160)
TOTAL GENERAL CURRENT EXPENSE	7,490,208	-	7,490,208	8,304,323	(814,115)

PEOPLE'S PREPARATORY CHARTER SCHOOL Budgetary Comparison Schedule General Fund For the Fiscal Year Ended June 30, 2022

	Original Budget	•		Actual	Variance Final to Actual
CAPITAL OUTLAY					
Equipment					
Regular Programs - Instruction:					
Instructional Equipment	-	-	-	-	-
Non-Instructional Equipment	-	-	-	-	-
Building Improvements	10,000	-	10,000	_	10,000
Total Equipment	10,000		10,000	-	10,000
TOTAL EXPENDITURES- GENERAL FUND	7,500,208	-	7,500,208	8,304,323	(804,115)
Excess (Deficiency) of Revenues				-	
Over (Under) Expenditures	-		-	55,040	(55,040)
Other Financing Sources: Operating Transfer In: Total Other Financing Sources:			<u>-</u>	. <u>-</u>	. <u>-</u>
Excess (Deficiency) of Revenues and Other Financing Sources Over (Under) Expenditures and Other Financing Sources (-	-	55,040 -	(55,040)
Fund Balance, July 1, 2021	_	_	4,040,423	4,040,423	
Fund Balance, June 30, 2022	\$ -	\$ -	\$ 4,040,423	\$ 4,095,463	\$ (55,040)
!					· ——

PEOPLE'S PREPARATORY CHARTER SCHOOL

Budgetary Comparison Schedule Special Revenue Fund

For the Fiscal Year Ended June 30, 2022

Exhibit C-2 Page 1

	Budget	Transfers	Budget	Actual	Variance Final to Actua
REVENUES:				1	-
Local Sources	\$ 2,793		\$ 2,793	\$ 2,793	
State Sources	36,400		36,400	36,400	
Federal Sources	1,486,917		1,486,917	1,486,917	
Total Revenues	1,526,110		1,526,110	1,526,110	
EXPENDITURES:					
Instruction					
Salaries of Teachers	285,272		285,272	285,272	
Other Salaries for Instruction					
Purchased Professional -Educational Services					
Purchased Professional and Technical Services	198,014		198,014	198,014	
Transportation	-		-	-	
Other Purchased Services (400-500 series)	-		-	-	
Subsidy for Lunch Program	-		-	-	
General Supplies	445,423		445,423	445,423	
Personal Services- Employee Benefits	61,896		61,896	61,896	
College Readiness	-		-	-	
Textbooks	2,793		2,793	2,793	
Equipment-Instructional	-		-	-	
Total Instruction	993,398		993,398	993,398	· -
Support Services					· -
Salaries of Supervisor of Instruction	57,500		57,500	57,500	
Salaries of Program Directors					
Salaries of Other Professional Staff	-		-	-	
Salaries of Secretaries & Clerical Assistants					
Training	-		-	-	
Personal Services - Employee Benefits	-		-	-	
Recruitment	-		-	-	
Training	-		-	-	
Supplies	173,123		173,123	173,123	
Field Trips					
Scholarships					
Tuition					
Travel					
Other purchased Services (400-500 series)	215,278		215,278	215,278	
Building Improvements	86,811		86,811	86,811	
Total Support Services	532,712		532,712	532,712	

PEOPLE'S PREPARATORY CHARTER SCHOOL Budgetary Comparison Schedule Special Revenue Fund For the Fiscal Year Ended June 30, 2022

	Original Budget	Budget Transfers	Final Budget	Actual	Variance Final to Actual
Buildings Improvements					
Instructional Equipment Noninstructional Equipment					
Total Facilities Acquisition and Construction Services					
Transfer to Charter School					
Total Expenditures	1,526,110		1,526,110	1,526,110	
Other Financing Sources (Uses) Transfer in from General Fund Transfer Out to Whole School Reform (General Fund)					
Total Other Financing Sources (Uses)					
Total Outflows					
Excess (Deficiency) of Revenues Over (Under) Expenditures and Other Financing Sources (Uses)					

NOTES TO REQUIRED SUPPLEMENTARY INFORMATION

PEOPLE'S PREPARATORY CHARTER SCHOOL Required Supplementary Information Budgetary Comparison Schedule Note to RSI For the Fiscal Year Ended June 30, 2022

Note A - Explanation of Differences between Budgetary Inflows and Outflows and GAAP Revenues and Expenditures

The general fund budget and the special revenue budget basis are GAAP, therefore no reconciliation is required.

PEOPLE'S PREPARATORY CHARTER SCHOOL SCHEDULE OF CHARTER SCHOOL CONTRIBUTIONS - PERS FOR THE FISCAL YEARS ENDED JUNE 30* (UNAUDITED)

Public Employees' Retirement System (PERS)

	<u>2021</u>	<u>2020</u>	<u>2019</u>	<u>2018</u>	<u>2017</u>	<u>2016</u>	<u>2015</u>	<u>2014</u>
Charter School Proportion of the net pension liability (asset)	0.029274%	0.027032%	0.029801%	0.024940%	0.01826%	0.01910%	0.012945%	0.005286%
Charter School Proportionate share of the net pension liability (asset)	3,467,908	4,408,295	5,369,652	4,905,605	4,250,676	5,657,450	2,195,681	989,729
Charter School Covered employee payroll	2,291,855	1,947,363	1,853,179	1,917,746	1,481,586	1,192,055	540,315	N/A
Charter School Proportionate share of the net pension liability (asset) as a								
percentage of its covered-employee payroll	151.3%	226.4%	289.8%	208.9%	286.9%	486.8%	406.3%	N/A
Plan fiduciary net position as a percentage of the total pension liability	66.1%	44.2%	34.5%	47.8%	34.8%	21.1%	24.6%	N/A

^{*}Until a full ten year trend is compiled, information will be presented for those years for which the information is available.

PEOPLE'S PREPARATORY CHARTER SCHOOL SCHEDULE OF CHARTER SCHOOL CONTRIBUTIONS - PERS FOR THE FISCAL YEARS ENDED JUNE 30* (UNAUDITED)

Public Employees' Retirement System (PERS)

	<u>2021</u>	<u>2020</u>	<u>2019</u>	<u>2018</u>	<u>2017</u>	<u>2016</u>	<u>2015</u>	<u>2014</u>
Contractually required contribution	\$342,829	\$295,723	\$434,444	\$252,607	\$200,975	\$142,534	\$84,092	\$29,014
Contributions in relation to the contractually required contribution	(342,829)	(295,723)	(434,444)	(252,607)	(200,975)	(142,534)	(84,092)	(29,014)
Contribution deficiency (excess)	0	0	0	0	0	0	0	0
Charter School Covered employee payroll	2,291,855	1,947,363	1,853,179	1,917,746	1,481,586	1,192,055	540,315	N/A
Contributions as a percentage of covered employee payroll	14.9%	15.2%	23.4%	13.2%	13.6%	12.0%	15.6%	N/A

^{*}Until a full ten year trend is compiled, information will be presented for those years for which the information is available.

PEOPLE'S PREPARATORY CHARTER SCHOOL SCHEDULE OF THE CHARTER SCHOOL PROPORTIONATE SHARE OF NET PENSION LIABILITY - TPAF FOR THE FISCAL YEARS ENDED JUNE 30 (UNAUDITED)

Teachers' Pension and Annuity Fund (TPAF)

	<u>2021</u>	<u>2020</u>	<u>2019</u>	<u>2018</u>	<u>2017</u>	<u>2016</u>	<u>2015</u>	<u>2014</u>
Charter School Proportion of the net pension liability (asset)**	0%	0%	0%	0%	0%	0%	0%	0%
Charter School Proportionate share of the net pension liability (asset)**	0	0	0	0	0	0	0	0
State's proportionate share of the net pension liability								
(asset) associated with the Charter School	7,807,378	11,204,510	13,260,546	13,702,926	16,267,758	13,873,295	8,768,502	3,650,530
Total	7,807,378	11,204,510	13,260,546	13,702,926	16,267,758	13,873,295	8,768,502	3,650,530
Charter School Covered employee payroll Charter School Proportionate share of the net pension liability (asset) as a	1,642,200	1,786,623	1,785,350	1,681,423	1,989,814	2,167,980	1,705,982	N/A
percentage of its covered-employee payroll	0%	0%	0%	0%	0%	0%	0%	N/A
Plan fiduciary net position as a percentage of the total pension liability	35.52%	24.60%	26.95%	26.5%	25.4%	22.3%	28.7%	N/A

^{**}NOTE: TPAF is a special funding situation as defined by GASB Statement No. 68 in which the State of New Jersey is 100% responsible for contributions to the plan. Since the charter school (employer) does not contribute directly to the plan there is no net pension liability to report in the financial statements of the charter school.

PEOPLE'S PREPARATORY CHARTER SCHOOL NOTES TO REQUIRED SUPPLEMENTARY INFORMATION PENSION SCHEDULES FOR THE FISCAL YEAR ENDED JUNE 30, 2022 (UNAUDITED)

Public Employees' Retirement System (PERS)

Changes of benefit terms. The vesting and benefit provisions are set by N.J.S.A. 43:15A. PERS provides retirement, death and disability benefits. All benefits vest after ten years of service, except for medical benefits, which vest after 25 years of service or under the disability provisions of PERS.

Changes of assumptions. Mortality rates were based on the RP-2000 Combined Healthy Male and Female Mortality Tables (setback 1 year for females) with adjustments for mortality improvements from the base year of 2012 Based on Projection Scale AA.

Teachers' Pension and Annuity Fund (TPAF)

Changes of benefit terms. The vesting and benefit provisions are set by N.J.S.A. 18A:66. TPAF provides retirement, death and disability benefits. All benefits vest after ten years of service, except for medical benefits, which vest after 25 years of service or under the disability provisions of TPAF. Members are always fully vested for their own contributions and, after three years of service credit, become vested for 2% of related interest earned on the contributions. In the case of death before retirement, members' beneficiaries are entitled to full interest credited to the members' accounts.

Changes of assumptions. Mortality rates were based on the RP-2000 Health Annuitant Mortality Table for Males or Females, as appropriate, with adjustments for mortality improvements based on Scale AA. Preretirement mortality improvements for active members are projected using Scale AA from the base year of 2000 until the valuation date plus 15 years to account for future mortality improvement. Post-retirement mortality improvements for non-disabled annuitants are projected using Scale AA from the base year of 2000 for males and 2003 for females until the valuation date plus 7 years to account for future mortality improvement.

PEOPLE'S PREPARATORY CHARTER SCHOOL REQUIRED SUPPLEMENTARY INFORMATION

SCHEDULE OF CHANGES IN THE STATE'S TOTAL OPEB LIABILITY AND RELATED RATIOS STATE HEALTH BENEFIT LOCAL EDUCATION RETIRED EMPLOYEES PLAN (TPAF AND PERS)

(UNAUDITED)

Fiscal Years*

	<u>2021</u>	<u>2020</u>	<u>2019</u>	<u>2018</u>	<u>2017</u>
The State of New Jersey's Total OPEB Liability					
Service Cost Interest	\$3,217,874,264 1,556,661,679	\$1,790,973,822 1,503,341,357	\$1,734,404,850 1,827,787,206	\$1,984,642,729 1,970,236,232	\$2,391,878,884 1,699,441,736
Change in Benefit Terms Difference Between Expected and Actual Experience	11,449,632,500	11,544,750,637	(7,323,140,818)	(5,002,065,740)	
Benefit Payment Contributions from Members	59,202,105	(1,180,515,618) 35,781,384	(1,280,958,373) 37,971,171	(1,232,987,247) 42,614,005	(1,242,412,566) 45,748,749
Changes of Assumptions or other inputs Net change in total OPEB liability	(1,186,417,186) (\$7,802,311,638)	12,386,549,981 \$26,080,881,563	622,184,027 (\$4,381,751,937)	(5,291,448,855) (\$7,529,008,876)	(7,086,599,129) (\$4,191,942,326)
Total OPEB Liability - Beginning	\$67,809,962,608	\$41,729,081,045	\$46,110,832,982	\$53,639,841,858	\$57,831,784,184
Total OPEB Liability - Ending =	\$60,007,650,970	\$67,809,962,608	\$41,729,081,045	\$46,110,832,982	53,639,841,858
The State of New Jersey's total OPEB liability**	\$60,007,650,970	\$67,809,962,608	\$41,729,081,045	\$46,110,832,982	\$53,639,841,858
The State of New Jersey's OPEB liability attributable to the Charter School	\$3,686,520	\$3,901,757	\$1,915,971	\$217,250	\$2,500,558
The Charter School's proportionate share of the total OPEB liability	0	0	0	0	0
Charter School's covered employee payroll	\$3,934,055	\$3,733,986	\$2,759,361	\$2,627,962	\$2,250,718
Total Charter School's OPEB liability as a percentage of its covered-employee payroll	0.00%	0.00%	0.00%	0.00%	0.00%
Charter School's contribution	None	None	None	None	None
State's covered employee payroll	\$14,425,669,769	\$14,267,738,657	\$13,929,083,479	\$13,640,275,833	\$13,493,400,208
Total State's OPEB liability as a percentage of its covered-employee payroll	416.00%	475.00%	300.00%	338.05%	397.53%


^{**}Note: Other Post Employment Benefits (OPEB) for employees of the Teachers' Pension and Annuity Fund (TPAF) and the Public Employees Retirement System (PERS) is considered a special funding situation as defined by GASB Statement No. 75 in which the State of New Jersey is 100% responsible for contributions to the health insurance plan. The district (employer) does not contribute to the plan and the district's OPEB liability is zero.

^{*}Until a full ten year trend is compiled, information will be presented for those years for which information is available.

SPECIAL REVENUE FUND
Special Revenue Funds are used to account for the proceeds of special revenue resources (other than expendable trusts or major capital projects) that are legally restricted to expenditures for specific purposes.

PEOPLE'S PREPARATORY CHARTER SCHOOL Special Revenue Fund Combining Schedule of Revenues and Expenditures- Budgetary Basis For the Fiscal Year Ended June 30, 2022

	TOTAL	IDEA PART B-Basic	IDEA PART ARP	TITLE I A	ESSER II	ESSER Learning Accel	ESSER Mental Health	SDS Emergent NEEDS	SAFETY GRANT
REVENUES Intergovernmental State Federal Other Sources	\$36,400 \$1,486,917	\$82,927	\$21,951	\$311,038	\$1,038,526	\$15,702	\$16,773	\$36,400	
Miscellaneous	2,793								2,793
Total Revenues	1,526,110	82,927	21,951	311,038	1,038,526	15,702	16,773	36,400	2,793
EXPENDITURES Instruction Salaries Transportation Other Purchased Services	285,272			241,938	43,334			36,400	
Purchased Prof. and Tech.and Edu Services General Supplies Textbooks Personal Services - Employee Benefits Equipment - Instructional	198,014 445,423 2,793 61,896	82,927	21,951	34,918 34,182	89,384 345,382 27,714	15,702	3,752 13,021	36,400	2,793
Total Instruction	993,398	82,927	21,951	311,038	505,814	15,702	16,773	36,400	2,793
Support Services Salaries of Supervisors of Instruction Salaries of Program Directors Salaries of Other Prof. Staff	57,500				57,500				
Salaries of Secretarial and Clerical Ass't Supplies Recruitment Training	173,123				173,123				
Other Purchaesed Services Purchased Professional/Educational Services Class- room Improvements	215,278				215,278				
Building Improvements Non instructional Equipment	86,811				86,811				
Total Support Services	532,712	0	0	0	532,712	0	0	0	
TOTAL EXPENDITURES	\$1,526,110	\$82,927	\$21,951	\$311,038	\$1,038,526	\$15,702	\$16,773	\$36,400	\$2,793



ENTERPRISE FUND

Enterprise Funds are used to account for operations that are financed and operated in a manner similar to private business enterprises where the intent is that the cost of providing goods and services be financed through user charges or where the board has decided that periodical determination of revenues earned, expenses incurred, and/or net income is appropriate for capital maintenance, public policy, management control, accountability or other purposes.

Food Service Fund - The fund provides for the operation of food services in all schools.

Exhibit G-1

PEOPLE'S PREPARATORY CHARTER SCHOOL Statement of Net Position Proprietary Funds As of June 30, 2022

	Business-Type
	Activities Enterprise Fund
ASSETS	Enterprise runu
Current Assets	
Cash and Cash Equivalents	\$0
Intergovernmental Receivable	
Federal	106,741
State	1,420
Total Current Assets	108,161
Total Assets	\$108,161
LIABILITIES	
Interfund	17,589
Total Current Liabilities	\$17,589
Net Position	
	00.570
Unrestricted	90,572
Total Net Position	\$108,161

Exhibit G-2

PEOPLE'S PREPARATORY CHARTER SCHOOL Statement of Revenues, Expenses, and Changes in Fund Net Assets Proprietary Fund For the Fiscal Year June 30, 2022

OPERATING REVENUES	Proprietary Fund Food Services
Local Sources	
Other Grants	\$846
PEBT 22	628
PEBT	614
EM Schools	32,654
Total Operating Revenues	34,742
OPERATING EXPENSES	
Salaries, wages and employee benefits	(50,000)
Supplies, Materials & Other	(289,483)
Rent and Overhead	(45,841)
Total Operating Expenses	(385,324)
Income (Loss) From Operations	(350,582)
Nonoperating Revenues	
State Sources	
State Sources	5,350
Federal Sources	
School Breakfast Program	99,829
National School Lunch Program	226,644
National School Snack Program	45,911
Total Nonoperating Revenues	377,734
Net Income (Loss) Before Transfer In	27,152
Transfer from General Fund	
Change in Net Position	27,152
Total Net Position- Beginning of Year	63,420
Total Net Position- End of Year	\$90,572

PEOPLE'S PREPARATORY CHARTER SCHOOL Statements of Cash Flows Proprietary Fund For the Fiscal Year Ended June 30, 2022

	Proprietary Fund
	Food Services
Cash flows from operating activities	\$34,742
Cash Payments to Suppliers for Goods and Services	(385,324)
Net Cash (Used) by Operating Activities	(350,582)
Cash Flows from Noncapital Financing Activities	
Cash Received from General Fund Transfer (Contribution)	
Cash Received from State and Federal Subsidy Reimbursements	290,197
Net Cash Provided by Noncapital Financing Activities	290,197
Cash Flows from Investing Activities	
Net Cash Provided by Investing Activities	
Net Increase in Cash and Cash Equivalents	(60,385)
Cash and Cash Equivalents, Beginning of Year	42,796
Cash and Cash Equivalents, End of Year	(\$17,589)
Reconciliation of Operating (Loss) to Net Cash	
Used by Operating Activities	
Operating (Loss)	\$27,152
Adjustments to Reconcile Operating (Loss) to	
Net Cash Used by Operating Activities	
Decrease in Accounts Receivable	(87,537)
Change in Assets and Liabilities	
Increase/(Decrease) in Accounts Payable	0
Total Adjustment	(87,537)
Net Cash Provided by (Used In) Operating Activities	(\$60,385)

FIDUCIARY FUNDS (NOT APPLICABLE)

PEOPLE'S PREPARATORY CHARTER SCHOOL Fiduciary Funds Combining Statement of Agency Fund Net Position As of June 30, 2022

PEOPLE'S PREPARATORY CHARTER SCHOOL
Nonexpendable Trust Fund
Combining Statement of Agency Fund Net Position
Fiduciary Funds
As of June 30, 2022

PEOPLE'S PREPARATORY CHARTER SCHOOL
Student Activity Agency Fund
Schedule of Receipts and Disbursements
Fiduciary Funds
For the Fiscal Year Ended June 30, 2022

PEOPLE'S PREPARATORY CHARTER SCHOOL
Payroll Agency Fund
Schedule of Receipts and Disbursements
Fiduciary Funds
For the Fiscal Year Ended June 30, 2022

PEOPLE'S PREPARATORY CHARTER SCHOOL Unemployment Compensation Insurance Trust Fund Statement of Receipts and Disbursements Fiduciary Funds For the Fiscal Year Ended June 30, 2022

STATISTICAL SECTION


This part of the People's Preparatory Charter School annual comprehensive financial report presents detailed information as a context for understanding what the information in the financial statements, note disclosures, and required supplementary information says about the school's overall financial health.

<u>Contents</u>	Exhibits
Financial Trends	J- I to J-5
These schedules contain trend information to help the reader understand how the government's financial performance and well-being have changed over time.	
Revenue Capacity	J-6 to J-9
These schedules contain information to help the reader assess the government's most significant local revenue source, the property tax.	
Debt Capacity	J-10 to J-13
These schedules present information to help the reader assess the affordability of the government's current levels of outstanding debt and the government's ability to issue additional debt in the future.	
Demographic and Economic Information	J-14 and J-15
These schedules offer demographic and economic indicators to help the reader understand the environment within which the government's financial activities take place.	
Operating Information	J-16 to J-20

understand how the information in the government's financial report relates to the services the government provides and the activities it performs.

These schedules contain service and infrastructure data to help the reader

Sources: Unless otherwise noted, the information in these schedules is derived from the annual comprehensive financial reports for the relevant year.



PEOPLE'S PREPARATORY CHARTER SCHOOL NET POSITION BY COMPONENT FOR THE FISCAL YEARS ENDED JUNE 30 ACCRUAL BASIS OF ACCOUNTING (UNAUDITED)

	 2022	2021	2020	2019	2018	2017
Governmental activities						
Invested in capital assets	\$ 225,465	\$ 251,392	\$ 383,932	\$ 516,472	\$ 649,012	\$ 781,552
Capital reserve	1,300,000	1,300,000	1,300,000	1,300,000	1,300,000	1,300,000
Unrestricted	5,523,706	4,040,423	2,619,430	2,556,715	2,332,991	2,297,819
Total governmental activities net position	\$ 7,049,171	\$ 5,591,815	\$ 4,303,362	\$ 4,373,187	\$ 4,282,003	\$ 4,379,371
Business-type activities Invested in capital assets, net of related debt Unrestricted Total business-type activities net position	\$ 90,572 90,572	\$ - 63,420 63,420	\$ 49,926 49,926	\$ - 22,988		
School-wide Invested in capital assets Capital reserve Unrestricted	\$ 225,465 1,300,000 5,614,278	251,392 1,300,000 4,103,843	383,932 1,300,000 2,699,356	649,012 1,300,000 2,332,991	649,012 1,300,000 2,332,991	781,552 1,300,000 2,297,819
Total school net position	\$ 7,139,743	\$ 5,655,235	\$ 4,383,288	\$ 4,282,003	\$ 4,282,003	\$ 4,379,371

Source: School Financial Statements

PEOPLE'S PREPARATORY CHARTER SCHOOL CHANGES IN NET POSITION FOR THE FISCAL YEARS ENDED JUNE 30 ACCRUAL BASIS OF ACCOUNTING (UNAUDITED)

	2022	2021	2020	2019	2018	2017
Expenses						· <u></u>
Governmental activities						
Instruction						
Regular	\$3,257,364	\$3,973,110	\$2,902,118	\$3,192,538	\$3,842,353	\$3,662,618
Support Services:						
General administration	4,942,581	3,444,586	4,195,332	1,892,273	2,167,737	2,492,662
School Administrative Services	680,169	582,834	634,158	2,427,913	1,702,324	1,243,229
On-behalf TPAF Social Security/Pension/Medical	950,319	763,236	656,240	769,684	677,565	644,378
Capital outlay	0	0	0	0	0	3,221
Unallocated depreciation	112,738	132,540	132,540	132,540	132,840	132,840
Total governmental activities expenses	9,943,171	8,896,306	8,520,388	8,414,948	8,522,819	8,178,948
Business-type activities:						
Food Proprietary Fund	385,324	56,127	185,404	200,216	217,818	224,303
Total business-type activities expense	385,324	56,127	185,404	200,216	217,818	224,303
Total school expenses	\$10,328,495	\$8,952,433	\$8,705,792	\$8,615,164	\$8,740,637	\$8,403,251
B						
Program Revenues						
Governmental activities:	Ć4 F2C 440	¢044.440	¢225.026	ć520.042	¢467.240	¢222.074
Operating grants and contributions	\$1,526,110	\$911,118	\$335,836	\$520,943	\$467,248	\$332,971
Capital grants and contributions	4.536.440	044.440	225.026	520.042	467.240	222.074
Total governmental activities program revenues	1,526,110	911,118	335,836	520,943	467,248	332,971
Business-type activities:						
Charges for services						
Food service	412,476	69,574	158,466	223,204	217,818	224,303
Total business type activities program revenues	412,476	69,574	158,466	223,204	217,818	224,303
Total school program revenues	1,938,586	980,692	494,302	744,147	685,066	557,274
Net (Expense)/Revenue						
Governmental activities	(\$8,417,061)	(\$7,985,188)	(\$8,184,552)	(\$7,894,005)	(\$8,055,571)	(\$7,855,977)
Business-type activities	\$27,152	\$13,347	\$26,938	\$22,988	\$0	\$0
Total school-wide net expense	(\$8,389,909)	(\$7,971,841)	(\$8,157,614)	(\$7,871,017)	(\$8,055,571)	(\$7,855,977)
Total soller mad not expense	(+0,000,000)	(7.,5.1,011)	(70,207,011)	(7.70.1,017)	(70,000,011)	(7.,000,011)

PEOPLE'S PREPARATORY CHARTER SCHOOL CHANGES IN NET POSITION FOR THE FISCAL YEARS ENDED JUNE 30 ACCRUAL BASIS OF ACCOUNTING (UNAUDITED)

	<u>2022</u>	<u>2021</u>	<u>2020</u>	<u>2019</u>	<u>2018</u>	<u>2017</u>
Governmental activities:						
Local share	\$0	\$5,014,004	\$908,472	\$888,838	\$951,819	\$909,116
State Share	5,943,119	853,937	5,331,127	5,145,708	5,374,682	5,894,530
State Aid	2,403,864	2,396,776	1,792,277	1,937,605	1,590,546	1,080,246
Federal Aid	0	3,686	3,294	858	5,201	
Miscellaneous income	12,380	1,005,238	80,037	12,180	35,655	66,214
Decrease in Net Capital Outlay	86,811	0	0	0	0	0
Total governmental activities	8,446,174	9,273,641	8,115,207	7,985,189	7,957,903	7,950,106
Business-type activities:						0
Transfers						0
Total business-type activities						0
Total school-wide	8,446,174	9,273,641	8,115,207	7,985,189	7,957,903	7,950,106
Change in Net Position (Decrease)						
Governmental activities	\$29,113	\$1,288,453	(\$69,345)	\$91,184	(\$97,668)	\$94,129
Business-type activities	\$27,152	\$13,347	\$26,938	\$22,988		\$0
Total school	\$56,265	\$1,301,800	(\$42,407)	\$114,172	(\$97,668)	\$94,129

PEOPLE'S PREPARATORY CHARTER SCHOOL FUND BALANCES - GOVERNMENTAL FUNDS FOR THE FISCAL YEARS ENDED JUNE 30 MODIFIED ACCRUAL BASIS OF ACCOUNTING (UNAUDITED)

	<u>2022</u>	<u>2021</u>	<u>2020</u>	2019	2018	<u>2017</u>
General Fund						
Capital reserve	\$ 1,300,000	\$ 1,300,000	\$ 1,300,000	\$ 1,300,000	\$ 1,300,000	\$ 1,300,000
Unassigned	4,095,463	4,040,423	2,619,430	2,556,715	2,332,991	2,297,411
Total general fund	\$ 5,395,463	\$ 5,340,423	\$ 3,919,430	\$ 3,856,715	\$ 3,632,991	\$ 3,597,411
All Other Governmental Funds						
Unassigned	\$ -	\$ -	-	-	-	
Total all other governmental funds	\$ -	\$ -	\$ -	\$ -	\$ -	\$ -

PEOPLE'S PREPARATORY CHARTER SCHOOL GOVERNMENTAL AND PROPRIETARY FUNDS REVENUES AND EXPENDITURES FOR THE FISCAL YEARS ENDED JUNE 30 MODIFIED ACCRUAL BASIS OF ACCOUNTING (UNAUDITED)

	2022	<u>2021</u>	<u>2020</u>	2019	<u>2018</u>	<u>2017</u>
Revenues						
Local tax Levy	\$0	\$853,937	\$908,472	\$888,838	\$951,819	\$909,116
Other local revenue	12,380	1,005,238	80,037	12,180	53,915	95,969
State sources	8,346,983	7,300,096	7,125,926	7,083,313	6,965,228	6,974,776
Federal sources	1,526,110	914,804	336,128	521,801	454,189	293,216
Proprietary	412,476	69,574	185,451	223,204	217,818	224,303
Total revenue	10,297,949	10,143,649	8,636,014	8,729,336	8,642,969	8,497,380
Expenditures						
Instruction	2,263,966	3,142,699	2,566,762	2,671,595	3,375,405	3,339,647
Regular Instruction						
Support Services:						
General administration	4,409,869	3,363,879	4,195,332	1,892,273	2,167,737	2,492,662
School administrative services/Plant	680,169	582,834	634,158	2,427,913	1,702,324	1,243,229
TPAF Social Security / Pension / Medical	950,319	763,236	656,240	769,684	677,265	644,378
Capital outlay	0	0	0	0	0	3,221
Proprietary	385,324	56,127	158,466	200,216	217,818	224,303
Special Revenue	1,526,110	911,118	335,356	520,943	467,248	322,971
Total expenditures	10,215,757	8,819,893	8,546,314	8,482,624	8,607,797	8,270,411
Excess (Deficiency) of revenues						
over (under) expenditures	\$ 82,192	\$ 1,323,756	\$ 89,700	\$ 246,712	\$ 35,172	\$ 226,969
Other Financing sources (uses)						
Transfers in						
Transfers out						
Total other financing sources (uses)						
Net change in fund balance	\$ 82,192	\$ 1,323,756	\$ 89,700	\$ 246,712	\$ 35,172	\$ 226,969




EXHIBIT J-5


PEOPLE'S PREPARATORY CHARTER SCHOOL General Fund - Other Local Revenue By Source For the Fiscal Years Ended June 30 (UNAUDITED)

-	Sale of Capital Assets	Donations	PPP/SBA Loan Forgiveness	Prior Year Refunds	Sale and Leaseback of Textbooks	Other Local	Totals
2017						66,714	66,714
2018						35,655	35,655
2019						12,180	12,180
2020						80,037	80,037
2021			951,886			53,352	1,005,238
2022						12,380	12,380

PEOPLE'S PREPARATORY CHARTER SCHOOL Assessed Value and Actual Value of Taxable Property For the Fiscal Year Ended June 30, 2022

PEOPLE'S PREPARATORY CHARTER SCHOOL Direct and Overlapping Property Tax Rates For the Fiscal Year Ended June 30, 2022

PEOPLE'S PREPARATORY CHARTER SCHOOL Principal Property Taxpayers For the Fiscal Year Ended June 30, 2022



PEOPLE'S PREPARATORY CHARTER SCHOOL Property Tax Levies and Collections For the Fiscal Year Ended June 30, 2022

PEOPLE'S PREPARATORY CHARTER SCHOOL Ratios of Outstanding Debt by Type For the Fiscal Year Ended June 30, 2022

PEOPLE'S PREPARATORY CHARTER SCHOOL Ratios of Net General Bonded Debt Outstanding For the Fiscal Year Ended June 30, 2022

PEOPLE'S PREPARATORY CHARTER SCHOOL Direct and Overlapping Governmental Activities Debt For the Fiscal Year Ended June 30, 2022



PEOPLE'S PREPARATORY CHARTER SCHOOL Legal Debt Margin Information For the Fiscal Year Ended June 30, 2022

PEOPLE'S PREPARATORY CHARTER SCHOOL Demographic and Economic Statistics For the Fiscal Year Ended June 30, 2022



PEOPLE'S PREPARATORY CHARTER SCHOOL Principal Employers For the Fiscal Year Ended June 30, 2022

PEOPLE'S PREPARATORY CHARTER SCHOOL Full-time Equivalent School Employees by Function/Program For the Fiscal Years Ended June 30 (UNAUDITED)

	2022	2021	2020	2019	2018	2017
Function/Program						
Instruction						
Regular	37	37	27	37	37	37
Special education	5	5	5	5	5	5
Other special education						
Vocational						
Other instruction	2		2			
Nonpublic school programs						
Adult/continuing education programs						
Support Services:						
Student & instruction related services	25	25	21	25	25	25
General administration	4	4	3	4	4	4
School administrative services	2	2	6	2	2	2
Other administrative services						
Central services						
Administrative Information Technology	1	1	0	1	1	1
Plant operations and maintenance	4	4	1	4	4	4
Pupil transportation						
Other support services						
Special Schools						
Food Service						
Child Care						
Total	80	78	65	78	78	78

Source: School Personnel Records

Exhibit J-17

PEOPLE'S PREPARATORY CHARTER SCHOOL Operating Statistics For the Fiscal Years Ended June 30 (UNAUDITED)

Pupil/Teacher Ratio

Fiscal Year	Enrollment	Operating Expenditures	Cost Per Pupil	Percentage Change	Teaching Staff	Elementary and Middle School	Senior High School	Average Daily Enrollment (ADE)	Average Daily Attendance (ADA)	% Change in Average Daily Enrollment	Student Attendance Percentage
2017	380	\$8,497,380	\$22,362	10.6%	37	0	37	380.0	337.9	1.0%	89%
2018	374	\$8,607,797	\$23,016	3.0%	37	0	37	373.8	336.4	-1.6%	90%
2019	373	\$8,641,872	\$23,169	0.4%	37	0	37	372.8	328.0	-0.3%	88%
2020	374	\$8,546,314	\$22,851	-1.4%	32	0	32	373.6	336.1	0.2%	90%
2021	379	\$8,819,893	\$23,271	1.8%	37	0	37	379.3	333.8	1.5%	88%
2022	351	\$10,215,757	\$29,105	25.1%	37	0	37	350.9	306.4	-7.5%	87%

Sources: School records

PEOPLE'S PREPARATORY CHARTER SCHOOL School Building Information For the Fiscal Years Ended June 30 (UNAUDITED)

	2022	2021	2020	2019	2018	2017
School Building						
Main Campus*						
Exclusive Space- Square Feet	35,041	35,041	35,041	35,041	35,041	35,041
Shared Space-Square Feet	17,466	17,466	17,466	17,466	17,466	17,466
Capacity (students)	380	380	380	380	380	380
Enrollment (year-end)	351	379	373	373	374	371
Number of Schools at June 30						
High School	1	1	1	1	1	1

Source: Charter School Office

^{*}People's Preparatory Charter School rents space from the Newark Public Schools. The School is co-located in a school building with two other district schools and district facilities and operational offices.

PEOPLE'S PREPARATORY CHARTER SCHOOL General Fund - Schedule of Required Maintenance For the Fiscal Year Ended June 30, 2022

PEOPLE'S PREPARATORY CHARTER SCHOOL INSURANCE SCHEDULE FOR THE FISCAL YEAR ENDED JUNE 30, 2022 UNAUDITED

		Coverage	De	ductible
Commercial Package - NJSIG:	•		•	
Property - Blanket Building and Contents	\$	500,000,000	\$	5,000
Accounts Receivable	\$	250,000	\$	5,000
Automobile Physical Damage		None		None
Electronic Data Processing Equipment	\$	200,000		None
Comprehensive General Liability - NJSIG:				
Occurrence Limit	\$	6,000,000		None
Automobile Liability	\$	6,000,000		None
Employee Benefit Liability	\$	6,000,000	\$	1,000
Workers' Compenstion - NJSIG:				
Statutory Benefits		Included		
Employer's Liability	\$	3,000,000		
Supplemental Indemnity Coverage		Included	\$	1,000
School Leaders Errors & Omissions - NJSIG:				
Limit Each Loss	\$	6,000,000	\$	1,000
Crime - NJSIG:				
Blanket Employee Dishonesty	\$	100,000	\$	1,000
Computer Fraud	\$	100,000	\$	1,000
Forgery	\$	100,000	\$	1,000
Theft/Disappearance/Destruction:				
Inside	\$	50,000	\$	1,000
Outside	\$	50,000	\$	1,000
Public Official Bonds - NJISG:				
Board Secretary	\$	180,000	\$	1,000


Source: People's Preparatory Charter School District Financial Reports.

CHARTER SCHOOL PERFORMANCE FRAMEWORK FINANCIAL INDICATORS

PEOPLES PREPARATORY CHARTER SCHOOL FINANCIAL PERFORMANCE - FINANCIAL RATIOS FOR THE FISCAL YEARS ENDED JUNE 30 (UNAUDITED)

Charter School Performance Framework Financial Indicators Near Term Indicators

	2022	2021	2020	2019	2018	2017
Cash	4,033,396	4,126,797	1,612,289	3,321,638	3,465,364	3,368,375
Current Assets	5,690,659	5,492,619	5,032,799	4,113,258	4,197,582	4,047,786
Capital Assets-Net	225,465	251,392	383,932	516,472	649,012	781,552
Total Assets	5,916,124	5,744,011	5,416,731	4,629,730	4,846,594	4,829,338
Current Liabilities	204,624	88,776	1,063,376	233,555	564,591	449,967
Long Term Liabilities	0	0	1,003,370	233,333	0	0
Total Liabilities	204,624	88,776	1,063,376	233,555	564,591	449,967
Net Position	5,711,500	5,655,235	4,353,355	4,396,178	4,282,003	4,379,371
Total Revenue	10,297,949	10,143,649	8,636,014	8,729,336	8,642,969	8,364,540
Total Expenses	(10,215,757)	(8,709,209)	(8,546,314)	(8,482,624)	(8,607,797)	(8,270,411)
Change in Net Position	82,192	1,434,440	89,700	246,712	35,172	94,129
Depreciation	112,738	132,540	132,540	132,540	132,540	132,540
Principal Payments	0	0	0	0	0	0
Interest payments	0	0	0	0	0	0
Final average daily enrollment	351	379	374	374	374	380
March 30th budgeted Enrollment	351	379	374	374	374	380
Near term indicators	2022	2021	2020	2019	2018	2017
CURRENT RATIO	27.81	61.8	4.73	17.61	7.43	7.49
Unrestricted days cash	144.11	172.95	68.86	142.92	146.32	148.66
Enrollment variance	0%	0%	0%	0%	0%	0%
Default	N/A	N/A	N/A	N/A	N/A	N/A
Total margin	1	14.14	4.73	17.61	0.3%	.011
Debt to Asset	N/A	N/A	N/A	N/A	N/A	N/A
Cash flow	(93,401)	2,514,508	, (1,709,349)	(143,726)	96,989	440,913
Debt Service Coverage ratio	N/A	N/A	N/A	N/A	N/A	N/A



GERALD D. LONGO

CERTIFIED PUBLIC ACCOUNTANT 62 OLD QUEENS BLVD. MANALAPAN, NEW JERSEY 07726-3648

TELEPHONE 732 446-4768

FAX 732 792-0868

EXHIBIT K-1

INDEPENDENT AUDITOR'S REPORT ON INTERNAL CONTROL OVER FINANCIAL REPORTING AND ON COMPLIANCE AND OTHER MATTERS BASED ON AN AUDIT OF FINANCIAL STATEMENTS PERFORMED IN ACCORDANCE WITH GOVERNMENT AUDITING STANDARDS

The Honorable Chairman and Members of the Board of Trustees People's Preparatory Charter School County of Essex Newark, New Jersey

I have audited, in accordance with auditing standards generally accepted in the United States of America and the standards applicable to financial audits contained in *Government Auditing Standards*, issued by the Comptroller General of the United States and audit requirements as prescribed by the Office of School Finance, Department of Education, State of New Jersey, the financial statements of the governmental activities, the business-type activities, each major fund, and the aggregate remaining fund information of the People's Preparatory Charter School ("the Charter School"), in the County of Union, State of New Jersey, as of and for the fiscal year ending June 30, 2022, and the related notes to the financial statements, which collectively comprise the Charter School's basic financial statements, and have issued my report thereon, dated March 8, 2023.

Report on Internal Control Over Financial Reporting

In planning and performing my audit of the financial statements, I considered the Charter School's internal control over financial reporting (internal control) to determine the audit procedures that are appropriate in the circumstances for the purpose of expressing my opinions on the financial statements, but not for the purpose of expressing an opinion on the effectiveness of the Charter School's internal control. Accordingly, I do not express an opinion on the effectiveness of the Charter School's internal control.

A deficiency in internal control exists when the design or operation of a control does not allow management or employees, in the normal course of performing their assigned functions, to prevent, or detect and correct, misstatements on a timely basis. A material weakness is a deficiency, or a combination of deficiencies, in internal control, such that there is a reasonable possibility that a material misstatement of the entity's financial statements will not be prevented, or detected and corrected on a timely basis. A significant deficiency is a deficiency, or a combination of deficiencies, in internal control that is less severe than a material weakness, yet important enough to merit attention by those charged with governance.

My consideration of internal control was for the limited purpose described in the first paragraph of this section and was not designed to identify all deficiencies in internal control that might be material weaknesses or significant deficiencies. Given these limitations, during my audit I did not identify any deficiencies in internal control that I consider to be material weaknesses. However, material weaknesses may exist that have not been identified.

Report on Compliance and Other Matters

As part of obtaining reasonable assurance about whether the Charter School's financial statements are free of material misstatement, I performed tests of its compliance with certain provisions of laws, regulations, contracts, and grant agreements, noncompliance with which could have a direct and material effect on the determination of financial statement amounts. However, providing an opinion on compliance with those provisions was not an objective of my audit, and accordingly, I do not express such an opinion. The results of my tests disclosed no instances of noncompliance or other matters that are required to be reported under *Government Auditing Standards and audit requirements as prescribed by the Office of School Finance, Department of Education, State of New Jersey*.

Purpose of this Report

The purpose of this report is solely to describe the scope of my testing of internal control and compliance and the results of that testing, and not to provide an opinion on the effectiveness of the Charter School's internal control or on compliance. This report is an integral part of an audit performed in accordance with Government Auditing Standards and audit requirements as prescribed by the Office of School Finance, Department of Education, State of New Jersey in considering the Charter School's internal control and compliance. Accordingly, this communication is not suitable for any other purpose.

Licensed Public School Accountant No. 20CS00206400

Gerald D. Longo

Certified Public Accountant

recold long

March 8, 2023

GERALD D. LONGO

CERTIFIED PUBLIC ACCOUNTANT 62 OLD QUEENS BLVD. MANALAPAN, NEW JERSEY 07726-3648

TELEPHONE 732 446-4768

FAX 732 792-0868

EXHIBIT K-2

INDEPENDENT AUDITOR'S REPORT ON COMPLIANCE FOR EACH MAJOR PROGRAM AND ON INTERNAL CONTROL OVER COMPLIANCE REQUIRED BY THE UNIFORM GUIDANCE AND NJ OMB 15-08

The Honorable Chairman and Members of the Board of Trustees People's Preparatory Charter School County of Essex Newark, New Jersey

Report on Compliance for Each Major Federal and State Program

Opinion on Each Major Federal and State Program

I have audited People's Preparatory Charter School's compliance with the types of compliance requirements identified as subject to audit in the OMB Compliance Supplement and the New Jersey State Aid/Grant Compliance Supplement that could have a direct and material effect on each of People's Preparatory Charter School's major Federal and State programs for the year ended June 30, 2022. People's Preparatory Charter School's major Federal and State programs are identified in the summary of auditor's results section of the accompanying schedule of findings and questioned costs.

In my opinion, People's Preparatory Charter School complied, in all material respects, with the types of compliance requirements referred to above that could have a direct and material effect on each of its major Federal and State programs for the year ended June 30, 2022.

Basis for Opinion on Each Major Federal and State Program

I conducted my audit of compliance in accordance with auditing standards generally accepted in the United States of America; the standards applicable to financial audits contained in Government Auditing Standards, issued by the Comptroller General of the United States; and the audit requirements of Title 2 U.S. Code of Federal Regulations Part 200, Uniform Administrative Requirements, Cost Principles, and Audit Requirements for Federal Awards (Uniform Guidance) and NJ OMB Circular 15-08. My responsibilities under those standards, the Uniform Guidance and NJ OMB Circular 15-08, are further described in the Auditor's Responsibilities for the Audit of Compliance section of my report.

I am required to be independent of People's Preparatory Charter School and to meet my other ethical responsibilities, in accordance with relevant ethical requirements relating to my audit. I believe that the audit evidence I have obtained is sufficient and appropriate to provide a basis for my opinion on

compliance for each major Federal and State programs. My audit does not provide a legal determination of People's Preparatory Charter School's compliance with the compliance requirements referred to above.

Responsibilities of Management for Compliance

Management is responsible for compliance with the requirements referred to above and for the design, implementation, and maintenance of effective internal control over compliance with the requirements of laws, statutes, regulations, rules, and provisions of contracts or grant agreements applicable to People's Preparatory Charter School's Federal and State programs.

Auditor's Responsibilities for the Audit of Compliance

My objectives are to obtain reasonable assurance about whether material noncompliance with the compliance requirements referred to above occurred, whether due to fraud or error, and express an opinion on People's Preparatory Charter School's compliance based on my audit. Reasonable assurance is a high level of assurance but is not absolute assurance and therefore is not a guarantee that an audit conducted in accordance with generally accepted auditing standards, Government Auditing Standards, the Uniform Guidance and NJ OMB Circular 15-08, will always detect material noncompliance when it exists. The risk of not detecting material noncompliance resulting from fraud is higher than for that resulting from error, as fraud may involve collusion, forgery, intentional omissions, misrepresentations, or the override of internal control. Noncompliance with the compliance requirements referred to above is considered material if there is a substantial likelihood that, individually or in the aggregate, it would influence the judgment made by a reasonable user of the report on compliance about People's Preparatory Charter School's compliance with the requirements of each major Federal and State programs as a whole.

In performing an audit in accordance with generally accepted auditing standards, Government Auditing Standards, the Uniform Guidance and NJ OMB Circular 15-08, I:

- Exercise professional judgment and maintain professional skepticism throughout the audit.
- Identify and assess the risks of material noncompliance, whether due to fraud or error, and design
 and perform audit procedures responsive to those risks. Such procedures include examining, on a
 test basis, evidence regarding People's Preparatory Charter School's compliance with the
 compliance requirements referred to above and performing such other procedures as I considered
 necessary in the circumstances.
- Obtain an understanding of People's Preparatory Charter School's internal control over compliance
 relevant to the audit in order to design audit procedures that are appropriate in the circumstances
 and to test and report on internal control over compliance in accordance with the Uniform
 Guidance and NJ OMB Circular 15-08, but not for the purpose of expressing an opinion on the
 effectiveness of People's Preparatory Charter School's internal control over compliance.
 Accordingly, no such opinion is expressed.

I am required to communicate with those charged with governance regarding, among other matters, the planned scope and timing of the audit and any significant deficiencies and material weaknesses in internal control over compliance that I identified during the audit.

Other Matters

The results of my auditing procedures disclosed no instances of noncompliance which are required to be reported in accordance with the Uniform Guidance and NJ OMB Circular 15-08.

Report on Internal Control over Compliance

A deficiency in internal control over compliance exists when the design or operation of a control over compliance does not allow management or employees, in the normal course of performing their assigned functions, to prevent, or detect and correct, noncompliance with a type of compliance requirement of a Federal and State program on a timely basis. A material weakness in internal control over compliance is a deficiency, or a combination of deficiencies, in internal control over compliance, such that there is a reasonable possibility that material noncompliance with a type of compliance requirement of a Federal and State program will not be prevented, or detected and corrected, on a timely basis. A significant deficiency in internal control over compliance is a deficiency, or a combination of deficiencies, in internal control over compliance with a type of compliance requirement of a Federal and State program that is less severe than a material weakness in internal control over compliance, yet important enough to merit attention by those charged with governance.

My consideration of internal control over compliance was for the limited purpose described in the Auditor's Responsibilities for the Audit of Compliance section above and was not designed to identify all deficiencies in internal control over compliance that might be material weaknesses or significant deficiencies in internal control over compliance. Given these limitations, during my audit I did not identify any deficiencies in internal control over compliance that I consider to be material weaknesses, as defined above. However, material weaknesses or significant deficiencies in internal control over compliance may exist that were not identified.

My audit was not designed for the purpose of expressing an opinion on the effectiveness of internal control over compliance. Accordingly, no such opinion is expressed.

The purpose of this report on internal control over compliance is solely to describe the scope of my testing of internal control over compliance and the results of that testing based on the requirements of the Uniform Guidance. Accordingly, this report is not suitable for any other purpose.

Licensed Public School Accountant No. 20CS00206400

Gerald D. Longo

Certified Public Accountant

Lead V long

March 8, 2023

PEOPLE'S PREPARATORY CHARTER SCHOOL Schedule of Expenditures of Federal Awards For the Fiscal Year Ended June 30, 2022

Federal/Grantor <u>Program Title</u>	Federal Assistance Listing <u>Number</u>	Federal Award Identification <u>Number</u>	Grant <u>Period</u>	Award <u>Amount</u>	Balance July 1, <u>2021</u>	Prior <u>Carry-over</u>	Cash <u>Received</u>	Budgetary Expenditures	Refund of Prior Years' Balances	<u>Adjust</u>	Deferred Revenue/ (Accounts Receivable) June 30, 2022	Due to State June 30, <u>2022</u>
Enterprise Fund: U.S. Department of Agricult	ure											
Pass-Through Programs:												
Passed-Through New Jerse		_										
Pandemic EBT Administrat		2022225900941	07/01/21-06/30/22	1,242	(7.000)		1,242	1,242			-	
National School Breakfast	10.553	211NJ304N1099	07/01/20-06/30/21	25,165	(7,029)		7,029	-			-	
National School Lunch	10.555	211NJ304N1099	07/01/20-06/30/21	39,888	(10,656)		10,656				-	
National School Snack	10.555	211NJ304N1099	07/01/20-06/30/21	2,784	(2,784)		2,784	00.000			(24.500)	
National School Breakfast	10.553	221NJ304N1099	07/01/21-06/30/22	99,829	-		68,249	99,829			(31,580)	
National School Snack	10.553	221NJ304N1099	07/01/21-06/30/22	226,644	-		164,932	226,644			(61,712)	
National School Lunch	10.555	221NJ304N1099	07/01/21-06/30/22	45,911	-		32,463	45,911			(13,448)	
EM Schools	10.555	221NJ304N1099	07/01/21-06/30/22	32,654	(20.460)		32,654	32,654			(4.05.740)	
Total Enterprise Fund/T	otai US Dept. (of Agriculture Pass Thro	ougn Programs	-	(20,469)		320,009	406,280			(106,740)	
Special Revenue Fund:												
U.S. Department of Educati												
Pass-Through Programs: 1		anan Ctata Dananturan	t of Education									
Title I Part A	84.010	S010A200030	07/01/20-09/30/21					311,038			(311,038)	
Title i Fait A	84.010	3010A200030	07/01/20-09/30/21	311,038	-			311,036			(311,036)	
Total ESEA				311,036	_			311,038			(311,038)	
Total ESEA				-				311,036			(311,036)	<u>-</u>
Special Education Cluster												
IDEA Part B	84.027A	H027A200100	07/01/20-09/30/21	82,927	_		20,431	82,927			(62,496)	
ARP IDEA Part B	84.027X	H027X210100	07/01/20-03/30/21	21,951			20,431	21,951			(21,951)	
Total Special Education Clu		110277210100	07/01/21-03/30/22	21,551			20,431	104,878			(84,447)	
Total Special Education Cla	J.C.			-			20,431	104,070			(04,447)	
Education Stabilization Fun	d Cluster											
Cares Act	84.425D	S425D200027	03/13/20-09/30/22	_	(98,632)			_			(98,632)	
CRRSA ESSER 11	84.425D	S425D210027	03/13/20-09/30/23	1,038,526	-		349,265	1,038,526			(689,261)	
CRRSA Learning Acceleratio	n 84.425D	S425D210027	03/13/20-09/30/23	15,702	-		15,702	15,702				
CRRSA Mental Health	84.425D	S425D210027	03/13/20-09/30/23	16,773	-			16,773			(16,773)	
ARP ESSER	84.425U	S425U210027	03/13/20-09/30/24	-	-		-	-			-	
Total Education Stabilizat	ion Fund Clust	er		-	(98,632)		364,967	1,071,001			(804,666)	
				-								•
				_								
Total Special Revenue/NJ De	ept. of Educati	on, Pass Through Progra	ams	_	(98,632)		385,398	1,486,917			(1,200,151)	-
				_								
General Fund												
Medical Assistance Program	ı (f. 93.778 2	2105NJ5MAP	07/01/21-06/30/22	-	-		-	-			-	
				_								
Total Expenditures of Feder	al Awards			_	\$ (119,101)	\$ -	\$ 705,407	\$ 1,893,197			\$ (1,306,891) \$	-

See accompanying notes to schedules of expenditures of Federal and State award programs.

Exhibit K-4 Schedule B

PEOPLE'S PREPARATORY CHARTER SCHOOL Schedule of Expenditures of State Financial Assistance For the Fiscal Year Ended June 30, 2022

		For the Fisc	ai Year Ended Juni	e 30, 2022					
State Grantor/Program Title NJ DEPT. OF EDUCATION	Grant or State Project Number	Grant <u>Period</u>	Award <u>Amount</u>	Balance <u>June 30, 2021</u>	Cash <u>Received</u>	Budgetary Expenditures	Prior Years' Balances	Adjustments	(Accts Rec) June 30, <u>2022</u>
GENERAL FUND									
Equalization Aid - State	22-495-034-5120-078	7/1/21-06/30/22	\$ 5,943,119	\$	5,943,119 \$	5,943,119			
Special Education Aid	22-495-034-5120-089	7/1/21-06/30/22	301,782	-	301,782	301,782			-
Security Aid	22-495-034-5120-084	7/1/21-06/30/22	166,600	-	166,600	166,600			-
Adjustment Aid	22-495-034-5120-085	7/1/21-06/30/22	985,163	-	985,163	985,163			
Reimbursed Social Security Tax	22-495-034-5094-003	7/1/21-06/30/22	115,879	-	115,879	115,879			-
On-Behalf-Teachers' Pension and Annuity Fund LT Disability	22-495-034-5094-004	7/1/21-06/30/22	766	-	766	766			-
On-Behalf-Teachers' Pension and Annuity Pension	22-495-034-5094-002	7/1/21-06/30/22	675,784	-	675,784	675,784			-
On-Behalf-Teachers' Pension Medical	22-495-034-5094-001	7/1/21-06/30/22	157,890		157,890	157,890	•	-	<u> </u>
Total General Fund / Total State Department of Education					8,346,983	8,346,983		-	
SPECIAL REVENUE FUND									
School Development Authority - Emergent Needs and Capital Maintenance			-	-	36,400	36,400			
NJ State Department of Education - Preschool Aid	22-495-034-5120-086	07/01/21-06/30/2022	-	-	-	-			-
Total Special Revenue Fund				-	36,400	36,400	•	-	
NJ STATE DEPT OF AGRICULTURE - DIRECT PROGRAMS									
ENTERPRISE FUND									
State School Lunch Program	21-100-010-3350-023	7/1/20-06/30/21	_	(155)	155	-			-
State School Lunch Program	22-100-010-3350-023	7/1/21-06/30/22	_	` -	3,929	5,349			(1,420)
Total Enterprise Fund				(155)	4,084	5,349	•	-	(1,420)
Total State Financial Assistance				\$ (155) \$	8,387,467	8,388,732		<u>.</u>	\$ (1,420)
On-Behalf-Teachers' Pension and Annuity Fund LT Disability	22-495-034-5094-004	7/1/21-06/30/22			(766)	(766)		·-	
On-Behalf-Teachers' Pension and Annuity Pension On-Behalf-Teachers' Pension and Annuity Pension	22-495-034-5094-004	7/1/21-06/30/22			(766) (675,784)	(675,784)			
On-Behalf-Teachers' Pension And Annuity Pension On-Behalf-Teachers' Pension Medical	22-495-034-5094-002	7/1/21-06/30/22							
On-benair-reachers Pension Medical	22-435-034-5034-001	//1/21-06/30/22		_	(157,890)	(157,890)			
Less Amounts Not Subject to Single Audit On Behalf payments				_	(834,440)	(834,440)		-	-
Total State Financial Assistance Subject to State Single Audit				\$ (155) \$	7,553,027	7,554,292		=	\$ (1,420)

See accompanying notes to schedules of expenditures of Federal and State award programs.

PEOPLE'S PREPARATORY CHARTER SCHOOL NOTES TO THE SCHEDULES OF EXPENDITURES OF FEDERAL AND STATE ASSISTANCE FOR THE FISCAL YEAR ENDED JUNE 30, 2022

NOTE 1. GENERAL

The accompanying schedules present the activity of all federal and state assistance programs of the Board of Trustees of the People's Preparatory Charter School. The Board of Trustees is defined in the Notes to the school's basic financial statements. All federal and state assistance received directly from federal and state agencies, as well as federal awards and state financial assistance passed through other government agencies is included on the schedule of expenditures of federal awards and state financial assistance.

NOTE 2. BASIS OF ACCOUNTING

The accompanying schedules are presented on the budgetary basis of accounting with the exception of programs recorded in the enterprise fund, which are presented using the accrual basis of accounting. These basis of accounting are described in Note 1 to the Charter School's basic financial statements. The information in these schedules is presented in accordance with the requirements of Title 2 U.S. Code of Federal Regulations Part 200, *Uniform Administrative Requirements, Cost Principles, and Audit Requirements for Federal Awards* (Uniform Guidance); and the provisions of New Jersey Department of the Treasury Circular Letter 15-08 OMB *Single Audit Policy for Recipients of Federal Grants, State Grants and State Aid.* Therefore, some amounts presented in the schedules may differ from amounts presented in, or used in the preparation of, the basic financial statements.

NOTE 3. RELATIONSHIP TO BASIC FINANCIAL STATEMENTS

The basic financial statements present the general fund and special revenue fund on a GAAP basis. Budgetary comparison statements or schedules (RSI) are presented for the general fund and special revenue fund to demonstrate finance-related legal compliance in which certain revenue is permitted by law or grant agreement to be recognized in the audit year, whereas for GAAP reporting revenue is not recognized until the subsequent year or expenditures have been made.

The general fund is presented in the accompanying schedules on the modified accrual basis. The special revenue fund is presented in the accompanying schedules on the grant account budgetary basis, which recognizes encumbrances as expenditures and also recognizes the related revenues, whereas the GAAP basis does not. The net adjustment to reconcile from the budgetary basis to GAAP basis is \$-0-. See Note 1 for a reconciliation of the budgetary basis to the GAAP basis of accounting for the special revenue fund. Awards and financial assistance revenues are reported in the school's basic financial statements on a GAAP basis as follows:

PEOPLE'S PREPARATORY CHARTER SCHOOL NOTES TO THE SCHEDULES OF EXPENDITURES OF FEDERAL AND STATE ASSISTANCE FOR THE FISCAL YEAR ENDED JUNE 30, 2022

	Federal	State	Total
General Fund		\$8,388,732	\$8,388,732
Special Revenue Fund	\$1,486,917	36,400	1,523,317
Proprietary Fund	406,280	<u>5,349</u>	411,629
Total Awards and Financial Assistance	\$1,893,197	\$8,430,481	\$10,323,678

NOTE 4. RELATIONSHIP TO FEDERAL AND STATE FINANCIAL REPORTS

Amounts reported in the accompanying schedules agree with the amounts reported in the related federal and state financial reports.

NOTE 5. OTHER INFORMATION

The amount reported as TPAF Pension Contributions represents the amount paid by the state on behalf of the Charter School for the year ended June 30, 2022. TPAF Social Security Contributions of \$115,879 represents the amount reimbursed by the state for the employer's share of social security contributions for TPAF members for the year ended June 30, 2022.

NOTE 6. ON-BEHALF PROGRAMS NOT SUBJECT TO STATE SINGLE AUDIT

On-behalf State Programs for TPAF Pension \$675,784 and Post-Retirement Medical Benefits of \$157,890 and long term disability Contributions of \$766 are not subject to a State single audit and, therefore, are excluded from major program determination. The Schedule of State Financial Assistance provides a reconciliation of State financial assistance reported in the schools basic financial statements and the amount subject to State single audit and major program determination.

NOTE 7. DE MINIMIS INDIRECT COST RATE

The School has not elected to use the 10 percent de minimis indirect cost rate allowed under the Uniform Guidance.

PART 1 – SUMMARY OF AUDITOR'S RESULTS

Financial Statement Section

Type of auditor's report issued:	Unmodified		
	YES	<u>NO</u>	
Internal control over financial reporting:			
Material weakness(es) identified:		X	
Significant deficiencies identified not considered to be material weakness(es)?		X	None Reported
Noncompliance material to financial statements noted?		X	
Federal Awards			
Internal control over compliance:			
Material weakness(es) identified?		X	
Significant deficiencies identified not considered to be material weakness(es)?		X	None Reported
Type of auditor's report on compliance for major programs:	Unmo	dified	
Any audit findings disclosed that are required to be Reported in accordance with 2CFR 200.516(a)?		X	
Identification of major programs:			
CFDA Number(s) FAIN Number Name of Federal Program or Cluster			
84.425 S425D210027 Education – Stabilization Fund Cluster			
Dollar threshold used to distinguish between type A and type B programs (.520)	\$750	,000	
Auditee qualified as low risk auditee:		Х	

PART 1 - SUMMARY OF AUDITOR'S RESULTS

State Awards Dollar threshold used to distinguish between type A and type B programs (.520)	<u>YES</u> \$750,	<u>NO</u> 000	
Auditee qualified as low risk auditee:	X		
Type of auditor's report issued:	Unmod	dified	
Internal control over major programs:			
Material weakness(es) identified:		X	
Significant deficiencies identified not considered to be material weakness(es)?		X	None Reported
Type of auditor's report on compliance for major programs:	Unmod	dified	
Any audit findings disclosed that are required to be Reported in accordance with NJOMB Circular Letter 15-08?		X	
Identification of major programs:			

CDFA Number(s)	Name of State Program or Cluster
22-495-034-5120-078	Equalization Aid
22-495-034-5120-084	Security Aid
22-495-034-5120-089	Special Education Aid
22-495-034-5120-085	Adjustment Aid

PART II – SCHEDULE OF FINANCIAL STATEMENT FINDINGS

This section identifies the significant deficiencies, material weaknesses, fraud, illegal acts, violations of provisions of contracts and grant agreements and abuse related to the financial statements in accordance with Government Auditing Standards and with audit requirements prescribed by the Division of Administration and Finance, Department of Education, State of New Jersey.

No financial statement findings noted that are required to be reported under Government Auditing Standards.

PART III – SCHEDULE OF FEDERAL AND STATE AWARD FINDINGS AND QUESTIONED COSTS

This section identifies the significant deficiencies, material weaknesses, and instances of noncompliance including questioned costs, related to the audit of major federal and state programs, as required by The Uniform Guidance and New Jersey OMB's Circular 15-08.

No federal and state award findings and questioned costs noted that are required to be reported in accordance of The Uniform Guidance or with NJOMB Circular 15-08.

PEOPLE'S PREPARATORY CHARTER SCHOOL SUMMARY OF SCHEDULE OF PRIOR-YEAR AUDIT FINDINGS AND QUESTIONED COSTS AS PREPARED BY MANAGEMENT FOR THE FISCAL YEAR ENDED JUNE 30, 2022

Status of Prior Year Findings

This section identifies the status of prior-year findings related to the basic financial statements and federal and state awards that are required to be reported in accordance with Chapter 6.12 of *Government Auditing Standards*, U.S. Uniform Guidance (section .315(a)(b)) and New Jersey OMB's Circular 15-08.

In accordance with government auditing standards, my procedures included a review of all prior year recommendations. There were no prior year findings.