ANNUAL COMPREHENSIVE
FINANCIAL REPORT
OF THE
NEW HORIZONS COMMUNITY
CHARTER SCHOOL
OF NEWARK, NEW JERSEY
FOR THE FISCAL YEAR ENDED
JUNE 30, 2022

### NEW HORIZON COMMUNITY CHARTER SCHOOL JUNE 30, 2022 TABLE OF CONTENTS

### **INTRODUCTORY SECTION**

Letter of Transmittal  Roster of Trustees and Officers  Consultants and Advisors	7
FINANCIAL SECTION	
Independent Auditor's Report on General Purpose Financial Statements and Supplementary Schedule of Expenditures of Federal Awards and State Financial Assistance	
Basic Financial Statements:	
A. School-wide Financial Statements	
A-1 Statement of Net Position	
B. Fund Financial Statements:	
Governmental Funds:	
B-1 Balance Sheet	
B-2 Statement of Revenues, Expenditures and Changes in Fund Balances	27
B-3 Reconciliation of the Statement of Revenues, Expenditures, and Changes in Fund Balances of Governmental Funds to the Statement of Activities	28
Proprietary Funds:	
B-4 Statement of Net Position	
B-5 Statement of Revenues, Expenses, and Changes in Net Position	
B-6 Statement of Cash Flows	31
Fiduciary Funds:	
B-7 Statement of Fiduciary Net Position – <b>Not Applicable</b>	
B-8 Statement of Changes in Fiduciary Net Position – <b>Not Applicable</b>	33
Notes to Financial Statements	34
Required Supplementary Information - Part II	
C. Budgetary Comparison Schedules:	
C-1 Budgetary Comparison Schedule General Fund	
Notes to Required Supplementary Information:	
C-3 Budget to GAAP Reconciliation	72

### NEW HORIZON COMMUNITY CHARTER SCHOOL JUNE 30, 2022 TABLE OF CONTENTS

### **Required Supplementary Information - Part III**

L. 3	chedules kelated to Accounting and Reporting for Pensions (GASD 66).	
	Schedule of the Charter School's Proportionate Share of the Net Pension Liability-PERS Schedule of Charter School Contributions - PERS	
L-3	Schedule of the Charter School Proportionate Share of the Net Pension Liability-TPAF	75
L-4	Notes to Required Supplementary Information Pension Schedules	76
M-1	Schedule of Changes in the State's Total OPEB Liability and Related Ratios	77
Oth	er Supplementary Information	
E. S	pecial Revenue Fund:	
E-1	Combining Schedule of Program Revenues and Expenditures,	70
<b>-</b> 2	Special Revenue Fund - Budgetary Basis	
E-2	Schedule of Preschool Education aid Budgetary Basis – <b>Not Applicable</b>	/8
G. F	Proprietary Funds:	
Ente	erprise Fund:	
	Combining Statement of Net Position	
	Combining Statement of Revenues, Expenses and Changes in Fund Net Position	
G-3	Combining Statement of Cash Flows	81
Fidu	iciary Funds:	
H-1	Combining Statement of Fiduciary Net Position – Not Applicable	82
H-2	Combining Statement of Changes in Fiduciary Net Position – Not Applicable	83
H-3	Student Activity Agency Fund Schedule of Receipts and Disbursements – Not Applicable	84
H-4	Payroll Agency Fund Schedule of Receipts and Disbursements – Not Applicable	85
H-5	Unemployment Compensation Insurance Trust Fund – Not Applicable	86
J. Fi	inancial Trends:	
J-1	Net Position by Component	87
J-2	Changes in Net Position	88
J-3	Fund Balances – Governmental Funds	90
J-4	Changes in Fund Balances – Governmental funds	91
J. R	evenue Capacity:	
J-5	General Fund - Other Local Revenue by Source – <b>Not Applicable</b>	92
J-6	Assessed Value and Actual Value of Taxable Property – Not Applicable	93
J-7	Direct and Overlapping Properties – Not Applicable	94
I-8	Principal Property Taxpavers – Not Applicable	95

### NEW HORIZON COMMUNITY CHARTER SCHOOL JUNE 30, 2022 TABLE OF CONTENTS

J. D	ebt Capacity:	
J-9	Property Tax Levies and Collections – Not Applicable	96
J-10	Ratios of Outstanding Debt by Type – <b>Not Applicable</b>	97
J-11	· 11	
J-12	Direct and Overlapping Governmental Activities Debt – Not Applicable	99
J. D	emographic and Economic Information:	
J-13	Legal Debt Margin Information – Not Applicable	100
J-14		
J. O	perating Information:	
J-15	1 1 7 11	
J-16	Full Time Equivalent School Employees by Function/Program	103
J-17	Operating Statistics	104
J-18		
J-19	General Fund - Schedule of Required Maintenance – Not Applicable	106
J-20	Insurance Schedule	107
J. C	harter School Performance Framework Financial Indicators:	
J-21	Near Term Indicators	108
SIN	GLE AUDIT SECTION K.	
K-1	Report on Compliance and on Internal Control over Financial Reporting Based on an Audit of	
	Financial Statements Performed in Accordance with Government Auditing Standards	109
K-2	Report on Compliance with Requirements Applicable to Each Major Program and Internal	
	Control Over Compliance in Accordance with The Uniform Guidance and New Jersey	
	OMB Circular letter 15-08	
K-3	Schedule of Expenditures of Federal Awards, Exhibit K-3	114
	Schedule of Expenditures of State Financial Assistance, Exhibit K-4	
K-5	Notes to the Schedule of Awards and Financial Assistance	116
K-6	Schedule of Finding and Questioned Costs	
	Section I – Summary of Auditor's Results	
	Section II – Financial Statement Findings	
	Section III – Federal Awards and State Financial Findings and Questioned Costs	
K-7	Summary Schedule of Prior Audit Findings	122



March 8, 2023

Commissioner
New Jersey Department of Education
100 Riverview Executive Plaza
CN 500
Trenton, NJ 08625

#### Dear Commissioner:

The Annual Comprehensive Financial Report of the New Horizons Community Charter School for the fiscal year ended June 30, 2022, is hereby submitted. Responsibility for both the accuracy of the data and completeness and fairness of the presentation, including all disclosures, rests with the management of the school. To the best of our knowledge and belief, the data presented in this report are accurate in all material respects and are reported in a manner designed to present fairly the financial position and results of operations of the various funds and account groups of the school. All disclosures necessary to enable the reader to gain an understanding of the school's financial activities have been included.

The Annual Comprehensive Financial Report is presented in four sections: introductory, financial, statistical and single audit. The introductory section includes this transmittal letter and list of principal officials. The financial section includes the general-purpose financial statements and schedules, as well as the auditor's report. The statistical section includes audited data from the school's first six fiscal years. The school is required to undergo an annual single audit in conformity with the requirements of 2 CFR 200-Uniform Administrative Requirements, Cost Principles and Audit Requirements for Federal Awards (U.S. Uniform Guidance), "Audits of State and Local Governments and Non-Profit Organizations," and the State Treasury Circular Letter 15-08 OMB, "Single Audit Policy for Recipients of Federal Grants, State Grants and State Aid Payments." Information related to this single audit, including the auditors' reports on internal control and compliance with applicable laws and regulations and findings and recommendations is included in the single audit section of this report.

1) <u>REPORTING ENTITY AND ITS SERVICES:</u> New Horizons Community Charter School constitutes an independent reporting entity within the criteria adopted by the Governmental Accounting Standards Board (GASB). All funds and account groups of the entity are included in this report.

New Horizons Community Charter School constitutes an independent reporting entity within the criteria adopted by the Governmental Accounting Standards Board (GASB). All funds and account groups of the entity are included in this report.

The New Horizons Community Charter School currently can serve 756 students from the cities of Newark, East Orange, Elizabeth, and Irvington. The main facility, a three-story newly constructed brick building, houses the main academic classes, including Art, Music, and Physical Education. There have been two newly built expansions to the main facility to support the school expanding to middle school grades in the past few years. The second property houses the Business Office.

The New Horizons Community Charter School is a Kindergarten through Eighth Grade school focusing on the overall growth and development of each child and the school community. During the 2022-2021, New Horizons Community Charter School has focused on providing the highest quality education possible, while navigating the challenges of the COVID-19 pandemic. The school is affiliated with Columbia University Teachers College, Scholastic Books, Newark Police Department, and the New Jersey Health Department.

2) ENROLLMENT OUTLOOK: The school's charter authorized a maximum enrollment of 756 students in grades kindergarten through eighth. At the end of the 2021-2022 school year the enrollment was 533 students. Class size is approximately 21 students per class.

Fiscal Year – June 30, 2022		
Grade	Student Enrollment (June 2022)	
K	20	
1	31	
2	57	
3	59	
4	66	
5	54	
6	49	
7	55	
8	63	

3) MAJOR ACCOMPLISHMENTS – New Horizons Community Charter School provided a challenging core curriculum for all students that is well aligned to the New Jersey Student Learning Standards. Under the NHCCS administration the school continues to improve student performance, character development and life skills. The following are some of the accomplishments:

### **Academic Progress and Achievement:**

Students at New Horizons Community Charter School need extra support for academic growth in terms of absolute progress for the 2021-2022 school year. Due to the COVID-19 pandemic students took the New Jersey Student Learning Assessments for the first time in 3 years during the Spring of 2022.

The overall New Jersey Student Learning Assessment passing rates for the Spring 2022(SY 2021-2022) were as follows (% in Level 4 and 5-College and Career Ready):

### 2021-2022:

<b>Grade 3- ELA</b> - 22.6 %	<b>Grade 3- Math</b> - 16.9 %
<b>Grade 4- ELA</b> - 18.5 %	<b>Grade 4- Math</b> - 5.5 %
<b>Grade 5- ELA</b> - 25 %	<b>Grade 5- Math</b> - 9.5 %
<b>Grade 6- ELA</b> - 17.8 %	Grade 6- Math- $1.7~\%$
<b>Grade 7- ELA</b> - 28.6 %	Grade 7- Math- $4.1\%$
<b>Grade 8- ELA</b> - 16.3 %	<b>Grade 8- Math</b> - 5.4 %
Schoolwide 21.8%:	Schoolwide: 7.6%

### **2020-2021:**

<b>Grade 3- ELA</b> - 59%	Grade 3- Math- 24%
<b>Grade 4- ELA-</b> 27%	<b>Grade 4- Math</b> - 33%
<b>Grade 5- ELA-</b> 26%	<b>Grade 5- Math-</b> 21%
<b>Grade 6- ELA</b> - 28%	<b>Grade 6- Math</b> - 26%
<b>Grade 7- ELA</b> - 26%	<b>Grade 7- Math</b> - 15%
<b>Grade 8- ELA-</b> 32%	<b>Grade 8- Math</b> - 37%

For comparison, below is the data from the 2019-2020 End of Year Diagnostic Assessments:

### 2019-2020:

<b>Grade 3- ELA</b> - 44%	Grade 3- Math- 21%
<b>Grade 4- ELA-</b> 20%	<b>Grade 4- Math</b> - 32%
<b>Grade 5- ELA-</b> 30%	<b>Grade 5- Math</b> - 34%
<b>Grade 6- ELA-</b> 23%	Grade 6- Math- 17%
<b>Grade 7- ELA</b> - 36%	<b>Grade 7- Math</b> - 21%
<b>Grade 8- ELA</b> - 31%	<b>Grade 8- Math</b> - 25%

### **Additional Accomplishments include:**

- Expanded personnel to include Math/Science and ELA/Social Studies coaches to support the academic growth of students.
- Expanded personnel to include a Literacy Coordinator to support necessary interventions and accelerated growth needs of students in ELA and mathematics.
- Continued HMH Professional Development for teachers in Mathematics and Science
- Continued iReady Professional Development for teachers in Mathematics and Reading Instruction, data analyses, and individualized intervention for each student.
- Continued use of data to drive instruction.

<sup>\*</sup>In Spring 2022, The New Jersey Department of Education administered the first NJSLA Testing since the beginning of the COVID-19 pandemic.

- 1:1 Laptop was provided to each student for learning both in school and at home in a remote environment
- Provided Extensive Professional Development to teachers in Social Emotional Learning

### Additional Accomplishments include:

- Parent/Guardian Meetings during the pandemic in a variety of topics
- In-Person Graduation for Grade 8 Students and a Moving on Up Ceremony for Kindergarten
- Expanded Cameras
- Laptop renewal of students in grades K through 8.
- Expansion of Technology on-site support
- Expansion of Curriculum Supports and Professional Development opportunities during remote and in-person instruction

### **Special Board Accomplishments:**

- Purchase of PPE for students and staff which includes masks and gloves
- Purchase of disinfectants at large scale
- New soap dispensers and disinfecting stations purchased and installed
- 4) INTERNAL ACCOUNTING CONTROLS: Management of the Charter School is responsible for establishing and maintaining an internal control structure designed to ensure that the assets of the School are protected from loss, theft or misuse and to ensure that adequate accounting data are compiled to allow for the preparation of financial statements in conformity with generally accepted accounting principles (GAAP). The internal control structure is designed to provide reasonable, but not absolute, assurance that these objectives are met. The concept of reasonable assurance recognized that: (1) the cost of a control should not exceed the benefits like to be derived: and (2) the valuation of costs and benefits requires estimates and judgments by management.

As a recipient of federal and state financial assistance, the School also is responsible for ensuring that an adequate control structure is in place to ensure compliance with applicable laws and regulations related to those programs. This internal control structure is also subject to periodic evaluation by the School management.

As part of the School's single audit described earlier, tests are made to determine the adequacy of the internal control structure, including that portion related to federal and state financial assistance programs, as well as to determine that the School has complied with applicable laws and regulations.

5) <u>BUDGETARY CONTROLS:</u> In addition to internal accounting controls, the School maintains budgetary controls. The objective of these budgetary controls is to ensure compliance with legal provisions embodied in the annual appropriated budget approved by the Board of Trustees and the State of New Jersey. Annual appropriated budgets are adopted for the general fund and the special revenue fund. The final budget amount as amended for the fiscal year is reflected in the financial section.

An encumbrance accounting system is used to record outstanding purchase commitments on a line item basis. Open encumbrances at year-end are either canceled or are included as reappropriations of fund balance in the subsequent year. Those amounts to be reappropriated are reported as reservations of fund balances at June 30, 2022.

- 6) ACCOUNTING SYSTEM AND REPORTS: The Charter Schools' accounting records reflect generally accepted accounting principles, as promulgated by the Government Accounting Standards Board (GASB). The accounting system of the School is organized on the basis of funds and account groups. These funds and account groups are explained in "Notes to the Financial Statements," Note 1
- 7) <u>FINANCIAL INFORMATION AT FISCAL YEAR END:</u> As demonstrated by the various statements and schedules included in the financial section of report, the School continues to meet its responsibility for sound financial management. The following schedule presents a summary of the General, Special Revenue Fund and Proprietary Fund revenues for the fiscal year ended June 30, 2022.

Revenue	Amount	Percent of Total	
Local	\$ 843,985	7%	
State	9,304,432	82%	
Federal	866,392	8%	
Proprietary Fund	408,756	3%	
Other	3,297	0%	
Total	<u>\$11,426,862</u>	<u>100%</u>	

The following schedule presents a summary of the General, Special Revenue and Proprietary Fund expenditures for the fiscal year ended June 30, 2022.

Expenditures	Amount	Percent of Total
General Current	\$7,962,493	82%
Capital Outlay	580,335	6%
Special Revenue	866,392	9%
Proprietary Fund	336,903	<u>3%</u>
Total	<u>\$9,746,123</u>	<u>100%</u>

8) <u>CASH MANAGEMENT:</u> The investment policy of the School is guided in large by the state Statute as detailed in "Notes to the Financial Statements," Note 2. The School had adopted a cash management plan, which requires it to deposit public funds in public depositories protected from loss under the provisions of the Governmental Unit Deposit Protection Act (GUDPA). GUDPA was enacted in 1970 to protect Governmental Units from a loss of funds on deposit with failed banking institutions in New Jersey. The law requires governmental units to deposit funds only in public depositories located in New Jersey, where the funds are secured in accordance with the Act.

9) <u>RISK MANAGEMENT:</u> The School carries various forms of insurance, including but not limited to general liability, automobile liability and comprehensive/collision, and hazard and theft insurance on property and Contents.

### 10) OTHER INFORMATION:

<u>Independent Audit</u> – State statutes require an annual audit by an independent Certified Public Accountant or Registered Municipal Accountant. The Accounting firm of Gerald D. Longo, CPA was selected by the Charter School.

In addition to meeting the requirements set forth in the state statutes, the Charter School is required to undergo an annual single audit in conformity with the provisions of the *Title 2 U.S. Code of Federal Regulations (CFR) Part 200, Uniform Administrative Requirements, Cost Principles, and Audit Requirements for Federal Awards* (Uniform Guidance), and the New Jersey OMB's Circular 15-08, "Single Audit Policy for Recipients of Federal Grants, State Grants, and State Aid. Information related to this single audit, including the auditor's report on internal control and compliance with applicable *laws and regulations* and findings and recommendations are included in the single audit section of this report.

Respectfully submitted,

taska Jones

Natasha Jones Principal

### **NEW HORIZONS COMMUNITY CHARTER SCHOOL**

### ROSTER OF TRUSTEES AND OFFICERS JUNE 30, 2022

### **BOARD OF TRUSTEES**

Mr. Edgar Nemorin, President

Dr. Obiefuna Okafor, Vice President

Ms. Cecilia Faulks, Member

Mr. Joseph Matara, Member

Ms. Nelly Noel, Member

### **CONSULTANTS AND ADVISORS**

### **AUDIT FIRM**

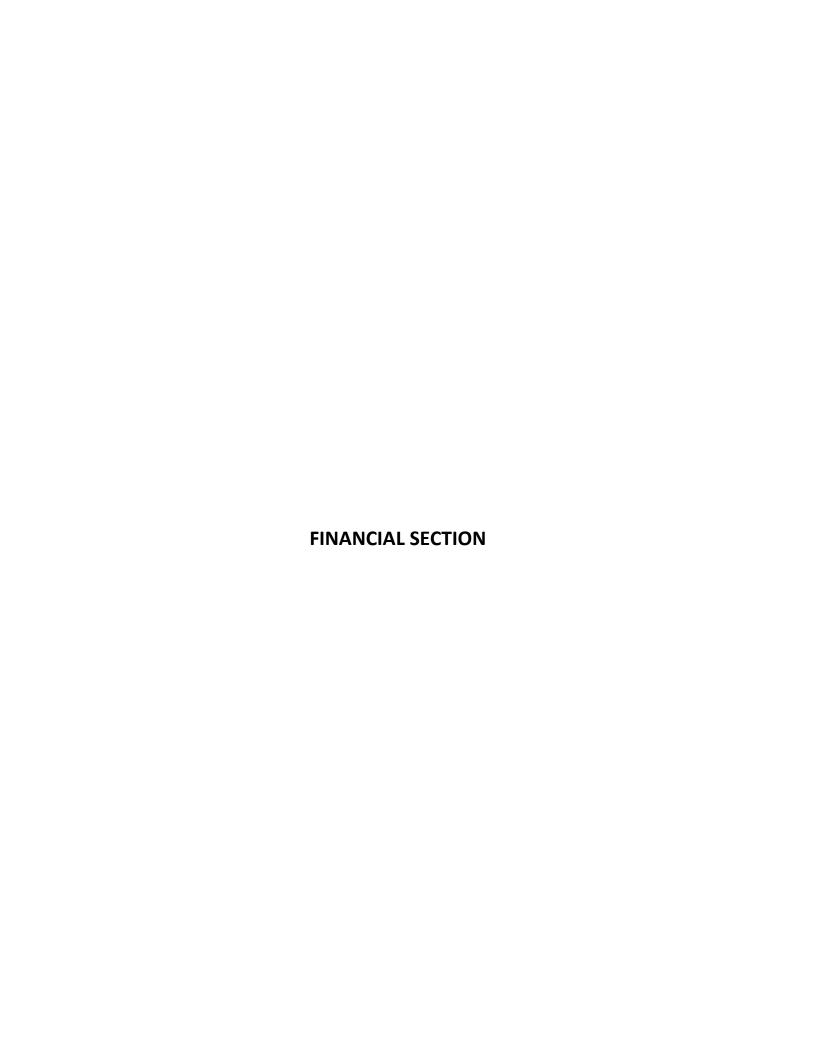
Gerald D. Longo, CPA 62 Old Queens Blvd. Manalapan, NJ 07726-3648

### **ATTORNEYS**

Mr. Melvin C. Randall Love and Randall Attorneys At Law 57 Washington Street East Orange, NJ 07107

### **OFFICIAL DEPOSITORY**

Chase Bank 475 Bloomfield Avenue 1<sup>st</sup> Floor Montclair, NJ 07042



### GERALD D. LONGO

CERTIFIED PUBLIC ACCOUNTANT 62 OLD QUEENS BLVD. MANALAPAN, NEW JERSEY 07726-3648

TELEPHONE 732 446-4768

FAX 732 792-0868

### **Independent Auditor's Report**

The Honorable Chairman and Members of the Board of Trustees New Horizons Community Charter School County of Essex Newark, New Jersey

### **Report on the Audit of the Financial Statements**

### **Opinions**

I have audited the accompanying financial statements of the governmental activities, the business-type activities, each major fund, and the aggregate remaining fund information of the New Horizons Community Charter School, as of and for the year ended June 30, 2022, and the related notes to the financial statements, which collectively comprise the New Horizons Community Charter School's basic financial statements as listed in the table of contents.

In my opinion, the financial statements referred to above present fairly, in all material respects, the respective financial position of the governmental activities, the business-type activities, each major fund, and the aggregate remaining fund information of the New Horizons Community Charter School as of June 30, 2022, and the respective changes in financial position, and, where applicable, cash flows thereof for the year then ended in accordance with accounting principles generally accepted in the United States of America.

#### **Basis for Opinions**

I conducted my audit in accordance with auditing standards generally accepted in the United States of America, the standards applicable to financial audits contained in Government Auditing Standards, issued by the Comptroller General of the United States, and audit requirements as prescribed by the Office of School Finance, Department of Education, State of New Jersey. My responsibilities under those standards and Specifications are further described in the Auditor's Responsibilities for the Audit of the Financial Statements section of my report. I am required to be independent of the New Horizons Community Charter School and to meet my other ethical responsibilities, in accordance with the relevant ethical requirements relating to my audit. I believe the audit evidence I have obtained is sufficient and appropriate to provide a basis for my audit opinions.

### **Emphasis of Matter**

Change in Accounting Principle

As discussed in the Notes to the financial statements, the New Horizons Community Charter School adopted the provisions of Governmental Accounting Standards Board Statement 87, Leases, effective July 1, 2021. My opinions are not modified with respect to this matter.

### **Responsibilities of Management for the Financial Statements**

Management is responsible for the preparation and fair presentation of the financial statements in accordance with accounting principles generally accepted in the United States of America, and for the design, implementation, and maintenance of internal control relevant to the preparation and fair presentation of financial statements that are free from material misstatement, whether due to fraud or error.

In preparing the financial statements, management is required to evaluate whether there are conditions or events, considered in the aggregate, that raise substantial doubt about the New Horizons Community Charter School's ability to continue as a going concern for twelve months beyond the financial statement date, including any currently known information that may raise substantial doubt shortly thereafter.

### Auditor's Responsibilities for the Audit of the Financial Statements

My objectives are to obtain reasonable assurance about whether the financial statements as a whole are free from material misstatement, whether due to fraud or error, and to issue an auditor's report that includes my opinions. Reasonable assurance is a high level of assurance but is not absolute assurance and therefore is not a guarantee that an audit conducted in accordance with generally accepted auditing standards, Government Auditing Standards, and the Specifications will always detect a material misstatement when it exists. The risk of not detecting a material misstatement resulting from fraud is higher than for one resulting from error, as fraud may involve collusion, forgery, intentional omissions, misrepresentations, or the override of internal control. Misstatements are considered material if there is a substantial likelihood that, individually or in the aggregate, they would influence the judgment made by a reasonable user based on the financial statements.

In performing an audit in accordance with generally accepted auditing standards, Government Auditing Standards, and the Specifications, I:

- Exercise professional judgment and maintain professional skepticism throughout the audit.
- Identify and assess the risks of material misstatement of the financial statements, whether due to fraud or error, and design and perform audit procedures responsive to those risks. Such procedures include examining, on a test basis, evidence regarding the amounts and disclosures in the financial statements.
- Obtain an understanding of internal control relevant to the audit in order to design audit procedures that are appropriate in the circumstances, but not for the purpose of expressing an opinion on the effectiveness of the New Horizons Community Charter School's internal control. Accordingly, no such opinion is expressed.

- Evaluate the appropriateness of accounting policies used and the reasonableness of significant accounting estimates made by management, as well as evaluate the overall presentation of the financial statements.
- Conclude whether, in my judgment, there are conditions or events, considered in the aggregate, that raise substantial doubt about the New Horizons Community Charter School's ability to continue as a going concern for a reasonable period of time.

I am required to communicate with those charged with governance regarding, among other matters, the planned scope and timing of the audit, significant audit findings, and certain internal control related matters that I identified during the audit.

### **Required Supplementary Information**

Accounting principles generally accepted in the United States of America require that the management's discussion and analysis; the schedules related to accounting and reporting for Pensions and Post-Retirement Benefits and the other required supplementary information and notes to the required supplementary information be presented to supplement the basic financial statements. Such information is the responsibility of management and, although not a part of the basic financial statements, is required by the Governmental Accounting Standards Board who considers it to be an essential part of financial reporting for placing the basic financial statements in an appropriate operational, economic, or historical context. I have applied certain limited procedures to the required supplementary information in accordance with auditing standards generally accepted in the United States of America, which consisted of inquiries of management about the methods of preparing the information and comparing the information for consistency with management's responses to my inquiries, the basic financial statements, and other knowledge I obtained during my audit of the basic financial statements. I do not express an opinion or provide any assurance on the information because the limited procedures do not provide us with sufficient evidence to express an opinion or provide any assurance.

### Other Information

My audit was conducted for the purpose of forming opinions on the financial statements that collectively comprise the New Horizons Community Charter School's basic financial statements. The accompanying Other Supplementary Information, as listed in the table of contents, is presented for purposes of additional analysis and is not a required part of the basic financial statements. The schedule of expenditures of federal and state awards is presented for purposes of additional analysis as required by Title 2 *U.S. Code of Federal Regulations (CFR) Part 200, Uniform Administrative Requirements, Cost Principles, and Audit Requirements for Federal Awards,* and New Jersey OMB's Circular 15-08, Single Audit Policy for Recipients of Federal Grants, State Grants and State Aid, and is also not a required part of the basic financial statements.

The combining fund financial statements and schedules and the schedule of expenditures of federal and state awards are the responsibility of management and were derived from and relate directly to the underlying accounting and other records used to prepare the basic financial statements. Such information has been subjected to the auditing procedures applied in the audit of the basic financial statements and certain additional procedures, including comparing and reconciling such information directly to the underlying accounting and other records used to prepare the basic financial statements or to the basic financial statements themselves, and other additional procedures in accordance with auditing standards

generally accepted in the United States of America. In our opinion, the combining fund financial statements and schedules and the schedule of expenditures of federal and state awards are fairly stated, in all material respects in relation to the basic financial statements as a whole.

### **Other Information**

Management is responsible for the other information included in the annual report. The other information comprises the Introductory and Statistical Sections but does not include the basic financial statements and my auditor's report thereon. My opinions on the basic financial statements do not cover the other information, and I do not express an opinion or any form of assurance thereon.

In connection with my audit of the basic financial statements, my responsibility is to read the other information and consider whether a material inconsistency exists between the other information and the basic financial statements, or the other information otherwise appears to be materially misstated. If, based on the work performed, I conclude that an uncorrected material misstatement of the other information exists, I am required to describe it in my report.

### Other Reporting Required by Government Auditing Standards

In accordance with Government Auditing Standards, I have also issued my report dated March 8, 2023, on my consideration of the New Horizons Community Charter School's internal control over financial reporting and on my tests of its compliance with certain provisions of laws, regulations, contracts, and grant agreements and other matters. The purpose of that report is solely to describe the scope of my testing of internal control over financial reporting and compliance and the results of that testing, and not to provide an opinion on the effectiveness of the New Horizons Community Charter School's internal control over financial reporting or on compliance. That report is an integral part of an audit performed in accordance with Government Auditing Standards in considering the New Horizons Community Charter School's internal control over financial reporting and compliance.

Licensed Public School Accountant No. 20CS00206400

Gerald D. Longo

Certified Public Accountant

Oseral V. Congo

March 8, 2023

REQUIRED SUPPLEMENTARY INFORMATION MANAGEMENT'S DISCUSSION AND ANALYSIS

This section of New Horizons Community Charter School annual financial report presents its discussion and analysis of the New Horizons Community Charter School's financial performance during the fiscal year that ended on June 30, 2022. Please read it in conjunction with the transmittal letter at the front of this report and the New Horizons Community Charter School's financial statements, which immediately follows this section.

#### **FINANCIAL HIGHLIGHTS**

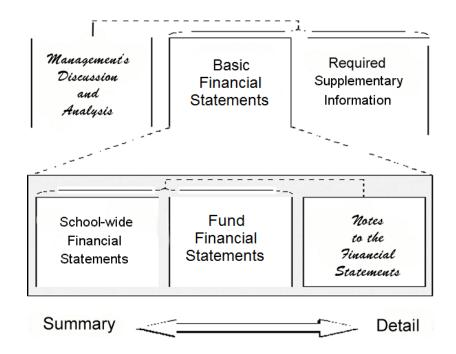
Key financial highlights for the 2021-22 fiscal year include the following:

- Total Net Position Schoolwide was \$14,766,435.
- Total Net Position Schoolwide increased by \$1,810,641 from July 20, 2021 to June 30, 2022.
- The General Fund balance unassigned at June 30, 2022 is \$4,956,141, an increase of \$1,608,886 when compared with the beginning balance at July 1, 2021.

#### **OVERVIEW OF THE FINANCIAL STATEMENTS**

The financial section of the annual report consists of four parts – Independent Auditor's Report, required supplementary information that includes the management's discussion and analysis (this section), the basic financial statements, and supplemental information. The basic financial statements include two kinds of statements that present different views of the New Horizons Community Charter School.

Figure A-1. Required Components of the Board's Annual Financial Report



- The first two statements are school-wide financial statements that provide both short-term and long-term information about the New Horizons Community Charter School's overall financial status.
- The remaining statements are fund financial statements that focus on individual parts of the New Horizons Community Charter School, reporting the New Horizons Community Charter School's operation in more detail than the school-wide statements.
- The governmental funds statements tell how basic services such as regular and special education were financed in short term as well as what remains for future spending.
- Proprietary funds statements offer short- and long-term financial information about the Food Service activities the New Horizons Community Charter School operates like businesses.

The financial statements also include notes that explain some of the information in the statements and provide data that are more detailed. Figure A-1 summarizes the major features of the New Horizons Community Charter School's financial statements, including the portion of the New Horizons Community Charter School's activities they cover and the types of information they contain. The remainder of this overview section of management's discussion and analysis highlights the structure and contents of each of the statements.

Figure A-2 - Major Features of the School-wide and Financial Statements

	School-wide Statements	Fund Financial Stat	ements
		Governmental Funds	Proprietary Funds
Scope	Entire school (except fiduciary funds)	The activities of the New Horizons Community Charter School that are for the school operations and not proprietary or fiduciary, such as teachers' salaries, special education and building maintenance, food service, and community education	Activities the New Horizons Community Charter School operates similar to private businesses: Internal service fund
Required financial statements	Statement of net position	Balance sheet	Statement of net position
	Statement of activities	Statement of revenue expenditures and changes in fund balances	Statement of revenue, expenses, and changes in fund net position
Accounting Basis and measurement focus	Accrual accounting and economic resources focus	Modified accrual accounting and current financial focus	Statement of cash flows Accrual accounting and economic resources focus
Type of asset/liability information	All assets and liabilities, both financial and capital, short-term and long-term	Generally assets expected to be used up and liabilities that come due during the year or soon there after; no capital assets or long-term liabilities included	All assets and liabilities, both financial and capital, and short-term and long- term
Type of inflow/out flow information	All revenues and expenses during year, regardless of when cash is received or paid	Revenues for which cash is received during or soon after the end of the year; expenditures when goods or services have been received and the related liability is due and payable	All revenues and expenses during the year, regardless of when cash is received or paid

#### School-wide Statements

The school-wide statements report information about the New Horizons Community Charter School as a whole using accounting methods similar to those used by private-sector companies. The statement of net position includes all of the New Horizons Community Charter School's assets and liabilities. All of the current year's revenue and expenses are accounted for in the statement of activities regardless of when cash is received or paid.

The two school-wide statements report the New Horizons Community Charter School's net position and how they have changed. Net position – the difference between the New Horizons Community Charter School's position and liabilities – are one way to measure the New Horizons Community Charter School's financial health or position.

In the school-wide financial statements, the New Horizons Community Charter School's activities are shown in two categories:

- Governmental activities- Most of the New Horizons Community Charter School's basic services are included here, such as regular and special education, transportation, administration, food services, and community education. Property taxes and state aid finance most of these activities.
- Business-type activities- The New Horizons Community Charter School's Food Service Fund is included here.

### **Fund Financial Statements**

The fund financial statements provide more detailed information about the New Horizons Community Charter School's funds – focusing on its most significant or "major" funds – not the New Horizons Community Charter School as a whole.

Funds are accounting devices the New Horizons Community Charter School uses to keep track of specific sources of funding and spending on particular programs:

Some funds are required by State law and by bond covenants.

The New Horizons Community Charter School use other funds, established in accordance with the State of New Jersey Uniform Chart, to control and manage money for particular purposes (e.g., repaying its long-term debts) or to show that it is properly using certain revenues (e.g., federal funds).

The New Horizons Community Charter School has two kinds of funds:

- Governmental funds- Most of the New Horizons Community Charter School's basic services are included in governmental funds, which generally focus on (1) how cash and other financial assets that can readily be converted to cash flow in and out and (2) the balances left at year-end that are available for spending. Consequently, the governmental funds statements provide a detailed short-term view that helps to determine whether there are more or fewer financial resources that can be spent in the near future to finance the New Horizons Community Charter School's programs. Because this information does not encompass the additional long-term focus of the school-wide statements, we provide additional information at the bottom of the governmental funds statements that explain the relationship (or differences) between them.
- **Proprietary funds** Services for which the New Horizons Community Charter School charges a fee are generally reported in proprietary funds. Proprietary funds are reported in the same way as the school-wide statements.

#### FINANCIAL ANALYSIS OF THE NEW HORIZONS COMMUNITY CHARTER SCHOOL AS A WHOLE

**Net position.** The New Horizons Community Charter School's total net position is \$14,766,435 on June 30, 2022. (See Table A-1).

Governmental	\$14,608,731
Enterprise Fund	157,704
Total	<u>\$14,766,435</u>

The Statement of Net Position reflects total capital assets of \$15,661,224 net of assumed depreciation of \$3,812,414 from inception and a mortgage balance of \$460,417 resulting in a net capital asset amount of \$11,388,393.

### THE NEW HORIZONS COMMUNITY CHARTER SCHOOL

### Management's Discussion and Analysis Year Ended June 30, 2022 (Unaudited)

The New Horizons Community Charter School's financial position during the school year 2021-2022 is the product of these factors:

- Total school wide revenues were \$11,426,862.
- Total school wide expenditures were \$9,746,123.

### Table A-1 NEW HORIZONS COMMUNITY CHARTER SCHOOL Statement of Net Position - Schoolwide As of June 30, 2022

·	<u>Total</u>
Current and Other Assets	\$5,535,445
Pension Deferred Outflows	496,269
Capital Assets	11,848,810
Total Assets and Pension Deferred Outflows	\$17,880,524
Liabilities - Current	\$421,600
Net Pension Liability - Noncurrent	1,258,479
Mortage Payable - Current/Non Current	460,417
Pension Deferred Inflows	973,593
Total Liabilities and Pension Deferred Outflows	\$3,114,089
Net Position	<del>-                                    </del>
Invested In Capital Assets	11,388,393
Unrestricted	3,378,042
Total Net Position	\$14,766,435
Fund Balance - June 30, 2022	\$5,113,845
Invested In Capital Assets, Net of Related Debt	11,388,393
Net Position before Pension Adjustment	16,502,238
Less Mortgage Payable - Current/Non Current	0
Less: Pension Adjustment (Deficit) (Note 14)	(1,735,803)
Net Position - June 30, 2022	\$14,766,435

Total Governmental and Business Activities revenues & beginning assets are adjusted by net adjusted expenditures resulting in a calculation of net position Governmental of \$14,766,435 on June 30, 2022.

# Table A-2 NEW HORIZONS COMMUNITY CHARTER SCHOOL Changes in Net Position - School Wide For the Fiscal Year Ended June 30, 2022

Revenues	Total
Program revenues	
Charges for services	\$ -
General revenues	
Local Share	843,985
State Aid-Unrestricted	5,214,942
State Aid	4,133,931
Federal Aid	821,951
Proprietary Fund	408,756
Other	3,297
Total Revenues	\$ 11,426,862
Expenses	
Regular Instruction	3,341,204
General Administrative	2,457,975
School Administrative	1,333,519
On-behalf TPAF Social Security / Pension / Medical	1,696,187
Capital Outlay	580,335
Proprietary Fund	336,903
Total Expenses	\$ 9,746,123
Increase in net position before adjustments	1,680,739
Net Position - Beginning July 1, 2021	12,883,941
Increase in net capital outlay, net of debt	(29,059)
Less: Pension Adjustment Net ( Note 14)	230,814
Total Net Position - Ending June 30, 2022	\$ 14,766,435

## Table A-3 (See Exhibit A-2) NEW HORIZONS COMMUNITY CHARTER SCHOOL Changes in Total and Net Cost of Services - Schoolwide For the Fiscal Year Ended June 30, 2022

Functions/Programs	Source	Total Cost Source Services			of Net Cost of Services			
Instruction Regular	•		3,341,204		2,492,375			
Support Services								
General Administrative Services	B-2		2,457,975		2,440,412			
School Administrative Services	B-2		1,333,519		1,333,519			
Enterprise Fund	G-2		1,696,187		1,696,187			
On-behalf TPAF Social Security	B-2		580,335		580,335			
Capital Outlay	B-2		336,903		336,903			
<b>Total Schoolwide Activities</b>		\$	9,746,123	\$	8,879,731			

### FINANCIAL ANALYSIS OF THE NEW HORIZON COMMUNITY CHARTER SCHOOL FUNDS

The financial performance of the New Horizons Community Charter School as a whole is reflected in its schoolwide activities Exhibit A-2. As the New Horizons Community Charter School completed the year, its general fund reported a fund balance of \$4,956,141.

Revenues for the New Horizons Community Charter School's school-wide funds were \$11,426,862 while total expenses were \$9,746,123 (Table A-2) (Exhibit A-2).

#### **GENERAL FUND**

The General Fund includes the primary operations of the New Horizons Community Charter School in providing educational services to students from grade K through grade 8.

The following schedule presents a summary of Revenues School-Wide. The summary reflects the dollar increase (decrease) from the prior year.

### Table A-4 (See Exhibit B-2) NEW HORIZONS COMMUNITY CHARTER SCHOOL Changes in Revenues - School Wide For the Fiscal Years Ended June 30

Revenues	Year Ended 06/30/2022	Year Ended 06/30/2021			Amount of Increase (Decrease)
Local Sources:					
Local Share	\$ 843,985	\$	880,955	\$	(36,970)
Other Local Revenue	3,297		5		3,292
Total Local Sources	\$ 847,282	\$	880,960	\$	(33,678)
Intergovernmental					
State Sources	9,348,873		9,343,357		5,516
Federal Sources	821,951		782,116		39,835
Proprietary Fund	 408,756		260,930		147,826
Total Intergovernmental Sources	\$ 10,579,580	\$	10,386,403	\$	193,177
Total Revenue	\$ 11,426,862	\$	11,267,363	\$	159,499

The following schedule presents a summary of expenditures – School Wide. The summary reflects the dollar increase (decrease) from the prior year.

### Table A-5 (See Exhibit B-2) NEW HORIZONS COMMUNITY CHARTER SCHOOL Changes in Expenditures - School Wide For the Fiscal Years Ended June 30

Expenditures	Year Ended 06/30/2022		-	ear Ended 6/30/2021	Amount of Increase (Decrease)
Current:					
Regular Instruction	\$	3,341,204	\$	3,402,147	\$ (60,943)
General Administrative Services		2,457,975		2,427,816	30,159
School Administration		1,333,519		1,154,696	178,823
On-behalf TPAF Social Security / Pension / Medical		1,696,187		1,699,755	(3,568)
Capital outlay		580,335		791,177	(210,842)
Proprietary Fund		336,903		184,781	152,122
Total Expenditures	\$	9,746,123	\$	9,660,372	\$ 85,751

#### **UNASSIGNED FUND BALANCE AS A PERCENTAGE OF EXPENDITURES**

The following table shows Unreserved fund balance:

### Table A-6 NEW HORIZONS COMMUNITY CHARTER SCHOOL Changes in Fund Balance- School Wide For the Fiscal Years Ended June 30

	<u>2022</u>	<u>2021</u>	<u>2020</u>	<u>2019</u>	<u>2018</u>	<u>2017</u>
Unreserved						
<b>Fund Balance</b>	5,113,845	3,347,255	1,826,115	1,432,683	1,547,813	1,081,554
Expenditures	9,746,123	9,660,372	10,270,552	12,834,428	10,607,945	8,619,598
Percentages	52%	35%	18%	11%	15%	13%

The New Horizons Community Charter School values its fund balances as a vehicle for addressing unbudgeted and emergent needs that occur during school year.

### **CAPITAL ASSETS**

By the end of fiscal year ended June 30, 2022, in the General Fund, the New Horizons Community Charter School had invested \$15,661,224 in a broad range of capital assets, including building and improvements, computers, audio-visual equipment, and administrative offices, etc. (More detailed information about capital assets can be found in Note 4 to the financial statements.) Total General Fund depreciation expense for the year ended June 30, 2022 was \$454,059.

### Table A-7 NEW HORIZONS COMMUNITY CHARTER SCHOOL Capital Assets - School Wide For the Fiscal Year Ended June 30, 2022

Land	\$1,302,060
Building and Improvements	11,373,345
Equipment	2,985,819
Total - General Fund	\$15,661,224
Less: Accumulated Depreciation	(3,712,414)
	4
Total - Net Capital Assets General Fund	\$11,948,810

#### FACTORS BEARING ON THE SCHOOL'S FUTURE

While many factors influence the Charter School's future, the availability of State funding and the economy will have the most impact on educational and fiscal decisions in the future.

These and many other factors were considered by the Charter School's administration during the process of developing the fiscal year 2022-23 budget. The primary factors were the Charter School's projected student population, anticipated state and federal aid as well as increasing salary and related benefit costs. These indicators were considered when adopting the budget for fiscal year 2022-2023.

#### CONTACTING THE NEW HORIZON COMMUNITY CHARTER SCHOOL'S FINANCIAL MANAGEMENT

This financial report is designed to provide our citizens, taxpayers, customers, and investors and creditors with a general overview of the New Horizons Community Charter School's finances and to demonstrate the New Horizons Community Charter School's accountability for the money it receives. If you have questions about this report or need additional financial information, contact the Business Office, New Horizons Community Charter School, 45-59A Hayes Street, Newark, New Jersey 07103.

# BASIC FINANCIAL STATEMENTS The basic financial statements provide a financial overview of the New Horizons Community Charter School's operations. These financial statements present the financial position and operating results of all funds as of June 30, 2022.



### NEW HORIZONS COMMUNITY CHARTER SCHOOL Statement of Net Position As of June 30, 2022

		vernmental Activities	iness-type ctivities	 Total
ASSETS			22.524	
Cash and Cash Equivalents	\$	5,026,036	\$ 32,501	\$ 5,058,537
Receivables		351,705	125,203	476,908
Capital assets, net		11,848,810		11,848,810
Total Assets		17,226,551	157,704	 17,384,255
Deferred outflows of resources				
Pension deferred outflows		496,269		496,269
Total assets and deferred outflows of resources	\$	17,722,820	\$ 157,704	\$ 17,880,524
LIABILITIES				
Accounts payable	\$	225,037	\$ -	\$ 225,037
Due to Districts		143,751		143,751
Deferred revenue		52,812		52,812
Mortgage Payable:				
Due within one year		425,000		425,000
Due beyond one year (NonCurrent)		35,417		35,417
Net pension liability - noncurrent		973,593		973,593
Total liabilities		1,855,610		1,855,610
Deferred inflows of resources				
Pension deferred inflows		1,258,479		 1,258,479
NET POSITION				
Invested in capital assets, net of related debt		11,388,393		11,388,393
Unrestricted		3,220,338	157,704	3,378,042
Total net position		14,608,731	 157,704	 14,766,435
Total Liabilities and Net Position	\$	17,722,820	\$ 157,704	\$ 17,880,524
Fund Balance June 30, 2022 - B-1 - Governmental		\$4,956,141		
Cost of capital assets net accumulated depreciation		+ 1,000,00		
(Net of mortage payable of \$460,417)	_	11,388,393		
Net position before pension adjustments		16,344,534		
Less pension adjustments - net (Note 16) (Deficit)		(1,735,803)		
Total net position June 30, 2022 - Governmental		\$14,608,731		

The accompanying Notes to the Basic Financial Statements are an integral part of this statement.

#### Exhibit A-2

### NEW HORIZON COMMUNITY CHARTER SCHOOL Statement of Activities For the Fiscal Year Ended June 30, 2022

			Program Revenues					Changes in Net Position						
			Charges for		Operating Grants and	Capital Grants and	Gr	overnmental	Business-type					
Functions/Programs		Expenses	Services		ntributions	Contributions		Activities	Activities		Total			
Governmental activities:														
Instruction:														
Regular	\$	(3,341,204)		\$	(848,829)		\$	(2,492,375)		\$	(2,492,375)			
Support services:		0												
General administatrion		(2,457,975)			(17,563)			(2,440,412)			(2,440,412)			
School administrative services/ operations plant serv.		(1,333,519)						(1,333,519)			(1,333,519)			
On - behalf TPAF Social Security/Pension		(1,696,187)						(1,696,187)			(1,696,187)			
Capital Outlay		(580,335)						(580,335)			(580,335)			
Total governmental activities		(9,409,220)			(866,392)			(8,542,828)			(8,542,828)			
Business-type activities:														
Food Service		(336,903)	(336,903)						(336,903)		(336,903)			
Total business-type activities									(336,903)		(336,903)			
Total primary government		(9,746,123)	\$ (336,903)	\$	(866,392)		\$	(8,542,828)	\$ (336,903)	\$	(8,879,731)			
	Ger	neral revenues:												
			Local Share					843,985			843,985			
			State Share					5,214,942	-		5,214,942			
			State Aid					4,089,490	5,480		4,094,970			
			Federal Aid						332,011		332,011			
			Miscellaneous I	Reven	ue			3,297	71,265		74,562			
			<b>Total Revenue</b>					10,151,714	408,756		10,560,470			
			Net Increase (D	ecrea	se) in Fund ba	lance		1,608,886	71,853		1,680,739			
	Net	Decrease in Cap	ital Outlay, Net o	of Deb	t			(29,059)			(29,059)			
	Cha	inge in Net Positi	on for year ende	d Jun	e 30, 2022			1,579,827	71,853		1,651,680			
	Net	Decrease in Pen	sion Liability					230,814			230,814			
	Net	Position - begini	ning - July 1, 202	1				12,798,090	85,851		12,883,941			
	Net	Position - ending	g - June 30, 2022				\$	14,608,731	157,704	\$	14,766,435			

The accompanying Notes to Financial Statements are an integral part of this document





### NEW HORIZONS COMMUNITY CHARTER SCHOOL Balance Sheet Governmental Funds As of June 30, 2022

	General Reve			Special Revenue Fund	Go	Total overnmental Funds	-	
ASSETS								
Cash and Cash Equivalents	\$	5,227,761	\$	(201,725)	\$	5,026,036		
Receivables		15,050		336,655		351,705		
Total assets	\$	5,242,811	\$	134,930	\$	5,377,741	_	
LIABILITIES AND FUND BALANCES								
Liabilities:								
Accounts payable	\$	142,919	\$	82,118	\$	225,037		
Deferred Revenue				52,812		52,812		
Due to Districts		143,751				143,751		
Total liabilities		286,670		134,930		421,600	-	
Fund Balances:								
Unassigned		4,956,141				4,956,141	_	
Total Fund balances		4,956,141		-		4,956,141		
Total liabilities and fund balances	\$	5,242,811	\$	134,930	\$	5,377,741		
Amounts reported for <i>governmental activities</i> in the statement of net position (A-1) are different because:  Governmental Fund Balance June 30, 2022  \$ 4,956,141								4,956,141
Mortgage payable Current / Non Current (460,417)  Capital assets used in governmental activities are not financial rescources and therefore are not reported in the funds. The cost of the assets is \$15,661,224 and the accumulated depreciation is (\$3,812,414) 11,848,810								14 288 202
Net position before pension adjustments							<del>-&gt;</del>	11,388,393 16,344,534
Deferred Outflows related to pension contributions subsequent to the Net Pension Liability measurement date and other deferred items are not current financial resources and therefore, are not reported in the fund statements. (See Note 6) 496,269								
Deferred Inflows related to pension actuarial gains from experience and differences in actual returns and assumed returns and other deferred items are not reported as liabilities in the fund statements. (See Note 16)  (1,258,479)								(1,258,479)
Long-term liabilities - net pension liability, a current period and therefore are not report (See Note 16)				2				(973,593)
Net position of governmental activities (A-2	2)						\$	14,608,731

The accompanying Notes to the Basic Financial Statements are an integral part of this statement

#### NEW HORIZONS COMMUNITY CHARTER SCHOOL Statement of Revenues, Expenditures, And Changes in Fund Balances Governmental Funds

#### For the Fiscal Year Ended June 30, 2022

	General Fund	Special Revenue Fund	Total Governmental Funds
REVENUES			
Local sources:			
Local Share	\$ 843,985		\$ 843,985
State Share	5,214,942		5,214,942
Miscellaneous	3,297		3,297
Total - Local Sources	6,062,224		6,062,224
State Sources	4,089,490	44,441	4,133,931
Federal Sources		821,951	821,951
Total Revenues	10,151,714	866,392	11,018,106
EXPENDITURES			
Current:			
Regular instruction	2,492,375	848,829	3,341,204
Support services- General Administrative	2,440,412	17,563	2,457,975
Support Services- School Admin/ operations plant serv	1,333,519		1,333,519
On-behalf TPAF Social Security, Pension and Med	1,696,187		1,696,187
Capital outlay	580,335		580,335
Total Expenditures	8,542,828	866,392	9,409,220
Excess of (Expenditures) over Revenues	1,608,886		1,608,886
OTHER FINANCING SOURCES (USES) Transfers in Transfers out			<u>-</u>
Total other financing sources and uses  Net change in fund balances - Increase	1,608,886		1,608,886
Fund balance - July 1, 2021	3,347,255		3,347,255
Fund balance - June 30, 2022	\$ 4,956,141		\$ 4,956,141

# NEW HORIZONS COMMUNITY CHARTER SCHOOL Reconciliation of the Statement of Revenues, Expenditures, and Changes in Fund Balances of Governmental Funds to the Statement of Activities For the Fiscal Year Ended June 30, 2022

### Total net change in fund balances (Increase) - governmental funds (from B-2)

1,608,886

Amounts reported for governmental activities in the statement of activities (A-2) are different because:

Capital outlays are reported in governmental funds as expenditures. However, in the statement of activities, the cost of those assets is allocated over their estimated useful lives as depreciation expense. This is the amount by which capital outlays exceeded depreciation in the period.

Depreciation expense
Capital outlays

\$

(454,059)

(454,059)


Decrease of Mortgage principal is a reduction in the net asset value but the repayment reduces long-term liabilities in the statement of net assets and is not reported in the statement of activities.

425,000

Pension contributions are reported in governmental funds as expenditures; however, in the statement of activities, the contributions are adjusted for actuarial valuation adjustments, including service and interest costs, administrative costs, investment returns, and experience/assumption. This is the amount by which net pension liability and deferred inflows/outflows related to pension changed during the period.

Change in net position of governmental activities (from A-2)

\$ 1,579,827



#### **Exhibit B-4**

# NEW HORIZONS COMMUNITY CHARTER SCHOOL Statement of Net Position Proprietary Funds As of June 30, 2022

	Business-type Activities Enterprise funds Food Service	
ASSETS		
Current assets:		
Cash and cash equivalents	\$	32,501
Accounts receivable		125,203
Other receivables		
Total current assets		157,704
Total assets	\$	157,704
LIABILITIES		
Current liabilities:		-
Accounts payable	\$	-
Total current liabilities		-
Total liabilities		
NET POSITION		
Unrestricted		157,704
Total net position - June 30, 2022	\$	157,704
Total liabilities and net position	\$	157,704

# NEW HORIZONS COMMUNITY CHARTER SCHOOL Statement of Revenues, Expenses, and Changes in Fund Net Position Proprietary Funds For the Fiscal Year Ended June 30, 2022

	Business-Tpe Activities Food Service
Operating revenues:	
Special Functions	\$7,999
Total operating revenues	7,999
Operating expenses:	
Supplies, Materials and Other	(15,412)
Salaries, wages and employee benefits	(31,395)
Cost of Sales	(290,096)
Total Operating Expenses	(336,903)
Operating income (loss)	(328,904)
Nonoperating revenues (expenses):	
State sources:	
State school lunch program	6,323
Federal sources:	
National School Breakfast Program	96,263
National School Lunch Program	230,574
National School Snack	5,174
Pandemic EBT	1,242
EM Schools Grant	61,181
Total nonoperating revenues	400,757
Change in net position	71,853
Total Net Position - July 1, 2021	85,851
Total Net Position - June 30, 2022	\$ 157,704

# NEW HORIZONS COMMUNITY CHARTER SCHOOL Statement of Cash Flows Proprietary Funds For the Fiscal Year Ended June 30, 2022

	Ente	siness-type Activities erprise Funds Food Service
CASH FLOWS FROM OPERATING ACTIVITIES		74.065
Receipts from customers	\$	71,265
Payments to employees and benefits		(225,022)
Payments to suppliers	•	(336,903)
Net cash provided by (used for) operating activities		(265,638)
CASH FLOWS FROM NONCAPITAL FINANCING ACTIVITIES		
State and Federal Sources		259,554
Transfer from Generaal fund		0
Operating subsidies and transfers to other funds		0
Net cash provided by (used for) non-capital financing activities		259,554
CASH FLOWS FROM INVESTING ACTIVITIES		
Net increase (decrease) in cash and cash equivalents		(6,084)
Cash and Cash Equivalents—beginning of year		38,585
Cash and Cash Equivalents—end of year	\$	32,501
Reconciliation of operating income (loss) to net cash provided		
(used) by operating activities:		
Operating income (loss)	\$	71,853
Adjustments to reconcile operating income (loss) to net cash provided by	•	,
(used for) operating activities		
Transfer From the general fund		0
(Increase) decrease in accounts receivable, net		(77,937)
Increase (decrease) in accounts payable		0
Total adjustments		(77,937)
Net cash provided by (used for) operating activities	\$	(6,084)



#### Exhibit B-7

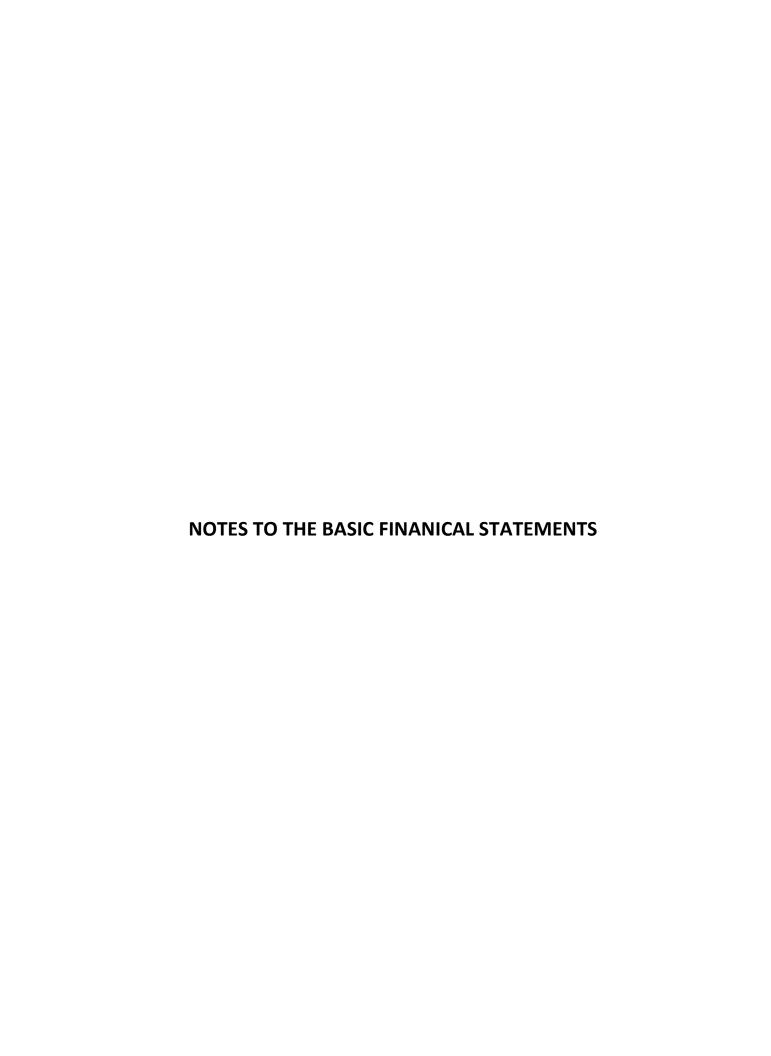
# NEW HORIZONS COMMUNITY CHARTER SCHOOL Statement of Fiduciary Net Position Fiduciary Funds As of June 30, 2022

**NOT APPLICABLE** 

#### **Exhibit B-8**

# NEW HORIZONS COMMUNITY CHARTER SCHOOL Statement of Changes in Fiduciary Net Position Fiduciary Funds For the Fiscal Year Ended June 30, 2022

**NOT APPLICABLE** 



#### 1. DESCRIPTION OF THE CHARTER SCHOOL AND REPORTING ENTITY

New Horizons Community Charter School ("Charter School") is an instrumentality of the State of New Jersey, established to function as an education institution. The Board of Trustees (the 'Board") consists of appointed officials and are responsible for the fiscal control of the Charter School. A director is appointed by the Board and is the administrative control of the Charter School.

A reporting entity is comprised primary government, component units and other organizations that are included to insure that the financial statements of the Charter School are not misleading. The primary government consists of all funds, departments, boards and agencies that are not legally separate from the Charter School. For the Charter School, this includes general operations, food service and student related activities for the Charter School.

The primary criterion for including activities within the Charter School's reporting entity, as set forth in Section 2100 of the GASB Codification of Governmental Accounting and Financial Reporting Standards, is the degree of oversight responsibility maintained by the Charter School. Oversight responsibility includes financial interdependency, section of governing authority, designation of management, ability to significantly influence operations and accountability for fiscal matters. The combined financial statements include all funds of the Charter School over which the Board exercises operating control. There were no additional entities required to be included in the reporting entity under the criteria as described above, in the current fiscal year. Furthermore, the Charter School is not includable in any other reporting entity on the basis of such criteria.

#### 2. SUMMARY OF SIGNIFICANT ACCOUNTING POLICIES

This summary of significant accounting policies of the Charter School is presented to assist in understanding the Charter School's financial statements and notes are a representation of the Charter School's management, who is responsible for their integrity and objectivity. These accounting policies conform to generally accepted accounting principles in the United States as applied to governmental units and have been consistently applied in the preparation of these financial statements.

The financial statements of the Charter School have been prepared in conformity with generally accepted accounting principles (GAAP) as applied to governmental units. GASB is the accepted standard-setting body for establishing governmental accounting and financial reporting principles.

#### A. Basis of Presentation

The Charter School's basic financial statements consists of government-wide statements, including a statement of net assets and a statement of activities, and fund financial statements that provide a more detailed level of financial information.

#### 2. SUMMARY OF SIGNIFICANT ACCOUNTING POLICIES (continued)

The statement of net position and the statement of activities display information about the Charter School as a whole. These statements include the financial activities of the primary government, except for fiduciary funds.

#### **Government-Wide Statements**

The statement of net position presents the financial condition of the governmental activities of the Charter School at fiscal year-end. The statement of activities presents a comparison between direct expenses and program revenues for each program or function of the Charter School's governmental activities. Direct expenses are those that are specifically associated with a service, program or department and therefore clearly identifiable to a particular function. Program revenues include charges paid by the recipient of the goods or services offered by the program, grants and contributions that are restricted to meeting the operational or capital requirements of a particular program. Revenues that are not classified as program revenues are presented as general revenues of the Charter School, with certain limited expectations. The comparison of direct expenses with program revenues identifies the extent to which each governmental function is self-financing or draws from the general revenues of the Charter School.

#### **Fund Financial Statements**

During the fiscal year, the Charter School segregates transactions related to certain Charter School functions or activities in separate funds in order to aid financial management and to demonstrate legal compliance.

Fund financial statements are designed to present financial information of the Charter School at this more detailed level. The focus of governmental and enterprise fund financial statements is on major funds. Each major fund is presented in a separate column.

#### B. Fund Accounting

The Charter School uses funds to maintain its financial records during the fiscal year. A fund is defined as a fiscal and accounting entity with a self-balancing set of accounts.

#### **Governmental Funds**

Government funds are those through which most governmental functions typically are financed. Governmental fund reporting focuses on the sources, uses and balances of current financial resources. Expendable assets are assigned to the various governmental funds according to the purposes for which they may or must be used. Current liabilities are assigned to the fund from which they will be paid. The difference between governmental fund assets and liabilities is reported as fund balance. The following are the Charter School's major governmental funds:

#### 2. SUMMARY OF SIGNIFICANT ACCOUNTING POLICIES (continued)

<u>General Fund</u> - The General Fund is the general operating fund of the Charter School. It is used to account for all financial resources except those required to be accounted for in another fund. Included are certain expenditures for vehicles and movable instructional or noninstructional equipment that are classified in the Capital Outlay subfund.

As required by the New Jersey State Department of Education, the Charter School included budgeted capital outlay in this fund. Generally accepted accounting principles as they pertain to governmental entities state that General Fund resources may be used to directly finance capital outlays for long-lived improvements as long as the resources in such cases are derived exclusively from unrestricted revenues.

Resources for budgeted capital outlay purposes are normally derived from State of New Jersey Aid, district taxes and appropriated fund balance. Expenditures are those that result in the acquisition of or additions to fixed assets for land, existing buildings, improvements of grounds, construction of buildings, additions to or remodeling of buildings that the purchase of built-in equipment. These resources can be transferred from and to Current Expense by board resolution.

<u>Special Revenue Fund</u> - The Special Revenue Fund is used to account for the proceeds of specific revenue from State and Federal Government, (other than major capital projects, Debt Service of the Enterprise Funds) and local appropriations that are legally restricted to expenditures for specified purposes.

#### **Proprietary Funds**

The focus of Proprietary Fund measurement is upon determination of net income, financial position and cash flows. The generally accepted accounting principles applicable are those similar to businesses in the private sector. The following is a description of the proprietary fund of the Charter School:

**Enterprise Fund** - The Enterprise Fund is utilized to account for operations that were financed and operated in a manner similar to private business enterprises - where the intent of the Charter School is that the costs (i.e. expenses including depreciation and indirect costs) of providing goods or services to the students on a continuing education basis be financed or recovered primarily through user charges; or, where the Charter School has decided that periodic determination of revenues earned, expenses incurred, and/or net income is appropriate for capital maintenance, public policy, management control, accountability or other purposes.

All proprietary funds are accounted for on a cost of services or "capital maintenance" measurement focus. This means that all assets and all liabilities, whether current or noncurrent, associated with their activity are included on their balance sheets. Their reported fund equity (net position) is segregated into invested in capital assets net of related debt and unrestricted net position, if applicable. Proprietary fund type operating statements present increases (revenues)

#### 2. SUMMARY OF SIGNIFICANT ACCOUNTING POLICIES (continued)

and decreases (expenses) in net total position.

Depreciation of fixed assets used by proprietary funds is charged as an expense against their operations.

#### **Fiduciary Funds**

Fiduciary Funds are used to account for assets held by the Charter School in a trustee capacity or as an agent for individuals, private organizations, other governments and/or other funds. As of June 30, 2022, there was no Fiduciary Fund due to the adoption of GASB Statement No. 84, Fiduciary Activities.

#### C. Measurement Focus and Basis of Accounting

**Measurement focus** is a term used to describe "which" transactions are recorded within the various financial statements. **Basis of accounting** refers to "when" transactions are recorded regardless of the measurement focus applied.

#### **Measurement Focus**

On the government-wide statements of net position and the statement of activities, both governmental and business-like activities are presented using the economic resources measurement focus. The accounting and financial reporting treatment applied to a fund is determined by its measurement focus. All governmental funds and expendable trust funds are accounted for using a current financial resources measurement focus. With this measurement focus, only current assets and current liabilities generally are included on the balance sheet.

Operating statement of these funds present increases (i.e., revenues and other financing sources), and decreases (i.e. Expenditures and other finances uses) during a given period. These funds use fund balance as their measure of available spendable financial resources at the end of the period.

All proprietary funds are accounted for on a flow economic resources measurement focus. With this measurement focus, the accounting adjectives are the determination of operating income, changes in net position (or cost recovery). financial position, and cash flow. All assets and all liabilities, whether current or non-current, associated with their activities are included on the balance sheet. Fund equity (i.e., net total assets) is classified as net position.

#### 2. SUMMARY OF SIGNIFICANT ACCOUNTING POLICIES (continued)

#### **Basis of Accounting**

In the government wide statement of net position and statements of activities. both governmental and business like activities are presented using the accrual basis of accounting. Under the accrual basis of accounting revenues are recognized when earned and expenses are recognized when the liability, resulting from exchange and exchange like transactions, is incurred (i.e. the exchange takes place).

In the fund financial statements, governmental fund and agency funds are presented on the modified accrual basis of accounting. Under the modified accrual basis of accounting. revenues are recognized when they become both measurable and available. "Measurable" means the amount of the transaction can be determine and "available" means collectible with the current period or soon enough thereafter to be used to pay liabilities of the current period. State equalization monies are recognized as revenue during the period in which they are appropriated. A one-year availability period is used for revenue recognition for all other governmental funds revenues.

#### D. Budgets/Budgetary Control

Annual appropriated budgets are prepared in the spring of each year for the general and special revenue funds. The budgets are submitted to the county office for approval. Budgets are prepared using the modified accrual basis of accounting, except for the special revenue fund as described later. The legal level of budgetary control is established at line item accounts within each fund. Line item accounts are defined as the lowest (most specific) level of detail as established pursuant to the minimum chart of accounts referenced in N.J.A.C. 6:20-2A.2(m)1. Transfers of appropriations may be made by School Board resolution at any time during the fiscal year subject to the limitation of P.L 2004 c73 (S 1701).

Formal budgetary integration into the accounting system is employed as a management control device during the year. For governmental funds, there are no substantial differences between the budgetary basis of accounting and accounting principles generally accepted in the United States of America (GAAP) with the exception of the legally mandated revenue recognition of the last state aid payment for budgetary purposes only and the special revenue fund as noted below. Encumbrance accounting is also employed as an extension of formal budgetary integration in the governmental fund types. Unencumbered appropriations lapse at fiscal year end.

The accounting records of the special revenue fund are maintained on the grant accounting budgetary basis. The grant accounting budgetary basis differs from GAAP in that the grant accounting budgetary basis recognizes encumbrances as expenditures and also recognizes the related revenues, whereas the GAAP basis does not. Sufficient supplemental records are maintained to allow for the presentation of GAAP basis financial reports.

#### 2. <u>SUMMARY OF SIGNIFICANT ACCOUNTING POLICIES (continued)</u>

Exhibit C-3 represents a reconciliation of the General Fund revenues and Special Revenue Fund revenues and expenditures from the budgetary basis of accounting as presented in the Budgetary Comparison Schedule - General Fund and Special Revenue Fund to the GAAP basis of accounting as presented in Exhibit B-2.

#### E. Budgets/Budgetary Control

Annual appropriated budgets are prepared in the spring of each year for the general and special revenue funds. The budgets are submitted to the county office for approval. Budgets are prepared using the modified accrual basis of accounting, except for the special revenue fund as described later. The legal level of budgetary control is established at line item accounts within each fund. Line item accounts are defined as the lowest (most specific) level of detail as established pursuant to the minimum chart of accounts referenced in N.J.A.C. 6:20-2A.2(m)1. Transfers of appropriations may be made by School Board resolution at any time during the fiscal year subject to the limitation of P.L 2004 c73 (S 1701).

Formal budgetary integration into the accounting system is employed as a management control device during the year. For governmental funds, there are no substantial differences between the budgetary basis of accounting and accounting principles generally accepted in the United States of America (GAAP) with the exception of the legally mandated revenue recognition of the last state aid payment for budgetary purposes only and the special revenue fund as noted below. Encumbrance accounting is also employed as an extension of formal budgetary integration in the governmental fund types. Unencumbered appropriations lapse at fiscal year end.

The accounting records of the special revenue fund are maintained on the grant accounting budgetary basis. The grant accounting budgetary basis differs from GAAP in that the grant accounting budgetary basis recognizes encumbrances as expenditures and also recognizes the related revenues, whereas the GAAP basis does not. Sufficient supplemental records are maintained to allow for the presentation of GAAP basis financial reports.

Exhibit C-3 represents a reconciliation of the General Fund revenues and Special Revenue Fund revenues and expenditures from the budgetary basis of accounting as presented in the Budgetary Comparison Schedule - General Fund and Special Revenue Fund to the GAAP basis of accounting as presented in Exhibit B-2.

#### F. Encumbrances

Under encumbrance accounting purchase orders, contracts and other commitments for the expenditure of resources are recorded to reserve a portion of the applicable appropriation. Open encumbrances in governmental funds, other than the special revenue fund, are reported as

#### 2. <u>SUMMARY OF SIGNIFICANT ACCOUNTING POLICIES (continued)</u>

reservations of fund balances at fiscal year end as they do not constitute expenditures or liabilities but rather commitments related to unperformed contracts for goods and services.

Open encumbrances in the special revenue fund, for which the Charter School has received advances, are reflected in the balance sheet as deferred revenues at fiscal year end. There were \$0 of encumbrances at June 30, 2022. The encumbered appropriation authority carries over into the next fiscal year. An entry will be made at the beginning of the next fiscal year to increase the appropriation reflected in the certified budget by the outstanding encumbrance amount as of the current fiscal year end.

#### G. Cash, Cash Equivalents and Investments

Cash and cash equivalents include petty cash, cash in banks and all highly liquid investments with a maturity of three months or less at the time of purchase and are stated at cost plus accrued interest. U.S. Treasury and agency obligations and certificates of deposit with maturities of one year or less when purchased are stated at cost. All other investments are stated at fair value.

New Jersey Charter Schools are limited as to the types of investments and types of financial institutions they may invest in. New Jersey statute 18A:20-37 provides a list of permissible investments that may be purchased by New Jersey Charter Schools.

Additionally, the Charter School has adopted a cash management plan that requires it to deposit public funds in public depositories protected from loss under the provisions of the Governmental Unit Deposit Protection Act ("GUDPA"). GUDPA was enacted in 1970 to protect Governmental Units from a loss of funds on deposit with a failed banking institution in New Jersey.

N.J.S.A. 17:9-41 et. seq. establishes the requirements for the security of deposits of governmental units. The statute requires that no governmental unit shall deposit public funds in a public depository unless such funds are secured in accordance with the Act. Public depositories include Savings and Loan institutions, banks (both state and national banks) and savings banks, the deposits

of which are federally insured. All public depositories must pledge collateral, having a market value at least equal to five percent of the average daily balance of collected public funds, to secure the deposits of Governmental Units. If a public depository fails, the collateral it has pledged, plus the collateral of all other public depositories, is available to pay the full amount of their deposits to the Governmental Units.

#### 2. <u>SUMMARY OF SIGNIFICANT ACCOUNTING POLICIES (continued)</u>

#### H. <u>Inventories and Prepaid Expenses</u>

Inventories and prepaid expenses, which benefit future periods, other than those recorded in the enterprise fund are recorded as an expenditure during the year of purchase.

Inventories in the Proprietary Funds are valued at cost, which approximates market, using the first-in-first-out (FIFO) method.

#### I. Short-Term Interfund Receivables/Payables

Short-term interfund receivables/payables represent amounts that are owed, other than charges for goods or services rendered to/from a particular fund in the Charter School and that are due within one year.

#### J. Capital Assets

General Fund capital assets result from expenditures in the governmental funds. These assets are reported in the governmental activities column of the government-wide statement of net position but are not reported in the fund financial statements.

All capital assets are capitalized at cost (or estimated historical cost) and updated for additions and retirements during the year. Donated fixed assets are recorded at their fair market value as of the date received. The Charter School maintains a capitalization threshold of \$2,000. Improvements are capitalized; the costs of normal maintenance and repairs that do not add to the value of the asset or materially extend an asset's life are not.

All reported capital assets except for land are depreciated. Improvements are depreciated over the remaining useful lives of the related capital assets. Depreciation is computed using the straight-line method over the following useful lives:

<u>Estimated Lives (Years)</u>
40
10

#### 2. <u>SUMMARY OF SIGNIFICANT ACCOUNTING POLICIES (continued)</u>

that relate to future services, or that are contingent on a specific event that is outside the control of the Charter School and its employees, are accounted for in the period in which such services are rendered or in which such events take place.

The entire sick leave and vacation liabilities are reported on the government-wide financial statements.

For governmental fund financial statements, the current portion of unpaid compensated absences is in the amount expected to be paid using expendable available resources. These amounts are recorded in the account "compensated absences payable" in the fund from which the employees who have accumulated unpaid leave are paid. The noncurrent portion of the liability is not reported. The Charter School had a compensated absence liability of \$0 at June 30, 2022.

#### K. Accrued Liabilities and Long-Term Obligations

All payables, accrued liabilities and long-term obligations are reported in the government-wide financial statements. In general, payables and accrued liabilities those, once incurred, are paid in a timely manner and in full from current financial resources are reported as obligations of the governmental funds. However, the noncurrent portion of compensated absences and mortgage payable that will be paid from governmental funds are reported as a liability in the fund financial statements only to the extent that they are normally expected to be paid with expendable, available financial resources.

#### L. Net Position/Fund Balance

#### **School-Wide Statements**

In the school-wide statements, there are three classes of net position:

- Invested in Capital Assets consists of net capital assets (cost less accumulated depreciation) reduced by outstanding balances of related debt obligations from the acquisition, construction or improvement of those assets. Deferred outflows of resources and deferred inflows of resources attributable to the acquisition, construction or improvement of those assets or related debt also should be included. Also included in invested in capital assets are amounts the Charter School prepaid in advance of the work performed.
- Restricted Net Position reports net position when constraints placed on the residual
  amount of noncapital assets are either externally imposed by creditors (such as through
  debt covenants), grantors, contributors, or laws or regulations of other governments, or
  imposed by law through constitutional provisions or enabling legislation.

#### 2. SUMMARY OF SIGNIFICANT ACCOUNTING POLICIES (continued)

 Unrestricted Net Position - any portion of net position not already classified as either net invested in capital assets or net position - restricted is classified as net position – unrestricted, which includes deferred inflows and outflows

#### **Fund Balance and Equity**

The Charter School follows GASB Statement No. 54, Fund Balance Reporting and Governmental Fund Type Definitions ("GASB 54"), in establishing fund balance classifications that comprise a hierarchy based primarily on the extent to which government is bound to observe constraints imposed upon the use of resources reported in governmental funds. Under GASB 54, fund balances in the governmental funds' financial statements are reported under the modified accrual basis of accounting and classified into the following five categories, as defined below:

- 1. Nonspendable includes amounts that cannot be spent because they either (a) not in spendable form or (b) legally or contractually required to be maintained intact. Assets included in this fund balance category include prepaid assets, inventories, long-term receivables, and corpus of any permanent funds.
- 2. Restricted includes amounts that can be spent only for the specific purposes stipulated by constitution, external resource providers, or through enabling legislation.
- 3. Committed includes amounts that can be used only for the specific purposes determined by a formal action of the government's highest level of decision-making authority.
- 4. Assigned amounts intended to be used by the government for specific purposes but do not meet the criteria to be classified as restricted or committed.
- 5. Unassigned includes all spendable amounts not contained in the other classifications.

When both restricted and unrestricted resources are available for use, it is the Charter School's policy to use restricted resources first, then unrestricted resources as they are needed. For the unrestricted fund balance, the Charter School first spends committed funds, then assigned funds, and finally, unassigned funds.

#### M. Unearned/Deferred Revenue

Unearned/Deferred revenue in the special revenue fund represents cash that has been received but not yet earned.

#### N. Fund Equity

Reserves represent those portions of fund equity not available for appropriation for expenditure or legally segregated for a specific future use. Designated fund balances represent plans for future use of financial resources.

#### 2. <u>SUMMARY OF SIGNIFICANT ACCOUNTING POLICIES (continued)</u>

#### O. <u>Use of Estimates</u>

The preparation of financial statements in conformity with generally accepted accounting principles require management to make estimates and assumptions that affect reported amounts and disclosures. Actual results could differ from those estimates.

#### P. On-Behalf Payments

Revenues and expenditures of the General Fund include payment made by the state of New Jersey for Pension and social security contributions for certified teacher members of the New Jersey Teachers Pension and Annuity Fund. The amounts are not required to be included in the Charter School's annual budget.

#### Q. <u>Deferred Outflows/Inflows</u>

Deferred amounts on net pension liability are reported in the school-wide statement of net position and result from: (I) differences between expected and actual experience; (2) changes in assumptions; (3) net difference between projected and actual investment earnings on pension plan investments; (4) changes in proportion and differences between employer contributions and proportionate share of contributions; and (5) contributions made subsequent to the measurement date. These amounts are deferred and amortized over future years.

In addition to liabilities, the statement of net position will sometimes report a separate section for deferred inflows of resources. This separate financial statement element, deferred inflows of resources, represents an acquisition of net position that applies to a future period(s) and so will not be recognized as an inflow of resources (revenue) until that time. The School has one type which arise only under the accrual basis of accounting that qualify for reporting in this category. The item that qualifies for reporting in this category is the deferred amounts on net pension liability. Deferred amounts on net pension liability are reported in the school-wide statement of net position and result from: (I) differences between expected and actual experience; (2) changes in assumptions; (3) net difference between projected and actual investment earnings on pension plan investments; and (4) changes in proportion and differences between employer contributions and proportionate share of contributions. These amounts are deferred and amortized over future years.

#### R. Compensated Absences

The Charter School accounts for compensated absences (e.g., unused vacation, sick leave) as directed by Governmental Accounting Standards Board Statement No. 16 (GASB 16), "Accounting for Compensated Absences". A liability for compensated absences attributable to services already rendered and not contingent on a specific event that is outside the control of the employer and employee is accrued as employees earn the rights to the benefits.

#### 2. <u>SUMMARY OF SIGNIFICANT ACCOUNTING POLICIES (continued)</u>

Charter School employees are granted varying amounts of vacation and sick leave in accordance with the Charter School's personnel policy. The Charter School's policy permits employees to accumulate unused sick and personal days and carry forward the full amount to subsequent years. Upon termination or upon retirement, employees are currently not paid for accrued vacation or unused sick and personal days.

As of June 30, 2022, Charter School-wide compensated absences amounted to \$-0-.

#### S. Fair Value of Financial Instruments

The Charter School follows the accounting and disclosure standards pertaining to GASB No. 72, Fair Value Measurement and Application, for qualifying assets and liabilities. Fair value is defined as the price that the Charter School would receive upon selling an asset or pay to settle a liability in an orderly transaction between market participants at the measurement date.

The Charter School uses a framework for measuring fair value that includes a hierarchy that categorizes and prioritizes the sources used to measure and disclose fair value. This hierarchy is broken down into three levels based on inputs that market participants would use in valuing the financial instruments based on market data obtained from sources independent of the Charter School. Inputs refer broadly to the assumptions that market participants would use in pricing the financial instrument, including assumptions about risk. Inputs may be observable or unobservable. Observable inputs are inputs that are developed using market data, such as publicly available information about actual events or transactions, and which reflect the assumptions that market participants would use when pricing an asset or liability. Unobservable inputs are inputs for which market data are not available and that are developed using the best information available about the assumptions that market participants would use when pricing an asset or liability.

The three-tier hierarchy of inputs is summarized in the three broad levels as follows:

- **Level 1** Inputs that reflect unadjusted quoted prices in active markets for identical assets at the measurement date.
- **Level 2** Inputs other than quoted prices that are observable for the asset either directly or indirectly, including inputs in markets that are not considered to be active.
- **Level 3** Inputs that are unobservable and which require significant judgment or estimation.

An asset or liability's level within the framework is based upon the lowest level of any input that is significant to the fair value measurement.

#### 2. <u>SUMMARY OF SIGNIFICANT ACCOUNTING POLICIES (continued)</u>

#### T. Adoption of New Accounting Standard

#### **GASB 84: Fiduciary Activities**

During fiscal year 2021, the Charter School adopted GASB Statement No. 84, Fiduciary Activities (GASB 84). GASB 84 enhances the identification of fiduciary activities for accounting and financial reporting purposes and how those activities should be reported. Specifically, GASB 84 establishes criteria for identifying fiduciary activities of all state and local governments. The focus of the criteria generally is on (1) whether a government is controlling the assets of the fiduciary activity and (2) the beneficiaries with whom a fiduciary relationship exists. As part of the adoption, the Charter School no longer considers activities in the Unemployment Fund Account, Payroll Agency Fund and Student activities as fiduciary activities applicable under GASB 84. As a result, the Charter School no longer presents a Statement of Fiduciary Net Position, and records payroll deductions and withholdings payable, unemployment activities in the General Fund in the Governmental Fund financial statements. Student activities are recorded in the Special Revenue Fund in the Governmental Fund financial statements.

In Fiscal Year 2022 the New Horizons Community Charter School implemented the following GASB Standards:

#### **GASB 87: Leases**

During fiscal year 2022, the Charter School adopted GASB Statement No. 87, Leases (GASB 87), which requires the Charter School to recognize intangible right-to-use lease assets and lease liabilities for its lessee agreements. The adoption of this GASB did not impact the Charter School's beginning net position for the fiscal year ended June 30, 2022.

The Charter School accounts for any lease with a term greater than one year in accordance with GASB 87. The lease terms are defined as the noncancellable period of any lease, plus any options to extend under such leases, when management is reasonably certain those options will be exercised. Accordingly, the net present value of the estimated future minimum payments are reflected as a right-to-use lease asset and lease liability. The right-to- use lease assets will be recognized on a straight-line basis over the lesser of the life of the asset or the remaining lease period. The Charter School had no Right-to-Use Lease Assets at June 30, 2022.

#### 3. CASH, CASH EQUIVALENTS AND INVESTMENTS

**Custodial Credit Risk Related to Deposits** - Custodial credit risk is the risk that, in the event of a bank failure, the Charter School's deposits might not be recovered. Although the Charter School does not have a formal policy regarding custodial credit risk, N.J.S.A. 17:9-41 et seq. requires that

#### 3. CASH, CASH EQUIVALENTS AND INVESTMENTS (continued)

governmental units shall deposit public funds in public depositories protected from loss under the provisions of the Governmental Unit Deposit Protection Act (GUDPA). Under the Act, the first \$250,000 of governmental deposits in each insured depository is protected by the Federal Deposit Insurance Corporation (FDIC). Public funds owned by the Charter School in excess of FDIC insured amounts are protected by GUDPA. However, GUDPA does not protect intermingled agency funds such as salary withholdings, and student activity funds, or funds that may pass to the Charter School relative to the happening of a future condition. Such funds are classified as uninsured and uncollateralized. As of June 30, 2022, the Charter School's cash balance was insured for \$250,000 by the FDIC and the remaining balance of was subject to the provisions of the GUDPA.

#### **Investments**

The Board is permitted to invest public funds in accordance with the types of securities authorized by N.J.S.A. 18A:20-37. Examples of the allowable investments are bonds or other obligations of the United States or obligations guaranteed by the United States of America, Government Money Market Mutual Funds, bonds or other obligations of the Charter School or bonds or other obligations of the local unit or units within which the Charter School is located, Local Government investment pools, and agreements or the repurchase of fully collateralized securities, if transacted in accordance with the above statute

As of June 30, 2022, the Charter School had no investments.

#### 4. CAPITAL ASSETS

The following schedule is a summarization of the governmental activities changes in capital assets for the year ended June 30, 2022:

	Beginning Balance	Net Additions	Ending Balance
	July 1, 2021	(Deletions)	June 30, 2022
Governmental Activities			
Land	\$1,302,060		\$1,302,060
Capital assets, being depreciated:			
Building and Building improvements	11,373,345		11,373,345
Furniture and Equipment	2,985,819		2,985,819
Total capital assets being depreciated and	\$15,661,224	\$0	\$15,661,224
Land			
Less accumulated depreciation for:			
Building and Building improvements	(\$1,669,830)	(\$172,204)	(\$1,842,034)
Furnitue and Equipment	(1,688,525)	(281,805)	(1,970,380)
Total accumulated depreciation	(\$3,358,355)	(\$454,009)	(\$3,812,414)
Total capital assets net	\$12,302,869	\$454,009	\$11,848,810

Depreciation expense of \$437,001 was charged to an unallocated function.

Depreciation expense of \$454,059 was charged to an unallocated function.

#### 5. RENTAL LEASES AND COMMITMENTS

The school leases certain of its administrative offices under the terms of a lease that ends August 31, 2023. Rent expense for the year ended June 30, 2022 amounted to \$29,311. Future minimum rental commitments for the period ending June 30, 2023 is \$27,598.

#### 6 PENSION PLANS

<u>Description of Plans</u> - Substantially all of the employees of the School are covered by either the Public Employee's Retirement System or the Teacher's Pension and Annuity Fund (both of which are contributory defined benefits plans). Both were established by state statute and are administered by the New Jersey Division of Pension and Benefit (Division). According to the State of New Jersey Administrative Code, all obligations of both Systems will be assumed by the State of New Jersey should the Systems terminate. The Division issues a publicly available financial report that includes the financial statements and required supplementary information for the Public Employees Retirements System and the Teacher's Pension and Annuity Fund. These reports may be obtained by writing to the Division of Pensions and Benefits, PO Box 295, Trenton, New Jersey, 08625.

<u>Teachers' Pension and Annuity Fund (TPAF)</u> - The Teachers' Pension and Annuity Fund was established as of January 1,1955, under the provisions of N.J.S.A. 18A:66 to provide coverage including post-retirements health care to substantially all full time certified teachers or professional staff of the public school systems in the State.

The Teachers' Pension and Annuity Fund is considered a cost-sharing multiple-employer plan with a special funding situation, as under current statute, all employer contributions are made by the State of New Jersey on behalf of the School and the systems other related non-contributing employers.

Membership is mandatory for substantially all teachers or members of the professional staff certified by the State Board of Examiners, and employees of the Department of Education who have titles that are unclassified, professional and certified.

<u>Public Employees' Retirement System (PERS)</u> - The public Employees' Retirement Systems (PERS) was established as of January 1, 1955 under the provisions of N.J.S.A. 43:15A to provide coverage including post-retirement health care to substantially all full time employees of the State or any county municipality, School, or public agency provided the employee is not a member of another state-administered retirement system.

The public Employees' Retirement System is a cost-sharing multiple-employer plan. Membership is mandatory for substantially all full time employees of the State of New Jersey or any county, municipality, School, or public agency, provided the employee is not required to be a member of another state administered retirement system or other state or local jurisdiction.

#### 6 PENSION PLANS (continued)

<u>Defined Contribution Retirement Program (DCRP)</u> - The Defined Contribution Retirement Program (DCRP) was established under the provision of Chapter 92, P.L. 2007 and Chapter 103, P.L. 2007 to provide coverage to elected and certain appointed officials, effective July 1, 2007. Membership is mandatory for such individuals with vesting occurring after one year of membership.

<u>Vesting and Benefit Provisions</u> - The vesting and benefit provisions for PERS are set by N.J.S.A 43:15a and 43:03B and N.J.S.A. 18A: for TPAF. All benefits vest after eight to ten years of service, except for medical benefits that vest after 25 years of service. Retirements benefits for age and service are available at age 55 and are generally determine to be 1/55 of the final average salary for each year of service credit as defined.

Final average salary equals the average salary for the final three years of service prior to retirement (or highest three years' compensation if other than the final three years). Members may seek early retirement after achieving 25 years of service credit or they may elect deferred retirement after achieving eight to ten years of service in which case benefits would begin the first day of the month after the member attains normal retirement age.

The TPAF and PERS provides for specified medical benefits for member who retire after achieving 25 years of qualified service, as defined, or under the disability provisions of the System.

Members are always fully vested for their own contributions and, after three years of service credit, become vested for 2% of related interest earned on the contributions. In the case of death before retirement, members' beneficiaries are entitled to full interest credited to the member's accounts.

<u>Significant Legislation</u> - Effective June 28, 2011, P.L. 2011, c. 78 enacted certain changes in the operations and benefit provisions of the TPAF and the PERS systems.

<u>Pension Plan Design Changes</u> - Effective June 28, 2011, P.L. 2011, c. 78, new members of TPAF and PERS, hired on or after June 28, 2011, will need 30 years of creditable service and have attained the age of 65 for receipt of the early retirement benefit without a reduction of 1/4 of 1% for receipt of the early retirement benefit without a reduction of 1/4 of 1% for each month that the member is under age 65. New members will be eligible for a service retirement benefit at age 65.

<u>Funding Changes</u> - Under the new legislation, the methodology for calculating the unfunded accrued liability payment portion of the employer's annual pension contribution to the PERS, and TPAF.

The unfunded actuarial accrued liability (UAAL) will be amortized for each plan over an open-ended 30 year period and paid in level dollars. Beginning with the July 1, 2019 actuarial valuation (July 1, 2019 for PERS), the UAAL will be amortized over a closed 30 year period until the remaining period reaches 20, when the amortization period will revert to an open-ended 20 year period.

#### 6 PENSION PLANS (continued)

#### **COLA Suspension**

The payment of automatic cost-of-living adjustment to current and future retirees and beneficiaries are suspended until reactivated as permitted by this law.

#### **Contribution Requirements**

The contribution policy is set by N.J.S.A. 43:15A and N.J.S.A. 18:66, and requires contributions by active members and contributing employers. Plan member and employer contributions may be amended by State of New Jersey legislation.

Effective June 28, 2011, P.L. 2001, c. 78 provides for increases in the employee contribution rates: from 5.5% to 6.5% plus an additional 1% phased-in over 7 years beginning in the first year, meaning after 12 months, after the law's effective date for TPAF and PERS.

Employers are required to contribute at an actuarially determined rate in both TPAF and PERS. The actuarially determined contribution includes funding for cost-of-living adjustments, non-contributory death benefits, and post-retirement medical premiums. Under current statute the School is a non-contributing employer of TPAF (i.e., the State of New Jersey makes the employer contribution on behalf of public school districts and Schools).

#### **Annual Pension Costs (APC)**

Per the requirements of GASB Statement No. 27 for the year ended June 30, 2011 for TPAF, which is a cost sharing plan with special funding situations, annual pension cost differs from the annual required contribution. For PERS, which is a cost sharing multi-employer defined benefit pension plan, the annual pension cost equals contributions made. TPAF employer contributions are made annually by the State of New Jersey to the pension system on behalf of the Board. PERS employer contributions are made annually by the Board to the pension system in accordance with Chapter 114, P.L. 1997. In the DCRP, which is a defined contribution plan, member contributions are matched by a 3% employer contribution.

The School's contribution to PERS for the year ended June 30, 2022 was \$96,247.

In accordance with N.J.S.A 18A:66-66 the School recorded as revenue for the year ended June 30, 2022 for the employer's share of social security contributions for TPAF members, as calculated on their base salaries in the amount of \$226,578. Also the State paid \$1,469,609 into the TPAF pension representing on-behalf employer's portion of the TPAF Pension System Contributions, TPAF Post-Retirement Medical Benefits Contributions and TPAF Long Term Disability Insurance Premium Contributions for the School. These amounts have been included in the school wide financial statements and the fund financial statements as a revenue and expenditure in accordance with GASB No. 24.

#### 7 PENSION PLANS – GASB 68 DISCLOSURES

#### Teachers' Pension and Annuity Fund (TPAF)

#### **Summary of Significant Accounting Policies**

For purposes of measuring the net pension liability, deferred outflows of resources and deferred inflows of resources related to pensions, and pension expense, information about the fiduciary net position of the Teachers' Pension and Annuity Fund (TPAF) and additions to/deductions from the TPAF's fiduciary net position have been determined on the same basis as they are reported by the TPAF.

For this purpose, benefit payments (including refunds of employee contributions) are recognized when due and payable in accordance with the benefit terms. Investments are reported at fair value.

### Pension Liabilities, Pension Expense, and Deferred Outflows of Resources and Deferred Inflows of Resources Related to Pension

The employer contributions for the Charter School are legally required to be funded by the State in accordance with N.J.S.A 18:66-33. Therefore, the Charter School (employer) is considered to be in a special funding situation as defined by GASB Statement No. 68 and the State is treated as a non-employer contributing entity. Since the Charter School (employer) does not contribute directly to the plan (except for employer specific financed amounts), there is no net pension liability or deferred outflows or inflows to report in the financial statements of the Charter School. However, the state's portion of the net pension liability that was associated with the Charter School was \$17,874,569 as measured on June 30, 2021 and \$20,668,637 as measured on June 30, 2020.

For the year ended June 30, 2022, the Charter School recognized pension expense of \$1,285,264 and revenue of \$1,285,264 for support provided by the State. The measurement period for the pension expense and revenue reported in the Charter School's financial statements (A-2) at June 30, 2022 is based upon changes in the collective net pension liability with a measurement period of June 30, 2021 through June 30, 2020. Accordingly, the pension expense and the related revenue associated with the support provided by the State are based upon the changes in the collective net pension liability between July 1, 2020 and June 30, 2021.

Although the Charter School does not report net pension liability or deferred outflows or inflows related to the TPAF, the following schedule illustrates the collective net pension liability and deferred items and the State's portion of the net pension liability associated with the Charter School. The collective amounts are the total of all New Jersey local governments participating in the TPAF plan.

The collective amounts are the total of all New Jersey local governments participating in the TPAF plan.

#### 7 PENSION PLANS – GASB 68 DISCLOSURES (continued)

	June 30, 2020	June 30, 2021
Collective deferred outflows of resources	\$9,458,881,999	\$1,164,738,169
Collective deferred inflows of resources	\$14,424,322,612	\$7,422,916,600
Collective net pension liability (Non-employer - State of		
New Jersey)	\$ 65,848,796,740	\$11,972,782,878
State's portion of the net pension liability that was		
associated with the Charter School	\$20,668,637	\$17,874,569
State's portion of the net pension liability that was		
associated with the Charter School as a percentage of		
the collective net pension liability	.031388%	.037180%

#### **Actuarial Assumptions**

The total pension liability for the June 30, 2021 measurement date was determined by an actuarial valuation as of July 1, 2020, which was rolled forward to June 30, 2021. This actuarial valuation used the following actuarial assumptions, applied to all periods in the measurement:

Inflation (Price): 2.75% Inflation (Wage): 3.25%

Salary Increases: 2011-2026 1.55 - 4.45% based on years of service Salary Increases: Thereafter 2.75 - 5.65% based on years of service

Investment Rate of Return: 7%

Pre-retirement mortality rates were based on the Pub-2010 Teachers Above-Median Income Employee mortality table with a 93.9% adjustment for males and 85.3% adjustment for females, and with future improvement from the base year of 2010 on a generational basis. Postretirement mortality rates were based on the Pub-2010 Teachers Above-Median Income Healthy Retiree mortality table with a 114.7% adjustment for males and 99.6% adjustment for females, and with future improvement from the base year of 2010 on a generational basis. Disability mortality rates were based on the Pub-2010 Non-Safety Disabled Retiree mortality table with a 106.3% adjustment for males and 100.3% adjustment for females, and with future improvement from the base year of 2010 on a generational basis. Mortality improvement is based on Scale MP-2020.

The actuarial assumptions used in the July 1, 2019 valuation were based on the results of an actuarial experience study for the period July 1, 2015 to June 30, 2018.

#### Long-Term Expected Rate of Return

In accordance with State statute, the long-term expected rate of return on plan investments (7% at June 30, 2021) is determined by the State Treasurer, after consultation with the Directors of the

#### 7 PENSION PLANS – GASB 68 DISCLOSURES (continued)

Division of Investments and Division of Pensions and Benefits. The long term expected of return was determined using a building block method in which best estimate ranges of expected future real rates of return (expected returns, net of pension plan investment expense and inflation) are developed for each major asset class.

These ranges are combined to produce the long-term expected rate of return by weighting the expected future real rates of return by the target asset allocation percentage and by adding expected inflation. Best estimates of arithmetic real rates of return for each major asset class included in TPAF's target asset allocation as of June 30, 2021, are summarized in the following table:

Asset Class	Target Allocation	Expected Real Rate of Return
US equity	27.00%	8.09%
Non-U.S. developed markets equity	13.50%	8.71%
Emerging markets equity	5.50%	10.96%
Private equity	13.00%	11.30%
Real estate	8.00%	9.15%
Real assets	3.00%	7.40%
High yield	2.00%	3.75%
Private credit	8.00%	7.60%
Investment grade credit	8.00%	1.68%
Cash equivalents	4.00%	0.50%
U.S. Treasuries	5.00%	0.95%
Risk mitigation strategies	3.00%	3.35%

#### **Discount Rate**

The discount rate used to measure the total pension liability was 7.00% as of June 30, 2021. The projection of cash flows used to determine the discount rate assumed that contributions from plan members will be made at the current member contribution rates and that contributions from

employers will be based on 100% of the actuarially determined contributions for the State. Based on those assumptions, the plan's fiduciary net position was projected to be available to make all projected future benefit payments of current plan members. Therefore, the long-term expected rate of return on plan investments was applied to all projected benefit payments in determining the total pension liability.

#### Sensitivity of the of the Net Pension Liability to Changes in the Discount Rate

	At Current	At 1%
At 1% Decrease (6.00%)	Discount Rate (7.00%)	Increase (8.00%)
\$56,988,413,045	\$48,165,991,182	\$40,755,711,188

#### 7 PENSION PLANS – GASB 68 DISCLOSURES (continued)

#### **Pension Plan Fiduciary Net Position**

Detailed information about the pension plan's fiduciary net position is available in the separately issued State of New Jersey Divisions of Pensions and Benefits financial report at: http://www.nj.gov/treasury/pensions/gasb-notices.shtml.

#### Public Employees' Retirement System (PERS)

#### **Summary of Significant Accounting Policies**

For purposes of measuring the net pension liability, deferred outflows of resources and deferred inflows of resources related to pensions, and pension expense, information about the fiduciary net position of the PERS and additions to/deductions from PERS fiduciary net position have been determined on the same basis as they are reported by PERS. For this purpose, benefit payments (including refunds of employee contributions) are recognized when due and payable in accordance with the benefit terms. Investments are reported at fair value.

### Pension Liabilities, Pension Expense, and Deferred Outflows of Resources and Deferred Inflows of Resources Related to Pension

At June 30, 2022, the Charter School reported a liability of \$973,593 for its proportionate share of the net pension liability. The net pension liability was measured as of June 30, 2021, and the total pension liability was determined by an actuarial valuation as of July 1, 2020, which was rolled forward to June 30, 2021.

The Charter School's proportion of the net pension liability is based on the ratio of the contributions as an individual employer to total contributions to the PERS during the years ended June 30, 2021. At June 30, 2021, the Charter School's proportion was .008218%.

For the year ended June 30, 2022, the Charter School recognized pension expense (benefit) of (\$88,155). At June 30, 2022, the Charter School reported deferred outflows of resources and deferred inflows of resources related to PERS from the following sources:

#### 7 PENSION PLANS – GASB 68 DISCLOSURES (continued)

	Deferred Outflows of Resources	Deferred Inflows of Resources
Differences between expected and actual		
experience	\$ 15,355	\$ 6,970
Changes of assumptions	5,070	346,605
Net difference between projected and actual		
earnings on pension plan investments	379,597	256,470
Changes in proportion and differences between		
Charter School contributions and proportionate		
share of contributions	-0-	648,434
Charter School contributions subsequent to the		
measurement date.	96,247	-0-
Total	\$496,269	\$1,258,479

The Charter School reported \$96,247 as deferred outflows of resources related to pensions resulting from school Charter School contributions subsequent to the measurement date (i.e. for the school year ended June 30, 2022, the plan measurement date was June 30, 2021) will be recognized as a reduction of the net pension liability measured as of June 30, 2022.

Amounts reported as deferred outflows of resources and deferred inflows of resources related to pensions will be recognized in pension expense as follows:

	Year Ended
	June 30:
2022	(\$229,714)
2023	(164,015)
2024	(111,831)
2025	(84,063)
2026	33
Total:	(\$589,590)

#### 7 PENSION PLANS – GASB 68 DISCLOSURES (continued)

	<u>June 30, 2020</u>	<u>June 30, 2021</u>
Collective deferred outflows of resources	\$2,347,583,337	\$ 6,356,228,800
Collective deferred inflows of resources	\$7,849,949,467	\$27,175,330,929
Collective net pension liability (Non-State-Local Group)	\$16,435,616,426	\$48,165,991,182
Charter School's proportion of net pension liability	1,942,442	973,593
Charter School's proportion percentage	.011911%	.008218%

#### **Actuarial Assumptions**

The collective total pension liability for the June 30, 2021 measurement date was determined by an actuarial valuation as of July 1, 2020, which was rolled forward to June 30, 2021. This actuarial valuation used the following actuarial assumptions:

Inflation rate:

Price 2.75%

Wage 3.25%

Salary Increases:

Through 2026 2.00% - 6.00% - based on years of service

Thereafter 3.00 - 7.00% - based on years of service

Investment Rate of Return: 7.00%

Pre-retirement mortality rates were based on the Pub-2010 General Below-Median Income Employee mortality table with an 82.2% adjustment for males and 101.4% adjustment for females, and with future improvement from the base year of 2010 on a generational basis. Post-retirement mortality rates were based on the Pub-2010 General Below-Median Income Healthy Retiree mortality table with a 91.4% adjustment for males and 99.7% adjustment for females, and with future improvement from the base year of 2010 on a generational basis. Disability retirement rates used to value disabled retirees were based on the Pub-2010 Non-Safety Disabled Retiree mortality table with a 127.7% adjustment for males and 117.2% adjustment for females, and with future improvement from the base year of 2010 on a generational basis. Mortality improvement is based on Scale MP-2019.

### Sensitivity of the Charter School's Proportionate Share of the Net Pension Liability to Changes in the Discount Rate

The following presents the Charter School's proportionate share of the net pension liability measured as of June 30, 2021, calculated using the discount rate of 7.00%, as well as what the Charter School's proportionate share of the net pension liability would be if it were calculated

#### 7 PENSION PLANS – GASB 68 DISCLOSURES (continued)

using a discount rate that is one-percentage-point lower or one-percentage-point higher than the current rate:

	2021 Current		
	1% Decrease (6.00%)	Discount Rate (7.00%)	1% Increase (8.00%)
Charter School's proportionate share of the			
net pension liability	\$1,119,631	\$973,593	\$827 <i>,</i> 554

#### **Pension Plan Fiduciary Net Position**

Detailed information about the pension plan's fiduciary net position is available in the separately issued State of New Jersey Divisions of Pensions and Benefits financial report at: http://www.nj.gov/treasury/pensions/gasb-notices.shtml.

#### **Long-Term Expected Rate of Return**

The actuarial assumptions used in the July 1, 2019 valuation were based on the results of an actuarial experience study for the period July 1, 2014 to June 30, 2018. It is likely that future experience will not exactly conform to these assumptions. To the extent that actual experience deviates from these assumptions, the emerging liabilities may be higher or lower than anticipated. The more the experience deviates, the larger the impact on future financial statements.

In accordance with State statute, the long-term expected rate of return on plan investments (7.00% at June 30, 2021) is determined by the State Treasurer, after consultation with the Directors of the Division of Investments and Division of Pensions and Benefits, the Board of Trustees and the actuaries. The long-term expected rate of return was determined using a building block method in which best-estimate ranges of expected future real rates of return (expected returns, net of pension plan investment expense and inflation) are developed for each major asset class. These ranges are combined to produce the long-term expected rate of return by weighting the expected future real rates of return by the target asset allocation percentage and by adding expected inflation.

Best estimates of arithmetic real rates of return for each major asset class included in PERS's target asset allocation as of June 30, 2021, are summarized in the following table:

#### 7 PENSION PLANS – GASB 68 DISCLOSURES (continued)

	Target	Expected Real
Asset Class	Allocation	Rate of Return
US equity	27.00%	8.09%
Non-U.S. developed markets equity	13.50%	8.71%
Emerging markets equity	5.50%	10.96%
Private equity	13.00%	11.30%
Real estate	8.00%	9.15%
Real assets	3.00%	7.40%
High yield	2.00%	3.75%
Private credit	8.00%	7.60%
Investment grade credit	8.00%	1.68%
Cash equivalents	4.00%	0.50%
U.S. Treasuries	5.00%	0.95%
Risk mitigation strategies	3.00%	3.35%

#### **Discount Rate**

The discount rate used to measure the total pension liability was 7.00% as of June 30, 2021. The projection of cash flows used to determine the discount rate assumed that contributions from plan members will be made at the current member contribution rates and that contributions from employers and the nonemployer contributing entity will be based on 100% of the actuarially determined contributions for the State employer and 100% of actuarially determined contributions for the local employers. Based on those assumptions, the plan's fiduciary net position was projected to be available to make all projected future benefit payments of current plan members. Therefore, the long-term expected rate of return on plan investments was applied to all projected benefit payments to determine the total pension liability.

#### 8 POST RETIREMENT MEDICAL BENEFITS

#### Plan description and benefits provided

The State provides post-retirement medical (PRM) benefits for certain State and other retired employees meeting the service credit eligibility requirements.

The State of New Jersey reports a liability as a result of its statutory requirements to pay other post-employment (health) benefit for State Health Benefit Local Education Retired Employees Plan. The State Health Benefit Local Education Retired Employees Plan is a multiple-employer defined benefit OPES plan that is administered on a pay-as- you-go basis. Accordingly, no assets are accumulated in a qualifying trust that meets the criteria in paragraph 4 of GASB Statement No. 75, Accounting and Financial Reporting for the Postemployment Benefits Other Than Pensions . The State Health Benefit Local Education Retired Employees Plan provides medical, prescription drug, and Medicare Part B reimbursement to retirees and their covered dependents of local education employers.

#### 8 POST RETIREMENT MEDICAL BENEFITS (continued)

The employer contributions for the participating local education employers are legally required to be funded by the State of New Jersey in accordance with N.J.S.A 52:14-17.32f. According to N.J.S.A 52:14-17.32f, the State provides employer-paid coverage to employees who retire from a board of education or county college with 25 years or more of service credit in, or retires on a disability pension from, one or more of the following plans: the Teachers' Pension and Annuity Fund (TPAF), the Public Employees' Retirement System (PERS), the Police and Firemen Retirement System (PFRS), or the Alternate Benefit Program (ABP). Pursuant to Chapter 78, P.L, 2011, future retirees eligible for postretirement medical coverage who have less than 20 years of creditable service on June 28, 2011 will be required to pay a percentage of the cost of their health care coverage in retirement provided they retire with 25 or more years of pension service credit. The percentage of the premium for which the retiree will be responsible will be determined based on the retiree's annual retirement benefit and level of coverage.

The total nonemployer OPEB liability does not include certain other postemployment benefit obligations that are provided by the local education employers. The reporting of these benefits are the responsibility of the individual local education employers.

#### **Total Nonemployer OPEB Liability**

The State, a nonemployer contributing entity, is the only entity that has a legal obligation to make employer contributions to OPEB for qualified retired PERS and TPAF participants. The LEA's proportionate share percentage determined under paragraphs 193 and 203 through 205 of GASBS No. 75 is zero percent. Accordingly, the LEA did not recognize any portion of the collective net OPEB liability on the Statement of Net Position. Accordingly, the following OPEB liability note information is reported at the State's level and is not specific to the Charter School.

Actuarial assumptions and other imputes The June 30, 2022 GASB 75 reporting is based on a measurement date of June 30, 2021. The total nonemployer OPEB liability as of June 30, 2021 was determined by an actuarial valuation as of June 30, 2020, which was rolled forward to June 30, 2021. The actuarial assumptions used in the June 30, 2020 valuation were based on the results of actuarial experience studies for the periods July 1, 2015 - June 30, 2018 and July 1, 2014 - June 30, 2018, for TPAF and PERS, respectively. The actuarial assumptions vary for each plan member depending on the pension plan the member is enrolled in. This actuarial valuation used the following actuarial assumptions, applied to all periods in the measurement:

### 8 POST RETIREMENT MEDICAL BENEFITS (continued)

Inflation Rate 2.50%

Salary Increases\*

PERS:

Initial Fiscal Year Applied Through 2026

Rate 2.00% to 6.00% Rate Thereafter 3.00% to 7.00%

TPAF:

Initial Fiscal Year Applied Through 2026

Rate 1.55% to 4.45% Rate Thereafter 2.75% to 4.45%

Discount rate (2021) 2.16% Discount rate (2022) 2.21%

Healthcare cost trend rates (PPO 5.74%, increasing to 12.93% in fiscal year 2025 and

Plans) decreases to 4.5% after eleven years

Healthcare cost trend rates (HMO 6.01%, increasing to 15.23.93% in fiscal year 2025 and

Plans) decreases to 4.5% after eleven years

Healthcare cost trend rates 6.75%, increasing to 4.5% long term trend rate after

(Prescription Drug Benefits) seven years

Healthcare cost trend rates 5.00%

(Medicare Part B reimbursement)

Healthcare cost trend rates 5.65%

(Medicare Advantage)

The discount rate for June 30, 2021 2.16%. This represents the municipal bond return rate as chosen by the Division. The source is the Bond Buyer Go 20-Bond Municipal Bond Index, which includes tax-exempt general obligation municipal bonds with an average rating of AA/Aa or higher. As the long-term rate of return is less than the municipal bond rate, it is not considered in the calculation of the discount rate, rather the discount rate is set at the municipal bond rate.

Preretirement mortality rates were based on the Pub-2010 Healthy "Teachers" (TPAF/ABP), "General" (PERS), and "Safety" (PFRS) classification headcount-weighted mortality table with fully generational mortality improvement projections from the central year using Scale MP-2021. Postretirement mortality rates were based on the Pub-2010 "General" classification headcount-weighted mortality table with fully generational mortality improvement projections from the central year using Scale MP-2021. Disability mortality was based on the Pub-2010 "General" classification headcount-weighted disabled mortality table with fully generational mortality improvement projections from the central year using Scale MP-2021 for current disables retirees. Future disabled retirees was based on the Pub-2010 "Safety" (PFRS), "General" (PERS), and "Teachers" (TPAF/ABP) classification headcount-weighted disabled mortality table with fully generational mortality improvement projections from the central year using Scale MP-2021.

### 8 POST RETIREMENT MEDICAL BENEFITS (continued)

Changes in the Total OPEB Liability reported by the State of New Jersey:

	Total OPEB Liability
The State's Total OPEB Liability Balance at June 30, 2019	\$67,809,962,608
Changes for the year:	
Service Cost	3,217,184,264
Interest on the Total OPEB Liability	1,556,661,679
Changes in Benefit Terms	(63,870,842)
Differences Between Expected and Actual Experience	(11,385,071,658
Changes of Assumptions	59,202,105
Gross Benefit Payments	-
Contributions from Members	(1,186,417,186)
Net Changes	(7,802,311,638)
The State's Total OPEB Liability Balance at June 30, 2019	\$60,007,650,970
The State's Total OPEB Liability attributable to the Charter School	\$ 7,333,071

Benefit Changes: The decrease in liability from June 30, 2020 to June 30, 2021 is due to employers adopting Chapter 44 provisions.

Changes of assumptions and other inputs reflects a change in the discount rate from 2.21 percent in 2020 to 2.16 percent in 2021 and other changes.

**Sensitivity of the total OPEB liability to changes in the discount rate**. The following presents the total OPEB liability of the State for school board retirees, as well as what the State's total OPEB liability for school board would be if it were calculated using a discount rate that is 1-percentage point lower or 1- percentage-point higher than the current discount rate:

June 30, 2021						
	At 1% Decrease 1.16%	At Discount Rate 2.16%	At 1% Increase 3.16%			
Total OPEB Liability (School Retirees)	\$71,879,745,555	\$60,007,650,970	\$50,659,089,138			
	June 30, 2020					
	At 1% Decrease 1.21%	At Discount Rate 2.21%	At 1% Increase 3.21%			
Total OPEB Liability (School Retirees)	\$81,748,410,002	\$67,809,962,608	\$56,911,439,160			

### **8** POST RETIREMENT MEDICAL BENEFITS (continued)

Sensitivity of the total OPEB liability to changes in the healthcare cost trend rates. The following presents the total OPEB liability of the State, as well as what the State's total OPEB liability would be if it were calculated using healthcare cost trend rates that are 1-percentage-point lower or 1-percentage-point higher than the current healthcare cost trend rates:

	June 30, 2021		
		Health Care Cost	
	At 1% Decrease	Trend Rate	At 1% Increase
Total OPEB Liability (School Retirees)	\$48,576,388,471	\$60,007,650,970	\$75,358,991,782
	June 30, 2020		
		Health Care Cost	
	At 1% Decrease	Trend Rate	At 1% Increase
Total OPEB Liability (School Retirees)	\$54,738,488,540	\$67,809,962,608	\$83,375,182,975

### OPEB Expense and Deferred Outflows of Resources and Deferred Inflows of Resources Related to OPEB

For the year ended June 30, 2022, the Charter School recognized OPEB expense and related revenue of \$1,555,362 determined by the State as the total OPEB liability for benefits provided through a defined benefit OPEB plan that is not administered through a trust that meets the criteria in paragraph 4 of GASBS No. 75 and in which there is a special funding situation.

In accordance with GASBS No. 75, the Charter School's proportionate share of school retirees OPEB is zero, and there is no recognition of the allocation of proportionate share of deferred outflows of resources and deferred inflows of resources. At June 30, 2021, the State reported deferred outflows of resources and deferred inflows of resources related to retired school employee's OPEB from the following sources:

	Deferred Outflows of	Deferred Inflows of
Differences between expected and actual experience	\$9,045,886,863	\$18,009,362,976
Changes of assumptions or other inputs	10,179,536,966	6,438,261,807
Total	\$10,179,536,966	\$24,447,624,783

### **8** POST RETIREMENT MEDICAL BENEFITS (continued)

Amounts reported as deferred outflows of resources and deferred inflows of resources related to retired school employee's OPEB will be recognized in OPEB expense as follows:

Fiscal	1 V
FISCA	rear

Ending June 30,	Total
2022	(\$1,182,303,041)
2023	(\$1,182,303,041)
2024	(\$1,182,303,041)
2025	(\$1,182,303,041)
2026	(840,601,200)
Thereafter	347,612,410
	(\$5,222,200,954)

### 9 DEFERRED COMPENSATION

The Charter School offers its employees a deferred compensation plan created in accordance with the IRS code 403(b). The plan permits participants to defer a portion of their salaries until future years.

### 10 ECONOMIC DEPENDENCY

The Charter School receives a substantial amount of its support from federal and state governments. A significant reduction in the level of support, if it were to occur, could have an effect on the Charter School's programs and activities.

### 11 CONTINGENT LIABILITIES

The Charter School participates in a number of federal and state programs that are fully or partially funded by grants received from other governmental units. Expenditures financed by grants are subject to audit by the appropriate grantor government.

If expenditures are disallowed due to noncompliance with grant program regulations, the Charter School may be required to reimburse the grantor government.

As of June 30, 2022, significant amounts of grant expenditures have not been audited by the various grantor agencies but the Charter School believes that disallowed expenditures, if any, based on subsequent audits will not have a material effect on any of the individual governmental funds or the overall financial position of the Charter School.

The Charter School's attorney's letter advises that there is no litigation, pending litigation claims, contingent liabilities, unasserted claims for assessments or statutory violations which involved the Charter School and which might materially affect the Charter School's financial position.

### 12 RISK MANAGEMENT

The Charter School is exposed to various risks of loss related to torts; theft of, damage to, and destruction of assets; errors and omissions; injuries to employees; and natural disasters.

**Property and Liability Insurance** - The Charter School maintains commercial insurance coverage for property, liability and surety bonds. A complete schedule of insurance coverage can be found in the Statistical Section (UNAUDITED) of this Annual Comprehensive Financial Report.

**New Jersey Unemployment Compensation** - The Charter School has elected to fund its New Jersey Unemployment Compensation Insurance under the "Benefit Reimbursement Method". Under this plan, the Charter School would be required to reimburse the New Jersey Unemployment Trust Fund for benefits paid to its former employees and charged to its account with the State.

### 13 RECEIVABLES

Receivables as of June 30, 2022 consisted of accounts, intergovernmental, grants and miscellaneous. All receivables are considered collectible in full. A summary of receivables are as follows:

	<u>General</u>	Special <u>Revenue</u>	Proprietary <u>Fund</u>	<u>Total</u>
Receivables:				
Accounts	<u>\$15,050</u>	<u>\$336,655</u>	<u>\$125,203</u>	<u>\$476,908</u>
Gross Receivables	<u>\$15,050</u>	<u>\$336,655</u>	\$125,20 <u>3</u>	<u>\$476,908</u>

### 14. LONG TERM DEBT – MORTAGE PAYABLE

As of June 30, 2022, the amount and terms of the mortgage note are as follows:

Mortgage Note payable - J.P. Morgan Chase Bank NA for \$1,700,000 at a rate of libor plus 3% per annum. Monthly principal payments of \$35,417, plus interest. The total balance due on the loan at June 30, 2022 is \$460,417. During the 2020-2021 school year, in principal payments of \$425,000 were made and interest expense was \$16,223. The collateral for the loan is an interest in the property and other various improvements, fixtures and leases.

The future principal payments are as follows:

### 14. LONG TERM DEBT – MORTAGE PAYABLE (continued)

rear	
Ended June 30,	_
	_
2023	425,000
2024	35,417
	\$460,417

### 15. SUBSEQUENT EVENTS

Vaar

The Charter School has evaluated subsequent events occurring after the financial statement date through March 8, 2023 which is the date the financial statements were available to be issued. Based upon this evaluation, the Charter School has determined that the following subsequent events needed to be disclosed:

During fiscal year 2022, COVID-19 continued to be recognized as a global pandemic. Federal, state and local governments in the United States have imposed restrictions on travel and business operations. While the business disruption is currently expected to be temporary, there is considerable uncertainty around the duration and the impact it will have on the Charter School's operations and financial position. As a result, the adverse impact COVID-19 will have on the Charter School's businesses, operating results, cash flows, and financial condition is uncertain. It is management's opinion that the adverse impact would not be material.

### 16. RECONCILIATION OF GOVERNMENT-WIDE AND FUND FINANCIAL STATEMENTS

Explanation of Certain Differences Between the Governmental Fund Balance Sheet (B-1) and the Government-wide Statement of Net Position (A-1).

The governmental fund balance sheet includes reconciliation between fund balance - total governmental funds and net position - governmental activities as reported in the Government-wide statement of net position. One element of that reconciliation explains that long-term liabilities, including deferred pension liability are not due and payable in the current period and therefore are not reported in the funds.

The reconciliation is as follows:

### 16. RECONCILIATION OF GOVERNMENT-WIDE AND FUND FINANCIAL STATEMENTS (continued)

Fund balance (per B-1) as of June 30, 2022 – Governmental	\$ 4,956,141
Cost of capital assets net accumulated depreciation net of mortgage payable	11,388,393
Pension deferred outflows	496,269
Pension deferred inflows	(1,258,479)
Deferred pension liability as of June 30, 2022	(973,593)
Net position (per A-1) as of June 30, 2022 – Governmental	\$14,608,731

REQUIRED SUPPLEMENTARY INFORMATION PART II



### Exhibit C-1

### NEW HORIZONS COMMUNITY CHARTER SCHOOL

### **Budgetary Comparison Schedule**

#### **General Fund**

### For The Fiscal Year Ended June 30, 2022

(Unaudited) Original

	Original	Bud	get	Final			Variance
	Budget	Trans	fers	Budget	Actual	Fin	al to Actual
REVENUES:	 						
Local Sources:							
Local Share	\$ 843,985	\$	-	\$ 843,985	\$ 843,985	\$	-
State Share	5,214,942		0	5,214,942	5,214,942		0
Miscellaneous			-	0	3,297		(3,297)
Total - Local Sources	6,058,927		-	6,058,927	6,062,224		(3,297)
Security Aid	235,573		-	235,573	235,573		-
Adjustment Aid	2,416,970		3,092	2,420,062	2,033,621		386,441
Special Education	124,109		-	124,109	124,109		0
TPAF Disability (On Behalf - Non-Budgeted)					829		(829)
TPAF Medical (On-Behalf - Non-Budgeted)	-		-	-	278,174		(278,174)
TPAF Pension (On-Behalf - Non-Budgeted)	-		-	-	1,190,606		(1,190,606)
TPAF Social Security (Reimbursed - Non-Budgeted)				-	226,578		(226,578)
Total State Sources	2,776,652		3,092	2,779,744	4,089,490		(1,309,746)
Federal Sources:	 						
Medical Assistance Program							
Total - Federal Sources	 -			-	-		-
Total Revenues	 8,835,579		3,092	 8,838,671	10,151,714		(1,313,043)
EXPENDITURES:							
Current Expense:							
Regular Programs - Instruction							
Teachers Salary	\$ 2,575,224		-	2,575,224	1,965,319	\$	609,905
Other Salaries	262,755		-	262,755	262,745		10
Prof/Tech Services	130,000		-	130,000	129,568		432
Other Purchased Services (400-500 series)	-		-	-	-		-
General Supplies	50,000		-	50,000	35,003		14,997
Textbooks	170,000		-	170,000	96,155		73,845
Other Objects	 12,700		-	12,700	 3,585		9,115
TOTAL REGULAR PROGRAMS - INSTRUCTION	 3,200,679		-	3,200,679	2,492,375		708,304

### NEW HORIZONS COMMUNITY CHARTER SCHOOL Budgetary Comparison Schedule

### **General Fund**

For The Fiscal Year Ended June 30, 2022

	Original Budget	Budget Transfers	Final Budget	Actual	Variance Final to Actual
Support Services - General Administrative					
Salaries of Administative Salaries	1,135,277	-	1,135,277	914,851	220,426
Salaries of Secretarial and Clerical Assistants	220,639	-	220,639	194,723	25,916
Cost of Benefits	1,000,000	1,056	1,001,056	931,364	69,692
Purchased Professional and Technical Services	254,900	-	254,900	186,469	68,431
Other Purchased Services (400-500 series)	115,655	-	115,655	109,900	5,755
Communications/Telephone	74,000	-	74,000	73,168	832
Tuition	-		-	-	-
Supplies and Materials	13,000	-	13,000	133	12,867
Other Objects	37,774	-	37,774	29,804	7,970
	2,851,245	1,056	2,852,301	2,440,412	411,889
Support Services - School Admin/Operation Plant Services					
Salaries	615,402	-	615,402	528,772	86,630
Purchased Professional and Technical Services	433,444	2,036	435,480	374,651	60,829
Other Purchased Services	235,327	-	235,327	65,080	170,247
Rental of Land and Building- other than Lease Purchase Agreements	30,057	-	30,057	29,311	746
Insurance	122,911	-	122,911	89,064	33,847
General Supplies	145,000	-	145,000	126,792	18,208
Transportation- Trips	13,000	-	13,000	3,576	9,424
Energy (Energy and Electricity)	105,800	-	105,800	105,732	68
Other Objects	17,000	-	17,000	10,541	6,459
Total Undist. Expend Other Oper. & Maint. Of Plant	1,717,941	2,036	1,719,977	1,333,519	386,458
Food Service					
Other Purchased Services		-	-	-	-
Total Food Services	-	-	- "	-	-
On behalf TPAF Disability (non-budgeted)				829	(829)
On-behalf TPAF Medical Contributions (non-budgeted)				278,174	(278,174)
On-behalf TPAF Pension Contributions (non-budgeted)				1,190,606	(1,190,606)
Reimbursed TPAF Social Security Contributions (non-budgeted)				226,578	(226,578)
TOTAL ON-BEHALF CONTRIBUTIONS			-	1,696,187	(1,696,187)
TOTAL UNDISTRIBUTED EXPENDITURES					
	4,569,186	3,092	4,572,278	5,470,118	(897,840)
TOTAL GENERAL CURRENT EXPENSE	7,769,865	3,092	7,772,957	7,962,493	(189,536)

### NEW HORIZONS COMMUNITY CHARTER SCHOOL

### **Budgetary Comparison Schedule**

### **General Fund**

### For The Fiscal Year Ended June 30, 2022

	Original Budget		riginal Budget Final		
	Budget	Transfers	Budget	Actual	Final to Actual
CAPITAL OUTLAY					
Equipment					
Regular Programs - Instruction:					
Instructional Equipment	395,000	-	395,000	30,708	364,292
Land Improvements	105,000	-	105,000	104,921	79
Mortgage Principal	480,714	-	480,714	425,000	55,714
Mortgage Interest	20,000	-	20,000	16,223	3,777
Non-Instructional Equipment	64,000	-	64,000	3,483	60,517
Miscellaneous	1,000	-	1,000	-	1,000
Total Equipment	1,065,714	=	1,065,714	580,335	485,379
TOTAL EXPENDITURES- GENERAL FUND	8,835,579	3,092	8,838,671	8,542,828	295,843
Excess (Deficiency) of Revenues Over (Under) Expenditures		-	-	1,608,886	(1,608,886)
Other Financing Sources: Operating Transfer In:	-	_	_		_
Total Other Financing Sources:		-	-		
Excess (Deficiency) of Revenues and Other Financing Sources Over (Under) Expenditures and Other Financing Sources (Uses)	-	-	-	1,608,886	(1,608,886)
Fund Balance, July 1, 2021	-	-	3,347,255	3,347,255	
Fund Balance, June 30, 2022	\$ -	\$ -	\$ 3,347,255	\$ 4,956,141	\$ (1,608,886)

### NEW HORIZONS COMMUNITY CHARTER SCHOOL

### Budgetary Comparison Schedule Special Revenue Fund

Exhibit C-2

Page 1

For the Fiscal Year Ended June 30, 2022

	Original Budget	Budget Transfers	Final Budget	Actual	Variance Final to Actual
REVENUES:					
Local Sources					
State Sources	44,441		44,441	44,441	
Federal Sources	821,951		821,951	821,951	
Total Revenues	866,392		866,392	866,392	
EXPENDITURES:					
Instruction					
Salaries of Teachers	368,751		368,751	368,751	
Other Salaries for Instruction					
Other Purchased Services	0		0	0	
Purchased Professional and Technical Services	339,594		339,594	339,594	
Travel					
Other Purchased Services (400-500 series)					
General Supplies	37,686		37,686	37,686	
Personal Services- Employee Benefits	102,798		102,798	102,798	
Textbooks					
Other Objects					
Total Instruction	848,829		848,829	848,829	
Support Services					
Salaries of Supervisor of Instruction	17,563		17,563	17,563	
Salaries of Nurse					
Salaries of Other Professional Staff					
Salaries of Secretaries & Clerical Assistants					
Other Salaries					
Personal Services - Employee Benefits					
Purchased Professional - Educational Services					
Trips and Teachers Development					
Purchased Technical Services					
Supplies and Materials					
Internet Wiring					
Electrical wiring					
Travel					
Other purchased Services (400-500 series)					
Supplies & Materials					
Total Support Services	17,563		17,563	17,563	

### **NEW HORIZONS COMMUNITY CHARTER SCHOOL**

### Budgetary Comparison Schedule Special Revenue Fund For the Fiscal Year Ended June 30, 2022

	Original Budget	Budget Transfers	Final Budget	Actual	Variance Final to Actual
Buildings Improvements Instructional Equipment					
Noninstructional Equipment  Total Facilities Acquisition and Construction Services					
Transfer to Charter School					
Total Expenditures	866,392		866,392	866,392	
Other Financing Sources (Uses) Transfer in from General Fund Transfer Out to Whole School Reform (General Fund)					
Total Other Financing Sources (Uses)					
Total Outflows					
Excess (Deficiency) of Revenues Over (Under) Expenditures and Other Financing Sources (Uses)					

NOTES TO REQUIRED SUPPLEMENTARY INFORMATION

# NEW HORIZONS COMMUNITY CHARTER SCHOOL Required Supplementary Information Budgetary Comparison Schedule Note to RSI For the Fiscal Year Ended June 30, 2022

### Note A - Explanation of Differences between Budgetary Inflows and Outflows and GAAP Revenues and Expenditures

The general fund budget and the special revenue budget basis are GAAP, therefore no reconciliation is required.

## NEW HORIZONS COMMUNITY CHARTER SCHOOL SCHEDULE OF CHARTER SCHOOL CONTRIBUTIONS - PERS FOR THE FISCAL YEARS ENDED JUNE 30\* (UNAUDITED)

### Public Employees' Retirement System (PERS)

	<u>2021</u>	<u>2020</u>	<u>2019</u>	<u>2018</u>	<u>2017</u>	<u>2016</u>	<u>2015</u>	<u>2014</u>
Charter School Proportion of the net pension liability (asset)	.008218%	0.011914%	0.011279%	.007736%	.007133%	0.006669%	0.007773%	0.0072936%
Charter School Proportionate share of the net pension liability (asset)	973,593	1,942,442	2,032,408	1,523,176	1,660,433	1,975,085	1,744,988	1,393,957
Charter School Covered employee payroll	\$556,485	\$614,717	\$602,000	\$586,290	\$558,371	\$442,580	N/A	N/A
Charter School Proportionate share of the net pension liability (asset) as a								
percentage of its covered-employee payroll	57.2%	32.0%	30.2%	38.5%	33.6%	22.4%	N/A	N/A
Plan fiduciary net position as a percentage of the total pension liability								

<sup>\*</sup>Until a full ten year trend is compiled, information will be presented for those years for which the information is available.

### NEW HORIZONS COMMUNITY CHARTER SCHOOL SCHEDULE OF CHARTER SCHOOL CONTRIBUTIONS - PERS FOR THE FISCAL YEARS ENDED JUNE 30\* (UNAUDITED)

### Public Employees' Retirement System (PERS)

	<u>2021</u>	<u>2020</u>	<u>2019</u>	<u>2018</u>	<u>2017</u>	<u>2016</u>	<u>2015</u>	<u>2014</u>
Contractually required contribution	\$96,247	\$130,305	\$109,717	\$77,695	\$109,424	\$59,972	\$66,831	\$43,579
Contributions in relation to the contractually required contribution	(96,247)	(130,305)	(109,717)	(77,695)	(109,424)	(59,972)	(66,831)	(43,579)
Contribution deficiency (excess)	0	0	0	0	0	0	0	0
Charter School Covered employee payroll	\$556,485	\$614,717	\$602,000	\$586,290	\$558,371	\$442,580	\$456,104	N/A
Contributions as a percentage of covered employee payroll	17.3%	21.20%	17.80%	13.30%	19.59%	13.55%	14.65%	N/A

<sup>\*</sup>Until a full ten year trend is compiled, information will be presented for those years for which the information is available.

# NEW HORIZONS COMMUNITY CHARTER SCHOOL SCHEDULE OF THE CHARTER SCHOOL PROPORTIONATE SHARE OF NET PENSION LIABILITY - TPAF FOR THE FISCAL YEARS ENDED JUNE 30 (UNAUDITED)

#### Teachers' Pension and Annuity Fund (TPAF)

	<u>2021</u>	<u>2020</u>	<u>2019</u>	<u>2018</u>	<u>2017</u>	<u>2016</u>	<u>2015</u>	<u>2014</u>
Charter School Proportion of the net pension liability (asset)** Charter School Proportionate share of the net pension liability (asset)**	0%	0%	0%	0%	0%	0%	0%	0%
State's proportionate share of the net pension liability	0	0	0	0	0	0	0	0
(asset) associated with the Charter School	\$17,874,569	\$20,668,637	\$16,608,965	\$15,516,634	\$18,617,103	\$18,235,371	\$15,742,892	\$10,531,353
Total	\$17,874,569	\$20,668,637	\$16,608,965	\$15,516,634	\$18,617,103	\$18,235,371	\$15,742,892	\$10,531,353
Charter School Covered employee payroll Charter School Proportionate share of the net pension liability (asset) as a	\$3,015,678	\$3,417,365	\$3,900,000	\$3,235,809	\$3,081,723	\$2,707,690	N/A	N/A
percentage of its covered-employee payroll	N/A							
Plan fiduciary net position as a percentage of the total pension liability	16.8%	16.60%	20.60%	26.50%	25.41%	22.33%	28.71%	33.64%

<sup>\*\*</sup>NOTE: TPAF is a special funding situation as defined by GASB Statement No. 68 in which the State of New Jersey is 100% responsible for contributions to the plan. Since the charter school (employer) does not contribute directly to the plan there is no net pension liability to report in the financial statements of the charter school.

# NEW HORIZONS COMMUNITY CHARTER SCHOOL NOTES TO REQUIRED SUPPLEMENTARY INFORMATION PENSION SCHEDULES FOR THE FISCAL YEAR ENDED JUNE 30, 2022 (UNAUDITED)

### Public Employees' Retirement System (PERS)

Changes of benefit terms. The vesting and benefit provisions are set by N.J.S.A. 43:15A. PERS provides retirement, death and disability benefits. All benefits vest after ten years of service, except for medical benefits, which vest after 25 years of service or under the disability provisions of PERS.

Changes of assumptions. Mortality rates were based on the RP-2000 Combined Healthy Male and Female Mortality Tables (setback 1 year for females) with adjustments for mortality improvements from the base year of 2012 Based on Projection Scale AA.

### **Teachers' Pension and Annuity Fund (TPAF)**

Changes of benefit terms. The vesting and benefit provisions are set by N.J.S.A. 18A:66. TPAF provides retirement, death and disability benefits. All benefits vest after ten years of service, except for medical benefits, which vest after 25 years of service or under the disability provisions of TPAF. Members are always fully vested for their own contributions and, after three years of service credit, become vested for 2% of related interest earned on the contributions. In the case of death before retirement, members' beneficiaries are entitled to full interest credited to the members' accounts.

Changes of assumptions. Mortality rates were based on the RP-2000 Health Annuitant Mortality Table for Males or Females, as appropriate, with adjustments for mortality improvements based on Scale AA. Preretirement mortality improvements for active members are projected using Scale AA from the base year of 2000 until the valuation date plus 15 years to account for future mortality improvement. Post-retirement mortality improvements for non-disabled annuitants are projected using Scale AA from the base year of 2000 for males and 2003 for females until the valuation date plus 7 years to account for future mortality improvement.

#### NEW HORIZONS COMMUNITY CHARTER SCHOOL REQUIRED SUPPLEMENTARY INFORMATION

### SCHEDULE OF CHANGES IN THE STATE'S TOTAL OPEB LIABILITY AND RELATED RATIOS STATE HEALTH BENEFIT LOCAL EDUCATION RETIRED EMPLOYEES PLAN (TPAF AND PERS)

#### (UNAUDITED)

	<u>2021</u>	2020	<u>2019</u>	2018	<u>2017</u>
The State of New Jersey's Total OPEB Liability					
Service Cost	\$3,217,874,264	\$1,790,973,822	\$1,734,404,850	\$1,984,642,729	\$2,391,878,884
Interest	1,556,661,679	1,503,341,357	1,827,787,206	1,970,236,232	1,699,441,736
Change in Benefit Terms					
Difference Between Expected and Actual Experience	11,449,632,500	11,544,750,637	(7,323,140,818)	(5,002,065,740)	
Benefit Payment	59,202,105	(1,180,515,618)	(1,280,958,373)	(1,232,987,247)	(1,242,412,566)
Contributions from Members		35,781,384	37,971,171	42,614,005	45,748,749
Changes of Assumptions or other inputs	(1,186,417,186)	12,386,549,981	622,184,027	(5,291,448,855)	(7,086,599,129)
Net change in total OPEB liability	(\$7,802,311,638)	\$26,080,881,563	(\$4,381,751,937)	(\$7,529,008,876)	(\$4,191,942,326)
Total OPEB Liability - Beginning	\$67,809,962,608	\$41,729,081,045	\$46,110,832,982	\$53,639,841,858	\$57,831,784,184
Total OPEB Liability - Ending	\$60,007,650,970	\$67,809,962,608	\$41,729,081,045	\$46,110,832,982	53,639,841,858
The State of New Jersey's total OPEB liability**	\$60,007,650,970	\$67,809,962,608	\$41,729,081,045	\$46,110,832,982	\$53,639,841,858
The State of New Jersey's OPEB liability attributable to the Charter School	\$7,333,071	\$9,208,317	\$4,859,454	\$4,102,588	\$4,761,566
The Charter School's proportionate share of the total OPEB liability	0	0	0	0	0
Charter School's covered employee payroll	\$4,033,407	\$4,032,082	\$3,936,762	\$3,822,099	\$3,640,094
Total Charter School's OPEB liability as a percentage of its covered-employee payrol	0.00%	0.00%	0.00%	0.00%	0.00%
Charter School's contribution	None	None	None	None	None
State's covered employee payroll	\$14,425,669,769	\$14,267,738,657	\$13,929,081,045	\$13,640,275,833	\$13,493,400,208
Total State's OPEB liability as a percentage of its covered-employee payroll	416.00%	475.00%	300.00%	338.05%	397.53%

<sup>\*\*</sup>Note: Other Post Employment Benefits (OPEB) for employees of the Teachers' Pension and Annuity Fund (TPAF) and the Public Employees Retirement System (PERS) is considered a special funding situation as defined by GASB Statement No. 75 in which the State of New Jersey is 100% responsible for contributions to the health insurance plan. The district (employer) does not contribute to the plan and the district's OPEB liability is zero.

<sup>\*\*\*</sup>Based on payroll on the June 30, 2016 and June 30, 2017 census data


<sup>\*</sup>Until a full ten year trend is compiled, information will be presented for those years for which information is available.

SPECIAL REVENUE FUND	
Special Revenue Funds are used to account for the proceed resources (other than expendable trusts or major capital proceed restricted to expenditures for specific purposes.	
Special Revenue Funds are used to account for the proceed resources (other than expendable trusts or major capital pr	
Special Revenue Funds are used to account for the proceed resources (other than expendable trusts or major capital pr	
Special Revenue Funds are used to account for the proceed resources (other than expendable trusts or major capital pr	
Special Revenue Funds are used to account for the proceed resources (other than expendable trusts or major capital pr	
Special Revenue Funds are used to account for the proceed resources (other than expendable trusts or major capital pr	

Exhibit E-1

## NEW HORIZONS COMMUNITY CHARTER SCHOOL Special Revenue Fund Combining Schedule of Revenues and Expenditures- Budgetary Basis For the Fiscal Year Ended June 30, 2022

				ARP	ARP				CRRSA ACT		
		IDEA	IDEA	IDEA	IDEA	TITLE	TITLE	TITLE	ESSER	CARES	SDA EMERG
	TOTAL	B-Basic	Pre-School	Basic	Pre-School	IA	IIA	IV	П	ACT	NEEDS
REVENUES											
Intergovernmental											
Federal	\$821,951	\$123,092	\$2,691	\$23,810	\$2,370	\$347,977	\$28,539	\$17,510	\$211,609	\$64,353	
State	44,441										44,441
Miscellaneous											
Total Revenues	866,392	123,092	2,691	23,810	2,370	347,977	28,539	17,510	211,609	64,353	44,441
EXPENDITURES											
Instruction											
Salaries	368,751	76,931	2,691	23,810	2,370	262,949					
Salaries Teachers Assts											
Transportation											
Other Purchased Services											
Purchased Prof. and Tech. Services	339,594					10,000	28,539	17,510	211,609	27,495	44,441
General Supplies	37,686	828								36,858	
Textbooks											
Personal Services - Employee Benefits	102,798	45,333				57,465					
Other Objects											
Equipment Instructional											
Total Instruction	848,829	123,092	2,691	23,810	2,370	330,414	28,539	17,510	211,609	64,353	44,441
Support Services											
Salaries of Supervisors of Instruction	17,563					17,563					
Salaries of Program Directors											
Salaries of Other Prof. Staff											
Salaries of Secretarial and Clerical Ass't											
Personal Services - Employee Benefits											
Supplies and Materials											
Other Purchased Services											
Purchased Professional/Educational Services											
Class- room Improvements											
Building Improvements											
Other Objects											
Total Support Services	17,563	0	0	0	0	17,563	0	0	0	0	0
			-								
TOTAL EXPENDITURES	\$866,392	\$123,092	\$2,691	\$23,810	\$2,370	\$347,977	\$28,539	\$17,510	\$211,609	\$64,353	\$44,441



### **ENTERPRISE FUND**

Enterprise Funds are used to account for operations that are financed and operated in a manner similar to private business enterprises where the intent is that the cost of providing goods and services be financed through user charges or where the board has decided that periodical determination of revenues earned, expenses incurred, and/or net income is appropriate for capital maintenance, public policy, management control, accountability or other purposes.

**Food Service Fund** - The fund provides for the operation of food services in all schools.

### Exhibit G-1

# NEW HORIZONS COMMUNITY CHARTER SCHOOL Statement of Net Position Proprietary Funds As of June 30, 2022

	Business-type	
	A	ctivities
	Ente	rprise funds
	Fo	od Service
ASSETS		
Current assets:		
Cash and cash equivalents	\$	32,501
Accounts receivable		125,203
Other receivables		-
Total current assets		157,704
Total assets	\$	157,704
LIABILITIES		
Current liabilities:		-
Accounts payable	\$	-
Total current liabilities		-
Total liabilities		-
NET POSITION		
Unrestricted		157,704
Total net position - June 30, 2022	\$	157,704
Total liabilities and net position	\$	157,704

## NEW HORIZONS COMMUNITY CHARTER SCHOOL Statement of Revenues, Expenses, and Changes in Fund Net Position Proprietary Fund

### For the Fiscal Year Ended June 30, 2022

	Business-Tpe Activities Food Service
Operating revenues:	
Special Functions	\$7,999
Total operating revenues	7,999
Operating expenses:	
Supplies, Materials and Other	(15,412)
Salaries, wages and employee benefits	(31,395)
Cost of Sales	(290,096)
Total Operating Expenses	(336,903)
Operating income (loss)	(328,904)
Nonoperating revenues (expenses):	
State sources:	
State school lunch program	6,323
Federal sources:	
National School Breakfast Program	96,263
National School Lunch Program	230,574
National School Snack	5,174
Pandemic EBT	1,242
EM Schools Grant	61,181
Total nonoperating revenues	400,757
Change in net position	71,853
Total Net Position - July 1, 2021	85,851
Total Net Position - June 30, 2022	\$ 157,704

# NEW HORIZONS COMMUNITY CHARTER SCHOOL Statements of Cash Flows Proprietary Fund For the Fiscal Year Ended June 30, 2022

	<b>Business-Type Activities</b>
	Enterprise Fund Food Services
	FOOD Services
Cash flows from operating activities	
Cash Received from Customers	71,265
Cash Payments to Employee's Salaries and Benefits	·
Cash Payments to Suppliers for Goods and Services	(336,903)
Net Cash (Used) by Operating Activities	(\$265,638)
Cash Flows from Noncapital Financing Activities	
Cash Received from State and Federal Subsidy Reimbursements	259,554
Net Cash Provided by Noncapital Financing Activities	259,554
Total	(6,084)
Cash Flows from Investing Activities	(0,004)
Net Cash Provided by Investing Activities	
Net Increase in Cash and Cash Equivalents	(6,084)
Cash and Cash Equivalents, Beginning of Year	38,585
Cash and Cash Equivalents, End of Year	\$32,501
Reconcilliation of Operating (Loss) to Net Cash	
Used by Operating Activities	
Operating Profit (Loss)	\$71,853
Adjustments to Reconcile Operating (Loss) to	
Net Cash Used by Operating Activities	
Increase in Accounts Receivable	(77,937)
Change in Assets and Liabilities	
Total Adjustments	(77,937)
Net Cash Provided by Operating Activities	(\$6,084)

FIDUCIARY FUNDS (NOT APPLICABLE)

### NEW HORIZONS COMMUNITY CHARTER SCHOOL Fiduciary Funds Combining Statement of Agency Fund Net Position As of June 30, 2022

# NEW HORIZONS COMMUNITY CHARTER SCHOOL Nonexpendable Trust Fund Combining Statement of Agency Fund Net Position Fiduciary Funds As of June 30, 2022

# NEW HORIZONS COMMUNITY CHARTER SCHOOL Student Activity Agency Fund Schedule of Receipts and Disbursements Fiduciary Funds For the Fiscal Year Ended June 30, 2022

NEW HORIZONS COMMUNITY CHARTER SCHOOL
Payroll Agency Fund
Schedule of Receipts and Disbursements
Fiduciary Funds
For the Fiscal Year Ended June 30, 2022

NEW HORIZONS COMMUNITY CHARTER SCHOOL
Unemployment Compensation Insurance Trust Fund
Statement of Receipts and Disbursements
Fiduciary Funds
For the Fiscal Year Ended June 30, 2022

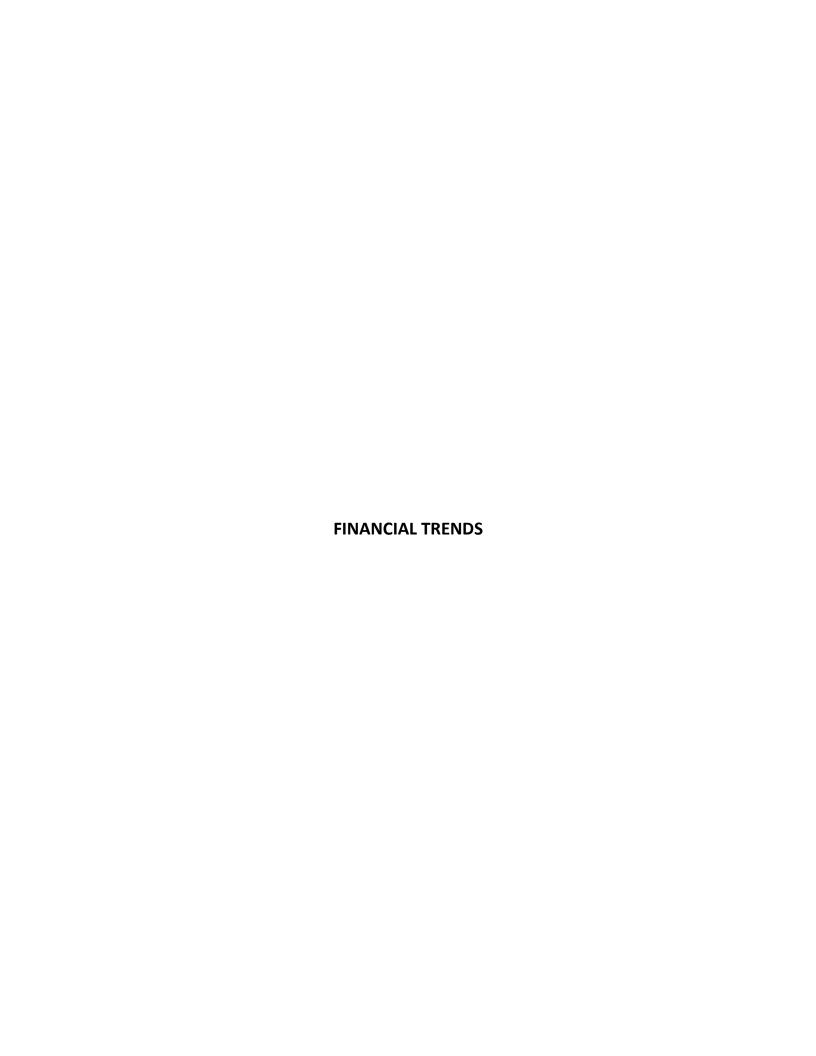
### STATISTICAL SECTION

This part of the New Horizons Community Charter School annual comprehensive financial report presents detailed information as a context for understanding what the information in the financial statements, note disclosures, and required supplementary information says about the school's overall financial health.

Contents	<b>Exhibits</b>
Financial Trends	J- I to J-5
These schedules contain trend information to help the reader understand how the government's financial performance and well-being have changed over time.	
Revenue Capacity	J-6 to J-9
These schedules contain information to help the reader assess the government's most significant local revenue source, the property tax.	
Debt Capacity	J-10 to J-13
These schedules present information to help the reader assess the affordability of the government's current levels of outstanding debt and the government's ability to issue additional debt in the future.	
Demographic and Economic Information	J-14 and J-15
These schedules offer demographic and economic indicators to help the reader understand the environment within which the government's financial activities take place.	
Operating Information	J-16 to J-20

These schedules contain service and infrastructure data to help the reader understand how the information in the government's financial report relates to the services the government provides and the activities it performs.

Sources: Unless otherwise noted, the information in these schedules is derived from the annual comprehensive financial reports for the relevant year.



## NEW HORIZONS COMMUNITY CHARTER SCHOOL NET POSITION BY COMPONENT FOR THE FISCAL YEARS ENDED JUNE 30 ACCRUAL BASIS OF ACCOUNTING (UNAUDITED)

	2022			2021	2021 20		0 2019		019 2018		2017	
Governmental activities Invested in capital assets, net of related debt Unrestricted	\$	11,388,393 4,956,141	\$	12,302,869 3,347,255	\$	12,427,692 1,816,413	\$	12,479,062 1,432,683	\$	9,056,793 1,536,656	\$	10,429,063 1,081,554
Total governmental activities net position	\$	16,344,534	\$	15,650,124	\$	14,244,105	\$	13,911,745	\$	10,593,449	\$	11,510,617
Business-type activities Invested in capital assets, net of related debt Unrestricted	<u> </u>	157,704 157,704	¢	85,851 85,851	Ġ	9,702 9,702	Ġ	<u>-</u>	Ġ	8,157 8,157	Ġ	22,284 22,284
Total business-type activities net position	<u>ب</u>	137,704	۲	63,631	ڔ	3,702	ڔ		٦	8,137	ڔ	22,264
School-wide Invested in capital assets, net of related debt Unrestricted		11,388,393 5,113,845		12,302,869 3,433,106		12,427,692 1,826,115		12,479,062 1,432,683		9,056,793 1,544,813		10,429,063 1,103,838
Total school net position	\$	16,502,238	\$	15,735,975	\$	14,253,807	\$	13,911,745	\$	10,601,606	\$	11,532,901

#### NEW HORIZONS COMMUNITY CHARTER SCHOOL CHANGES IN NET POSITION FOR THE YEARS ENDED JUNE 30 ACCRUAL BASIS OF ACCOUNTING (UNAUDITED)

		(UNAUDITED)				
	<u>2022</u>	<u>2021</u>	<u>2020</u>	<u>2019</u>	<u>2018</u>	<u>2017</u>
Expenses						
Governmental activities						
Instruction						
Regular	3,341,204	3,402,147	3,616,106	4,819,688	3,032,796	3,148,908
Support Services:						
General administration	2,457,975	2,427,816	2,905,262	3,031,197	2,521,836	2,241,894
School Administrative Services	1,333,519	1,154,696	1,301,797	1,169,024	1,270,298	1,051,821
On-behalf TPAF Social Security and Pension	1,696,187	1,699,755	1,235,461	1,112,209	862,058	623,984
Capital outlay	580,335	791,177	851,262	2,109,526	1,848,510	983,095
Unallocated depreciation	454,059	454,059	437,001	280,655	225,157	220,428
Total governmental activities expenses	9,863,279	9,929,650	10,346,889	12,522,299	9,760,655	8,270,130
Business-type activities:						
Food service	336,903	184,781	360,664	592,784	425,589	406,511
Total business-type activities expense	336,903	184,781	360,664	592,784	425,589	406,511
Total school expenses	10,200,182	10,114,431	10,707,553	13,115,083	10,186,244	8,676,641
Program Revenues						
Governmental activities:						
Charges for services:						
Daily Sales - National Lunch Program	0	0	0	0	0	0
Capital grants and contributions	866,392	782,116	588,861	607,138	646,858	661,795
Total governmental activities program revenues	866,392	782,116	588,861	607,138	646,858	661,795
Business-type activities:						
Charges for services						
Food service	0	0	0	0	0	0
Child care						
Operating grants and contributions	337,491	260,930	370,366	584,627	411,462	380,552
Capital grants and contributions	0	0				
Total business type activities program revenues	71,265	260,930	370,366	584,627	411,462	380,552
Total school program revenues	408,756	1,043,046	959,227	1,191,765	1,058,320	1,042,347
Net (Expense)/Revenue						
Governmental activities	(8,996,887)	(9,147,534)	(9,758,028)	(11,915,161)	(9,113,797)	(7,387,907)
Business-type activities	71,853	76,149	9,702	(8,157)	(14,127)	(25,959)
Total school-wide net expense	(8,925,034)	(9,071,385)	(6,898,490)	(6,898,490)	(6,898,490)	(6,898,490)

## NEW HORIZONS COMMUNITY CHARTER SCHOOL CHANGES IN NET POSITION FOR THE YEARS ENDED JUNE 30 ACCRUAL BASIS OF ACCOUNTING (UNAUDITED)

#### General Revenues and Other Changes in Net Position

	<u>2022</u>	<u>2021</u>	<u>2020</u>	<u>2019</u>	<u>2018</u>	<u>2017</u>
Governmental activities:						
Local share	\$843,985	\$880,955	\$1,072,977	\$1,362,934	\$1,253,311	\$1,007,715
State Share	5,214,942	5,148,397	6,249,917	7,698,317	6,904,824	5,802,909
State and Federal aid	4,089,490	4,194,960	2,376,551	2,432,726	1,832,797	1,442,950
Miscellaneous income	3,297	5	5,312	33,556	2,668	2,253
Decrease in Net Capital Outlay	0	752,236	385,631	2,291,819	(1,147,113)	0
Total governmental activities	\$10,151,714	\$10,976,553	\$10,090,388	\$13,819,352	\$8,846,487	\$8,255,827
Business-type activities:						
Transfers						
Total business-type activities						
Total School Wide						
Change in Net Position						
Governmental activities	\$1,154,827	\$1,831,019	\$332,360	\$1,904,191	\$267,310	\$867,920
Business-type activities	71,853	76,149	9,702	(8,157)	(14,127)	(25,959)
Total school	\$1,226,680	\$1,907,168	\$342,062	\$1,896,034	\$253,183	\$841,961

#### NEW HORIZONS COMMUNITY CHARTER SCHOOL FUND BALANCES - GOVERNMENTAL FUNDS FOR THE FISCAL YEARS ENDED JUNE 30 MODIFIED ACCRUAL BASIS OF ACCOUNTING (UNAUDITED)

	<u>2022</u>		<u>2021</u>		<u>2020</u>		<u>2019</u>		<u>2018</u>		<u>2017</u>
General Fund											
Unassigned	\$ 4,956,141	\$	3,347,255	\$	1,816,413	\$	1,432,683	\$	1,539,656	\$	1,081,554
Total General Fund	\$ 4,956,141	\$	3,347,255	\$	1,816,413	\$	1,432,683	\$	1,539,656	\$	1,081,554
All Other Governmental Funds Unreserved											
Total all other governmental funds											

## NEW HORIZONS COMMUNITY CHARTER SCHOOL CHANGES IN FUND BALANCES - GOVERNMENTAL FUNDS MODIFIED ACCRUAL BASIS OF ACCOUNTING FOR THE FISCAL YEARS ENDED JUNE 30 (UNAUDITED)

	<u>2022</u>	<u>2021</u>	<u>2020</u>	<u>2019</u>	<u>2018</u>	<u>2017</u>
Revenues						
Local tax Levy	\$843,985	\$880,955	\$1,072,977	\$1,362,934	\$1,253,311	\$1,007,715
Other local revenue	74,562	5	5,312	69,038	2,668	2,253
State sources	9,354,353	9,351,181	8,630,249	10,136,750	8,742,842	7,413,135
Federal sources	1,153,962	1,035,222	955,446	1,150,576	1,153,099	1,037,856
Total revenue	11,426,862	11,267,363	10,663,984	12,719,298	11,151,920	9,460,959
Expenditures			· · · · · · · · · · · · · · · · · · ·		<u> </u>	
Instruction	2,492,375	2,687,680	3,044,036	4,232,208	3,125,151	2,514,966
Regular Instruction						
Support Services:						
General administration	2,440,412	2,360,167	2,888,471	3,011,539	2,543,608	2,214,041
School administrative services/Plant	1,333,519	1,154,696	1,301,797	1,169,024	1,270,298	1,051,821
TPAF Social Security / Pension / Medical	1,696,187	1,699,755	1,235,461	1,112,209	862,058	786,769
Food Service	336,903	184,781	360,664	592,784	411,462	406,511
Capital outlay	580,335	791,177	851,262	2,109,526	1,848,510	983,695
Special Revenue	866,392	782,116	588,861	607,138	646,858	661,795
Total expenditures	9,746,123	9,660,372	10,270,552	12,834,428	10,707,945	8,619,598
Excess (Deficiency) of revenues						
over (under) expenditures						
Other Financing sources (uses)						
Transfers in						
Transfers out						
Total other financing sources (uses)	0	0	0	0	0	0
Net change in fund balances	\$1,680,739	\$1,606,991	\$393,432	(\$115,130)	\$443,975	\$841,361



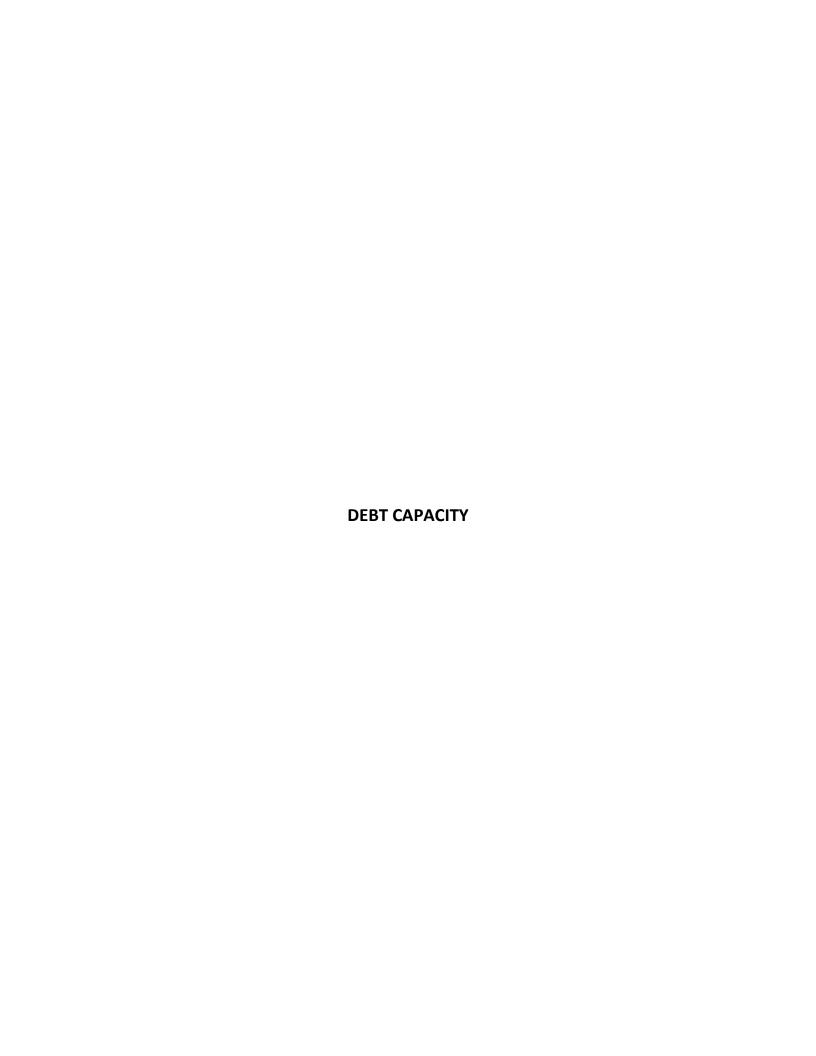
#### **EXHIBIT J-5**

#### NEW HORIZONS COMMUNITY CHARTER SCHOOL GENERAL FUND - OTHER LOCAL REVENUE BY SOURCE FOR THE FISCAL YEAR ENDED JUNE 30, 2022

### NEW HORIZONS COMMUNITY CHARTER SCHOOL Assessed Value and Actual Value of Taxable Property For the Fiscal Year Ended June 30, 2022

#### NEW HORIZONS COMMUNITY CHARTER SCHOOL Direct and Overlapping Property Tax Rates For the Fiscal Year Ended June 30, 2022

#### NEW HORIZONS COMMUNITY CHARTER SCHOOL Principal Property Taxpayers For the Fiscal Year Ended June 30, 2022



#### NEW HORIZONS COMMUNITY CHARTER SCHOOL Property Tax Levies and Collections For the Fiscal Year Ended June 30, 2022

#### NEW HORIZONS COMMUNITY CHARTER SCHOOL Ratios of Outstanding Debt by Type For the Fiscal Year Ended June 30, 2022

#### NEW HORIZONS COMMUNITY CHARTER SCHOOL Ratios of Net General Bonded Debt Outstanding For the Fiscal Year Ended June 30, 2022

#### NEW HORIZONS COMMUNITY CHARTER SCHOOL Direct and Overlapping Governmental Activities Debt For the Fiscal Year Ended June 30, 2022



#### NEW HORIZONS COMMUNITY CHARTER SCHOOL Legal Debt Margin Information For the Fiscal Year Ended June 30, 2022

#### NEW HORIZONS COMMUNITY CHARTER SCHOOL Demographic and Economic Statistics - Newark, NJ For the Fiscal Years Ended June 30

OPERATING INFORMATION (UNAUDITED)

### NEW HORIZONS COMMUNITY CHARTER SCHOOL Principal Employers For the Fiscal Year Ended June 30, 2022

### NEW HORIZONS COMMUNITY CHARTER SCHOOL Full-time Equivalent School Employees by Function/Program For the Fiscal Years Ended June 30 (UNAUDITED)

_	2022	2021	2020	2019	2018	2017
Function/Program						
Instruction						
Regular	26	36	35	51	40	34
Special education	4	4	5	8	7	7
Other special education	-	7	3	Ü	,	,
Vocational						
Other instruction						
Nonpublic school programs						
Adult/continuing education program	c					
Addity continuing education program	3					
Support Services:						
Student & instruction related servic	12	13	13	12	13	9
General administration	2	2	5	5	5	3
School administrative services	3	4	5	5	5	5
Other administrative services	2	2	2	5	5	4
Central services						
Administrative Information Technol	1	1	1	2	2	1
Plant operations and maintenance						
Pupil transportation						
Other support services	5	5	5	5	4	
Special Schools	2	1	1	4	4	4
Food Service	2	2	2	4	3	3
Child Care						
Total	59	70	74	101	88	70

Source: School Personnel Records

### NEW HORIZONS COMMUNITY CHARTER SCHOOL Operating Statistics For the Fiscal Years Ended June 30 (UNAUDITED)

								Average			% Change in		
								Senior	Daily	<b>Average Daily</b>	Average	Student	
Fiscal		Operating	<b>Cost Per</b>	Percentage	Teaching		Middle	High	Enrollment	Attendance	Daily	Attendance	
Year	Enroll	Expenditures	Pupil	Change	Staff	Elementary	School	School	(ADE)	(ADA)	Enrollment	Percentage	
				_									
2017	494	7,629,590	15,445	1.17%	43	14	N/A	N/A			N/A	98.00%	
2018	591	9,128,874	15,446	0.01%	45	160	431	N/A			N/A	98.00%	
2019	680	10,381,768	15,267	-1.16%	55	448	232	N/A			N/A	98.00%	
2020	533	9,321,027	17,488	14.54%	40	339	198	N/A			N/A	98.00%	
2021	453	8,524,557	18,818	7.61%	40	285	168	N/A			N/A	98.00%	
2022	422	8,452,230	20,029	6.44%	37	259	163	N/A			N/A	98.00%	

Sources: School records

### NEW HORIZONS COMMUNITY CHARTER SCHOOL School Building Information For the Fiscal Years Ended June 30 (UNAUDITED)

	2022	2021	2020	2019	2018	2017
School Building						
Building						
Square Feet	61,700	61,700	61,700	61,700	58,788	58,788
Capacity (students)	756	756	756	756	672	588
Enrollment	422	453	533	680	592	494

Number of Students at June 30

Elementary = 259 Middle School 163 Senior High School = 0

**Source: School Business Office** 

#### NEW HORIZONS COMMUNITY CHARTER SCHOOL General Fund - Schedule of Required Maintenance For the Fiscal Year Ended June 30, 2022

Exhibit J-20

### NEW HORIZONS COMMUNITY CHARTER SCHOOL Insurance Schedule For the Fiscal Year Ended June 30, 2022 (UNAUDITED)

	 Coverage	Deductible
School Package Policy Commercial Property Boiler and Machinery General Automobile Liability School Board Legal Liability Umbrella Workers' Compensation	\$ 19,600,000 1,000,000 6,000,000 5,000,000 5,000,000 3,000,000	1,000 - 7,500 1000 N/A 5000 N/A N/A
Surety Bonds School Board Legal Liability Public Official Bond	5,000,000 250,000	5000 1000


Source: Charter School Records

CHARTER SCHOOL PERFORMANCE FRAMEWORK FINANCIAL INDICATORS

#### NEW HORIZONS COMMUNITY CHARTER SCHOOL FINANCIAL PERFORMANCE - FINANCIAL RATIOS FOR THE FISCAL YEARS ENDED JUNE 30 (UNAUDITED)

### Charter School Performance Framework Financial Indicators Near Term Indicators

	2022	2021	2020	2019	2018	2017
Cash	5,058,537	3,385,845	2,036,007	1,289,245	1,571,207	980,463
Current Assets	5,535,445	3,786,402	2,175,105	1,547,459	1,898,902	1,396,279
Capital Assets-Net	11,848,810	12,302,869	12,427,692	12,479,062	10,467,780	10,435,913
Total Assets	17,384,255	16,089,271	14,602,797	14,026,521	12,366,682	11,832,192
Current Liabilities	457,017	353,296	348,990	114,776	1,762,174	292,441
Long Term Liabilities Mortage Payable	425,000	885,417	1,310,417	1,700,000	0	0
Total Liabilities	882,017	1,238,713	1,659,407	1,814,776	1,762,174	292,441
Net Position	16,502,238	14,850,558	12,943,390	12,211,745	10,604,508	11,539,751
Total Revenue	11,426,862	11,267,363	10,663,984	12,719,298	11,151,920	9,460,959
Total Expenses	(9,746,123)	(9,660,372)	(10,270,552)	(12,834,428)	(10,707,945)	(8,619,598)
Total Expenses	(3), (3), (3)	(3,000,372)	(10,2,0,332)	(12,03 1, 120)	(10), 07,3 (3)	(0,013,030)
Change in Net Position	1,680,739	1,606,991	393,432	(115,130)	443,975	841,361
Depreciation	454,059	454,059	437,001	280,655	225,157	220,428
Principal Payments	425,000	425,000	1,310,417	1,411,085	1,335,509	632,199
Interest payments	16,223	25,524	60,943	101,352	84,131	86,906
. ,	,	,	ŕ	,	•	·
Final average daily enrollment	416	453	533	680	591	494
March 30th budgeted Enrollment	416	453	533	680	591	494
Near term indicators	2022	2021	2020	2019	2018	2017
CURRENT RATIO	12.11	10.71	6.8	13.48	1.08	4.77
Unrestricted days cash	149.45	134.7	72.35	36.67	53.56	42.32
Enrollment variance	0%	0%	0%	0%	0%	0%
Default	N/A	N/A	N/A	N/A	N/A	N/A
Total Margin	15%	14%	4%	-1%	4%	9%
Debt to Asset	0.07	0.06	0.10	0.12	1.66	0
Cash Flow	1,672,592	1,349,838	746,762	(281,962)	590,744	453,295
Debt Service Coverage ratio	3.95	3.63	0.331	0.924	0.530	N/A



#### GERALD D. LONGO

CERTIFIED PUBLIC ACCOUNTANT 62 OLD QUEENS BLVD. MANALAPAN, NEW JERSEY 07726-3648

TELEPHONE 732 446-4768

FAX 732 792-0868

**EXHIBIT K-1** 

## INDEPENDENT AUDITORS' REPORT ON INTERNAL CONTROL OVER FINANCIAL REPORTING AND ON COMPLIANCE AND OTHER MATTERS BASED ON AN AUDIT OF FINANCIAL STATEMENTS PERFORMED IN ACCORDANCE WITH GOVERNMENT AUDITING STANDARDS

The Honorable Chairman and Members of the Board of Trustees New Horizons Community Charter School County of Essex Newark, New Jersey

I have audited, in accordance with auditing standards generally accepted in the United States of America and the standards applicable to financial audits contained in *Government Auditing Standards*, issued by the Comptroller General of the United States and audit requirements as prescribed by the Office of School Finance, Department of Education, State of New Jersey, the financial statements of the governmental activities, the business-type activities, each major fund, and the aggregate remaining fund information of the New Horizons Community Charter School ("the Charter School"), in the County of Union, State of New Jersey, as of and for the fiscal year ending June 30, 2022, and the related notes to the financial statements, which collectively comprise the Charter School's basic financial statements, and have issued my report thereon, dated March 8, 2023.

#### **Report on Internal Control Over Financial Reporting**

In planning and performing my audit of the financial statements, I considered the Charter School's internal control over financial reporting (internal control) to determine the audit procedures that are appropriate in the circumstances for the purpose of expressing my opinions on the financial statements, but not for the purpose of expressing an opinion on the effectiveness of the Charter School's internal control. Accordingly, I do not express an opinion on the effectiveness of the Charter School's internal control.

A deficiency in internal control exists when the design or operation of a control does not allow management or employees, in the normal course of performing their assigned functions, to prevent, or detect and correct, misstatements on a timely basis. A material weakness is a deficiency, or a combination of deficiencies, in internal control, such that there is a reasonable possibility that a material misstatement of the entity's financial statements will not be prevented, or detected and corrected on a timely basis. A significant deficiency is a deficiency, or a combination of deficiencies, in internal control that is less severe than a material weakness, yet important enough to merit attention by those charged with governance.

My consideration of internal control was for the limited purpose described in the first paragraph of this section and was not designed to identify all deficiencies in internal control that might be material weaknesses or significant deficiencies. Given these limitations, during my audit I did not identify any deficiencies in internal control that I consider to be material weaknesses. However, material weaknesses may exist that have not been identified.

#### **Report on Compliance and Other Matters**

As part of obtaining reasonable assurance about whether the Charter School's financial statements are free of material misstatement, I performed tests of its compliance with certain provisions of laws, regulations, contracts, and grant agreements, noncompliance with which could have a direct and material effect on the determination of financial statement amounts. However, providing an opinion on compliance with those provisions was not an objective of my audit, and accordingly, I do not express such an opinion. The results of my tests disclosed no instances of noncompliance or other matters that are required to be reported under *Government Auditing Standards and audit requirements as prescribed by the Office of School Finance, Department of Education, State of New Jersey*.

#### **Purpose of this Report**

The purpose of this report is solely to describe the scope of my testing of internal control and compliance and the results of that testing, and not to provide an opinion on the effectiveness of the Charter School's internal control or on compliance. This report is an integral part of an audit performed in accordance with Government Auditing Standards and audit requirements as prescribed by the Office of School Finance, Department of Education, State of New Jersey in considering the Charter School's internal control and compliance. Accordingly, this communication is not suitable for any other purpose.

Licensed Public School Accountant No. 20CS00206400

Gerald D. Longo

Certified Public Accountant

Iseal O long

March 8, 2023

#### GERALD D. LONGO

CERTIFIED PUBLIC ACCOUNTANT 62 OLD QUEENS BLVD. MANALAPAN, NEW JERSEY 07726-3648

TELEPHONE 732 446-4768

FAX 732 792-0868

**EXHIBIT K-2** 

### INDEPENDENT AUDITOR'S REPORT ON COMPLIANCE FOR EACH MAJOR PROGRAM AND ON INTERNAL CONTROL OVER COMPLIANCE REQUIRED BY THE UNIFORM GUIDANCE AND NJ OMB 15-08

The Honorable Chairman and Members of the Board of Trustees New Horizons Community Charter School County of Essex Newark, New Jersey

#### Report on Compliance for Each Major Federal and State Program

#### Opinion on Each Major Federal and State Program

I have audited New Horizons Community Charter School's compliance with the types of compliance requirements identified as subject to audit in the OMB Compliance Supplement and the New Jersey State Aid/Grant Compliance Supplement that could have a direct and material effect on each of New Horizons Community Charter School's major Federal and State programs for the year ended June 30, 2022. New Horizons Community Charter School's major Federal and State programs are identified in the summary of auditor's results section of the accompanying schedule of findings and questioned costs.

In my opinion, New Horizons Community Charter School complied, in all material respects, with the types of compliance requirements referred to above that could have a direct and material effect on each of its major Federal and State programs for the year ended June 30, 2022.

#### Basis for Opinion on Each Major Federal and State Program

I conducted my audit of compliance in accordance with auditing standards generally accepted in the United States of America; the standards applicable to financial audits contained in Government Auditing Standards, issued by the Comptroller General of the United States; and the audit requirements of Title 2 U.S. Code of Federal Regulations Part 200, Uniform Administrative Requirements, Cost Principles, and Audit Requirements for Federal Awards (Uniform Guidance) and NJ OMB Circular 15-08. My responsibilities under those standards, the Uniform Guidance and NJ OMB Circular 15-08, are further described in the Auditor's Responsibilities for the Audit of Compliance section of my report.

I am required to be independent of New Horizons Community Charter School and to meet my other ethical responsibilities, in accordance with relevant ethical requirements relating to my audit. I believe that the audit evidence I have obtained is sufficient and appropriate to provide a basis for my opinion on compliance for each major Federal and State programs. My audit does not provide a legal determination

of New Horizons Community Charter School's compliance with the compliance requirements referred to above.

#### **Responsibilities of Management for Compliance**

Management is responsible for compliance with the requirements referred to above and for the design, implementation, and maintenance of effective internal control over compliance with the requirements of laws, statutes, regulations, rules, and provisions of contracts or grant agreements applicable to New Horizons Community Charter School's Federal and State programs.

#### Auditor's Responsibilities for the Audit of Compliance

My objectives are to obtain reasonable assurance about whether material noncompliance with the compliance requirements referred to above occurred, whether due to fraud or error, and express an opinion on New Horizons Community Charter School's compliance based on my audit. Reasonable assurance is a high level of assurance but is not absolute assurance and therefore is not a guarantee that an audit conducted in accordance with generally accepted auditing standards, Government Auditing Standards, the Uniform Guidance and NJ OMB Circular 15-08, will always detect material noncompliance when it exists. The risk of not detecting material noncompliance resulting from fraud is higher than for that resulting from error, as fraud may involve collusion, forgery, intentional omissions, misrepresentations, or the override of internal control. Noncompliance with the compliance requirements referred to above is considered material if there is a substantial likelihood that, individually or in the aggregate, it would influence the judgment made by a reasonable user of the report on compliance about New Horizons Community Charter School's compliance with the requirements of each major Federal and State programs as a whole.

In performing an audit in accordance with generally accepted auditing standards, Government Auditing Standards, the Uniform Guidance and NJ OMB Circular 15-08, I:

- Exercise professional judgment and maintain professional skepticism throughout the audit.
- Identify and assess the risks of material noncompliance, whether due to fraud or error, and design
  and perform audit procedures responsive to those risks. Such procedures include examining, on a
  test basis, evidence regarding New Horizons Community Charter School's compliance with the
  compliance requirements referred to above and performing such other procedures as I considered
  necessary in the circumstances.
- Obtain an understanding of New Horizons Community Charter School's internal control over compliance relevant to the audit in order to design audit procedures that are appropriate in the circumstances and to test and report on internal control over compliance in accordance with the Uniform Guidance and NJ OMB Circular 15-08, but not for the purpose of expressing an opinion on the effectiveness of New Horizons Community Charter School's internal control over compliance. Accordingly, no such opinion is expressed.

I am required to communicate with those charged with governance regarding, among other matters, the planned scope and timing of the audit and any significant deficiencies and material weaknesses in internal control over compliance that I identified during the audit.

#### Other Matters

The results of my auditing procedures disclosed no instances of noncompliance which are required to be reported in accordance with the Uniform Guidance and NJ OMB Circular 15-08.

#### **Report on Internal Control over Compliance**

A deficiency in internal control over compliance exists when the design or operation of a control over compliance does not allow management or employees, in the normal course of performing their assigned functions, to prevent, or detect and correct, noncompliance with a type of compliance requirement of a Federal and State program on a timely basis. A material weakness in internal control over compliance is a deficiency, or a combination of deficiencies, in internal control over compliance, such that there is a reasonable possibility that material noncompliance with a type of compliance requirement of a Federal and State program will not be prevented, or detected and corrected, on a timely basis. A significant deficiency in internal control over compliance is a deficiency, or a combination of deficiencies, in internal control over compliance with a type of compliance requirement of a Federal and State program that is less severe than a material weakness in internal control over compliance, yet important enough to merit attention by those charged with governance.

My consideration of internal control over compliance was for the limited purpose described in the Auditor's Responsibilities for the Audit of Compliance section above and was not designed to identify all deficiencies in internal control over compliance that might be material weaknesses or significant deficiencies in internal control over compliance. Given these limitations, during my audit I did not identify any deficiencies in internal control over compliance that I consider to be material weaknesses, as defined above. However, material weaknesses or significant deficiencies in internal control over compliance may exist that were not identified.

My audit was not designed for the purpose of expressing an opinion on the effectiveness of internal control over compliance. Accordingly, no such opinion is expressed.

The purpose of this report on internal control over compliance is solely to describe the scope of my testing of internal control over compliance and the results of that testing based on the requirements of the Uniform Guidance. Accordingly, this report is not suitable for any other purpose.

Licensed Public School Accountant No. 20CS00206400

Gerald D. Longo

Certified Public Accountant

Cheral V Cong

March 8, 2023

#### NEW HORIZONS COMMUNITY CHARTER SCHOOL Schedule of Expenditures of Federal Awards For the Fiscal Year Ended June 30, 2022

Federal/Grantor <u>Program Title</u>	Federal Assistance Listing <u>Number</u>	Federal Award Identification <u>Number</u>	Grant <u>Period</u>	Award <u>Amount</u>	Balance July 1, <u>2021</u>	Prior <u>Carry-over</u>	Cash <u>Received</u>	Budgetary <u>Expenditures</u>	Refund of Prior Years' Balances	<u>Adjust</u>	Deferred Revenue/ (Accounts Receivable) June 30, 2022	Due to State June 30, 2022
Enterprise Fund:												
U.S. Department of Agriculture												
Pass-Through Programs:												
Passed-Through New Jersey State Depa	rtment of Ag	riculture										
Pandemic EBT Administrative Costs	10.649	202121S900941	10/01/21-09/30/22	614	-		614	614			-	
Pandemic EBT Administrative Costs	10.649	2022225900941	10/01/21-09/30/22	628	-		628	628			-	
National School Breakfast	10.553	211NJ304N1099	10/01/20-09/30/21	97,792	(11,415)		11,415	-			-	
National School Lunch	10.555	211NJ304N1099	10/01/20-09/30/21	155,056	(34,563)		34,563				-	
National School Breakfast	10.553	221NJ304N1099	10/01/21-09/30/22	96,263	-		146,277	230,574			(84,297)	
National School Lunch	10.555	221NJ304N1099	10/01/21-09/30/22	230,574	-		59,035	96,263			(37,228)	
National School Snack	10.555	221NJ304N1099	10/01/21-09/30/22	5,174			3,436	5,174			(1,738)	
EM Schools	10.555	202121H170341	10/01/21-09/30/22	61,181	-		61,181	61,181				
Total Enterprise Fund/Total US Dept.	. of Agricultui	e Pass Through Prog	grams	_	(45,978)	-	317,149	394,434			(123,263)	
				_								
Special Revenue Fund:												
U.S. Department of Education												
Pass-Through Programs: Through New	Jersey State	Department of Educ	ation									
Title I Part A	84.010	S010A200030	07/01/20-09/30/21	414,429	(134,661)		134,661	-			-	
Title 1 Part A	84.010	S010A210030	07/01/21-09/30/22	351,252	-		294,959	347,977			(53,018)	
Title 1 SIA Part A	84.010	S010A210030	07/01/21-09/30/22	53,400	-		-	-			-	
Title 11	84.367A	S367A210029	07/01/21-09/30/22	28,539	-		28,539	28,539			-	
Title IV	84.424A	S424A210031	07/01/21-09/30/22	28,556	-		17,510	17,510			-	
Total ESEA				_	(134,661)	-	475,669	394,026			(53,018)	-
				_								
Special Education Cluster												
IDEA Pre-School	84.173A	H173A210114	07/01/21-09/30/22	2,691			2,691	2,691			-	
IDEA Part B	84.027A	H027A210100	07/01/21-09/30/22	123,092			115,416	123,092			(7,676)	
ARP IDEA Pre-School	84.173X	H173X210114	07/01/21-09/30/22	2,370			2,370	2,370			-	
ARP IDEA Part B	84.027X	H027X210100	07/01/21-09/30/22	28,019			23,810	23,810			-	
Total Special Education Cluster				_	-	-	144,287	151,963			(7,676)	-
				_								
<b>Education Stabilization Fund Cluster</b>												
Cares Act	84.425D	S425D200027	03/13/20-09/30/22	330,707	-		-	64,353			(64,353)	
CRRSA ESSER 11	84.425D	S425D210027	03/13/20-09/30/23	1,282,301	-		-	211,609			(211,609)	
Total Education Stabilization Fund Clus	ster			_	-		-	275,962			(275,962)	
				_								
Total Special Revenue/NJ Dept. of Educat	tion, Pass Thr	ough Programs		_	(134,661)		619,956	821,951			(336,656)	-
				_								
General Fund												
Medical Assistance Program (SEMI)	93.778	2105NJ5MAP	07/01/21-06/30/22	-	-		-	-			-	
				_								
Total Expenditures of Federal Awards				_	\$ (180,639)	\$ -	\$ 937,105	\$ 1,216,385			\$ (459,919)	\$ -

See accompanying notes to schedules of expenditures of Federal and State award programs.

Exhibit K-4 Schedule B

### NEW HORIZONS COMMUNITY CHARTER SCHOOL Schedule of Expenditures of State Financial Assistance For the Fiscal Year Ended June 30, 2022

									(Accts Rec)
State Grantor/Program Title	<b>Grant or State</b>	Grant	Award	Balance	Cash	Budgetary	Prior Years'		June 30,
	Project Number	<u>Period</u>	<u>Amount</u>	June 30, 2021	Received	<b>Expenditures</b>	<u>Balances</u>	<u>Adjustments</u>	<u>2022</u>
NJ DEPT. OF EDUCATION									
GENERAL FUND									
Equalization Aid - Local	22-495-034-5120-078	7/1/21-06/30/22	\$ 843,985	\$ - \$	843,985	\$ 843,985			\$ -
Equalization Aid - State	22-495-034-5120-078	7/1/21-06/30/22	5,214,942		5,214,942	5,214,942			
Special Education Aid	22-495-034-5120-089	7/1/21-06/30/22	124,109	-	124,109	124,109			-
Security Aid	22-495-034-5120-084	7/1/21-06/30/22	235,573	-	235,573	235,573			-
Adjustment Aid	22-495-034-5120-085	7/1/21-06/30/22	2,033,621	-	2,033,621	2,033,621			-
Reimbursed Social Security Tax	22-495-034-5094-003	7/1/21-06/30/22	226,578	-	226,578	226,578			-
On-Behalf-Teachers' Pension and Annuity Fund LT Disability	22-495-034-5094-004	7/1/21-06/30/22	829	-	829	829			-
On-Behalf-Teachers' Pension and Annuity Pension	22-495-034-5094-002	7/1/21-06/30/22	1,190,606	-	1,190,606	1,190,606			-
On-Behalf-Teachers' Pension Medical	22-495-034-5094-001	7/1/21-06/30/22	278,174		278,174	278,174			
Total General Fund / Total State Department of Education				-	10,148,417	10,148,417		•	
SPECIAL REVENUE FUND									
School Development Authority - Emergent Needs and Capital Maintenance	N/A	7/1/21-06/30/22	44,441	-	44,441	44,441			
Total Special Revenue Fund					44,441	44,441			-
NJ STATE DEPT OF AGRICULTURE - DIRECT PROGRAMS					`				
ENTERPRISE FUND									
State School Lunch Program	21-100-010-3350-023	7/1/20-06/30/21	7,824	(1,288)	1,288	-			_
State School Lunch Program	22-100-010-3350-023	7/1/21-06/30/22	6,323	-	4,383	6,323			(1,940)
Total Enterprise Fund				(1,288)	5,671	6,323		•	(1,940)
Total State Financial Assistance				\$ (1,288) \$	10,198,529	\$ 10,199,181		:	\$ (1,940)
On-Behalf-Teachers' Pension and Annuity Fund LT Disability	22-495-034-5094-004	7/1/21-06/30/22	829		(829)	(829)			
On-Behalf-Teachers' Pension and Annuity Pension	22-495-034-5094-002	7/1/21-06/30/22	1,190,606		(1,190,606)	(1,190,606)			
On-Behalf-Teachers' Pension Medical	22-495-034-5094-001	7/1/21-06/30/22	278,174	_	(278,174)	(278,174)			
Less Amounts Not Subject to Single Audit On Behalf payments					(1,469,609)	(1,469,609)			-
Total State Financial Assistance Subject to State Single Audit				\$ (1,288) \$	8,728,920	\$ 8,729,572		;	\$ (1,940)

See accompanying notes to schedules of expenditures of Federal and State award programs.

## THE NEW HORIZONS COMMUNITY CHARTER SCHOOL NOTES TO THE SCHEDULES OF EXPENDITURES OF FEDERAL AND STATE ASSISTANCE FOR THE FISCAL YEAR ENDED JUNE 30, 2022

#### NOTE 1. GENERAL

The accompanying schedules present the activity of all federal and state assistance programs of the New Horizons Community Charter School of Newark. The Board of Trustees is defined in the Notes to the school's basic financial statements. All federal and state assistance received directly from federal and state agencies, as well as federal awards and state financial assistance passed through other government agencies is included on the schedule of expenditures of federal awards and state financial assistance.

#### NOTE 2. BASIS OF ACCOUNTING

The accompanying schedules are presented on the budgetary basis of accounting with the exception of programs recorded in the enterprise fund, which are presented using the accrual basis of accounting. These basis of accounting are described in Note 1 to the Charter School's basic financial statements. The information in these schedules is presented in accordance with the requirements of Title 2 U.S. Code of Federal Regulations Part 200, *Uniform Administrative Requirements, Cost Principles, and Audit Requirements for Federal Awards* (Uniform Guidance); and the provisions of New Jersey Department of the Treasury Circular Letter 15-08 OMB *Single Audit Policy for Recipients of Federal Grants, State Grants and State Aid.* Therefore, some amounts presented in the schedules may differ from amounts presented in, or used in the preparation of, the basic financial statements.

#### NOTE 3. RELATIONSHIP TO BASIC FINANCIAL STATEMENTS

The basic financial statements present the general fund and special revenue fund on a GAAP basis. Budgetary comparison statements or schedules (RSI) are presented for the general fund and special revenue fund to demonstrate finance-related legal compliance in which certain revenue is permitted by law or grant agreement to be recognized in the audit year, whereas for GAAP reporting revenue is not recognized until the subsequent year or expenditures have been made.

The general fund is presented in the accompanying schedules on the modified accrual basis. The special revenue fund is presented in the accompanying schedules on the grant account budgetary basis, which recognizes encumbrances as expenditures and also recognizes the related revenues, whereas the GAAP basis does not. The net adjustment to reconcile from the budgetary basis to GAAP basis is \$-0-. See Note 1 for a reconciliation of the budgetary basis to the GAAP basis of accounting for the special revenue fund. Awards and financial assistance revenues are reported in the school's basic financial statements on a GAAP basis as follows:

## THE NEW HORIZONS COMMUNITY CHARTER SCHOOL NOTES TO THE SCHEDULES OF EXPENDITURES OF FEDERAL AND STATE ASSISTANCE FOR THE FISCAL YEAR ENDED JUNE 30, 2022

#### NOTE 3 RELATIONSHIP TO BASIC FINANCIAL STATEMENTS (continued)

Federal awards and state financial assistance revenues are reported in the Charter School's basic financial statements on a GAAP basis as follows:

	Federal	State	Total
General Fund	\$	\$10,148,417	\$10,148,417
Special Revenue Fund	821,951	44,441	866,392
Proprietary Fund	394,434	6,323	400,757
Total Awards and Financial Assistance	<u>\$1,216,385</u>	<u>\$10,199,181</u>	<u>\$11,415,566</u>

#### NOTE 4. RELATIONSHIP TO FEDERAL AND STATE FINANCIAL REPORTS

Amounts reported in the accompanying schedules agree with the amounts reported in the related federal and state financial reports.

#### NOTE 5. OTHER INFORMATION

The amount reported as TPAF Pension contributions of \$1,190,606 Post Retirement Medical Contributions of \$278,174 and \$829 LTD represents the amount paid by the state on behalf of the Charter School for the year ended June 30, 2022. TPAF Social Security Contributions of \$226,578 represents the amount reimbursed by the state for the employer's share of social security contributions for TPAF members for the year ended June 30, 2022.

#### NOTE 6. ON-BEHALF PROGRAMS NOT SUBJECT TO STATE SINGLE AUDIT

On-behalf State Programs for TPAF Pension and Post-Retirement Medical Benefits Contributions are not subject to a State single audit and, therefore, are excluded from major program determination. The Schedule of State Financial Assistance provides a reconciliation of State financial assistance reported in the schools basic financial statements and the amount subject to State single audit and major program determination.

#### NOTE 7. DE MINIMIS INDIRECT COST RATE

The Charter School has not elected to use the 10 percent de minimis indirect cost rate allowed under the Uniform Guidance.

# THE NEW HORIZONS COMMUNITY CHARTER SCHOOL COUNTY OF ESSEX, NEW JERSEY SCHEDULE OF FINDINGS AND QUESTIONED COSTS FOR THE FISCAL YEAR ENDED JUNE 30, 2022

#### PART 1 – SUMMARY OF AUDITOR'S RESULTS

#### **Financial Statement Section**

· ····aiidiai otateiiieiit oettioii				
Type of auditor's report issued:		Unmodified		
		<u>YES</u>	<u>NO</u>	
Internal control over financial reporting:				
Material weakness(es) identified:			X	
Significant deficiencies identified not considered to be material weakness(es)?			X	None Reported
Noncompliance material to financial statements noted?			X	
Federal Awards				
Internal control over compliance:				
Material weakness(es) identified?			X	
Significant deficiencies identified not considered to be material weakness(es)?			X	None Reported
Type of auditor's report on compliance for major programs:		Unmo	dified	
Any audit findings disclosed that are required to be Reported in accordance with Uniform Guidance.			X	
Identification of major programs:				
CDFA Number(s)	Name of Federal Program or Cluster			
84.425	Educational Stabilization Fund Cluster			
Dollar threshold used to distinguish between type A and type B				
programs.		\$750	,000	
Auditee qualified as low risk auditee:		X		

# THE NEW HORIZONS COMMUNITY CHARTER SCHOOL COUNTY OF ESSEX, NEW JERSEY SCHEDULE OF FINDINGS AND QUESTIONED COSTS FOR THE FISCAL YEAR ENDED JUNE 30, 2022

#### PART 1 – SUMMARY OF AUDITOR'S RESULTS (Continued)

State Awards	YES NO	
Dollar threshold used to distinguish between type A and type B programs (.520)	\$750,000	
Auditee qualified as low risk auditee:	X	
Type of auditor's report issued:	Unmodified	
Internal control over major programs:		
Material weakness(es) identified:	X	
Significant deficiencies identified not considered to be material weakness(es)?	X	None Reported
Type of auditor's report on compliance for major programs:	Unmodified	
Any audit findings disclosed that are required to be Reported in accordance with NJ OMB Circular 15-08?		

Identification of major programs:

<u>CDFA Number(s)</u>	Name of State Program or Cluster
22-495-034-5120-078	<b>Equalization Aid Local and State</b>
22-495-034-5120-089	Special Education Aid
22-495-034-5120-085	Adjustment Aid
22-495-034-5120-084	Security Aid

# THE NEW HORIZONS COMMUNITY CHARTER SCHOOL COUNTY OF ESSEX, NEW JERSEY SCHEDULE OF FINDINGS AND QUESTIONED COSTS FOR THE FISCAL YEAR ENDED JUNE 30, 2022

#### PART II – SCHEDULE OF FINANCIAL STATEMENT FINDINGS

This section identifies the significant deficiencies, material weaknesses, fraud, illegal acts, violations of provisions of contracts and grant agreements and abuse related to the financial statements in accordance with Government Auditing Standards and with audit requirements prescribed by the Division of Administration and Finance, Department of Education, State of New Jersey.

No financial statement findings noted that are required to be reported under Government Auditing Standards.

## THE NEW HORIZONS COMMUNITY CHARTER SCHOOL COUNTY OF ESSEX, NEW JERSEY SCHEDULE OF FINDINGS AND QUESTIONED COSTS FOR THE FISCAL YEAR ENDED JUNE 30, 2022

#### PART III - SCHEDULE OF FEDERAL AND STATE AWARD FINDINGS AND QUESTIONED COSTS

This section identifies the significant deficiencies, material weaknesses, and instances of noncompliance including questioned costs, related to the audit of major federal and state programs, as required by U.S. Uniform Guidance and New Jersey OMB's Circular 15-08.

No federal and state award findings and questioned costs noted that are required to be reported in accordance with U.S. Uniform Guidance or with NJOMB Circular 15-08.

# THE NEW HORIZONS COMMUNITY CHARTER SCHOOL SUMMARY OF SCHEDULE OF PRIOR-YEAR AUDIT FINDINGS AND QUESTIONED COSTS AS PREPARED BY MANAGEMENT FOR THE FISCAL YEAR ENDED JUNE 30, 2022

#### **Status of Prior Year Findings**

This section identifies the status of prior-year findings related to the basic financial statements and federal and state awards that are required to be reported in accordance with Chapter 6.12 of *Government Auditing Standards*, U.S. Uniform Guidance (section .315(a)(b)) and New Jersey OMB's Circular 15-08.

In accordance with government auditing standards, my procedures included a review of all prior year recommendations. There were no prior year findings.