ANNUAL COMPREHENSIVE
FINANCIAL REPORT
OF THE
JOHN P. HOLLAND CHARTER SCHOOL
NEW JERSEY
FOR THE FISCAL YEAR ENDED JUNE 30, 2023

JOHN P. HOLLAND CHARTER SCHOOL JUNE 30, 2023 TABLE OF CONTENTS

INTRODUCTORY SECTION

| Letter of Transmittal | |
|--|----|
| Roster of Trustees and Officers | |
| Consultants and Advisors | 7 |
| FINANCIAL SECTION | |
| Independent Auditor's Report on General Purpose Financial Statements and Supplementary Schedule | |
| of Expenditures of Federal Awards and State Financial Assistance | 8 |
| Required Supplementary Information - Part I Management's Discussion and Analysis | 12 |
| ivialiagement's discussion and Analysis | 12 |
| Basic Financial Statements: | |
| A. School-wide Financial Statements | |
| A-1 Statement of Net Position | |
| A-2 Statement of Activities | 24 |
| B. Fund Financial Statements: | |
| Governmental Funds: | |
| B-1 Balance Sheet | |
| B-2 Statement of Revenues, Expenditures and Changes in Fund Balances | 26 |
| B-3 Reconciliation of the Statement of Revenues, Expenditures, and Changes in Fund Balances of Governmental Funds to the Statement of Activities | 27 |
| in rund balances of Governmental runds to the Statement of Activities | 21 |
| Proprietary Funds: | |
| B-4 Statement of Net Position | |
| B-5 Statement of Revenues, Expenses, and Changes in Fund Net Position | |
| B-0 Statement of Cash Flows | 30 |
| Fiduciary Funds: | |
| B-7 Statement of Fiduciary Net Position – Not Applicable | |
| B-8 Statement of Changes in Fiduciary Net Position – Not Applicable | 32 |
| Notes to Financial Statements | 33 |
| Required Supplementary Information - Part II | |
| C. Budgetary Comparison Schedules: | |
| C-1 Budgetary Comparison Schedule General Fund | |
| C-2 Budgetary Comparison Schedule Special Revenue Fund | 69 |
| Notes to Required Supplementary Information: | |
| C-3 Budget to GAAP Reconciliation | 71 |
| | |

JOHN P. HOLLAND CHARTER SCHOOL JUNE 30, 2023 TABLE OF CONTENTS

Required Supplementary Information - Part III

| L. S | chedules Related to Accounting and Reporting for Pensions (GASB 68): | |
|------|--|----|
| L-1 | Schedule of the Charter School's Proportionate Share of the | |
| | Net Pension Liability-PERS | 72 |
| L-2 | Schedule of Charter School Contributions - PERS | 73 |
| L-3 | Schedule of the Charter School Proportionate Share of the | |
| | Net Pension Liability-TPAF | |
| L-4 | Notes to Required Supplementary Information Pension Schedules | 75 |
| L-5 | Notes to Required Supplementary Information OPEB Liability | 76 |
| M-1 | Schedule of Changes in the Charter School's Proportionate Share | |
| | of Total OPEB Liability | 77 |
| Oth | er Supplementary Information | |
| E. S | Special Revenue Fund: | |
| E-1 | Combining Schedule of Program Revenues and Expenditures, | |
| | Special Revenue Fund - Budgetary Basis | 78 |
| E-2 | Schedule of Preschool Education Aid Expenditures – Budgetary Basis | 79 |
| G. I | Proprietary Funds: | |
| Ente | erprise Fund: | |
| G-1 | Combining Statement of Net Position | 80 |
| G-2 | Combining Statement of Revenues, Expenses and Changes in Fund Net Position | 81 |
| G-3 | Combining Statement of Cash Flows | 82 |
| Fidu | ıciary Funds: | |
| H-1 | Combining Statement of Fiduciary Net Position – Not Applicable | 83 |
| H-2 | Combining Statement of Changes in Fiduciary Net Position – Not Applicable | 84 |
| | Student Activity Agency Fund Schedule of Receipts and Disbursements – Not Applicable | |
| H-4 | Payroll Agency Fund Schedule of Receipts and Disbursements – Not Applicable | 86 |
| H-5 | Unemployment Compensation Insurance Trust Fund – Not Applicable | 87 |
| J. F | inancial Trends: | |
| J-1 | Net Position by Component | 88 |
| J-2 | Changes in Net Position | |
| J-3 | Fund Balances – Governmental Funds | 91 |
| J-4 | Changes in Fund Balances – Governmental funds | 92 |
| J. R | evenue Capacity: | |
| J-5 | General Fund - Other Local Revenue By Source | 93 |
| J-6 | | |
| J-7 | | |

JOHN P. HOLLAND CHARTER SCHOOL JUNE 30, 2023 TABLE OF CONTENTS

| J-8 | Principal Property Taxpayers – Not Applicable | 96 |
|------|--|-----|
| J. D | ebt Capacity: | |
| J-9 | Property Tax Levies and Collections – Not Applicable | 97 |
| J-10 | Ratios of Outstanding Debt by Type – Not Applicable | 98 |
| J-11 | Ratios of Net General Bonded Debt Outstanding – Not Applicable | 99 |
| J-12 | Direct and Overlapping Governmental Activities Debt – Not Applicable | 100 |
| J. D | emographic and Economic Information: | |
| J-13 | Legal Debt Margin Information – Not Applicable | 101 |
| J-14 | Demographic and Economic Statistics – Not Applicable | 102 |
| J. O | perating Information: | |
| J-15 | Principal Employers – Not Applicable | 103 |
| J-16 | Full Time Equivalent Charter School Employees by Function/Program | 104 |
| J-17 | · · · · · · · · · · · · · · · · · · · | |
| J-18 | School Building Information | 106 |
| J-19 | , ,,, | |
| J-20 | Insurance Schedule | 108 |
| J. C | harter School Performance Framework Financial Indicators: | |
| J-21 | Near Term Indicators | 109 |
| SIN | GLE AUDIT SECTION K. | |
| K-1 | Report on Compliance and on Internal Control over Financial Reporting Based on an Audit of | |
| | Financial Statements Performed in Accordance with Government Auditing Standards | 110 |
| K-2 | Report on Compliance with Requirements Applicable to Each Major Program and Internal | |
| | Control Over Compliance in Accordance with The Uniform Guidance and New Jersey | |
| | OMB Circular letter 15-08 | |
| | Schedule of Expenditures of Federal Awards | |
| K-4 | Schedule of Expenditures of State Financial Assistance | |
| K-5 | Notes to the Schedule of Awards and Financial Assistance | 117 |
| K-6 | Schedule of Finding and Questioned Costs | 440 |
| | Section I – Summary of Auditor's Results | |
| | Section II – Financial Statement Findings | |
| V 7 | Section III – Federal Awards and State Financial Findings and Questioned Costs | |
| K-/ | Summary Schedule of Prior Audit Findings | 123 |



February 7, 2024

The Honorable Chairman and Members of the Board of Trustees John P. Holland Charter School County of Passaic Paterson, New Jersey

Dear Board Members:

The Annual Comprehensive Financial Report of the John P. Holland Charter School for the fiscal year ended June 30, 2023, is hereby submitted. Responsibility for both the accuracy of the data and completeness and fairness of the presentation, including all disclosures, rests with the management of the school. To the best of our knowledge and belief, the data presented in this report are accurate in all material respects and are reported in a manner designed to present fairly the financial position and results of operations of the various funds and account groups of the school. All disclosures necessary to enable the reader to gain an understanding of the school's financial activities have been included.

The Annual Comprehensive Financial Report is presented in four sections: introductory, financial, statistical and single audit. The introductory section includes this transmittal letter and list of principal officials. The financial section includes the general-purpose financial statements and schedules, as well as the auditor's report. The statistical section includes audited data from the school's first six fiscal years. The school is required to undergo an annual single audit in conformity with the requirements of 2 CFR 200-Uniform Administrative Requirements, Cost Principles and Audit Requirements for Federal Awards (U.S. Uniform Guidance), "Audits of State and Local Governments and Non-Profit Organizations," and the State Treasury Circular Letter 15-08 OMB, "Single Audit Policy for Recipients of Federal Grants, State Grants and State Aid Payments." Information related to this single audit, including the auditors' reports on internal control and compliance with applicable laws and regulations and findings and recommendations is included in the single audit section of this report.

reporting entity within the criteria adopted by the Government Accounting Standards Board (GASB) as established by National Council on Governmental Accounting (NCGA) Statement No. 3. All funds of the Charter School are included in this report. The overarching mission of the Charter School is to inspire and empower its students, families and staff with opportunities to successfully shape and transform their lives by becoming successful, lifelong learners who possess the critical-thinking, academic, advocacy, and leadership skills required to continuously open new doors in their lives and the lives of others.

The Charter school is open to all Paterson students on a space available basis and does not discriminate in its admission policies or practices on the basis of intellectual or athletic ability, measures of achievement or aptitude, status as a handicapped person, proficiency in the English language, or any other basis that would be illegal if used by a charter-school.

The Charter School's average daily enrollment was 681 in 2022-2023 school year.

- 2) ENROLLMENT OUTLOOK: The John P. Holland Charter School services the students in the City of Paterson in the County of Passaic, within the State of New Jersey. Paterson's population stands at 156,661 in 2022. Paterson is known as the "Silk City" for its dominant role in silk production during the latter half of the 19th century. The city is served by the New Jersey Transit Main Line commuter rail service, with the station located in Downtown Paterson. Bus service to locations in Passaic, Bergen, Essex and Hudson counties is provided by New Jersey Transit, making the city a regional transit hub.
- **MAJOR ACCOMPLISHMENTS:** The John P. Holland Charter School understands its responsibility to serve all students, including special education students, English Language Learners, students who qualify for free or reduced-price lunch, and other underserved or at-risk populations.

We love what we do at John P. Holland Charter School and that's educating children in a loving, challenging, and nurturing environment. We pride ourselves on offering world-class education and the latest technologies for student use and exploration. Here at John P. Holland, we view every child as important, special, and unique. No one gets missed or overlooked. It's a promise we've made to ourselves because your children are that important.

The mission of John P. Holland Charter School is to promote student achievement and learning through a rich educational program. Our program prepares students both academically and civically for participation in the world around them. We focus on individualized learning, creative teaching techniques, a strong applied arts program, character education, and community service and involvement.

We place an emphasis on the use of technology by both teachers and students within and outside of the classroom, the innovative use of the environment surrounding the school, and a close connection with the community and parents. Our philosophy and educational approach closes the education gap that thwarts the potential of many youth who live in urban communities. We are proud of the academically and civically responsible students who graduate from John P. Holland Charter School. We know you'll love it here on our campus!

4) INTERNAL ACCOUNTING CONTROLS: Management of the Charter School is responsible for establishing and maintaining an internal control structure designed to ensure that the assets of the school are protected from loss, theft or misuse and to ensure that adequate accounting data are compiled to allow for the preparation of financial statements in conformity with generally accepted accounting principles (GAAP). The internal control

structure is designed to provide reasonable, but not absolute, assurance that these objectives are met. The concept of reasonable assurance recognized that: (1) the cost of a control should not exceed the benefits like to be derived: and (2) the valuation of costs and benefits requires estimates and judgments by management.

As a recipient of federal and state financial assistance, the school also is responsible for ensuring that an adequate control structure is in place to ensure compliance with applicable laws and regulations related to those programs. This internal control structure is also subject to periodic evaluation by the school management.

As part of the school's single audit described earlier, tests are made to determine the adequacy of the internal control structure, including that portion related to federal and state financial assistance programs, as well as to determine that the school has complied with applicable laws and regulations.

5) BUDGETARY CONTROLS: In addition to internal accounting controls, the school maintains budgetary controls. The objective of these budgetary controls is to ensure compliance with legal provisions embodied in the annual appropriated budget approved by the school and the State of New Jersey. Annual appropriated budgets are adopted for the general fund and the special revenue fund. The final budget amount as amended for the fiscal year is reflected in the financial section.

An encumbrance accounting system is used to record outstanding purchase commitments on a line item basis. Open encumbrances at year-end are either canceled or are included as reappropriations of fund balance in the subsequent year. Those amounts to be reappropriated are reported as reservations of fund balances at June 30, 2023.

- **ACCOUNTING SYSTEM AND REPORTS:** The Charter Schools' accounting records reflect generally accepted accounting principles, as promulgated by the Government Accounting Standards Board (GASB). The accounting system of the school is organized on the basis of funds and account groups. These funds and account groups are explained in "Notes to the Financial Statements," Note 1.
- 7) FINANCIAL INFORMATION AT FISCAL YEAR—END: As demonstrated by the various statements and schedules included in the financial section of report, the school continues to meet its responsibility for sound financial management. The following schedule presents a summary of the General, Special Revenue, Proprietary and Student Activity funds for the fiscal period ended June 30, 2023.

| Revenue | Revenue Amount | |
|-----------------------|---------------------|-------------|
| State / Local Share | \$ 9,956,874 | 56% |
| State Aid Restricted | 1,944,603 | 11% |
| Federal Aid | 4,789,596 | 27% |
| Misc. | 110,255 | 1% |
| Proprietary Fund | 1,070,428 | 5% |
| Student Activity Fund | <u>45,086</u> | <u>0%</u> |
| Total | <u>\$17,916,842</u> | <u>100%</u> |

The following schedule presents a summary of the General, Special Revenue and Proprietary and Student Activity fund expenditures for the fiscal period ended June 30, 2023.

| Expenditures | Amount | Percent of Total |
|----------------------|---------------------|------------------|
| General Fund | \$11,770,189 | 67% |
| Special Revenue Fund | 4,789,596 | 27% |
| Proprietary Fund | 1,147,011 | <u>6%</u> |
| Total | <u>\$17,706,796</u> | <u>100%</u> |

- 8) <u>CASH MANAGEMENT:</u> The investment policy of the school is guided in large by the state Statute as detailed in "Notes to the Financial Statements," Note 2. The school had adopted a cash management plan, which requires it to deposit public funds in public depositories protected from loss under the provisions of the Governmental Unit Deposit Protection Act (GUDPA). GUDPA was enacted in 1970 to protect Governmental Units from a loss of funds on deposit with failed banking institutions in New Jersey. The law requires governmental units to deposit funds only in public depositories located in New Jersey, where the funds are secured in accordance with the Act.
- **9) RISK MANAGEMENT:** The school carries various forms of insurance, including but not limited to general liability, automobile liability and comprehensive/collision, and hazard and theft insurance on property and Contents.

10) OTHER INFORMATION:

<u>Independent Audit</u> – State statutes require an annual audit by an independent Certified Public Accountant or Registered Municipal Accountant. The Accounting firm of Gerald D. Longo, CPA was selected by the Charter School.

In addition to meeting the requirements set forth in the state statutes, the Charter School is required to undergo an annual single audit in conformity with the provisions of the *Title 2 U.S. Code of Federal Regulations (CFR) Part 200, Uniform Administrative Requirements, Cost Principles, and Audit Requirements for Federal Awards* (Uniform Guidance), and the New

Jersey OMB's Circular 15-08, "Single Audit Policy for Recipients of Federal Grants, State Grants, and State Aid. Information related to this single audit, including the auditor's report on internal control and compliance with applicable laws and regulations and findings and recommendations are included in the single audit section of this report.

Respectfully submitted,

Dr. Brian Falkowski

School Business Administrator

JOHN P. HOLLAND CHARTER SCHOOL

ROSTER OF TRUSTEES JUNE 30, 2023

| BOARD OF TRUSTEES | TERM EXPIRES |
|--------------------------|---------------------|
| Arlene Marocco | 9/2025 |
| Leslie Rosen | 6/2024 |
| Aiesha Betty | 11/2024 |
| Lynann Dragone | 3/2024 |
| Dr. Claude Dilts | 9/2025 |
| Leah Fabian | 2/2025 |

CONSULTANTS AND ADVISORS June 30, 2023

AUDIT FIRM

Gerald D. Longo, CPA 62 Old Queens Blvd. Manalapan, NJ 07726-3648

ATTORNEYS

Riker Danzig Scherer Hyland Perretti, LLP Attorneys at Law One Speedwell Avenue Morristown, NJ 07962-1961

OFFICIAL DEPOSITORY

Valley National Bank 490 Chamberlain Avenue Paterson, NJ 07522-1009



GERALD D. LONGO

CERTIFIED PUBLIC ACCOUNTANT 62 OLD QUEENS BLVD. MANALAPAN, NEW JERSEY 07726-3648

TELEPHONE 732 446-4768

FAX 732 792-0868

Independent Auditor's Report

The Honorable Chairman and Members of the Board of Trustees John P. Holland Charter School County of Passaic Paterson, New Jersey

Report on the Audit of the Financial Statements

Opinions

I have audited the accompanying financial statements of the governmental activities, the business-type activities, each major fund, and the aggregate remaining fund information of the John P. Holland Charter School, as of and for the year ended June 30, 2023, and the related notes to the financial statements, which collectively comprise the John P. Holland Charter School's basic financial statements as listed in the table of contents.

In my opinion, the financial statements referred to above present fairly, in all material respects, the respective financial position of the governmental activities, the business-type activities, each major fund, and the aggregate remaining fund information of the John P. Holland Charter School as of June 30, 2023, and the respective changes in financial position, and, where applicable, cash flows thereof for the year then ended in accordance with accounting principles generally accepted in the United States of America.

Basis for Opinions

I conducted my audit in accordance with auditing standards generally accepted in the United States of America, the standards applicable to financial audits contained in Government Auditing Standards, issued by the Comptroller General of the United States, and audit requirements as prescribed by the Office of School Finance, Department of Education, State of New Jersey. My responsibilities under those standards and Specifications are further described in the Auditor's Responsibilities for the Audit of the Financial Statements section of my report. I am required to be independent of the John P. Holland Charter School and to meet my other ethical responsibilities, in accordance with the relevant ethical requirements relating to my audit. I believe the audit evidence I have obtained is sufficient and appropriate to provide a basis for my audit opinions.

Responsibilities of Management for the Financial Statements

Management is responsible for the preparation and fair presentation of the financial statements in accordance with accounting principles generally accepted in the United States of America, and for the design, implementation, and maintenance of internal control relevant to the preparation and fair presentation of financial statements that are free from material misstatement, whether due to fraud or error.

In preparing the financial statements, management is required to evaluate whether there are conditions or events, considered in the aggregate, that raise substantial doubt about the John P. Holland Charter School's ability to continue as a going concern for twelve months beyond the financial statement date, including any currently known information that may raise substantial doubt shortly thereafter.

Auditor's Responsibilities for the Audit of the Financial Statements

My objectives are to obtain reasonable assurance about whether the financial statements as a whole are free from material misstatement, whether due to fraud or error, and to issue an auditor's report that includes my opinions. Reasonable assurance is a high level of assurance but is not absolute assurance and therefore is not a guarantee that an audit conducted in accordance with generally accepted auditing standards, Government Auditing Standards, and the Specifications will always detect a material misstatement when it exists. The risk of not detecting a material misstatement resulting from fraud is higher than for one resulting from error, as fraud may involve collusion, forgery, intentional omissions, misrepresentations, or the override of internal control. Misstatements are considered material if there is a substantial likelihood that, individually or in the aggregate, they would influence the judgment made by a reasonable user based on the financial statements.

In performing an audit in accordance with generally accepted auditing standards, Government Auditing Standards, and Audit Requirements prescribed by the Office of School Finance Department of Education, State of New Jersey:

- Exercise professional judgment and maintain professional skepticism throughout the audit.
- Identify and assess the risks of material misstatement of the financial statements, whether due to
 fraud or error, and design and perform audit procedures responsive to those risks. Such
 procedures include examining, on a test basis, evidence regarding the amounts and disclosures in
 the financial statements.
- Obtain an understanding of internal control relevant to the audit in order to design audit
 procedures that are appropriate in the circumstances, but not for the purpose of expressing an
 opinion on the effectiveness of the John P. Holland Charter School's internal control. Accordingly,
 no such opinion is expressed.
- Evaluate the appropriateness of accounting policies used and the reasonableness of significant accounting estimates made by management, as well as evaluate the overall presentation of the financial statements.
- Conclude whether, in my judgment, there are conditions or events, considered in the aggregate, that raise substantial doubt about the John P. Holland Charter School's ability to continue as a going concern for a reasonable period of time.

I am required to communicate with those charged with governance regarding, among other matters, the planned scope and timing of the audit, significant audit findings, and certain internal control related matters that I identified during the audit.

Required Supplementary Information

Accounting principles generally accepted in the United States of America require that the management's discussion and analysis; the schedules related to accounting and reporting for Pensions and Post-Retirement Benefits and the other required supplementary information and notes to the required supplementary information be presented to supplement the basic financial statements. Such information is the responsibility of management and, although not a part of the basic financial statements, is required by the Governmental Accounting Standards Board who considers it to be an essential part of financial reporting for placing the basic financial statements in an appropriate operational, economic, or historical context. I have applied certain limited procedures to the required supplementary information in accordance with auditing standards generally accepted in the United States of America, which consisted of inquiries of management about the methods of preparing the information and comparing the information for consistency with management's responses to my inquiries, the basic financial statements, and other knowledge I obtained during my audit of the basic financial statements. I do not express an opinion or provide any assurance on the information because the limited procedures do not provide us with sufficient evidence to express an opinion or provide any assurance.

Supplementary Information

My audit was conducted for the purpose of forming opinions on the financial statements that collectively comprise the John P. Holland Charter School's basic financial statements. The combining and individual fund financial statements and the schedules of expenditures of federal awards and state financial assistance, as required by Title 2 U.S. Code of Federal Regulations (CFR) Part 200 Uniform Administrative Requirements, Cost Principles and Audit Requirements for Federal Awards (Uniform Guidance) and New Jersey OMB Circular 15-08, Single Audit Policy for Recipients of Federal Grants, State Grants and State Aid, respectively, are presented for additional analysis and are not a required part of the basic financial statements. Such information is the responsibility of management and was derived from and relates directly to the underlying accounting and other records used to prepare the basic financial statements. The information has been subjected to the auditing procedures applied in the audit of the basic financial statements and certain additional procedures, including comparing and reconciling such information directly to the underlying accounting and other records used to prepare the basic financial statements or to the basic financial statements themselves, and other additional procedures in accordance with GAAS. In my opinion, the combining and individual fund financial statements and the schedules of expenditures of federal awards and state financial assistance are fairly stated, in all material respects, in relation to the basic financial statements as a whole.

Other Information

Management is responsible for the other information included in the Annual Comprehensive Financial Report for the year ended June 30, 2023. The other information comprises the introductory and statistical sections but does not include the basic financial statements and my auditors' report thereon. My opinions

on the basic financial statements do not cover the other information, and I do not express an opinion or any form of assurance thereon.

In connection with my audit of the basic financial statements, my responsibility is to read the other information and consider whether a material inconsistency exists between the other information and the basic financial statements, or the other information otherwise appears to be materially misstated. If, based on the work performed, I conclude that an uncorrected material misstatement of the other information exists, I am required to describe it in my report.

Other Reporting Required by Government Auditing Standards

In accordance with Government Auditing Standards, I have also issued my report dated February 7, 2024, on my consideration of the John P. Holland Charter School's internal control over financial reporting and on my tests of its compliance with certain provisions of laws, regulations, contracts, and grant agreements and other matters. The purpose of that report is solely to describe the scope of my testing of internal control over financial reporting and compliance and the results of that testing, and not to provide an opinion on the effectiveness of the John P. Holland Charter School's internal control over financial reporting or on compliance. That report is an integral part of an audit performed in accordance with Government Auditing Standards in considering the John P. Holland Charter School's internal control over financial reporting and compliance.

Licensed Public School Accountant No. 20CS00206400

Gerald D. Longo

Certified Public Accountant

Seral V. Congo

February 7, 2024

REQUIRED SUPPLEMENTARY INFORMATION MANAGEMENT'S DISCUSSION AND ANALYSIS

This section of John P. Holland Charter School annual financial report presents its discussion and analysis of the Board's financial performance during the fiscal year that ended on June 30, 2023. Please read it in conjunction with the transmittal letter at the front of this report and the Board's financial statements, which immediately follows this section.

FINANCIAL HIGHLIGHTS

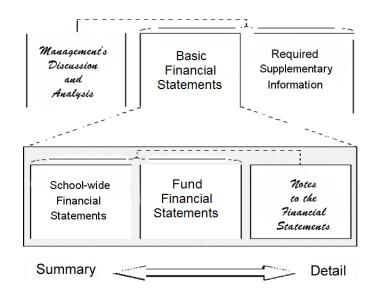
Key financial highlights school wide for the 2022-23 fiscal year include the following:

- Total School Wide Net Position is \$917,129.
- The School Wide Unrestricted Unassigned Fund balances at June 30, 2023 is \$1,338,794.

OVERVIEW OF THE FINANCIAL STATEMENTS

The financial section of the annual report consists of four parts – Independent Auditor's Report, required supplementary information that includes the management's discussion and analysis (this section), the basic financial statements, and supplemental information. The basic financial statements include two kinds of statements that present different views of the John P. Holland Charter School.

Figure A-1. Required Components of the Board's Annual Financial Report



- The first two statements are school-wide financial statements that provide both short-term and long-term information about the John P. Holland Charter School overall financial status.
- The remaining statements are fund financial statements that focus on individual parts of the John P. Holland Charter School, reporting the John P. Holland Charter School operation in more detail than the school-wide statements.
- The governmental funds statements tell how basic services such as regular and special education were financed in the short term as well as what remains for future spending.
- Proprietary funds statements offer short- and long-term financial information about the Food Service activities the John P. Holland Charter School operates like businesses.

The financial statements also include notes that explain some of the information in the statements and provide data that are more detailed. Figure A-1 summarizes the major features of the John P. Holland Charter School financial statements, including the portion of the John P. Holland Charter School activities they cover and the types of information they contain. The remainder of this overview section of management's discussion and analysis highlights the structure and contents of each of the statements.

Figure A-2 - Major Features of the School-wide and Financial Statements

| | School-wide <u>Statement</u> s | Fund Financial Stat | ements |
|--|---|---|---|
| | | Governmental Funds | Proprietary Funds |
| Scope | Entire school (except fiduciary funds) | The activities of the John P. Holland Charter School that are for the school operations and not proprietary or fiduciary, such as teachers' salaries, special education and building maintenance, food service, and community education | Activities the John P. Holland Charter School operates similar to private businesses: Internal service fund |
| Required financial statements | Statement of net position | Balance sheet | Statement of net position |
| | Statement of activities | Statement of revenue expenditures and changes in fund balances | Statement of revenue, expenses, and changes in fund net position |
| Accounting Basis and measurement focus | Accrual accounting and economic resources focus | Modified accrual accounting and current financial focus | Statement of cash flows Accrual accounting and economic resources focus |
| Type of asset/liability information | All assets and liabilities, both financial and capital, short-term and long-term | Generally assets expected to be used up and liabilities that come due during the year or soon there after; no capital assets or long-term liabilities included | All assets and liabilities, both financial and capital, and short-term and long- term |
| Type of inflow/out flow information | All revenues and expenses during year, regardless of when cash is received or paid | Revenues for which cash is received during or soon after the end of the year; expenditures when goods or services have been received and the related liability is due and payable | All revenues and expenses during the year, regardless of when cash is received or paid |

School-wide Statements

The school-wide statements report information about the John P. Holland Charter School as a whole using accounting methods similar to those used by private-sector companies. The statement of net position includes all of the John P. Holland Charter School assets and liabilities. All of the current year's revenue and expenses are accounted for in the statement of activities regardless of when cash is received or paid.

The two school-wide statements report the John P. Holland Charter School net position and how they have changed. Net position – the difference between the John P. Holland Charter School assets and liabilities – are one way to measure the John P. Holland Charter School financial health or position.

In the school-wide financial statements, the John P. Holland Charter School activities are shown in two categories:

- Governmental activities- Most of the John P. Holland Charter School basic services are included here, such as regular and special education, transportation, administration, food services, and community education. Property taxes and state aid finance most of these activities.
- Business-type activities- The John P. Holland Charter School Food Service Fund and the after school program are included here.

Fund Financial Statements

The fund financial statements provide more detailed information about the John P. Holland Charter School funds – focusing on its most significant or "major" funds – not the John P. Holland Charter School as a whole.

Funds are accounting devices the John P. Holland Charter School uses to keep track of specific sources of funding and spending on particular programs:

Some funds are required by State law.

John P. Holland Charter School uses other funds, established in accordance with the State of New Jersey Uniform Chart, to control and manage money for particular purposes (e.g., repaying its long-term debts) or to show that it is properly using certain revenues (e.g., federal funds).

The John P. Holland Charter School has two kinds of funds:

- Governmental funds- Most of the John P. Holland Charter School basic services are included in governmental funds, which generally focus on (1) how cash and other financial assets that can readily be converted to cash flow in and out and (2) the balances left at year-end that are available for spending. Consequently, the governmental funds statements provide a detailed short-term view that helps to determine whether there are more or fewer financial resources that can be spent in the near future to finance the John P. Holland Charter School programs. Because this information does not encompass the additional long-term focus of the school-wide statements, we provide additional information at the bottom of the governmental funds statements that explain the relationship (or differences) between them.
- Proprietary funds- Services for which the John P. Holland Charter School charges a fee are generally reported in proprietary funds. Proprietary funds are reported in the same way as the school-wide statements.

FINANCIAL ANALYSIS OF THE JOHN P. HOLLAND CHARTER SCHOOL AS A WHOLE

Net position. The John P. Holland Charter School, School Wide Net Position is \$917,129 as of June 30, 2023. (See Table A-1).

| Governmental | \$866,830 |
|-----------------|-----------|
| Enterprise Fund | 50,299 |
| Total | \$917,129 |

The Statement of Net Position of \$917,129 reflects total capital assets net of \$3,197,814 at June 30, 2023 net of assumed depreciation of \$402,078 from inception, resulting in a Total Net Asset amount of \$2,795,737.

The John P. Holland Charter School financial position is the product of these factors:

- Special Revenue Fund Revenues were \$4,834,682
- Special Revenue Fund Expenditures were \$4,789,596
- General Fund Revenues were \$12,011,732
- General Fund Expenditures were \$11,770,189

Table A-1 JOHN P. HOLLAND CHARTER SCHOOL Statement of Net Position (Deficit) - School Wide As of June 30, 2023

| | <u>Total</u> |
|---|--------------|
| Assets | |
| Current and Other Assets | \$1,968,990 |
| Deferred Pension Outflows | 1,172,444 |
| Right-to-use lease assets-net | 34,821,756 |
| Capital Assets, Net | 2,795,737 |
| Net Assets and Deferred Pension Outflows | \$40,758,927 |
| Current and Other Liabilities | \$560,110 |
| Lease liabilities | 36,384,740 |
| Net Pension Liability - Non Current | 2,324,139 |
| Compensated Absences - Non Current | 210,000 |
| Deferred Pension Inflows - Non Current | 362,809 |
| Total Liabilities and Deferred Pension Inflows | \$39,841,798 |
| Net Position: | |
| Invested In Capital Assets - Net | \$2,795,737 |
| Restricted - School Escrow | 25,000 |
| Restricted Student Activity | 45,086 |
| Unrestricted (Deficit) | (1,948,694) |
| Total Net Position | \$917,129 |
| Total Liabilities, Deferred Inflows and Net Position | \$40,758,927 |
| Fund Balance June 30, 2023 - B-1 | \$1,358,581 |
| Fund Balance June 30, 2023 - Proprietary Fund | 50,299 |
| Right-to-use lease assets-net | 34,821,756 |
| Lease liabilities | (36,384,740) |
| Compensated Absences | (210,000) |
| Cost of capital assets, net | 2,795,737 |
| Net position before pension adjustments | 2,431,633 |
| Less Pension adjustments net | (1,514,504) |
| Total Net Position - June 30, 2023 | \$917,129 |
| | |

Table A-2
JOHN P. HOLLAND CHARTER SCHOOL
Changes in Net Position - School Wide
For the Fiscal Year Ended June 30, 2023

| Revenues | Total | % |
|---|------------------|------|
| Program revenues | | |
| Charges for services | | |
| Operating grants and contributions | | |
| General revenues | | |
| Federal and State Aid-Unrestricted | \$ 9,956,874 | 56% |
| State Aid Restricted | 1,944,603 | 11% |
| Special Revenue - Restricted | 4,789,596 | 27% |
| Student Activity | 45,086 | - |
| Other | 110,255 | 1% |
| Proprietary Fund | 1,070,428 | 5% |
| Total revenues | \$ 17,916,842 | 100% |
| Expenses | | |
| Regular Instruction | \$ 6,020,080 | 34% |
| General Administrative | 5,369,148 | 31% |
| School Administrative | 3,262,294 | 19% |
| On-behalf TPAF Social Security / Pension / Medical | 1,239,206 | 7% |
| Capital Outlay | 669,057 | 4% |
| Proprietary Fund | 1,147,011 | 5% |
| Total expenses | \$ 17,706,796 | 100% |
| Excess of Revenues over Expenditures | \$ 210,046 | |
| Fund Balance June 30, 2023 | 1,198,834 | |
| Cost of capital assets - net less: Compensated Absences | 2,585,737 | |
| Amortization expense over principal payments on leases | (1,562,984) | |
| Net position before pension adjustments | 2,431,633 | |
| Less: pension adjustments net | (1,514,504) | |
| Total Net Position - June 30, 2023 | \$ 917,129 | |

Table A-3 (See Exhibit A-2) JOHN P. HOLLAND CHARTER SCHOOL Total Cost and Net Cost of Services - School Wide For the Fiscal Year Ended June 30, 2023

| Functions/Programs | Source | otal Cost of Services | Net Cost of Services |
|---|--------|------------------------------|-------------------------|
| School Wide Activities | | | |
| Instruction | | | |
| Regular | B-2 | \$ 6,020,080 | \$ 3,513,711 |
| Support Services | | | |
| General Administrative Services | B-2 | 5,369,148 | 3,085,921 |
| School Administrative Services | B-2 | 3,262,294 | 3,262,294 |
| On-behalf TPAF Social Security / Pension/ Medical | B-2 | 1,239,206 | 1,239,206 |
| Proprietary Fund | G-2 | 1,147,011 | 1,147,011 |
| Capital Outlay | B-2 | 669,057 | 669,057 |
| Total School Wide Activities | | \$ 17,706,796 | \$ 12,917,200 |

FINANCIAL ANALYSIS OF THE JOHN P. HOLLAND CHARTER SCHOOL FUNDS

The financial performance of the John P. Holland Charter School as a whole is reflected in its governmental total activities Exhibit A-2. As the John P. Holland Charter School completed the year, it reported a combined School Wide unassigned fund balance of \$1,338,794.

Revenues for the John P. Holland Charter School General, Special Revenue, Proprietary and Student Activity Funds were \$17,916,842 while total expenditures were \$17,706,796.

GENERAL FUND

The General Fund includes the primary operations of the John P. Holland Charter School in providing educational services to students from Pre-K to grade 8.

The following schedule presents a summary of School Wide Revenues.

Table A-4 (See Exhibit B-2)
JOHN P. HOLLAND CHARTER SCHOOL
Changes in Revenues - School Wide
For the Fiscal Years Ended June 30

| | | | | | Amount of |
|------------------------------------|------------|------------|---------------|------------|-----------------|
| | | Year Ended | ' | Year Ended | Increase |
| Revenues | 06/30/2023 | | 06/30/2022 | | (Decrease) |
| Local Sources: | | | | | _ |
| Local Share | \$ | 752,264 | \$ | 332,779 | \$ 419,485 |
| Total Local Sources | | 752,264 | | 332,779 | 419,485 |
| Intergovernmental | | | | | _ |
| Student Activity | \$ | 45,086 | \$ | 5,914 | \$ 39,172 |
| State Sources | | 13,232,237 | | 10,573,390 | 2,658,847 |
| Federal Sources | | 3,887,255 | | 2,221,283 | 1,665,972 |
| Total Intergovernmental Sources | \$ | 17,164,578 | \$ | 12,800,587 | \$ 4,363,991 |
| Total Revenue - School Wide | \$ | 17,916,842 | \$ 13,133,366 | | \$ 4,783,476 |

The following schedule presents a summary of School Wide Expenditures.

Table A-5 (See Exhibit B-2) JOHN P. HOLLAND CHARTER SCHOOL Changes in Expenditures - School Wide

| Expenditures | Year Ended 06/30/2023 | | Year Ended 06/30/2022 | | Amount of Increase Decrease) |
|---------------------------------------|--------------------------|-----------|--------------------------|--|------------------------------------|
| Current: | | | | | |
| Regular Instruction | \$ | 6,020,080 | \$ 5,271,617 | | 748,463 |
| General Administrative Services and | | | | | |
| School Administration | | 8,631,442 | 5,773,608 | | 2,857,834 |
| On-behalf TPAF Social Security/ | | | | | |
| Pension / Medical | | 1,239,206 | 1,144,246 | | 94,960 |
| Student Activity | | - | 19,757 | | (19,757) |
| Capital outlay | | 669,057 | 44,416 | | 624,641 |
| Proprietary Fund | | 1,147,011 | 688,931 | | 458,080 |
| Total Expenditures School Wide | \$ 17,706,796 | | \$ \$ 12,942,575 | | 4,764,221 |

UNRESERVED-UNDESIGNATED FUND BALANCE AS A PERCENTAGE OF EXPENDITURES

The following table shows the School Wide unassigned-undesignated fund balance.

Table A-6 JOHN P. HOLLAND CHARTER SCHOOL Unassigned Fund Balances - School Wide For the Fiscal Years Ended June 30

| | <u>2022</u> | <u>2021</u> | <u>2020</u> |
|-------------------------|-------------|-------------|-------------|
| Unassigned Undesignated | | | |
| Fund Balance | 1,338,794 | 969,200 | 1,352,389 |
| Expenditures | 17,706,796 | 10,848,467 | 7,757,665 |
| Percentage | 7.6% | 8.9% | 17.4% |

The John P. Holland Charter School values its fund balances as a vehicle for addressing unbudgeted and emergent needs that occur during school year. The amount of unassigned fund balance to support the subsequent years budget is \$1,338,794 for the 2023-24 school year.

CAPITAL ASSETS

Table A-7 JOHN P. HOLLAND CHARTER SCHOOL Capital Assets - School Wide For the Fiscal Year Ended June 30, 2023

| Leasehold Improvements | \$ 2,281,815 |
|---|-----------------|
| Equipment | 916,073 |
| Total - Capital Assets | \$ 3,197,888 |
| Less: Accumulated Depreciation / Amortization | (402,078) |
| Total - Net Capital Assets | \$ 2,795,810 |

FACTORS BEARING ON THE SCHOOL'S FUTURE

While many factors influence the Charter School's future, the availability of State funding and the economy will have the most impact on educational and fiscal decisions in the future.

These and many other factors were considered by the Charter School's administration during the process of developing the fiscal year 2023-24 budget. The primary factors were the Charter School's projected student population, anticipated state and federal aid as well as increasing salary and related benefit costs. These indicators were considered when adopting the budget for fiscal year 2023-2024.

CONTACTING THE JOHN P. HOLLAND CHARTER SCHOOL'S FINANCIAL MANAGEMENT

This financial report is designed to provide our citizens, taxpayers, customers, and investors and creditors with a general overview of the John P. Holland Charter School finances and to demonstrate the John P. Holland Charter School accountability for the money it receives. If you have questions about this report or need additional financial information, contact the Business Office, 5 Garret Mountain Plaza, Woodland Park, New Jersey, 07501.

| BASIC FINANCIAL STATEMENTS |
|---|
| The basic financial statements provide a financial overview of the John P. Holland Charter School operations. These financial statements present the financial position and operating results of all funds as of June 30, 2023. |
| |
| |
| |
| |



JOHN P. HOLLAND CHARTER SCHOOL Statement of Net Position As of June 30, 2023

| | Governmental Activities | Business-type Activities | Total |
|---|----------------------------|-----------------------------|---------------|
| ASSETS | | | |
| Cash and Cash Equivalents - Unrestricted | \$ 1,457,076 | \$ 50,299 | \$ 1,507,375 |
| Receivables | 144,833 | 86,336 | 231,169 |
| Security Deposits - Rental | 160,360 | - | 160,360 |
| Interfund | 86,336 | (86,336) | - |
| Cash and Cash Equivalents - Restricted - School Escrow | 25,000 | | 25,000 |
| Cash and Cash Equivalents - Restricted - Student Activity | 45,086 | | 45,086 |
| Right-to-use lease assets-net | 34,821,756 | | 34,821,756 |
| Capital assets, net | 2,795,737 | | 2,795,737 |
| Total Assets | 39,536,184 | 50,299 | 39,586,483 |
| Deferred outflows of resources | | | |
| Pension deferred outflows | 1,172,444 | | 1,172,444 |
| Total Assets and Deferred Outflows of Resources | \$ 40,708,628 | \$ 50,299 | \$ 40,758,927 |
| LIABILITIES | | | |
| Due to Districts | \$ 112,167 | | \$ 112,167 |
| Accounts Payable - CMO Fee - Related Party Payable | 382,629 | | 382,629 |
| Accounts Payable - Other | 65,314 | | 65,314 |
| Compensated Absences - Long Term | 210,000 | | 210,000 |
| Lease liabilities - Long Term | 36,384,740 | | 36,384,740 |
| Net pension liability - Long Term | 2,324,139 | | 2,324,139 |
| Total Liabilities | 39,478,989 | | 39,478,989 |
| Deferred inflows of resources | | | |
| Pension deferred inflows | 362,809 | | 362,809 |
| NET POSITION | - | | _ |
| Invested in capital assets, net | 2,795,737 | - | 2,795,737 |
| Restricted - Charter School Escrow Reserve | 25,000 | | 25,000 |
| Restricted - Student Activity Reserve | 45,086 | | 45,086 |
| Unrestricted (Deficit) | (1,998,993) | 50,299 | (1,948,694) |
| Total Net Position | 866,830 | 50,299 | 917,129 |
| Total Liabilities, Deferred Inflows and Net Position | \$ 40,708,628 | \$ 50,299 | \$ 40,758,927 |
| Fund Balance June 30, 2023 - B-1 | \$ 1,358,581 | | |
| Right-to-use lease assets-net of accumulated amortization | 34,821,756 | | |
| Principal balance of lease liabilities | (36,384,740) | | |
| Cost of capital assets net, less Compensated Absences | 2,585,737 | | |
| Net position before pension adjustments | 2,381,334 | | |
| Less: pension adjustments - net | (1,514,504) | | |
| Total Net Position - June 30, 2023 | \$ 866,830 | | |

The accompanying Notes to the Basic Financial Statements are an integral part of this statement.

JOHN P. HOLLAND CHARTER SCHOOL Statement of Activities For the Fiscal Year Ended June 30, 2023

| | | Program Revenues | | | Changes in Net Position | | | | |
|--|--------------------|---------------------|----------------------|-------------------|-------------------------|--------------|----------------------|----|--------------|
| | • | | Operating | Capital | | | - | | |
| | | Charges for | Grants and | Grants and | G | overnmental | Business-type | | |
| Functions/Programs | Expenses | Services | Contributions | Contributions | | Activities | Activities | | Total |
| Governmental activities: | | | , | | | | | | |
| Instruction: | | | | | | | | | |
| Regular | (6,020,080) | | \$ (2,506,369) | | \$ | (3,513,711) | | \$ | (3,513,711) |
| Support services: | | | | | | | | | |
| General administatrion | (5,369,148) | | (2,283,227) | | | (3,085,921) | | \$ | (3,085,921) |
| School administrative services/ operations plant serv. | (3,262,294) | | | | | (3,262,294) | | | (3,262,294) |
| On - behalf TPAF Social Security | (1,239,206) | | | | | (1,239,206) | | | (1,239,206) |
| Capital Outlay | (669,057) | | - | | | (669,057) | | | (669,057) |
| Student Activity | - | | | | | - | | | - |
| Total governmental activities | (16,559,785) | | (4,789,596) | | | (11,770,189) | | | (11,770,189) |
| Business-type activities: | | | | | | | | | |
| Food Service and After School Program | (1,147,011) | (1,147,011) | | | | | (1,147,011) | | (1,147,011) |
| Total business-type activities | (1,147,011) | (1,147,011) | | | | | (1,147,011) | | (1,147,011) |
| Total primary government | (17,706,796) | \$ (1,147,011) | \$ (4,789,596) | | \$ | (11,770,189) | \$ (1,147,011) | \$ | (12,917,200) |
| | General revenues | : | | | | | | | |
| | | State / Local Sha | ire | | \$ | 9,956,874 | \$ 13,974 | | 9,970,848 |
| | | State and Feder | al Aid | | | 1,944,603 | 428,921 | | 2,373,524 |
| | | Miscellaneous I | ncome | | | 110,255 | 627,533 | | 737,788 |
| | | Student Activity | | | | 45,086 | | | 45,086 |
| | | Increase in net C | Capital Outlay | | | 2,213,984 | | | 2,213,984 |
| | Total general reve | nues, special ite | ms, | | | 14,270,802 | 1,070,428 | | 15,341,230 |
| | Change in Ne | et Position - Incre | ase (Decrease) | | | 2,500,613 | (76,583) | | 2,424,030 |
| | Increase in Pensio | n | | | | 358,053 | 0 | | 358,053 |
| | Compensated Abs | ences | | | | (4,765) | | | (4,765) |
| | Amortization expe | ense over princip | al payments on lea | ases | | (771,245) | | | (771,245) |
| | Net Position (Defi | cit) - Beginning o | f Year - July 1,2022 | 2 | | (1,215,826) | 126,882 | | (1,088,944) |
| | Net Position - End | | • | | \$ | 866,830 | \$ 50,299 | \$ | 917,129 |

The accompanying Notes to the Basic Financial Statements are an integral part of this document.





JOHN P. HOLLAND CHARTER SCHOOL

Balance Sheet Governmental Funds As of June 30, 2023

| | General Fund | | Special Revenue Fund | | G | Total Governmental Funds | |
|--|-----------------|------------------|----------------------------|--------|----------|--------------------------------|--|
| ASSETS | | | | | | | |
| Cash and Cash Equivalents - Unrestricted | \$ | 1,497,023 | | | \$ | 1,497,023 | |
| Interfund | | 138,972 | | | | 138,972 | |
| Receivables | | 138,173 | | 6,660 | | 144,833 | |
| Security Deposit - Rental | | 160,360 | | - | | 160,360 | |
| Cash and Cash Equivalents - Restricted - School Escrow | | 25,000 | | - | | 25,000 | |
| Cash and Cash Equivalents - Restricted - Student Activity | _ | 1.050.500 | _ | 38,426 | _ | 38,426 | |
| Total assets | \$ | 1,959,528 | \$ | 45,086 | \$ | 2,004,614 | |
| LIABILITIES AND FUND BALANCES | | | | | | | |
| Liabilities: | | | | | | | |
| Accounts Payable - CMO Fee Payable - Related Party | | \$382,630 | | | \$ | 382,630 | |
| Payroll Liabilities | | 151,236 | | | | 151,236 | |
| Due to Districts | | 112,167 | | | | 112,167 | |
| Total liabilities | | 646,033 | | | | 646,033 | |
| Fund Balances: | | | | | | | |
| Restricted - School - Escrow | | 25,000 | | | | 25,000 | |
| Restricted - Student Activity | | - | | 45,086 | | 45,086 | |
| Unassigned | | 1,288,495 | | | | 1,288,495 | |
| Total Fund balances | | 1,313,495 | | 45,086 | | 1,358,581 | |
| Total Liabilities and Fund Balances | \$ | 1,959,528 | \$ | 45,086 | \$ | 2,004,614 | |
| Amounts reported for governmental activities in the statement (A-1) are different because: Governmental Fund Balance June 30, 2023 Right-to-use assets used in governmental activities are not finan | cial re | sources and | | | \$ | 1,358,581 | |
| therefore are not reported in the funds. The cost of the assets is less the accumulated amortization (\$1,547,642) | \$36,3 | 69,398 | | | | 34,821,756 | |
| Lease liabilities used in governmental activities are not financial are not reported in the funds | resour | ced and theref | ore | | | (36,384,740) | |
| Capital assets used in governmental activities are not financial read therefore are not reported in the funds. The cost of the asset and the accumulated depreciation (\$402,078) | | | | | | 2,795,737 | |
| Long-term liabilities, including compensated absences, are not d current period and therefore are not reported as liabilities in the | | | 2 | | | (210,000) | |
| Net Position before pension adjustments - June 30, 2023 | | | | | | 2,381,334 | |
| Deferred Pension Liability | | | | | | (2,324,139) | |
| Pension Deferred - Inflows | | | | | | (362,809) | |
| Pension Deferred - Outflows | | | | | | 1,172,444 | |
| Net Position of Governmental activities - June 30, 2023 | | | | | \$ | 866,830 | |
| The accompanying Notes to the Basic Financial Statements are | an int | egral nart of th | is doc | ument. | <u> </u> | 230,000 | |
| The accompanying notes to the basic i maneral statements are | J 1111 | Coran part or th | 400 | | | | |

JOHN P. HOLLAND CHARTER SCHOOL Statement of Revenues, Expenditures, And Changes in Fund Balances Governmental Funds


For the Fiscal Year Ended June 30, 2023

| | General Fund | Special Revenue Fund | Total Governmental Funds | | |
|---|-----------------|----------------------------|--------------------------------|--|--|
| REVENUES | | | | | |
| Local sources: | | | | | |
| State / Local Share | \$ 9,956,874 | \$ - | \$ 9,956,874 | | |
| Student Activity | | 45,086 | 45,086 | | |
| Miscellaneous | 110,255 | 14,476 | 124,731 | | |
| Total - Local Sources | 10,067,129 | 59,562 | 10,126,691 | | |
| State Sources | 1,944,603 | 1,316,786 | 3,261,389 | | |
| Federal Sources | | 3,458,334 | 3,458,334 | | |
| Total Revenues | \$ 12,011,732 | \$ 4,834,682 | \$ 16,846,414 | | |
| EXPENDITURES | | | | | |
| Current: | | | | | |
| Regular instruction | \$ 3,513,711 | \$ 2,506,369 | \$ 6,020,080 | | |
| Support services- General Administrative | 3,085,921 | 2,283,227 | 5,369,148 | | |
| Support Services- School Admin/ operations plant serv | 3,262,294 | | 3,262,294 | | |
| On-behalf TPAF Social Security, Pension and Medical | 1,239,206 | | 1,239,206 | | |
| Capital outlay | 669,057 | - | 669,057 | | |
| Student Activity | | | | | |
| Total expenditures | 11,770,189 | 4,789,596 | 16,559,785 | | |
| Excess (Deficiency) of revenues | | | | | |
| over expenditures | 241,543 | 45,086 | 286,629 | | |
| OTHER FINANCING SOURCES (USES) | | | | | |
| Transfers in | - | | - | | |
| Transfers out | - | | - | | |
| Total other financing sources and uses | | | - | | |
| Net change in fund balances - Increase | 241,543 | 45,086 | 286,629 | | |
| Fund Balance July 1, 2022 | 1,071,952 | - | 1,071,952 | | |
| Fund balance - June 30, 2023 | \$ 1,313,495 | \$ 45,086 | \$ 1,358,581 | | |

The accompanying Notes to the Basic Financial Statements are an integral part of this document.

JOHN P. HOLLAND CHARTER SCHOOL Reconciliation of the Statement of Revenues, Expenditures, and Changes in Fund Balances of Governmental Funds to the Statement of Activities For the Fiscal Year Ended June 30, 2023

| Total net change in fund balances - governmental funds (from B-2) Increase | \$ 286,629 |
|---|---------------------------|
| Amounts reported for governmental activities in the statement of activities (A-2) are different because: | |
| Capital outlays are reported in governmental funds as expenditures. However, in the statement of activities, the cost of those assets is allocated over their estimated useful lives as depreciation expense. This is the amount by which capital outlays exceeded depreciation in the period. | |
| Depreciation expense \$ (113,992) | |
| Capital outlays 2,327,976 | 2 242 004 |
| Total Net Change Before Change in Pensions Increase | \$ 2,213,984 2,500,613 |
| Amortization expense over principal payments on leases | (771,245) |
| Compensated absences | \$ (4,765) |
| Pension contributions are reported in governmental funds as expenditures; however, in the statement of activities, the contributions are adjusted for actuarial valuation adjustments, including service and interest costs, administrative costs, investment returns, and experience/assumption. This is the amount by which net pension liability and deferred inflows/outflows related to pension changed during the period. | 358,053 |
| Change in net position of governmental activities (A-2) Increase | \$ 2,082,656 |



JOHN P. HOLLAND CHARTER SCHOOL Statement of Net Position Proprietary Fund As of June 30, 2023

| | Proprietary Fund Food Service Activities | Proprietary Fund After Care Activities | Proprietarty Total Activities |
|------------------------------|--|--|-------------------------------------|
| | Enterprise | Enterprise | Enterprise |
| ASSETS | | | _ |
| Current Assets | | | |
| Cash and Cash Equivalents | \$0 | \$50,299 | \$50,299 |
| Interfund | (86,336) | | (86,336) |
| Intergovernmental Receivable | | | |
| Federal | 83,496 | | 83,496 |
| State | 2,840 | | 2,840 |
| Total Current Assets | 0 | 50,299 | 50,299 |
| Total Assets | \$0 | \$50,299 | \$50,299 |
| LIABILITIES | | | |
| Total Current Liabilities | | | |
| Net Position | | | |
| Unrestricted | 0 | 50,299 | 50,299 |
| Total Net Position | \$0 | \$50,299 | \$50,299 |

JOHN P. HOLLAND CHARTER SCHOOL Statement of Revenues, Expenses, and Changes in Fund Net Position Proprietary Fund For the Fiscal Year Ended June 30, 2023

| | Proprietary Fund Business-Type Food Service | After-Care | |
|---|---|------------|-------------|
| OPERATING REVENUES | Enterprise | Enterprise | Total |
| Local Sources | | | |
| Daily Sales - Reimbursable Programs | | | |
| Self Pay Revenue | \$70,625 | \$556,908 | \$627,533 |
| Total Operating Revenues | 70,625 | 556,908 | 627,533 |
| OPERATING EXPENSES | | | |
| Supplies, Materials & Other | (605,131) | (541,880) | (1,147,011) |
| Total Operating Expenses | (605,131) | (541,880) | (1,147,011) |
| Income (Loss) From Operations | (534,506) | 15,028 | (519,478) |
| Nonoperating Revenues | | | |
| State Sources | | | |
| State Breakfast After the Bell | 4,985 | | 4,985 |
| State Reduced Breakfast | 1,483 | | 1,483 |
| State Lunch | 7,506 | | 7,506 |
| Federal Sources | | | |
| EM Schools | | | 0 |
| PEBT | | | 0 |
| Farm to School Grant | | | 0 |
| National Afterschool Snack | 23,409 | | 23,409 |
| School Breakfast Program | 122,127 | | 122,127 |
| National School Lunch Program | 283,385 | | 283,385 |
| Total Nonoperating Revenues | 442,895 | 0 | 442,895 |
| Increase (Decrease) in Net Position | (91,611) | 15,028 | (76,583) |
| Subsidy transferred In from General Fund | 0 | 0 | 0 |
| Total Net Position - Beginning of Year - July 1, 2022 | 91,611 | 35,271 | 126,882 |
| Total Net Position - End of Year - June 30, 2023 | \$0 | \$50,299 | \$50,299 |
| | | | |

JOHN P. HOLLAND CHARTER SCHOOL Statements of Cash Flows Proprietary Funds For the Fiscal Year Ended June 30, 2023

| | Proprietary Fund Business-Type Activities |
|---|---|
| Cash flows from operating activities | \$627,533 |
| Cash Payments supplies, material and other | (1,046,675) |
| Net Cash (Used) by Operating Activities | (419,142) |
| Cash Flows from Noncapital Financing Activities | |
| Subsidy Transferred from General Fund | 0 |
| Cash Received from State and Federal Subsidy Reimbursements | 403,112 |
| Net Cash Provided by Noncapital Financing Activities | 403,112 |
| Cash Flows from Investing Activities Net Cash Provided by Investing Activities | |
| Net Increase (Decrease) in Cash and Cash Equivalents | (16,030) |
| Cash and Cash Equivalents, Beginning of Year - July 1, 2022 | 66,329 |
| Cash and Cash Equivalents, End of Year - June 30, 2023 | \$50,299 |
| Reconcilliation of Operating Income to Net Cash Used by Operating Activities | |
| Operating Income | (\$76,583) |
| Adjustments to Reconcile Operating Income to | (1 7 7 |
| Interfund Adjustment | 100,336 |
| Net Cash Provided by Operating Activities | , 0 |
| (Increase) Decrease in Accounts Receivable | (39,783) |
| Change in Assets and Liabilities | 0 |
| Total Adjustment | 60,553 |
| Net Cash Provided by (Used In) Operating Activities | (\$16,030) |




Exhibit B-7

JOHN P. HOLLAND CHARTER SCHOOL Statement of Fiduciary Net Position Fiduciary Funds As of June 30, 2023

NOT APPLICABLE

Exhibit B-8

JOHN P. HOLLAND CHARTER SCHOOL Statement of Changes in Fiduciary Net Position Fiduciary Funds For the Fiscal Year Ended June 30, 2023

NOT APPLICABLE



1. DESCRIPTION OF THE CHARTER SCHOOL AND REPORTING ENTITY

John P. Holland Charter School ("Charter School") is an instrumentality of the State of New Jersey, established to function as an education institution. The Board of Trustees (the 'Board") consists of appointed officials and are responsible for the fiscal control of the Charter School. A director is appointed by the Board and is the administrative control of the Charter School.

A reporting entity is comprised primary government, component units and other organizations that are included to insure that the financial statements of the Charter School are not misleading. The primary government consists of all funds, departments, boards and agencies that are not legally separate from the Charter School. For the Charter School, this includes general operations, food service and student related activities for the Charter School.

The primary criterion for including activities within the Charter School's reporting entity, as set forth in Section 2100 of the GASB Codification of Governmental Accounting and Financial Reporting Standards, is the degree of oversight responsibility maintained by the Charter School. Oversight responsibility includes financial interdependency, section of governing authority, designation of management, ability to significantly influence operations and accountability for fiscal matters. The combined financial statements include all funds of the Charter School over which the Board exercises operating control. There were no additional entities required to be included in the reporting entity under the criteria as described above, in the current fiscal year. Furthermore, the Charter School is not includable in any other reporting entity on the basis of such criteria.

2. SUMMARY OF SIGNIFICANT ACCOUNTING POLICIES

This summary of significant accounting policies of the Charter School is presented to assist in understanding the Charter School's financial statements and notes are a representation of the Charter School's management, who is responsible for their integrity and objectivity. These accounting policies conform to generally accepted accounting principles in the United States as applied to governmental units and have been consistently applied in the preparation of these financial statements.

The financial statements of the Charter School have been prepared in conformity with generally accepted accounting principles (GAAP) as applied to governmental units. GASB is the accepted standard-setting body for establishing governmental accounting and financial reporting principles.

A. Basis of Presentation

The Charter School's basic financial statements consists of government-wide statements, including a statement of net assets and a statement of activities, and fund financial statements that provide a more detailed level of financial information.

2. <u>SUMMARY OF SIGNIFICANT ACCOUNTING POLICIES (continued)</u>

The statement of net position and the statement of activities display information about the Charter School as a whole. These statements include the financial activities of the primary government, except for fiduciary funds.

Government-Wide Statements

The statement of net position presents the financial condition of the governmental activities of the Charter School at fiscal year-end. The statement of activities presents a comparison between direct expenses and program revenues for each program or function of the Charter School's governmental activities. Direct expenses are those that are specifically associated with a service, program or department and therefore clearly identifiable to a particular function. Program revenues include charges paid by the recipient of the goods or services offered by the program, grants and contributions that are restricted to meeting the operational or capital requirements of a particular program. Revenues that are not classified as program revenues are presented as general revenues of the Charter School, with certain limited expectations. The comparison of direct expenses with program revenues identifies the extent to which each governmental function is self-financing or draws from the general revenues of the Charter School.

Fund Financial Statements

During the fiscal year, the Charter School segregates transactions related to certain Charter School functions or activities in separate funds in order to aid financial management and to demonstrate legal compliance.

Fund financial statements are designed to present financial information of the Charter School at this more detailed level. The focus of governmental and enterprise fund financial statements is on major funds. Each major fund is presented in a separate column.

B. Fund Accounting

The Charter School uses funds to maintain its financial records during the fiscal year. A fund is defined as a fiscal and accounting entity with a self-balancing set of accounts.

Governmental Funds

Government funds are those through which most governmental functions typically are financed. Governmental fund reporting focuses on the sources, uses and balances of current financial resources. Expendable assets are assigned to the various governmental funds according to the purposes for which they may or must be used. Current liabilities are assigned to the fund from which they will be paid. The difference between governmental fund assets and liabilities is reported as fund balance. The following are the Charter School's major governmental funds:

2. SUMMARY OF SIGNIFICANT ACCOUNTING POLICIES (continued)

<u>General Fund</u> - The General Fund is the general operating fund of the Charter School. It is used to account for all financial resources except those required to be accounted for in another fund. Included are certain expenditures for vehicles and movable instructional or noninstructional equipment that are classified in the Capital Outlay subfund.

As required by the New Jersey State Department of Education, the Charter School included budgeted capital outlay in this fund. Generally accepted accounting principles as they pertain to governmental entities state that General Fund resources may be used to directly finance capital outlays for long-lived improvements as long as the resources in such cases are derived exclusively from unrestricted revenues.

Resources for budgeted capital outlay purposes are normally derived from State of New Jersey Aid, district taxes and appropriated fund balance. Expenditures are those that result in the acquisition of or additions to fixed assets for land, existing buildings, improvements of grounds, construction of buildings, additions to or remodeling of buildings that the purchase of built-in equipment. These resources can be transferred from and to Current Expense by board resolution.

<u>Special Revenue Fund</u> - The Special Revenue Fund is used to account for the proceeds of specific revenue from State and Federal Government, (other than major capital projects, Debt Service of the Enterprise Funds) and local appropriations that are legally restricted to expenditures for specified purposes.

Proprietary Funds

The focus of Proprietary Fund measurement is upon determination of net income, financial position and cash flows. The generally accepted accounting principles applicable are those similar to businesses in the private sector. The following is a description of the proprietary fund of the Charter School:

Enterprise Fund - The Enterprise Fund is utilized to account for operations that were financed and operated in a manner similar to private business enterprises - where the intent of the Charter School is that the costs (i.e. expenses including depreciation and indirect costs) of providing goods or services to the students on a continuing education basis be financed or recovered primarily through user charges; or, where the Charter School has decided that periodic determination of revenues earned, expenses incurred, and/or net income is appropriate for capital maintenance, public policy, management control, accountability or other purposes.

All proprietary funds are accounted for on a cost of services or "capital maintenance" measurement focus. This means that all assets and all liabilities, whether current or noncurrent, associated with their activity are included on their balance sheets. Their reported fund equity (net position) is segregated into invested in capital assets net of related debt and unrestricted net position, if

2. SUMMARY OF SIGNIFICANT ACCOUNTING POLICIES (continued)

applicable. Proprietary fund type operating statements present increases (revenues) and decreases (expenses) in net total position.

Depreciation of fixed assets used by proprietary funds is charged as an expense against their operations.

C. Measurement Focus and Basis of Accounting

Measurement focus is a term used to describe "which" transactions are recorded within the various financial statements. **Basis of accounting** refers to "when" transactions are recorded regardless of the measurement focus applied.

Measurement Focus

On the government-wide statements of net position and the statement of activities, both governmental and business-like activities are presented using the economic resources measurement focus. The accounting and financial reporting treatment applied to a fund is determined by its measurement focus. All governmental funds and expendable trust funds are accounted for using a current financial resources measurement focus. With this measurement focus, only current assets and current liabilities generally are included on the balance sheet.

Operating statement of these funds present increases (i.e., revenues and other financing sources), and decreases (i.e. Expenditures and other finances uses) during a given period. These funds use fund balance as their measure of available spendable financial resources at the end of the period.

All proprietary funds are accounted for on a flow economic resources measurement focus. With this measurement focus, the accounting adjectives are the determination of operating income, changes in net position (or cost recovery). financial position, and cash flow. All assets and all liabilities, whether current or non-current, associated with their activities are included on the balance sheet. Fund equity (i.e., net total assets) is classified as net position.

Basis of Accounting

In the government wide statement of net position and statements of activities. both governmental and business like activities are presented using the accrual basis of accounting. Under the accrual basis of accounting revenues are recognized when earned and expenses are recognized when the liability, resulting from exchange and exchange like transactions, is incurred (i.e. the exchange takes place).

In the fund financial statements, governmental fund and agency funds are presented on the modified accrual basis of accounting. Under the modified accrual basis of accounting. revenues are recognized when they become both measurable and available. "Measurable" means the amount of

2. SUMMARY OF SIGNIFICANT ACCOUNTING POLICIES (continued)

the transaction can be determine and "available" means collectible with the current period or soon enough thereafter to be used to pay liabilities of the current period. State equalization monies are recognized as revenue during the period in which they are appropriated. A one-year availability period is used for revenue recognition for all other governmental funds revenues.

D. Budgets/Budgetary Control

Annual appropriated budgets are prepared in the spring of each year for the general and special revenue funds. The budgets are submitted to the county office for approval. Budgets are prepared using the modified accrual basis of accounting, except for the special revenue fund as described later. The legal level of budgetary control is established at line item accounts within each fund. Line item accounts are defined as the lowest (most specific) level of detail as established pursuant to the minimum chart of accounts referenced in N.J.A.C. 6:20-2A.2(m)1. Transfers of appropriations may be made by School Board resolution at any time during the fiscal year subject to the limitation of P.L 2004 c73 (S 1701).

Formal budgetary integration into the accounting system is employed as a management control device during the year. For governmental funds, there are no substantial differences between the budgetary basis of accounting and accounting principles generally accepted in the United States of America (GAAP) with the exception of the legally mandated revenue recognition of the last state aid payment for budgetary purposes only and the special revenue fund as noted below. Encumbrance accounting is also employed as an extension of formal budgetary integration in the governmental fund types. Unencumbered appropriations lapse at fiscal year end.

The accounting records of the special revenue fund are maintained on the grant accounting budgetary basis. The grant accounting budgetary basis differs from GAAP in that the grant accounting budgetary basis recognizes encumbrances as expenditures and also recognizes the related revenues, whereas the GAAP basis does not. Sufficient supplemental records are maintained to allow for the presentation of GAAP basis financial reports.

Exhibit C-3 represents a reconciliation of the General Fund revenues and Special Revenue Fund revenues and expenditures from the budgetary basis of accounting as presented in the Budgetary Comparison Schedule - General Fund and Special Revenue Fund to the GAAP basis of accounting as presented in Exhibit B-2.

E. Budgets/Budgetary Control

Annual appropriated budgets are prepared in the spring of each year for the general and special revenue funds. The budgets are submitted to the county office for approval. Budgets are prepared using the modified accrual basis of accounting, except for the special revenue fund as described later. The legal level of budgetary control is established at line item accounts within each fund. Line

2. SUMMARY OF SIGNIFICANT ACCOUNTING POLICIES (continued)

item accounts are defined as the lowest (most specific) level of detail as established pursuant to the minimum chart of accounts referenced in N.J.A.C. 6:20-2A.2(m)1. Transfers of appropriations may be made by School Board resolution at any time during the fiscal year subject to the limitation of P.L 2004 c73 (S 1701).

Formal budgetary integration into the accounting system is employed as a management control device during the year. For governmental funds, there are no substantial differences between the budgetary basis of accounting and accounting principles generally accepted in the United States of America (GAAP) with the exception of the legally mandated revenue recognition of the last state aid payment for budgetary purposes only and the special revenue fund as noted below. Encumbrance accounting is also employed as an extension of formal budgetary integration in the governmental fund types. Unencumbered appropriations lapse at fiscal year end.

The accounting records of the special revenue fund are maintained on the grant accounting budgetary basis. The grant accounting budgetary basis differs from GAAP in that the grant accounting budgetary basis recognizes encumbrances as expenditures and also recognizes the related revenues, whereas the GAAP basis does not. Sufficient supplemental records are maintained to allow for the presentation of GAAP basis financial reports.

Exhibit C-3 represents a reconciliation of the General Fund revenues and Special Revenue Fund revenues and expenditures from the budgetary basis of accounting as presented in the Budgetary Comparison Schedule - General Fund and Special Revenue Fund to the GAAP basis of accounting as presented in Exhibit B-2.

F. Encumbrances

Under encumbrance accounting purchase orders, contracts and other commitments for the expenditure of resources are recorded to reserve a portion of the applicable appropriation. Open encumbrances in governmental funds, other than the special revenue fund, are reported as reservations of fund balances at fiscal year end as they do not constitute expenditures or liabilities but rather commitments related to unperformed contracts for goods and services.

Open encumbrances in the special revenue fund, for which the Charter School has received advances, are reflected in the balance sheet as deferred revenues at fiscal year end. There were \$0 of encumbrances at June 30, 2023. The encumbered appropriation authority carries over into the next fiscal year. An entry will be made at the beginning of the next fiscal year to increase the appropriation reflected in the certified budget by the outstanding encumbrance amount as of the current fiscal year end.

2. SUMMARY OF SIGNIFICANT ACCOUNTING POLICIES (continued)

G. Cash, Cash Equivalents and Investments

Cash and cash equivalents include petty cash, cash in banks and all highly liquid investments with a maturity of three months or less at the time of purchase and are stated at cost plus accrued interest. U.S. Treasury and agency obligations and certificates of deposit with maturities of one year or less when purchased are stated at cost. All other investments are stated at fair value.

New Jersey Charter Schools are limited as to the types of investments and types of financial institutions they may invest in. New Jersey statute 18A:20-37 provides a list of permissible investments that may be purchased by New Jersey Charter Schools.

Additionally, the Charter School has adopted a cash management plan that requires it to deposit public funds in public depositories protected from loss under the provisions of the Governmental Unit Deposit Protection Act ("GUDPA"). GUDPA was enacted in 1970 to protect Governmental Units from a loss of funds on deposit with a failed banking institution in New Jersey.

N.J.S.A. 17:9-41 et. seq. establishes the requirements for the security of deposits of governmental units. The statute requires that no governmental unit shall deposit public funds in a public depository unless such funds are secured in accordance with the Act. Public depositories include Savings and Loan institutions, banks (both state and national banks) and savings banks, the deposits of which are federally insured. All public depositories must pledge collateral, having a market value at least equal to five percent of the average daily balance of collected public funds, to secure the deposits of Governmental Units. If a public depository fails, the collateral it has pledged, plus the collateral of all other public depositories, is available to pay the full amount of their deposits to the Governmental Units.

H. Inventories and Prepaid Expenses

Inventories and prepaid expenses, which benefit future periods, other than those recorded in the enterprise fund are recorded as an expenditure during the year of purchase.

Inventories in the Proprietary Funds are valued at cost, which approximates market, using the first-in-first-out (FIFO) method.

I. Short-Term Interfund Receivables/Payables

Short-term interfund receivables/payables represent amounts that are owed, other than charges for goods or services rendered to/from a particular fund in the Charter School and that are due within one year.

2. <u>SUMMARY OF SIGNIFICANT ACCOUNTING POLICIES (continued)</u>

J. Capital Assets

General Fund capital assets result from expenditures in the governmental funds. These assets are reported in the governmental activities column of the government-wide statement of net position but are not reported in the fund financial statements.

All capital assets are capitalized at cost (or estimated historical cost) and updated for additions and retirements during the year. Donated fixed assets are recorded at their fair market value as of the date received. The Charter School maintains a capitalization threshold of \$2,000. Improvements are capitalized; the costs of normal maintenance and repairs that do not add to the value of the asset or materially extend an asset's life are not.

All reported capital assets except for land are depreciated. Improvements are depreciated over the remaining useful lives of the related capital assets. Depreciation is computed using the straight-line method over the following useful lives:

| Description of Capital Cost | Estimated Lives (Years) |
|---------------------------------------|--------------------------------|
| Right-of-Use Assets | * |
| Leasehold improvements | 2 - 10 |
| Equipment | 5 |
| *Shorter of Useful Life or Lease Term | 1 |

K. Net Position/Fund Balance

School-Wide Statements

In the school-wide statements, there are three classes of net position:

- Invested in Capital Assets consists of net capital assets (cost less accumulated depreciation) reduced by outstanding balances of related debt obligations from the acquisition, construction or improvement of those assets. Deferred outflows of resources and deferred inflows of resources attributable to the acquisition, construction or improvement of those assets or related debt also should be included. Also included in invested in capital assets are amounts the Charter School prepaid in advance of the work performed.
- Restricted Net Position reports net position when constraints placed on the residual
 amount of noncapital assets are either externally imposed by creditors (such as through
 debt covenants), grantors, contributors, or laws or regulations of other governments, or
 imposed by law through constitutional provisions or enabling legislation.
- Unrestricted Net Position any portion of net position not already classified as either net invested in capital assets or net position - restricted is classified as net position – unrestricted, which includes deferred inflows and outflows

2. SUMMARY OF SIGNIFICANT ACCOUNTING POLICIES (continued)

Fund Balance and Equity

The Charter School follows GASB Statement No. 54, Fund Balance Reporting and Governmental Fund Type Definitions ("GASB 54"), in establishing fund balance classifications that comprise a hierarchy based primarily on the extent to which government is bound to observe constraints imposed upon the use of resources reported in governmental funds. Under GASB 54, fund balances in the governmental funds' financial statements are reported under the modified accrual basis of accounting and classified into the following five categories, as defined below:

- 1. Nonspendable includes amounts that cannot be spent because they either (a) not in spendable form or (b) legally or contractually required to be maintained intact. Assets included in this fund balance category include prepaid assets, inventories, long-term receivables, and corpus of any permanent funds.
- 2. Restricted includes amounts that can be spent only for the specific purposes stipulated by constitution, external resource providers, or through enabling legislation.
- 3. Committed includes amounts that can be used only for the specific purposes determined by a formal action of the government's highest level of decision-making authority.
- 4. Assigned amounts intended to be used by the government for specific purposes but do not meet the criteria to be classified as restricted or committed.
- 5. Unassigned includes all spendable amounts not contained in the other classifications.

When both restricted and unrestricted resources are available for use, it is the Charter School's policy to use restricted resources first, then unrestricted resources as they are needed. For the unrestricted fund balance, the Charter School first spends committed funds, then assigned funds, and finally, unassigned funds.

L. Unearned/Deferred Revenue

Unearned/Deferred revenue in the special revenue fund represents cash that has been received but not yet earned.

M. Fund Equity

Reserves represent those portions of fund equity not available for appropriation for expenditure or legally segregated for a specific future use. Designated fund balances represent plans for future use of financial resources.

N. <u>Use of Estimates</u>

The preparation of financial statements in conformity with generally accepted accounting principles require management to make estimates and assumptions that affect reported amounts and disclosures. Actual results could differ from those estimates.

2. <u>SUMMARY OF SIGNIFICANT ACCOUNTING POLICIES (continued)</u>

O. On-Behalf Payments

Revenues and expenditures of the General Fund include payment made by the state of New Jersey for Pension and social security contributions for certified teacher members of the New Jersey Teachers Pension and Annuity Fund. The amounts are not required to be included in the Charter School's annual budget.

P. <u>Deferred Outflows/Inflows</u>

Deferred amounts on net pension liability are reported in the school-wide statement of net position and result from: (I) differences between expected and actual experience; (2) changes in assumptions; (3) net difference between projected and actual investment earnings on pension plan investments; (4) changes in proportion and differences between employer contributions and proportionate share of contributions; and (5) contributions made subsequent to the measurement date. These amounts are deferred and amortized over future years.

In addition to liabilities, the statement of net position will sometimes report a separate section for deferred inflows of resources. This separate financial statement element, deferred inflows of resources, represents an acquisition of net position that applies to a future period(s) and so will not be recognized as an inflow of resources (revenue) until that time. The School has one type which arise only under the accrual basis of accounting that qualify for reporting in this category. The item that qualifies for reporting in this category is the deferred amounts on net pension liability. Deferred amounts on net pension liability are reported in the school-wide statement of net position and result from: (I) differences between expected and actual experience; (2) changes in assumptions; (3) net difference between projected and actual investment earnings on pension plan investments; and (4) changes in proportion and differences between employer contributions and proportionate share of contributions. These amounts are deferred and amortized over future years.

Q. Compensated Absences

The Charter School accounts for compensated absences (e.g., unused vacation, sick leave) as directed by Governmental Accounting Standards Board Statement No. 16 (GASB 16), "Accounting for Compensated Absences". A liability for compensated absences attributable to services already rendered and not contingent on a specific event that is outside the control of the employer and employee is accrued as employees earn the rights to the benefits.

Charter School employees are granted varying amounts of vacation and sick leave in accordance with the Charter School's personnel policy. The Charter School's policy permits employees to accumulate unused sick and personal days and carry forward the full amount to subsequent years. Upon termination or upon retirement, employees are currently not paid for accrued vacation or unused sick and personal days.

2. <u>SUMMARY OF SIGNIFICANT ACCOUNTING POLICIES (continued)</u>

As of June 30, 2023, Charter School-wide compensated absences amounted to \$210,000.

R. Fair Value of Financial Instruments

The Charter School follows the accounting and disclosure standards pertaining to GASB No. 72, Fair Value Measurement and Application, for qualifying assets and liabilities. Fair value is defined as the price that the Charter School would receive upon selling an asset or pay to settle a liability in an orderly transaction between market participants at the measurement date.

The Charter School uses a framework for measuring fair value that includes a hierarchy that categorizes and prioritizes the sources used to measure and disclose fair value. This hierarchy is broken down into three levels based on inputs that market participants would use in valuing the financial instruments based on market data obtained from sources independent of the Charter School. Inputs refer broadly to the assumptions that market participants would use in pricing the financial instrument, including assumptions about risk. Inputs may be observable or unobservable. Observable inputs are inputs that are developed using market data, such as publicly available information about actual events or transactions, and which reflect the assumptions that market participants would use when pricing an asset or liability. Unobservable inputs are inputs for which market data are not available and that are developed using the best information available about the assumptions that market participants would use when pricing an asset or liability.

The three-tier hierarchy of inputs is summarized in the three broad levels as follows:

- **Level 1** Inputs that reflect unadjusted quoted prices in active markets for identical assets at the measurement date.
- **Level 2** Inputs other than quoted prices that are observable for the asset either directly or indirectly, including inputs in markets that are not considered to be active.
- **Level 3** Inputs that are unobservable and which require significant judgment or estimation.

An asset or liability's level within the framework is based upon the lowest level of any input that is significant to the fair value measurement.

S. Adoption of New Accounting Standards

GASB 87: Leases

During fiscal year 2022, the Charter School adopted GASB Statement No. 87, Leases (GASB 87), which requires the Charter School to recognize intangible right-to-use lease assets and lease liabilities for its lessee agreements.

2. SUMMARY OF SIGNIFICANT ACCOUNTING POLICIES (continued)

The Charter School accounts for any lease with a term greater than one year in accordance with GASB 87. The lease terms are defined as the noncancellable period of any lease, plus any options to extend under such leases, when management is reasonably certain those options will be exercised. Accordingly, the net present value of the estimated future minimum payments are reflected as a right-to-use lease asset and lease liability. The right-to- use lease assets will be recognized on a straight-line basis over the lesser of the life of the asset or the remaining lease period. The right-to-use lease assets related to the facility leases are being amortized over the term of each respective lease as follows:

School Premises: Shorter of Lease Term or Useful Life

During fiscal year 2023, the Charter School adopted the following GASB statements:

- GASB Statement No. 96, Subscription Based Information Technology Arrangements. The objective of this Statement will be to improve financial reporting by establishing a definition for subscription-based information technology arrangements (SBITAs) and providing uniform guidance for accounting and financial reporting for transactions that meet that definition. That definition and uniform guidance will result in greater consistency in practice. Establishing the capitalization criteria for implementation costs also will reduce diversity and improve comparability in financial reporting by governments. This Statement also will enhance the relevance and reliability or a government's financial statements by requiring a government to report a subscription asset and subscription liability for a SBITA and to disclose essential information about the arrangement. The disclosures will allow users to understand the scale and important aspects of a government's SBITA activities and evaluate a government's obligations and assets resulting from SBITAs.
- GASB Statement No. 99, Omnibus 2022. The objectives of this Statement are to enhance comparability in accounting and financial reporting and to improve the consistency of authoritative literature by addressing (1) practice issues that have been identified during implementation and application of certain GASB Statements and (2) accounting and financial reporting for financial guarantees.

Other accounting standards that the Charter School is currently reviewing for applicability and potential impact on the financial statements include:

 GASB Statement No. 100, Accounting Changes and Error Corrections - an amendment of GASE Statement No. 62, will be effective beginning with the fiscal year ending June 30, 2024. The primary objective of this Statement is to enhance accounting and financial reporting requirements for accounting changes and error corrections to provide more understandable, reliable, relevant, consistent, and comparable information for making decisions or assessing accountability.

2. SUMMARY OF SIGNIFICANT ACCOUNTING POLICIES (continued)

GASB Statement No. 101, Compensated Absences, will be effective beginning with the fiscal
year ending June 30, 2025. The objective of this Statement is to better meet the information
needs of financial statement users by updating the recognition and measurement guidance
for compensated absences. That objective is achieved by aligning the recognition and
measurement guidance under a unified model and by amending certain previously required
disclosures.

T. (Deficit) Unrestricted Net Position

The Charter School has a deficit in unrestricted net position of (\$1,998,993) in governmental activities, which is primarily a result of net position liability and the related deferred inflows and outflows. This deficit does not indicate that the Charter School is in financial difficulties and is a permitted practice under generally accepted accounting principles.

3. CASH, CASH EQUIVALENTS AND INVESTMENTS

Custodial Credit Risk Related to Deposits - Custodial credit risk is the risk that, in the event of a bank failure, the Charter School's deposits might not be recovered. Although the Charter School does not have a formal policy regarding custodial credit risk, N.J.S.A. 17:9-41 et seq. requires that governmental units shall deposit public funds in public depositories protected from loss under the provisions of the Governmental Unit Deposit Protection Act (GUDPA). Under the Act, the first \$250,000 of governmental deposits in each insured depository is protected by the Federal Deposit Insurance Corporation (FDIC). Public funds owned by the Charter School in excess of FDIC insured amounts are protected by GUDPA. However, GUDPA does not protect intermingled agency funds such as salary withholdings, and student activity funds, or funds that may pass to the Charter School relative to the happening of a future condition. Such funds are classified as uninsured and uncollateralized. As of June 30, 2023, none of the Charter School's bank balances were exposed to custodial risk. The Charter School cash balances were insured for \$250,000 by the FDIC and the remaining balance was subject to the provisions of GUPA.

Investments

The Charter School is permitted to invest public funds in accordance with the types of securities authorized by N.J.S.A. 18A:20-37. Examples of the allowable investments are bonds or other obligations of the United States or obligations guaranteed by the United States of America, Government Money Market Mutual Funds, bonds or other obligations of the Charter School or bonds or other obligations of the local unit or units within which the Charter School is located, Local Government investment pools, and agreements or the repurchase of fully collateralized securities, if transacted in accordance with the above statute.

As of June 30, 2023, the Charter School had no investments.

3. CASH, CASH EQUIVALENTS AND INVESTMENTS (continued)

<u>Description of Plans</u> - Substantially all of the employees of the School are covered by either the Public Employee's Retirement System or the Teacher's Pension and Annuity Fund (both of which are contributory defined benefits plans). Both were established by state statute and are administered by the New Jersey Division of Pension and Benefit (Division). According to the State of New Jersey Administrative Code, all obligations of both Systems will be assumed by the State of New Jersey should the Systems terminate. The Division issues a publicly available financial report that includes the financial statements and required supplementary information for the Public Employees Retirements System and the Teacher's Pension and Annuity Fund. These reports may be obtained by writing to the Division of Pensions and Benefits, PO Box 295, Trenton, New Jersey, 08625.

<u>Teachers' Pension and Annuity Fund (TPAF)</u> - The Teachers' Pension and Annuity Fund was established as of January 1,1955, under the provisions of N.J.S.A. 18A:66 to provide coverage including post-retirements health care to substantially all full time certified teachers or professional staff of the public school systems in the State.

The Teachers' Pension and Annuity Fund is considered a cost-sharing multiple-employer plan with a special funding situation, as under current statute, all employer contributions are made by the State of New Jersey on behalf of the School and the systems other related non-contributing employers.

4 PENSION PLANS

Membership is mandatory for substantially all teachers or members of the professional staff certified by the State Board of Examiners, and employees of the Department of Education who have titles that are unclassified, professional and certified.

<u>Public Employees' Retirement System (PERS)</u> - The public Employees' Retirement Systems (PERS) was established as of January 1, 1955 under the provisions of N.J.S.A. 43:15A to provide coverage including post-retirement health care to substantially all full time employees of the State or any county municipality, School, or public agency provided the employee is not a member of another state-administered retirement system.

The public Employees' Retirement System is a cost-sharing multiple-employer plan. Membership is mandatory for substantially all full time employees of the State of New Jersey or any county, municipality, School, or public agency, provided the employee is not required to be a member of another state administered retirement system or other state or local jurisdiction.

<u>Defined Contribution Retirement Program (DCRP)</u> - The Defined Contribution Retirement Program (DCRP) was established under the provision of Chapter 92, P.L. 2007 and Chapter 103, P.L. 2007 to provide coverage to elected and certain appointed officials, effective July 1, 2007. Membership is mandatory for such individuals with vesting occurring after one year of membership.

4 PENSION PLANS

<u>Vesting and Benefit Provisions</u> - The vesting and benefit provisions for PERS are set by N.J.S.A 43:15a and 43:03B and N.J.S.A. 18A: for TPAF. All benefits vest after eight to ten years of service, except for medical benefits that vest after 25 years of service. Retirements benefits for age and service are available at age 55 and are generally determine to be 1/55 of the final average salary for each year of service credit as defined.

Final average salary equals the average salary for the final three years of service prior to retirement (or highest three years' compensation if other than the final three years). Members may seek early retirement after achieving 25 years of service credit or they may elect deferred retirement after achieving eight to ten years of service in which case benefits would begin the first day of the month after the member attains normal retirement age.

The TPAF and PERS provides for specified medical benefits for member who retire after achieving 25 years of qualified service, as defined, or under the disability provisions of the System.

Members are always fully vested for their own contributions and, after three years of service credit, become vested for 2% of related interest earned on the contributions. In the case of death before retirement, members' beneficiaries are entitled to full interest credited to the member's accounts.

<u>Significant Legislation</u> - Effective June 28, 2011, P.L. 2011, c. 78 enacted certain changes in the operations and benefit provisions of the TPAF and the PERS systems.

<u>Pension Plan Design Changes</u> - Effective June 28, 2011, P.L. 2011, c. 78, new members of TPAF and PERS, hired on or after June 28, 2011, will need 30 years of creditable service and have attained the age of 65 for receipt of the early retirement benefit without a reduction of 1/4 of 1% for receipt of the early retirement benefit without a reduction of 1/4 of 1% for each month that the member is under age 65. New members will be eligible for a service retirement benefit at age 65.

<u>Funding Changes</u> - Under the new legislation, the methodology for calculating the unfunded accrued liability payment portion of the employer's annual pension contribution to the PERS, and TPAF. The unfunded actuarial accrued liability (UAAL) will be amortized for each plan over an openended 30 year period and paid in level dollars. Beginning with the July 1, 2019 actuarial valuation (July 1, 2019 for PERS), the UAAL will be amortized over a closed 30 year period until the remaining period reaches 20, when the amortization period will revert to an open-ended 20 year period.

COLA Suspension

The payment of automatic cost-of-living adjustment to current and future retirees and beneficiaries are suspended until reactivated as permitted by this law.

4 PENSION PLANS

Contribution Requirements

The contribution policy is set by N.J.S.A. 43:15A and N.J.S.A. 18:66, and requires contributions by active members and contributing employers. Plan member and employer contributions may be amended by State of New Jersey legislation.

Effective June 28, 2011, P.L. 2001, c. 78 provides for increases in the employee contribution rates: from 5.5% to 6.5% plus an additional 1% phased-in over 7 years beginning in the first year, meaning after 12 months, after the law's effective date for TPAF and PERS.

Employers are required to contribute at an actuarially determined rate in both TPAF and PERS. The actuarially determined contribution includes funding for cost-of-living adjustments, non-contributory death benefits, and post-retirement medical premiums. Under current statute the School is a non-contributing employer of TPAF (i.e., the State of New Jersey makes the employer contribution on behalf of public school districts and Schools).

Annual Pension Costs (APC)

Per the requirements of GASB Statement No. 27 for the year ended June 30, 2011 for TPAF, which is a cost sharing plan with special funding situations, annual pension cost differs from the annual required contribution. For PERS, which is a cost sharing multi-employer defined benefit pension plan, the annual pension cost equals contributions made. TPAF employer contributions are made annually by the State of New Jersey to the pension system on behalf of the Board. PERS employer contributions are made annually by the Board to the pension system in accordance with Chapter 114, P.L. 1997. In the DCRP, which is a defined contribution plan, member contributions are matched by a 3% employer contribution.

The School's contribution to PERS for the year ended June 30, 2023 was \$194,207.

In accordance with N.J.S.A 18A:66-66 the School recorded as revenue for the year ended June 30, 2023 for the employer's share of social security contributions for TPAF members, as calculated on their base salaries in the amount of \$199,432. Also, the State paid \$1,039,774 into the TPAF pension representing on-behalf employer's portion of the TPAF Pension System Contributions, TPAF Post-Retirement Medical Benefits Contributions and TPAF Long Term Disability Insurance Premium Contributions for the School. These amounts have been included in the school wide financial statements and the fund financial statements as a revenue and expenditure in accordance with GASB No. 24.

5 PENSION PLANS – GASB 68 DISCLOSURES

Teachers' Pension and Annuity Fund (TPAF)

Summary of Significant Accounting Policies

For purposes of measuring the net pension liability, deferred outflows of resources and deferred inflows of resources related to pensions, and pension expense, information about the fiduciary net position of the Teachers' Pension and Annuity Fund (TPAF) and additions to/deductions from the TPAF's fiduciary net position have been determined on the same basis as they are reported by the TPAF.

For this purpose, benefit payments (including refunds of employee contributions) are recognized when due and payable in accordance with the benefit terms. Investments are reported at fair value.

Pension Liabilities, Pension Expense, and Deferred Outflows of Resources and Deferred Inflows of Resources Related to Pension

The employer contributions for the Charter School are legally required to be funded by the State in accordance with N.J.S.A 18:66-33. Therefore, the Charter School (employer) is considered to be in a special funding situation as defined by GASB Statement No. 68 and the State is treated as a non-employer contributing entity. Since the Charter School (employer) does not contribute directly to the plan (except for employer specific financed amounts), there is no net pension liability or deferred outflows or inflows to report in the financial statements of the Charter School. However, the state's portion of the net pension liability that was associated with the Charter School was \$9,775,010 as measured on June 30, 2022 and \$8,172,576 as measured on June 30, 2021.

For the year ended June 30, 2023, the Charter School recognized pension expense of \$263,073 and revenue of \$263,073 for support provided by the State. The measurement period for the pension expense and revenue reported in the Charter School's financial statements (A-2) at June 30, 2023 is based upon changes in the collective net pension liability with a measurement period of June 30, 2021 through June 30, 2022. Accordingly, the pension expense and the related revenue associated with the support provided by the State are based upon the changes in the collective net pension liability between July 1, 2021 and June 30, 2022.

Although the Charter School does not report net pension liability or deferred outflows or inflows related to the TPAF, the following schedule illustrates the collective net pension liability and deferred items and the State's portion of the net pension liability associated with the Charter School.

The collective amounts are the total of all New Jersey local governments participating in the TPAF plan.

5 PENSION PLANS – GASB 68 DISCLOSURES (continued)

| | June 30, 2022 | June 30, 2021 |
|--|------------------|------------------|
| Collective deferred outflows of resources | \$4,996,491,160 | \$6,356,228,800 |
| Collective deferred inflows of resources | \$19,532,696,776 | \$27,175,330,929 |
| Collective net pension liability (Non-employer - | | |
| State of New Jersey) | \$51,676,587,003 | \$48,165,991,182 |
| State's portion of the net pension liability that | | |
| was associated with the Charter School | \$9,775,010 | \$8,172,576 |
| State's portion of the net pension liability that | | |
| was associated with the Charter School as a | | |
| percentage of the collective net pension liability | .018946% | .017000% |

Actuarial Assumptions

The total pension liability for the June 30, 2022, measurement date was determined by an actuarial valuation as of July 1, 2021, which was rolled forward to June 30, 2022. This actuarial valuation used the following actuarial assumptions, applied to all periods in the measurement:

Inflation (Price): 2.75% Inflation (Wage): 3.25%

Salary Increases: 2.75 - 5.65% based on years of service

Investment Rate of Return: 7%

Pre-retirement mortality rates were based on the Pub-2010 Teachers Above-Median Income Employee mortality table with a 93.9% adjustment for males and 85.3% adjustment for females, and with future improvement from the base year of 2010 on a generational basis. Postretirement mortality rates were based on the Pub-2010 Teachers Above-Median Income Healthy Retiree mortality table with a 114.7% adjustment for males and 99.6% adjustment for females, and with future improvement from the base year of 2010 on a generational basis. Disability mortality rates were based on the Pub-2010 Non-Safety Disabled Retiree mortality table with a 106.3% adjustment for males and 100.3% adjustment for females, and with future improvement from the base year of 2010 on a generational basis. Mortality improvement is based on Scale MP-2021.

Long-Term Expected Rate of Return

In accordance with State statute, the long-term expected rate of return on plan investments (7% at June 30, 2022) is determined by the State Treasurer, after consultation with the Directors of the Division of Investments and Division of Pensions and Benefits. The long term expected of return was determined using a building block method in which best estimate ranges of expected future real rates of return (expected returns, net of pension plan investment expense and inflation) are developed for each major asset class.

5 PENSION PLANS – GASB 68 DISCLOSURES (continued)

These ranges are combined to produce the long-term expected rate of return by weighting the expected future real rates of return by the target asset allocation percentage and by adding expected inflation. Best estimates of arithmetic real rates of return for each major asset class included in TPAF's target asset allocation as of June 30, 2022, are summarized in the following table:

| | | Long Term |
|-----------------------------------|------------|----------------------|
| | Target | Expected Real |
| Asset Class | Allocation | Rate of Return |
| US equity | 27.00% | 8.12% |
| Non-U.S. developed markets equity | 13.50% | 8.38% |
| Emerging markets equity | 5.50% | 10.33% |
| Private equity | 13.00% | 11.80% |
| Real estate | 8.00% | 11.19% |
| Real assets | 3.00% | 7.60% |
| High yield | 4.00% | 4.95% |
| Private credit | 8.00% | 8.10% |
| Investment grade credit | 7.00% | 3.38% |
| Cash equivalents | 4.00% | 1.75% |
| U.S. Treasuries | 4.00% | 1.75% |
| Risk mitigation strategies | 3.00% | 4.91% |

Discount Rate

The discount rate used to measure the total pension liability was 7.00% as of June 30, 2022. The projection of cash flows used to determine the discount rate assumed that contributions from plan members will be made at the current member contribution rates and that contributions from employers will be based on 100% of the actuarially determined contributions for the State. Based on those assumptions, the plan's fiduciary net position was projected to be available to make all projected future benefit payments of current plan members. Therefore, the long-term expected rate of return on plan investments was applied to all projected benefit payments in determining the total pension liability.

Sensitivity of the of the Net Pension Liability to Changes in the Discount Rate

| | At Current | At 1% |
|------------------|----------------------|------------------|
| At 1% Decrease | Discount Rate | Increase |
| (6.00%) | (7.00%) | (8.00%) |
| | | |
| \$60,591,896,759 | \$51,676,587,003 | \$44,166,559,329 |

5 PENSION PLANS – GASB 68 DISCLOSURES (continued)

Pension Plan Fiduciary Net Position

Detailed information about the pension plan's fiduciary net position is available in the separately issued State of New Jersey Divisions of Pensions and Benefits financial report at: http://www.nj.gov/treasury/pensions/gasb-notices.shtml.

Public Employees' Retirement System (PERS)

Summary of Significant Accounting Policies

For purposes of measuring the net pension liability, deferred outflows of resources and deferred inflows of resources related to pensions, and pension expense, information about the fiduciary net position of the PERS and additions to/deductions from PERS fiduciary net position have been determined on the same basis as they are reported by PERS. For this purpose, benefit payments (including refunds of employee contributions) are recognized when due and payable in accordance with the benefit terms. Investments are reported at fair value.

Pension Liabilities, Pension Expense, and Deferred Outflows of Resources and Deferred Inflows of Resources Related to Pension

At June 30, 2023, the Charter School reported a liability of \$2,324,139 for its proportionate share of the net pension liability. The net pension liability was measured as of June 30, 2022, and the total pension liability was determined by an actuarial valuation as of July 1, 2021, which was rolled forward to June 30, 2022.

The Charter School's proportion of the net pension liability is based on the ratio of the contributions as an individual employer to total contributions to the PERS during the years ended June 30, 2022. At June 30, 2022, the Charter School's proportion was .015400%.

For the year ended June 30, 2023, the Charter School recognized pension expense of \$263,073. At June 30, 2023, the Charter School reported deferred outflows of resources and deferred inflows of resources related to PERS from the following sources:

5 <u>PENSION PLANS – GASB 68 DISCLOSURES (continued)</u>

| | Deferred Outflows of Resources | Deferred Inflows of Resources | |
|--|--------------------------------------|-------------------------------------|--|
| | | | |
| Differences between expected and actual | | | |
| experience | \$ 16,775 | \$ 14,793 | |
| Changes of assumptions | 7,201 | 348,016 | |
| Net difference between projected and actual | | | |
| earnings on pension plan investments | 96,194 | | |
| Changes in proportion and differences between | | | |
| Charter School contributions and proportionate | | | |
| share of contributions | 858,067 | | |
| Charter School contributions subsequent to the | | | |
| measurement date. | 194,207 | -0- | |
| Total | \$1,172,444 | \$362,809 | |

The Charter School reported \$194,207 as deferred outflows of resources related to pensions resulting from school Charter School contributions subsequent to the measurement date (i.e. for the school year ended June 30, 2023, the plan measurement date was June 30, 2022) will be recognized as a reduction of the net pension liability measured as of June 30, 2023.

Amounts reported as deferred outflows of resources and deferred inflows of resources related to pensions will be recognized in pension expense as follows:

| | Year Ended |
|--------|-------------|
| | June 30: |
| | |
| 2023 | (\$199,357) |
| 2024 | (101,565) |
| 2025 | (49,532) |
| 2026 | 108,059 |
| 2027 | (237) |
| Total: | (\$242,632) |
| | |

5 <u>PENSION PLANS – GASB 68 DISCLOSURES (continued)</u>

| | <u>June 30, 2022</u> | <u>June 30, 2021</u> |
|--|----------------------|----------------------|
| Collective deferred outflows of resources | \$1,660,772,008 | \$1,164,738,169 |
| Collective deferred inflows of resources | \$3,236,303,905 | \$8,339,123,762 |
| Collective net pension liability (Non-State-Local Group) | \$15,219,184,920 | \$11,972,782,878 |
| Charter School's proportion of net pension liability | \$2,324,139 | \$1,640,754 |
| Charter School's proportion percentage | .015400% | .0138500% |

Actuarial Assumptions

The collective total pension liability for the June 30, 2022 measurement date was determined by an actuarial valuation as of July 1, 2021, which was rolled forward to June 30, 2022. This actuarial valuation used the following actuarial assumptions:

Inflation rate:

Price 2.75% Wage 3.25%

Salary Increases:

Through 2026 2.75% – 6.55% - based on years of service

Investment Rate of Return: 7.00%

Pre-retirement mortality rates were based on the Pub-2010 General Below-Median Income Employee mortality table with an 82.2% adjustment for males and 101.4% adjustment for females, and with future improvement from the base year of 2010 on a generational basis. Post-retirement mortality rates were based on the Pub-2010 General Below-Median Income Healthy Retiree mortality table with a 91.4% adjustment for males and 99.7% adjustment for females, and with future improvement from the base year of 2010 on a generational basis. Disability retirement rates used to value disabled retirees were based on the Pub-2010 Non-Safety Disabled Retiree mortality table with a 127.7% adjustment for males and 117.2% adjustment for females, and with future improvement from the base year of 2010 on a generational basis. Mortality improvement is based on Scale MP-2021.

Sensitivity of the Charter School's Proportionate Share of the Net Pension Liability to Changes in the Discount Rate

The following presents the Charter School's proportionate share of the net pension liability measured as of June 30, 2022, calculated using the discount rate of 7.00%, as well as what the Charter School's proportionate share of the net pension liability would be if it were calculated using a discount rate that is one-percentage-point lower or one-percentage-point higher than the current rate:

5 PENSION PLANS – GASB 68 DISCLOSURES (continued)

| | 2022 | | |
|---|------------------------|--------------------------|------------------------|
| | Current | | |
| | 1% Decrease (6.00%) | Discount Rate (7.00%) | 1% Increase (8.00%) |
| Charter School's proportionate share of the | | | |
| net pension liability | \$2,672,760 | \$2,324,139 | \$1,975,518 |

Pension Plan Fiduciary Net Position

Detailed information about the pension plan's fiduciary net position is available in the separately issued State of New Jersey Divisions of Pensions and Benefits financial report at: http://www.nj.gov/treasury/pensions/gasb-notices.shtml.

Long-Term Expected Rate of Return

In accordance with State statute, the long-term expected rate of return on plan investments (7.00% at June 30, 2022) is determined by the State Treasurer, after consultation with the Directors of the Division of Investments and Division of Pensions and Benefits, the Board of Trustees and the actuaries. The long-term expected rate of return was determined using a building block method in which best-estimate ranges of expected future real rates of return (expected returns, net of pension plan investment expense and inflation) are developed for each major asset class. These ranges are combined to produce the long-term expected rate of return by weighting the expected future real rates of return by the target asset allocation percentage and by adding expected inflation.

Best estimates of arithmetic real rates of return for each major asset class included in PERS's target asset allocation as of June 30, 2022, are summarized in the following table:

| Asset Class | Target Allocation | Long Term Expected Real Rate of Return |
|-----------------------------------|----------------------|--|
| US equity | 27.00% | 8.12% |
| Non-U.S. developed markets equity | 13.50% | 8.38% |
| Emerging markets equity | 5.50% | 10.33% |
| Private equity | 13.00% | 11.80% |
| Real estate | 8.00% | 11.19% |
| Real assets | 3.00% | 7.60% |
| High yield | 4.00% | 4.95% |
| Private credit | 8.00% | 8.10% |
| Investment grade credit | 7.00% | 3.38% |
| Cash equivalents | 4.00% | 1.75% |
| U.S. Treasuries | 4.00% | 1.75% |
| Risk mitigation strategies | 3.00% | 4.91% |

5 PENSION PLANS – GASB 68 DISCLOSURES (continued)

Discount Rate

The discount rate used to measure the total pension liability was 7.00% as of June 30, 2022. The projection of cash flows used to determine the discount rate assumed that contributions from plan members will be made at the current member contribution rates and that contributions from employers and the nonemployer contributing entity will be based on 100% of the actuarially determined contributions for the State employer and 100% of actuarially determined contributions for the local employers. Based on those assumptions, the plan's fiduciary net position was projected to be available to make all projected future benefit payments of current plan members. Therefore, the long-term expected rate of return on plan investments was applied to all projected benefit payments to determine the total pension liability.

6 POST RETIREMENT MEDICAL BENEFITS

General Information about the OPEB Plan

State Health Benefit State Retired Employees Plan:

Pension and Other Postemployment Benefits (OPEB) Obligations in Fiscal Year 2022 the State funded the various defined benefit pension systems at 108 percent of the full actuarially determined contributions. Employer contributions to the pension plans are calculated per the requirements of the governing State statutes using generally accepted actuarial procedures and practices. The actuarial funding method used to determine the State's contribution is a matter of State law. Any change to the funding method requires the approval of the State Legislature and the Governor. The amount the State actually contributes to the pension plans may differ from the actuarially determined contributions of the pension plans because the State's contribution to the pension plans is subject to the appropriation of the State Legislature and actions by the Governor. GASB Statement No. 68, Accounting and Financial Reporting for Pensions, requires participating employers to recognize their proportionate share of the collective net pension liability. Under the new statement, the calculation of the pension liability was changed to a more conservative methodology and each employer was allocated a proportional share of the pension plans' net pension liability. The State's share of the net pension liability, based on a measurement date of June 30, 2021, which is required to be recorded on the financial statements, is \$75.1 billion. The Fiscal Year 2023 projected aggregate State contribution to the pension plans of \$6.8 billion represents 104 percent of the actuarially determined contribution. The State provides postretirement medical (PRM) benefits for certain State and other retired employees meeting the service credit eligibility requirements. In Fiscal Year 2022, the State paid PRM benefits for 161,238 State and local retirees. The State funds post-retirement medical benefits on a "pay-as-you-go" basis, which means that the State does not pre-fund, or otherwise establish a reserve or other pool of assets against the PRM expenses that the State may incur in future years. For Fiscal Year 2022, the State contributed \$1.9 billion to pay for "pay-as-you-go" PRM benefit costs incurred by covered populations, a slight increase from \$1.8 billion in Fiscal Year 2021. The State has appropriated \$2.1

6 POST RETIREMENT MEDICAL BENEFITS (continued)

billion in Fiscal Year 2023 as the State's contribution to fund increases in prescription drugs and medical claims costs. In accordance with the provisions of GASB Statement No. 75, Accounting and Financial Reporting for Postemployment Benefits Other Than Pensions, the State is required to quantify and disclose its obligations to pay Other Postemployment Benefits (OPEB) to retired plan members. This new standard supersedes the previously issued guidance, GASB Statement No. 45, Accounting and Financial Reporting for Postemployment Benefits Other Than Pensions, effective for Fiscal Year 2018. The 7 State is now required to accrue a liability in all instances where statutory language names the State as the legal obligor for benefit payments. The Fiscal Year 2022 State OPEB liability to provide these benefits is \$88.9 billion, a decrease of \$12.7 billion, or 12.5 percent from the \$101.6 billion liability recorded in Fiscal Year 2021. Additional information on Pensions and OPEB can be accessed on the Division of Pensions & Benefits Financial Reports webpage: https://www.state.nj.us/treasury/pensions/financial-reports.shtml.

Total OPEB Liability

The State, a nonemployer contributing entity, is the only entity that has a legal obligation to make employer contributions to OPEB for qualified retired PERS and TPAF participants. The LEA's proportionate share percentage determined under paragraphs 193 and 203 through 205 of GASBS No. 75 is zero percent. Accordingly, the LEA did not recognize any portion of the collective net OPEB liability on the Statement of Net Position. Accordingly, the following OPEB liability note information is reported at the State's level and is not specific to the board of trustees.

The total nonemployer OPEB liability does not include certain other postemployment benefit obligations that are provided by the local education employers. The reporting of these benefits are the responsibility of the individual local education employers.

Total Nonemployer OPEB Liability

The total nonemployer OPEB liability as of June 30, 2022 was determined by an actuarial valuation as of June 30, 2021, which was rolled forward to June 30, 2022. The actuarial assumptions vary for each plan member depending on the pension plan the member is enrolled in. This actuarial valuation used the following actuarial assumptions, applied to all periods in the measurement:

Preretirement mortality rates were based on the Pub-2010 Healthy "Teachers" (TPAF/ABP), "General" (PERS), and "Safety" (PFRS) classification headcount-weighted mortality table with fully generational mortality improvement projections from the central year using Scale MP -2021. Postretirement mortality rates were based on the Pub-2010 "General" classification headcount-weighted mortality table with fully generational mortality improvement projections from the central year using Scale MP -2021. Disability mortality was based on the Pub-2010 "General" classification headcount-weighted disabled mortality table with fully generational mortality improvement projections from the central year using Scale MP -2021 for current disables retirees. Future disabled retirees was based on the Pub-2010 "Safety" (PFRS), "General" (PERS), and

6 POST RETIREMENT MEDICAL BENEFITS (continued)

"Teachers" (TPAF/ABP) classification headcount-weighted disabled mortality table with fully generational mortality improvement projections from the central year using Scale MP -2021.

Total Nonemployer OPEB Liability: \$50,646,462,966

| | TPAF | PERS |
|-------------------|----------------------------------|-------------------------------------|
| Salary increases: | 2.75% to 4.25% based on years of | 2.75% to 6.55% based on years of |
| | service | service |

Actuarial assumptions used in the July 1, 2021 valuation were based on the results of the TPAF, PERS and PFRS experience studies prepared for July 1, 2018 to June 30, 2021.

Health Care Trend Assumptions

For pre-Medicare medical benefits, the trend rate is initially 6.25% and decreases to a 4.50% long - term trend rate after eight years. For post-65 medical benefits PPO, the trend is initially -1.99% in fiscal year 2023, increasing to 13.44% in fiscal year 2026 and decreases to 4.50% in fiscal year 2033. For HMO the trend is initially -3.54% in fiscal year 2023, increasing to 15.19% in fiscal year 2026 and decreases to 4.50% in fiscal year 2033. For prescription drug benefits, the initial trend rate is 8.00% and decreases to a 4.50% long-term trend rate after eight years. For the Medicare Part B reimbursement, the trend rate is 5.00%.

Discount rate

The discount rate used to measure the total OPEB liability was 3.54%. This represents the municipal bond return rate as chosen by the Division. The source is the Bond Buyer Go 20 -Bond Municipal Bond Index, which includes tax-exempt general obligation municipal bonds with an average rating of AA/Aa or higher. As the long-term rate of return is less than the municipal bond rate, it is not considered in the calculation of the discount rate, rather the discount rate is set at the municipal bond rate.

6 POST RETIREMENT MEDICAL BENEFITS (continued)

Changes in the Total OPEB Liability reported by the State of New Jersey:

| | Total OPEB Liability |
|---|----------------------|
| The State's Total OPEB Liability Balance at June 30, 2021 | \$60,007,650,970 |
| Changes for the year: | |
| Service Cost | 2,770,618,025 |
| Interest on the Total OPEB Liability | 1,342,187,139 |
| Changes in Benefit Terms | - |
| Differences Between Expected and Actual Experience | 1,399,476,059 |
| Changes of Assumptions | (13,586,368,097) |
| Gross Benefit Payments by the state | (1,329,476,059) |
| Contributions from Members | 42,374,929 |
| Net Changes | (9,361,188,004) |
| The State's Total OPEB Liability Balance at June 30, 2022 | \$50,646,462,966 |
| The State's Total OPEB Liability attributable to the Charter School | \$ 4,383,368 |

Sensitivity of the total OPEB liability to changes in the discount rate. The following presents the total OPEB liability of the State for school board retirees, as well as what the State's total OPEB liability for school board would be if it were calculated using a discount rate that is 1-percentage point lower or 1- percentage-point higher than the current discount rate:

| | June 30, 2021 | | |
|--|------------------|------------------|------------------|
| | At 1% Decrease | At Discount Rate | At 1% Increase |
| | 1.16% | 2.16% | 3.16% |
| Total OPEB Liability (School Retirees) | \$71,879,745,555 | \$60,007,650,970 | \$50,659,089,138 |
| | June 30, 2022 | | |
| | At 1% Decrease | At Discount Rate | At 1% Increase |
| | 2.54% | 3.54% | 4.54% |
| Total OPEB Liability (School Retirees) | \$59,529,589,697 | \$50,646,462,966 | \$43,527,080,995 |

Sensitivity of the total OPEB liability to changes in the healthcare cost trend rates. The following presents the total OPEB liability of the State, as well as what the State's total OPEB liability would be if it were calculated using healthcare cost trend rates that are 1-percentage-point lower or 1-percentage-point higher than the current healthcare cost trend rates:

6 POST RETIREMENT MEDICAL BENEFITS (continued)

| | June 30, 2021 | | |
|--|------------------|------------------|------------------|
| | | Health Care Cost | |
| | At 1% Decrease | Trend Rate | At 1% Increase |
| Total OPEB Liability (School Retirees) | \$48,576,388,471 | \$60,007,650,970 | \$75,358,991,782 |
| | June 30, 2022 | | |
| | | Health Care Cost | |
| | At 1% Decrease | Trend Rate | At 1% Increase |
| Total OPEB Liability (School Retirees) | \$41,862,397,291 | \$50,646,462,966 | \$62,184,866,635 |

OPEB Expense and Deferred Outflows of Resources and Deferred Inflows of Resources Related to OPEB

For the year ended June 30, 2022, the Charter School recognized OPEB expense and related revenue of \$929,402 determined by the State as the total OPEB liability for benefits provided through a defined benefit OPEB plan that is not administered through a trust that meets the criteria in paragraph 4 of GASBS No. 75 and in which there is a special funding situation.

In accordance with GASBS No. 75, the Charter School's proportionate share of school retirees OPEB is zero, and there is no recognition of the allocation of proportionate share of deferred outflows of resources and deferred inflows of resources. At June 30, 2022, the State reported deferred outflows of resources and deferred inflows of resources related to retired school employee's OPEB from the following sources:

| | Deferred Outflows of | Deferred Inflows of |
|---|----------------------------------|------------------------------------|
| Differences between expected and actual experience Changes of assumptions or other inputs | \$9,042,402,619 8,765,620,577 | \$15,462,950,679 17,237,289,230 |
| Total | \$17,808,023,196 | \$32,700,239,909 |

Amounts reported as deferred outflows of resources and deferred inflows of resources related to retired school employee's OPEB will be recognized in OPEB expense as follows:

6 POST RETIREMENT MEDICAL BENEFITS (continued)

| Fiscal Year | |
|-----------------|--------------------|
| Ending June 30, | Total |
| 2023 | (\$2,517,151,602) |
| 2024 | (\$2,517,151,602) |
| 2025 | (\$2,517,151,602) |
| 2026 | (\$2,175,449,761) |
| 2027 | (1,243,951,140) |
| Thereafter | (3,921,361,006) |
| | (\$14,892,216,713) |
| | |

7 ECONOMIC DEPENDENCY / CONCENTRATION

The Charter School receives a substantial amount of its support from federal, state governments and private donors. A significant reduction in the level of support, if it were to occur, could have an effect on the Charter School's programs and activities.

The Charter School participates in a number of federal and state programs that are fully or partially funded by grants received from other governmental units. Expenditures financed by grants are subject to audit by the appropriate grantor government.

8 CONTINGENT LIABILITIES

If expenditures are disallowed due to noncompliance with grant program regulations, the Charter School may be required to reimburse the grantor government. As of June 30, 2023, significant amounts of grant expenditures have not been audited by the various grantor agencies but the Charter School believes that disallowed expenditures, if any, based on subsequent audits will not have a material effect on any of the individual governmental funds or the overall financial position of the Charter School.

The Charter School's attorney's letter advises that there is no litigation, pending litigation claims, contingent liabilities, unasserted claims for assessments or statutory violations which involved the Charter School and which might materially affect the Charter School's financial position.

9 RISK MANAGEMENT

The Charter School is exposed to various risks of loss related to torts; theft of, damage to, and destruction of assets; errors and omissions; injuries to employees; and natural disasters.

Property and Liability Insurance - The Charter School maintains commercial insurance coverage for property, liability and surety bonds. A complete schedule of insurance coverage can be found in the Statistical Section (UNAUDITED) of this Annual Comprehensive Financial Report.

9 RISK MANAGEMENT (continued)

New Jersey Unemployment Compensation Insurance - The Charter School has elected to fund its New Jersey Unemployment Compensation under the "Contributory Method". Under this plan, the Charter School is required to remit employee withholdings to the State on a quarterly basis. All of the Charter School's claims are paid by the State.

10 **RECEIVABLES**

Receivables as of June 30, 2023 consisted of accounts, intergovernmental, grants and miscellaneous. All receivables are considered collectible in full.

A summary of the principal items of intergovernmental and enterprise fund receivables are as follows:

| | | Special | | |
|-------------------|------------------|-----------------|--------------------|------------------|
| | General Fund | Revenue Fund | Enterprise Fund | Total |
| | | | | |
| Receivables: | | | | |
| Accounts | <u>\$138,173</u> | <u>\$6,660</u> | <u>\$86,336</u> | <u>\$231,169</u> |
| Gross Receivables | <u>\$138,173</u> | <u>\$6,660</u> | <u>\$86,336</u> | <u>\$231,169</u> |

11 CAPITAL ASSETS

The following schedule is a summarization of the governmental activities changes in capital assets for the year ended June 30, 2023.

| | eginning Balance ly 1, 2022 | Ju Ne | Year Ending ne 30, 2023 : Additions Deletions) | Ending Balance ne 30, 2023 |
|---|-----------------------------------|----------|---|----------------------------------|
| Governmental Activities | | | | |
| Capital Assets, being depreciated: | | | | |
| Leasehold Improvements | \$ 43,438 | \$ | 2,238,304 | \$ 2,281,742 |
| Equipment | 826,401 | | 89,672 | 916,073 |
| Total capital assets being depreciated | \$ 869,839 | \$ | 2,327,976 | \$ 3,197,815 |
| Less accumulated depreciation for: | | | | |
| Equipment | \$ (244,648) | \$ | (57,822) | \$ 302,470 |
| Leasehold Improvements | (43,438) | | (56,170) | (99,608) |
| Total accumulated depreciation / amortization | \$ (288,086) | \$ | (113,992) | \$ (402,078) |
| Total Capital Assets - net | \$ 581,753 | \$ | 2,213,984 | \$ 2,795,737 |

Depeciation expense of \$113,992 was charged to an unallocated function.

12. SUBSEQUENT EVENTS

The Charter School has evaluated subsequent events occurring after the financial statement date through February 7, 2024 which is the date the financial statements were available to be issued. Based upon this evaluation, the Charter School has determined that no subsequent events needed to be disclosed.

13. RECONCILIATION OF GOVERNMENT-WIDE AND FUND FINANCIAL STATEMENTS

Explanation of Certain Differences Between the Governmental Fund Balance Sheet (B-1) and the Government-wide Statement of Net Position (A-1).

The governmental fund balance sheet includes reconciliation between fund balance - total governmental funds and net position - governmental activities as reported in the Government-wide statement of net position.

One element of that reconciliation explains that long-term liabilities, including deferred pension liability are not due and payable in the current period and therefore are not reported in the funds. The reconciliation is as follows:

| Fund balance per B-1 – Governmental – as of June 30, 2023 | \$ 1,358,581 |
|--|--------------|
| Right-to-Use assets used in governmental activities are not financial | 34,821,756 |
| resources and therefore are not reported in the funds. The cost of the | |
| assets is less the accumulated amortization | |
| Lease liabilities used in governmental activities are not financial | (36,384,740) |
| resourced and therefore are not reported in the funds | |
| Cost of capital assets, net accumulated depreciation / amortization | 2,795,737 |
| Compensated Absences | (210,000) |
| Pension deferred outflows | 1,172,444 |
| Pension deferred inflows | (362,809) |
| Deferred pension liability | (2,324,139) |
| Net position – Governmental – (per A-1) as of June 30, 2023 | \$866,830 |

14. FUND BALANCES

RESTRICTED

As stated in note 1, the restricted fund balance classification includes amounts that are restricted to specific purposes. Such restrictions, or constraints, are placed on the use of resources by either of the following: (1) externally imposed by creditors, granters, contributors, or laws or regulations of other governments; or (2) imposed by law through constitutional provisions or enabling legislation. Specific restrictions of the Charter School's fund balance are summarized as follows:

14. FUND BALANCES (continued)

<u>Charter School Escrow Reserve</u> - In accordance with the New Jersey Charter School agreement, the Charter School has established an escrow that is restricted for the possible costs associated with the dissolution of the Charter School. As of June 30. 2023, the balance of the escrow is \$25,000.

<u>Student Activities</u> – This restriction was created in accordance with NJAC 6A:23A-16.12 to represent the accumulation of funds derived from athletic events and other student organizations reserved for the payment of student group activities. At June 30, 2023 the amounted restricted for student group activities was \$45,086.

15. <u>EDUCATIONAL MANAGEMENT AGREEMENT WITH JACK AND JILL EDUCATIONAL CONSULTING – (RELATED PARTY)</u>

Effective September 20, 2020, the School entered into an Educational Management Agreement with Jack and Jill Educational Consulting, a related party, a New Jersey non-profit organization for a term of approximately five years. Each Academic year the school will a yearly ("CMO fee") equal to 10% of the School's Program Revenues as defined in the contract. Amounts paid during the year under the contract will also permit the School to retain an additional \$100,000 in General Fund Balance as compared to the Fund balance as set forth in its approved budget for the immediately preceding fiscal year. The CMO fee for the fiscal year ended June 30, 2023 amounted to \$1,301,193. A total of \$382,629 is due to Jack and Jill Educational Consulting at June 30, 2023 and is reflected as a Payable in the General Fund.

16. SUBLEASE RENTAL AGREEMENT WITH JACK AND JILL EDUCATIONAL CONSULTING (RELATED PARTY)

The Charter School leases its premises under the terms of non-cancelable leases from Jack and Jill Educational Consulting, LLC through the Charter School's current charter. Certain leases are automatically extended upon the charger renewal and can be extended through various dates through June 30, 2069. Interest expense on the leases was \$1,716,050 for the year ended June 30, 2023, which is reflected as lease interest expense in the accompanying budgetary comparison schedule – general fund (exhibit C-1). The net value of the right-to-use lease assets and lease liabilities was (\$791,739) as of June 30, 2023, which was calculated using a discount rate of 6% (the School's estimated incremental borrowing rate as of July 1, 2022). Amortization of the related right-to-use lease assets was \$773,821 for the year ended June 30, 2023. Total amount paid under the terms of these leases to Jack and Jill Educational Consulting amounted to \$2,162,926 for the year ended June 30, 2023. This amount is allocated to the General, Special Revenue and Enterprise funds.

Future minimum payments due under these agreements and future amortization are as follows:

16. <u>SUBLEASE AGREEMENT WITH JACK AND JILL EDUCATIONAL CONSULTING (RELATED PARTY)</u> (continued)

JOHN P. HOLLAND CHARTER SCHOOL Long Term Lease Schedule June 30, 2023

| Fiscal Year | Principal | Interest | Amortization | | |
|-------------|--------------|--------------|--------------|--|--|
| | | | _ | | |
| 2024 - 2069 | \$36,384,740 | \$65,259,187 | \$34,821,756 | | |

In addition, the school is a guarantor on a promissory note dated October 17, 2022 in the amount of \$13,000,000 for Jack and Jill Educational Consulting with Lakeland Bank. This loan was made to refinance an existing loan made by Building Hope to Jack and Jill Educational Consulting to cover costs of the construction of school improvements at 5 Garret Mountain Plaza, Woodland Park, NJ.

The loan is a 10 year term loan maturing October 17, 2032. The interest rate is a fixed rate at 5.65% per annum for the first five years and then converts to a rate as specified in the Promissory Note. The School is also required to maintain certain financial covenants which are calculated combined with Jack & Jill Educational Consulting.

17. <u>BUILDING IMPROVEMENTS REIMBURSED TO JACK AND JILL EDUCATIONAL CONSULTING</u> (RELATED PARTY)

The School reimbursed Jack and Jill Educational Consulting \$2,225,607 for construction and improvements costs made to the school building for the year ended June 30, 2023. These are reflected in the General and Special Revenue Funds.

18. <u>INTERFUND RECEIVABLES AND PAYABLES</u>

Interfunds - The composition of interfund balances as of June 30, 2023 is as follows:

| Fund | Interfunds Receivable | Interfunds Payable |
|-------------------|--------------------------|-----------------------|
| Governmental Fund | \$138,972 | |
| Proprietary Fund | | (\$86,336) |
| Other Funds | | (\$52,636) |
| Total | \$138,972 | (\$138,972) |

REQUIRED SUPPLEMENTARY INFORMATION PART II



JOHN P. HOLLAND CHARTER SCHOOL Budgetary Comparison Schedule General Fund

For the Fiscal Year Ended June 30, 2023

| | | Original Budget | Budget Transfers | | Final Budget | Actual | | Variance Final to Actual | |
|---|----|--------------------|---------------------|-----------|-----------------|-----------------|----|-----------------------------|--|
| REVENUES: | | | | | | | | | |
| Local Sources: | | | | | | | | | |
| State / Local Share | \$ | 9,541,822 | \$ | 415,053 | \$ 9,956,875 | \$ 9,956,874 | \$ | 1 | |
| Miscellaneous | | 5,323 | | 100,000 | 105,323 | 110,255 | | (4,932) | |
| Total - Local Sources | | 9,547,145 | | 515,053 | 10,062,198 | 10,067,129 | | (4,931) | |
| Special Education | - | 230,994 | | 123,974 | 354,968 | 354,968 | | - | |
| Security Aid | | 339,058 | | 11,371 | 350,429 | 350,429 | | - | |
| TPAF Pension (On-Behalf - Non-Budgeted) | | | | | | 822,877 | | (822,877) | |
| TPAF Post Retirement Medical (On-Behalf - Non-Budgeted) | | - | | | - | 216,168 | | (216,168) | |
| TPAF . LTD (On-Behalf - Non-Budgeted) | | | | | | 729 | | (729) | |
| TPAF Social Security (Reimbursed - Non-Budgeted) | | | | | | 199,432 | | (199,432) | |
| Total State Sources | | 570,052 | | 135,345 | 705,397 | 1,944,603 | | (1,239,206) | |
| Total - Federal Sources | | | | | | | | | |
| Total Revenues | | 10,117,197 | | 650,398 | 10,767,595 | 12,011,732 | | (1,244,137) | |
| EXPENDITURES: | | | | | | | | | |
| Current Expense: | | | | | | | | | |
| Regular Programs - Instruction | | | | | | | | | |
| Teachers Salary | | 2,065,400 | | 154,489 | 2,219,889 | 2,219,889 | \$ | - | |
| Other Salaries | | 1,055,000 | | (313,796) | 741,204 | 699,299 | | 41,905 | |
| Prof/Tech Services | | 232,101 | | 288,692 | 520,793 | 520,597 | | 196 | |
| Other Purchased Services (400-500 series) | | 120,000 | | (78,413) | 41,587 | 40,276 | | 1,311 | |
| General Supplies | | 103,000 | | (78,030) | 24,970 | 24,970 | | - | |
| Textbooks | | 85,000 | | (84,143) | 857 | 857 | | - | |
| Other Objects | | 8,000 | | (177) | 7,823 | 7,823 | | | |
| TOTAL REGULAR PROGRAMS - INSTRUCTION | | 3,668,501 | | (111,378) | 3,557,123 | 3,513,711 | | 43,412 | |

JOHN P. HOLLAND CHARTER SCHOOL Budgetary Comparison Schedule General Fund For the Fiscal Year Ended June 30, 2023

| | Original Budget | Budget Transfers | Final Budget | Actual | Variance Final to Actual |
|--|--------------------|---------------------|-----------------|------------|---------------------------------------|
| | | | | 7.000 | |
| Support Services - General Administrative | | | | | |
| Salaries of Administative Salaries | 1,196,598 | (738,623) | 457,975 | 457,975 | - |
| Salaries of Secretarial and Clerical Assistants | 209,500 | (20,041) | 189,459 | 189,459 | - |
| Cost of Benefits | 1,320,801 | (126,072) | 1,194,729 | 1,194,729 | - |
| Consultants | 50,000 | 17,435 | 67,435 | 67,435 | - |
| Other Purchased Services (400-500 series) | 500,958 | 615,643 | 1,116,601 | 1,080,357 | 36,244 |
| Communications/Telephone | 40,000 | (20,253) | 19,747 | 19,747 | - |
| Supplies and Materials | 3,000 | 3,859 | 6,859 | 6,859 | - |
| Other Objects | 20,000 | 49,360 | 69,360 | 69,360 | - |
| • | 3,340,857 | (218,692) | 3,122,165 | 3,085,921 | 36,244 |
| Support Services - School Admin/Operation Plant Services | | | | | · · · · · · · · · · · · · · · · · · · |
| Salaries | 430,500 | 64,284 | 494,784 | 494,784 | - |
| Purchased Professional and Technical Services | - | - | - | - | - |
| Other Purchased Services | 75,600 | 376,726 | 452,326 | 452,326 | - |
| Rental of Land and Building- other than Lease Purchase Agi | - | 17,727 | 17,727 | 17,727 | - |
| Insurance | 105,000 | 74,123 | 179,123 | 179,123 | - |
| General Supplies | 25,000 | 7,515 | 32,515 | 32,515 | - |
| Transportation- Trips | 1,500 | 3,868 | 5,368 | 5,368 | - |
| Lease Interest Expense | 2,135,239 | (291,255) | 1,843,984 | 1,843,984 | - |
| Principal Payments on Lease | - | 2,576 | 2,576 | 2,576 | - |
| Energy (Energy and Electricity) | 85,000 | 148,891 | 233,891 | 233,891 | - |
| Other Objects | - | - | - | - | - |
| Total Undist. Expend Other Oper. & Maint. Of Plant | 2,857,839 | 404,455 | 3,262,294 | 3,262,294 | - |
| Food Service | | | | | |
| Other Purchased Services | - | - | - | - | |
| Total Food Services | | | - | - | - |
| On-behalf TPAF Pension Contributions (non-budgeted) | | | | 822,877 | (822,877) |
| On-behalf TPAF Medical Contributions (non-budgeted) | | | | 216,168 | (216,168) |
| On-behalf - LTD Contribution (non-budgeted) | | | | 729 | (729) |
| Reimbursed TPAF Social Security Contributions (non-budgeted) | | | | 199,432 | (199,432) |
| TOTAL ON-BEHALF CONTRIBUTIONS | | - | - | 1,239,206 | (1,239,206) |
| TOTAL UNDISTRIBUTED EXPENDITURES | | | | | |
| | 6,198,696 | 185,763 | 6,384,459 | 7,587,421 | (1,202,962) |
| TOTAL GENERAL CURRENT EXPENSE | 9,867,197 | 74,385 | 9,941,582 | 11,101,132 | (1,159,550) |

JOHN P. HOLLAND CHARTER SCHOOL Budgetary Comparison Schedule General Fund For the Fiscal Year Ended June 30, 2023

| | Original Budget | Budget Transfers | Final Budget | Actual | Variance Final to Actual |
|--|--------------------|---------------------|-----------------|----------------|-----------------------------|
| CAPITAL OUTLAY | | | | | |
| Equipment | | | | | |
| Regular Programs - Instruction: | | | | | |
| Instructional Equipment | = | 89,672 | 89,672 | 89,672 | - |
| Non-Instructional Equipment | | - | - | - | - |
| Building Improvements | | 586,341 | 586,341 | 579,385 | 6,956 |
| Total Equipment | | 676,013 | 676,013 | 669,057 | 6,956 |
| | | | | | |
| TOTAL EXPENDITURES- GENERAL FUND | 9,867,197 | 750,398 | 10,617,595 | 11,770,189 | (1,152,594) |
| Excess (Deficiency) of Revenues | | | | | |
| Over (Under) Expenditures | 250,000 | 100,000 | 350,000 | 241,543 | (91,543) |
| Other Financing Sources: | | | | | |
| Operating Transfer In: | (250,000) | 100,000 | (150,000) | - | (150,000) |
| Total Other Financing Sources: | (250,000) | 100,000 | (150,000) | - | (150,000) |
| | | | | | _ |
| Excess (Deficiency) of Revenues and Other Financing Sources | | | | | |
| Over (Under) Expenditures and Other Financing Sources (Uses) | - | - | - | 241,543 | (241,543) |
| Fund Balance, July 1, 2022 | _ | <u>-</u> | 1,071,952 | - 1,071,952 | |
| Fund Balance, June 30, 2023 | \$ - | Ś - | \$ 1,071,952 | \$ 1,313,495 | \$ (241,543) |
| · · · · · · · · · · · · · · · · · · · | | | | ,, | , (= :=/= :0) |

JOHN P. HOLLAND CHARTER SCHOOL Budgetary Comparison Schedule Special Revenue Fund For the Fiscal Year Ended June 30, 2023

Exhibit C-2 Page 1

Variance

| | | | | | variance |
|--|---------------------|-----------|--------------------|------------------------|-----------------|
| REVENUES: | Budget | Transfers | Budget | Actual | Final to Actual |
| Local Sources | \$ 14,476 | | \$ 14,476 | \$ 14,476 | |
| | \$ 14,476 45,086 | | 3 14,476 45,086 | \$ 14,476 45,086 | |
| Student Activity State Sources | · | | 1,316,786 | 1,316,786 | |
| Federal Sources | 1,316,786 | | | | |
| Total Revenues | 3,458,334 | | 3,458,334 | 3,458,334 4,834,682 | |
| EXPENDITURES: | 4,834,682 | | 4,834,682 | 4,634,062 | · |
| Instruction | | | | | |
| | 072 122 | | 072 122 | 072 122 | |
| Salaries of Teachers | 973,133 | | 973,133 | 973,133 | |
| Other Salaries for Instruction Purchased Professional and Technical Services | 201,200 | | 201,200 | 201,200 | |
| | 572,003 | | 572,003 | 572,003 | |
| Other Purchased Services (400-500 series) | 11,212 | | 11,212 | 11,212 | |
| Textbooks | 240 520 | | 240 520 | 240 520 | |
| General Supplies | 318,520 | | 318,520 | 318,520 | |
| Rent | - | | - | - | |
| Support Services | 21,062 | | 21,062 | 21,062 | |
| Personal Services- Employee Benefits | 409,239 | | 409,239 | 409,239 | |
| Instructional Equipment | - | | - | - | |
| Equipment- Non instructional | - | | - | - | |
| Miscellaneous Expense | | | | | · |
| Total Instruction | 2,506,369 | | 2,506,369 | 2,506,369 | · |
| Support Services | | | | | |
| Salaries of Supervisor of Instruction | 158,450 | | 158,450 | 158,450 | |
| Salaries of Program Directors | 145,900 | | 145,900 | 145,900 | |
| Salaries of Other Professional Staff | 76,200 | | 76,200 | 76,200 | |
| Salaries of Secretaries & Clerical Assistants | 73,100 | | 73,100 | 73,100 | |
| Other Salaries | - | | - | - | |
| Personal Services - Employee Benefits | - | | - | - | |
| Purchased Professional - Educational Services | - | | - | - | |
| Other Purchased Professional Services | | | | | |
| Rentals | 87,052 | | 87,052 | 87,052 | |
| Supplies | - | | - | - | |
| Student Activity | - | | - | - | |
| Cleaning, Repairs, and Maintenance Sev | 80,139 | | 80,139 | 80,139 | |
| Family Liason | - | | - | - | |
| Communication | | | | | |
| Scholarships | | | | | |
| Tuition | | | | | |
| Travel | - | | - | - | |
| Capital Improvements | 1,646,222 | | 1,646,222 | 1,646,222 | |
| Instructional Equipment | 16,164 | | 16,164 | 16,164 | · |
| Total Support Services | 2,283,227 | | 2,283,227 | 2,283,227 | |

JOHN P. HOLLAND CHARTER SCHOOL Budgetary Comparison Schedule Special Revenue Fund For the Fiscal Year Ended June 30, 2023

| | Original Budget | Budget Transfers | Final Budget | Actual | Variance Final to Actual |
|---|--------------------|---------------------|-----------------|-----------|-----------------------------|
| Buildings Improvements | | | | | |
| Instructional Equipment | | | | | |
| Noninstructional Equipment | | | | | . <u></u> |
| Total Facilities Acquisition and Construction Services | | | | | · |
| Transfer to Charter School | | | | | |
| Total Expenditures | 4,789,596 | | 4,789,596 | 4,789,596 | |
| Other Financing Sources (Uses) Transfer in from General Fund Transfer Out to Whole School Reform (General Fund) | | | | | |
| Total Other Financing Sources (Uses) | | | | | |
| Total Outflows | | | | | |
| Excess (Deficiency) of Revenues Over (Under) Expenditures and Other Financing Sources (Uses) | \$ 45,086 | | \$ 45,086 | \$ 45,086 | · |
| - · · · | | | | | |

NOTES TO REQUIRED SUPPLEMENTARY INFORMATION

JOHN P. HOLLAND CHARTER SCHOOL Required Supplementary Information Budgetary Comparison Schedule Note to RSI For the Fiscal Year Ended June 30, 2023

Note A - Explanation of Differences between Budgetary Inflows and Outflows and GAAP Revenues and Expenditures

The general fund budget and the special revenue budget basis are GAAP, therefore no reconciliation is required.

JOHN P. HOLLAND CHARTER SCHOOL SCHEDULE OF CHARTER SCHOOL CONTRIBUTIONS - PERS FOR THE FISCAL YEARS ENDED JUNE 30* (Unaudited)

Public Employees' Retirement System (PERS)

| | <u>2022</u> | <u>2021</u> | <u>2020</u> | <u>2019</u> | <u>2018</u> | <u>2017</u> | <u>2016</u> | <u>2015</u> | <u>2014</u> |
|--|-------------|-------------|-------------|-------------|---------------|---------------|---------------|---------------|---------------|
| Charter School Proportion of the net pension liability (asset) | .015400% | .01385% | .011834% | .011515% | 0.0059286587% | 0.0047600738% | 0.0060741634% | 0.0050281960% | 0.0331813997% |
| Charter School Proportionate share of the net pension liability (asset) | 2,324,139 | 1,640,754 | 1,929,935 | 2,074,828 | 1,167,323 | 1,108,069 | 1,798,993 | 1,128,729 | 595,645 |
| Charter School Covered employee payroll | 1,364,407 | 1,005,606 | 962,431 | 962,431 | 1,367,764 | 344,228 | 424,104 | 342,936 | 233,472 |
| Charter School Proportionate share of the net pension liability (asset) as a | | | | | | | | | |
| percentage of its covered-employee payroll | 170.39% | 163.2% | 200.5% | 215.6% | 85.35% | 321.90% | 424.19% | 329.14% | 255.12% |
| Plan fiduciary net position as a percentage of the total pension liability | 58.7% | 61.3% | 49.8% | 46.3% | 53.60% | 48.10% | 40.14% | 47.93% | 52.08% |

^{*}Until a full ten year trend is compiled, information will be presented for those years for which the information is available.

JOHN P. HOLLAND CHARTER SCHOOL SCHEDULE OF CHARTER SCHOOL CONTRIBUTIONS - PERS FOR THE FISCAL YEARS ENDED JUNE 30* (Unaudited)

Public Employees' Retirement System (PERS)

| | <u>2022</u> | <u>2021</u> | <u>2020</u> | <u>2019</u> | <u>2018</u> | <u>2017</u> | <u>2016</u> | <u>2015</u> | <u>2014</u> | <u>2013</u> |
|--|-------------|-------------|-------------|-------------|-------------|-------------|-------------|-------------|-------------|-------------|
| Contractually required contribution | \$194,207 | \$162,201 | \$129,466 | \$112,107 | \$113,606 | \$58,971 | \$44,097 | \$53,962 | \$43,229 | \$26,227 |
| Contributions in relation to the contractually required contribution | (\$194,207) | (\$162,201) | (\$129,466) | (\$112,107) | (\$113,606) | (\$58,971) | (\$44,097) | (\$53,962) | (\$43,229) | (\$26,227) |
| Contribution deficiency (excess) | \$0 | \$0 | \$0 | \$0 | \$0 | \$0 | \$0 | \$0 | \$0 | \$0 |
| Charter School Covered employee payroll | \$1,364,407 | \$1,640,754 | \$962,431 | \$962,431 | \$872,683 | \$635,749 | \$632,121 | \$329,780 | \$386,198 | \$287,433 |
| Contributions as a percentage of covered employee payroll | 14.24% | 9.87% | 13.45% | 11.6% | 13.02% | 9.28% | 6.98% | 16.36% | 11.19% | 9.12% |

^{*}Until a full ten year trend is compiled, information will be presented for those years for which the information is available.

JOHN P. HOLLAND CHARTER SCHOOL SCHEDULE OF THE CHARTER SCHOOL PROPORTIONATE SHARE OF NET PENSION LIABILITY - TPAF FOR THE FISCAL YEARS ENDED JUNE 30 (Unaudited)

Teachers' Pension and Annuity Fund (TPAF)

| | <u>2022</u> | <u>2021</u> | <u>2020</u> | <u>2019</u> | <u>2018</u> | <u>2017</u> | <u>2016</u> | <u>2015</u> |
|---|----------------------------|----------------------------|------------------|----------------------------|----------------------------|----------------------------|-------------------|----------------------------|
| Charter School Proportion of the net pension liability (asset)** Charter School Proportionate share of the net pension liability (asset)** State's proportionate share of the net pension liability | N/A N/A | N/A N/A | N/A N/A | N/A N/A | N/A N/A | N/A N/A | N/A N/A | N/A N/A |
| (asset) associated with the Charter School Total | \$9,775,010 \$9,775,010 | \$8,172,576 \$8,172,576 | \$9,698,784 | \$7,016,671 \$7,016,671 | \$7,492,353 \$7,492,353 | \$6,537,921 \$6,537,921 | \$8,778,062 | \$4,449,018 \$4,449,018 |
| Charter School Covered employee payroll | \$2,257,776 | \$2,231,683 | \$1,988,791 | \$1,988,791 | \$1,367,764 | \$1,366,952 | \$1,136,420 | \$1,362,080 |
| Charter School Proportionate share of the net pension liability (asset) as a percentage of its covered-employee payroll Plan fiduciary net position as a percentage of the total pension liability | 433.1% 32.29% | 366.2% 35.52% | 487.7% 24.60% | 352.8% 26.95% | 547.78% 26.49% | 478.28% 25.41% | 772.43% 22.33% | 326.63% 28.71% |

^{**}NOTE: TPAF is a special funding situation as defined by GASB Statement No. 68 in which the State of New Jersey is 100% responsible (employer) for contributions to the plan. Since the charter school does not contribute directly to liability to report in the financial the plan there is no net pension statements of the charter school.

JOHN P. HOLLAND CHARTER SCHOOL REQUIRED SUPPLEMENTARY INFORMATION SCHEDULE OF DISTRICT'S PROPORTIONATE SHARE OF NET PENSION LIABILITY AND SCHEDULE OF DISTRICT CONTRIBUTIONS NOTES TO REQUIRED SUPPLEMENTARY INFORMATION FOR THE FISCAL YEAR ENDED JUNE 30, 2023

Change of Benefit Terms: None

Change of Assumptions: Assumptions used in calculating the net pension liability and statutorily

required employer contribution are presented in the notes to the

financial statements.

JOHN P. HOLLAND CHARTER SCHOOL REQUIRED SUPPLEMENTARY INFORMATION SCHEDULE OF CHANGES IN THE DISTRICT'S PROPORTIONATE SHARE OF THE OPEB LIABILITY AND SCHEDULE OF DISTRICT PROPORTIONATE SHARE OF THE OPEB LIABILITY NOTES TO REQUIRED SUPPLEMENTARY INFORMATION FOR THE FISCAL YEAR ENDED JUNE 30, 2023

Change of Benefit Terms: None

Change of Assumptions: Assumptions used in calculating the OPEB liability are presented in

the notes to the financial statements.

JOHN P. HOLLAND CHARTER SCHOOL REQUIRED SUPPLEMENTARY INFORMATION SCHEDULE OF CHANGES IN THE CHARTER SCHOOL'S PROPORTIONATE SHARE OF **TOTAL OPEB LIABILITY** (UNAUDITED)

Postemployment Health Benefit Plan

| | <u>2022</u> | <u>2021</u> | <u>2020</u> | <u>2019</u> | <u>2018</u> | <u>2017</u> |
|---|-------------------|-------------------|------------------|-------------------|-------------------|-------------------|
| The State of New Jersey's Total OPEB Liability | | | | | | |
| Service Cost | \$2,770,618,025 | \$3,217,874,264 | \$1,790,973,822 | \$1,734,404,850 | \$1,984,642,729 | \$2,391,878,884 |
| Interest | 1,342,187,139 | 1,556,661,679 | 1,503,341,357 | 1,827,787,206 | 1,970,236,232 | 1,699,441,736 |
| Difference Between Expected and Actual Experience | 1,399,200,736 | 11,449,632,500 | 11,544,750,637 | (7,323,140,818) | (5,002,065,740) | |
| Benefit Payment | (1,329,476,059) | 59,202,105 | (1,180,515,618) | (1,280,958,373) | (1,232,987,247) | (1,242,412,566) |
| Contributions from Members | 42,650,252 | | 35,781,384 | 37,971,171 | 42,614,005 | 45,748,749 |
| Changes of Assumptions or other inputs | (13,586,368,097) | (1,186,417,186) | 12,386,549,981 | 622,184,027 | (5,291,448,855) | (7,086,599,129) |
| Net change in total OPEB liability | (\$9,361,188,004) | (\$7,802,311,638) | \$26,080,881,563 | (\$4,381,751,937) | (\$7,529,008,876) | (\$4,191,942,326) |
| Total OPEB Liability - Beginning | \$60,007,650,970 | \$67,809,962,608 | \$41,729,081,045 | \$46,110,832,982 | \$53,639,841,858 | \$57,831,784,184 |
| Total OPEB Liability - Ending | \$50,646,462,966 | \$60,007,650,970 | \$67,809,962,608 | \$41,729,081,045 | \$46,110,832,982 | 53,639,841,858 |
| The State of New Jersey's total OPEB liability** | \$50,646,462,966 | \$60,007,650,970 | \$67,809,962,608 | \$41,729,081,045 | \$46,110,832,982 | \$53,639,841,858 |
| The State of New Jersey's OPEB liability attributable to the Charter School | \$4,383,368 | \$5,276,375 | \$4,994,785 | \$884,529 | \$417,193 | \$0 |
| The Charter School's proportionate share of the total OPEB liability | 0 | 0 | 0 | 0 | 0 | 0 |
| Charter School's covered employee payroll | 3,622,183 | \$4,460,787 | \$2,951,122 | \$1,714,755 | \$1,143,170 | \$0 |
| Total Charter School's OPEB liability as a percentage of its covered-employee payroll | 0.00% | 0.00% | 0.00% | 0.00% | 0.00% | 0.00% |
| Charter School's contribution | None | None | None | None | None | None |
| State's covered employee payroll | \$14,753,355,408 | \$14,425,669,769 | \$14,267,738,657 | \$13,929,083,479 | \$13,640,275,833 | \$13,493,400,208 |
| Total State's OPEB liability as a percentage of its covered-employee payroll | 343.29% | 416.00% | 475.00% | 300.00% | 338.00% | 397.53% |

^{**}Note: Other Post Employment Benefits (OPEB) for employees of the Teachers' Pension and Annuity Fund (TPAF) and the Public Employees Retirement System (PERS) is considered a special funding situation as defined by GASB Statement No. 75 in which the State of New Jersey is 100% responsible for contributions to the health insurance plan. The district (employer) does not contribute to the plan and the district's OPEB liability is zero.

^{*}Until a full ten year trend is compiled, information will be presented for those years for which information is available.


| SPECIAL REVENUE FUND | | | | | | | |
|---|--|--|--|--|--|--|--|
| | | | | | | | |
| resources (other than expendable trusts or major capital projects) that are legally restricted to expenditures for specific purposes. | | | | | | | |
| resources (other than expendable trusts or major capital projects) that are legally | | | | | | | |
| resources (other than expendable trusts or major capital projects) that are legally | | | | | | | |
| resources (other than expendable trusts or major capital projects) that are legally | | | | | | | |
| resources (other than expendable trusts or major capital projects) that are legally | | | | | | | |
| resources (other than expendable trusts or major capital projects) that are legally | | | | | | | |

JOHN P. HOLLAND CHARTER SCHOOL Special Revenue Fund Combining Schedule of Revenues and Expenditures- Budgetary Basis For the Fiscal Year Ended June 30, 2023

| | TOTAL | IDEA PART B-Basic | IDEA Preschool | TITLE I PART A | ARP- ESSER | ARP ACCEL LEARN | ARP SUMMER LEARNING | ARP BEYOND SCHOOL DAY | ARP Relief MENTAL HLTH | CSP EXPANSION GRANT | EMERGENT NEEDS AND CAPITAL | Preschool Education Aid | Preschool Education C/o | CLIMATE AWARENESS GRANT | PCCHS Activity | WELLCARE GRANT | STUDENT ACTIVITY |
|---|---------------------|-------------------------|-------------------|-------------------|---------------|--------------------|---------------------------|-----------------------------|------------------------------|---------------------------|----------------------------------|-------------------------------|-------------------------------|-------------------------------|-------------------|-------------------|---------------------|
| REVENUES | | | | | | | | | | | | | | | | | , |
| Intergovernmental | 4 2 450 224 | 450 404 | | | 2 405 422 | 50.000 | 40.000 | 40.000 | 45.000 | 224.052 | | | | | | | |
| Federal | \$ 3,458,334 | 158,421 | 6,620 | 667,768 | 2,106,432 | 69,230 | 40,000 | 40,000 | 45,000 | 324,863 | 80,139 | 1 100 007 | 40.000 | 6.660 | | | |
| State Local Revenue | 1,316,786 14,476 | | | | | | | - | | - | 80,139 | 1,189,987 | 40,000 | 6,660 | 10,476 | 4,000 | |
| Student Activity | 45,086 | | | | | | | | | | | | | | 10,476 | 4,000 | 45,086 |
| Total Revenues | 4,834,682 | 158,421 | 6,620 | 667,768 | 2,106,432 | 69,230 | 40,000 | 40,000 | 45,000 | 324,863 | 80,139 | 1,189,987 | 40,000 | 6,660 | 10,476 | 4,000 | 45,086 |
| EXPENDITURES | 4,034,002 | 130,421 | 0,020 | 007,708 | 2,100,432 | 05,230 | 40,000 | 40,000 | 43,000 | 324,803 | 80,133 | 1,105,567 | 40,000 | 0,000 | 10,470 | 4,000 | 43,080 |
| Instruction | | | | | | | | | | | | | | | | | |
| Salaries | 973,133 | _ | | 400,000 | | _ | | _ | | 163,620 | _ | 409,513 | | | | | |
| Other Instructional Salaries | 201,200 | | _ | 400,000 | _ | _ | _ | _ | _ | 103,020 | _ | 201,200 | | | | | |
| Other Purchased Services | 11,212 | _ | _ | _ | | | _ | _ | | | _ | 201,200 | | 736 | 10,476 | | |
| Purchased Prof. and Tech.and Edu Ser. | 572,003 | 158,421 | 6,620 | | 247,941 | 4,775 | _ | 40,000 | | 112,157 | _ | 400 | | 1,689 | 10,470 | | |
| General Supplies | 318,520 | 150,121 | | 49,768 | 212,269 | 52,815 | 2,850 | .0,000 | 50 | 112,137 | _ | - | | 768 | | | |
| Support Services | 21,062 | | | 13,700 | 212,203 | 11,640 | 2,050 | | 50 | _ | | 9,422 | | , 00 | | | |
| Textbooks | , | | | | | , | | | | - | | -, | | | | | |
| Personal Services - Employee Benefits | 409,239 | _ | | 204,000 | - | _ | | | 13,950 | 49,086 | | 142,203 | | | | | |
| Miscellaneous Expenses | - | | | ,, | - | - | | | / | | | , | | | - | | - |
| Total Instruction | 2,506,369 | 158,421 | 6,620 | 653,768 | 460,210 | 69,230 | 2,850 | 40,000 | 14,000 | 324,863 | - | 762,738 | - | 3,193 | 10,476 | - | |
| Support Services | | | | | | | | | | | | | | | | | |
| Salaries of Supervisors of Instruction | 158,450 | - | | 14,000 | - | | 37,150 | - | 31,000 | - | - | 76,300 | | | - | - | - |
| Salaries of Master Teachers | 145,900 | | | | | | | | | | | 141,900 | | | | 4,000 | |
| Other Salaries | 76,200 | | | | | | | | | | | 76,200 | | | | | |
| Salaries of Clerical | 73,100 | | | | | | | | | | | 73,100 | | | | | |
| Purchases Professional Sves | - | | | | | | | | | | | - | | | | | |
| Rentals | - | | | | | | | | | | | - | | | | | |
| Student Activity | - | | | | | | | | | | | | | | | | - |
| Cleaning , Repairs, and Maintenance Ser. | 80,139 | | | | | | | | | | 80,139 | - | | | | | |
| Rent | 87,052 | | | | | | | | | | | 47,052 | 40,000 | | | | |
| Supplies and Materials | - | | | | - | - | | | | | | | | | | | |
| Miscellaneous Expenses | | | | | | | | | | | | | | | | | |
| Equipment - Instructional | 16,164 | | | | - | | | | | | | 12,697 | | 3,467 | | | |
| Equipment -Non- instructional | - | | | | | | | | | | | - | | - | | | |
| Transportation-Field Trips | 4 646 000 | | | | 4 5 4 5 2 2 2 | | | | | | | - | | - | | | |
| Capital Improvements Total Support Services | 1,646,222 | | | 14,000 | 1,646,222 | | 77.150 | | 31,000 | | 90.130 | 477.740 | 40.000 | 7.46.7 | | 4.000 | |
| Total support services | 2,283,227 | | | 14,000 | 1,040,222 | - | 37,150 | - | 31,000 | | 80,139 | 427,249 | 40,000 | 3,467 | | 4,000 | |
| TOTAL EXPENDITURES | \$ 4,789,596 | 158,421 | 6,620 | 667,768 | 2,106,432 | 69,230 | 40,000 | 40,000 | 45,000 | 324,863 | 80,139 | 1,189,987 | 40,000 | 6,660 | 10,476 | 4,000 | - |
| Excess (Deficiency) | | | | | | | | | | | | | | | | | |
| Revenues (Over) Expenditures | \$ 45,086 | Ş - | Ş - | Ş - | Ş - | Ş - | ş - | Ş - | \$ - | Ş - | • | \$ - | • | • | | • | \$ 45,086 |

JOHN P HOLLAND CHARTER SCHOOL Special Revenue Fund Schedule of Preschool Education Aid Expenditures - Budgetary Basis Year Ended June 30, 2023

| | Original Budget | | = | | Budget Transfers | Final Budget | | Actual | Va | riance |
|---|--------------------|--------------|------------|-----------------|---------------------|---------------------|----|--------|----|--------|
| Expenditures | | | | | | | | | | |
| Instruction | | | | | | | | | | |
| Salaries of teachers | \$ | 386,800 | \$ 22,713 | \$ 409,513 | \$ | 409,513 | \$ | - | | |
| Other salaries for instruction | | 201,200 | - | 201,200 | | 201,200 | | - | | |
| Purchased professional educational services | | - | - | 0 | | - | | | | |
| Other Purchased services | | 19,000 | (18,600) | 400 | | 400 | | | | |
| General supplies | | - | 9,422 | 9,422 | | 9,422 | | - | | |
| Other objects | | | | | | | | | | |
| Total instruction | | 607,000 | 13,535 | 620,535 | | 620,535 | | - | | |
| Support services | | | | | | | | | | |
| Salaries of Supervisor of Instruction | | 76,300 | - | 76,300 | | 76,300 | | - | | |
| Salaries of Principals/Assistant Principals/Prog Directors | | 141,900 | - | 141,900 | | 141,900 | | - | | |
| Salaries of Other Prof Staff | | 76,200 | - | 76,200 | | 76,200 | | | | |
| Salaries of Secretarial & Clerical Assistants | | 73,100 | | 73,100 | | 73,100 | | | | |
| Other Salaries - master teacher | | - | - | - | | - | | | | |
| Purchased Prof - Education Services | | | | | | | | | | |
| Clean, Repair, & Maint Services | | | | | | | | | | |
| Supplies | | | | | | | | | | |
| Personnel Services -Employee Benefits | | 141,418 | 785 | 142,203 | | 142,203 | | - | | |
| Family Liason | | 76,600 | (76,600) | - | | - | | - | | |
| Dev Rev- Rent | | | 40,000 | 40,000 | | 40,000 | | | | |
| Rentals | | 47,052 | - | 47,052 | | 47,052 | | | | |
| Total support services | | 632,570 | (35,815) | 596,755 | | 596,755 | | - | | |
| Facilities acquisition and construction services | | | | | | | | | | |
| Instructional equipment | | - | 12,697 | 12,697 | | 12,697 | | - | | |
| Construction services | | | | | | | | | | |
| Total facilities acquisition and construction services | | - | 12,697 | 12,697 | | 12,697 | | - | | |
| Total expenditures | \$ | 1,239,570 | \$ (9,583) | \$ 1,229,987 | \$ | 1,229,987 | | - | | |
| Calculation of Budget and Carryover | | | | | | | | | | |
| Total revised 2022-2023 preschool education aid allocation | \$ | 1,189,987 | | | | | | | | |
| Add: actual carryover June 30, 2022 | | 40,000 | | | | | | | | |
| Add: budgeted transfer from the General Fund 2022-2023 | | | | | | | | | | |
| Total preschool education aid funds available for 2022-2023 budget | | 1,229,987 | | | | | | | | |
| Less: 2022-2023 budgeted preschool education aid, including prior | | (1,229,987) | | | | | | | | |
| able and unbudgeted preschool education aid funds as of June 30, 2022 | | | | | | | | | | |
| Add: June 30, 2023 unexpended preschool education aid | | | | | | | | | | |
| 2022-2023 actual carryover - preschool education aid | \$ | <u>-</u> | | | | | | | | |
| 2022-2023 preschool education aid carryover budgeted in 2022-2023 | \$ | - | | | | | | | | |



ENTERPRISE FUND

Enterprise Funds are used to account for operations that are financed and operated in a manner similar to private business enterprises where the intent is that the cost of providing goods and services be financed through user charges or where the board has decided that periodical determination of revenues earned, expenses incurred, and/or net income is appropriate for capital maintenance, public policy, management control, accountability or other purposes.

Food Service Fund - The fund provides for the operation of food services in all schools.

JOHN P. HOLLAND CHARTER SCHOOL Statement of Net Position Proprietary Fund As of June 30, 2023

| | Proprietary Fund FOOD SERVICE Activities Enterprise | Proprietary Fund After Care Activities Enterprise | Total Activities Enterprise |
|----------------------------------|--|--|-----------------------------------|
| ASSETS | | | |
| Current Assets | | | |
| Cash and Cash Equivalent | \$0 | \$50,299 | \$50,299 |
| Interfund | (86,336) | | (86,336) |
| Intergovernmental Receivable | | | |
| Federal | 83,496 | | 83,496 |
| State | 2,840 | | 2,840 |
| Total Current Assets | 0 | 50,299 | 50,299 |
| Total Assets | \$0 | \$50,299 | \$50,299 |
| LIABILITIES | | | |
| Total Current Liabilities | | | |
| Net Position | | | |
| Unrestricted | 0 | 50,299 | 50,299 |
| Invested in capital assets - net | | | |
| Total Net Position | \$0 | \$50,299 | \$50,299 |

JOHN P. HOLLAND CHARTER SCHOOL Statement of Revenues, Expenses, and Changes in Fund Net Position Proprietary Fund For the Fiscal Year Ended June 30, 2023

| | Proprietary Fund Business-Type FOOD SERVICE | After-Care | |
|---|---|------------|-------------|
| OPERATING REVENUES | Enterprise | Enterprise | Total |
| Local Sources | | | |
| Daily Sales - Reimbursable Programs | | | |
| Self Pay Revenue | \$70,625 | \$556,908 | \$627,533 |
| Total Operating Revenues | 70,625 | 556,908 | 627,533 |
| OPERATING EXPENSES | | | |
| Supplies, Materials & Other | (605,131) | (541,880) | (1,147,011) |
| Total Operating Expenses | (605,131) | (541,880) | (1,147,011) |
| Income (Loss) From Operations | (534,506) | 15,028 | (519,478) |
| Nonoperating Revenues | | | |
| State Sources | | | |
| State Breakfast After the Bell | 4,985 | | 4,985 |
| State Reduced Breakfast | 1,483 | | 1,483 |
| State Lunch | 7,506 | | 7,506 |
| Federal Sources | | | |
| National Afterschool Snack | 23,409 | | 23,409 |
| School Breakfast Program | 122,127 | | 122,127 |
| National School Lunch Program | 283,385 | | 283,385 |
| Total Nonoperating Revenues | 442,895 | 0 | 442,895 |
| Increase (Decrease) in Net Position | (91,611) | 15,028 | (76,583) |
| Subsidy transferred In From General Fund | 0 | 0 | 0 |
| Total Net Position - Beginning of Year - July 1, 2022 | 91,611 | 35,271 | 126,882 |
| Total Net Position - End of Year - June 30, 2023 | \$0 | \$50,299 | \$50,299 |

JOHN P. HOLLAND CHARTER SCHOOL Statements of Cash Flows Proprietary Funds For the Fiscal Year Ended June 30, 2023

| | Proprietary Fund Business-Type Activities |
|--|---|
| Cash flows from operating activities Cash Payments supplies, material and other Net Cash (Used) by Operating Activities | \$627,533 (1,046,675) (419,142) |
| Cash Flows from Noncapital Financing Activities Subsidy Transferred from General Fund Cash Received from State and Federal Subsidy Reimbursements Net Cash Provided by Noncapital Financing Activities | 0 403,112 403,112 |
| Cash Flows from Investing Activities Net Cash Provided by Investing Activities Net Increase (Decrease) in Cash and Cash Equivalents Cash and Cash Equivalents, Beginning of Year - July 1, 2022 Cash and Cash Equivalents, End of Year - June 30, 2023 | (16,030) 66,329 \$50,299 |
| Reconcilliation of Operating Income to Net Cash Used by Operating Activities Operating Income Adjustments to Reconcile Operating Income to Interfund Adjustment Net Cash Provided by Operating Activities (Increase) Decrease in Accounts Receivable Change in Assets and Liabilities Total Adjustment | (\$76,583) 100,336 0 (39,783) 0 60,553 |
| Net Cash Provided by (Used In) Operating Activities | (\$16,030) |

FIDUCIARY FUNDS (NOT APPLICABLE)

JOHN P. HOLLAND CHARTER SCHOOL Combining Statement of Agency Funds Net Position Fiduciary Funds As of June 30, 2023

JOHN P. HOLLAND CHARTER SCHOOL Nonexpendable Trust Fund Combining Statement of Agency Fund Net Position Fiduciary Funds As of June 30, 2023

JOHN P. HOLLAND CHARTER SCHOOL
Student Activity Agency Fund
Schedule of Receipts and Disbursements
Fiduciary Funds
For the Fiscal Year Ended June 30, 2023

JOHN P. HOLLAND CHARTER SCHOOL
Payroll Agency Fund
Schedule of Receipts and Disbursements
Fiduciary Funds
For the Fiscal Year Ended June 30, 2023

JOHN P. HOLLAND CHARTER SCHOOL
Unemployment Compensation Insurance Trust Fund
Statement of Receipts and Disbursements
Fiduciary Funds
For the Fiscal Year Ended June 30, 2023

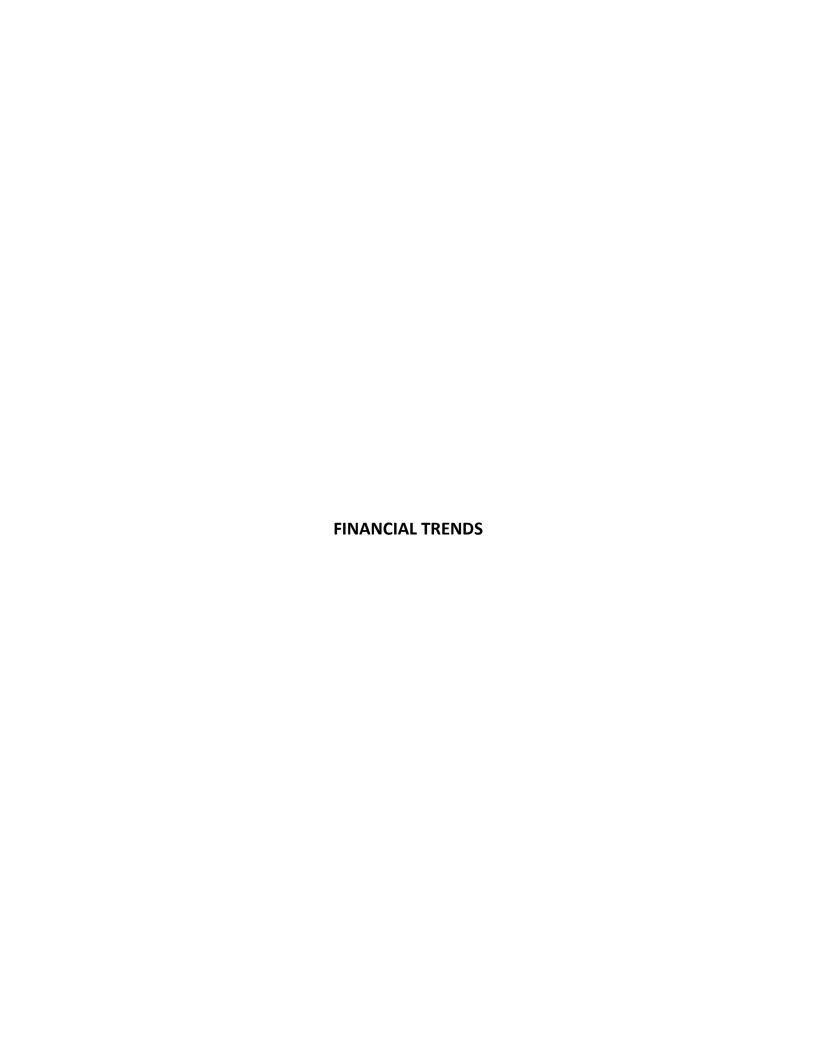
STATISTICAL SECTION

This part of the John P. Holland Charter School annual comprehensive financial report presents detailed information as a context for understanding what the information in the financial statements, note disclosures, and required supplementary information says about the school's overall financial health.

| Contents | Exhibits |
|---|-----------------|
| Financial Trends | J- l to J-5 |
| These schedules contain trend information to help the reader understand how the government's financial performance and well-being have changed over time. | |
| Revenue Capacity | J-6 to J-9 |
| These schedules contain information to help the reader assess the government's most significant local revenue source, the property tax. | |
| Debt Capacity | J-10 to J-13 |
| These schedules present information to help the reader assess the affordability of the government's current levels of outstanding debt and the government's ability to issue additional debt in the future. | |
| Demographic and Economic Information | J-14 and J-15 |
| These schedules offer demographic and economic indicators to help the reader understand the environment within which the government's financial activities take place. | |
| Operating Information | J-16 to J-20 |
| | |

These schedules contain service and infrastructure data to help the reader understand how the information in the government's financial report relates to the services the government provides and the activities it performs.

Sources: Unless otherwise noted, the information in these schedules is derived from the annual comprehensive financial reports for the relevant year.



JOHN P. HOLLAND CHARTER SCHOOL NET POSITION BY COMPONENT FOR THE FISCAL YEARS ENDED JUNE 30 ACCRUAL BASIS OF ACCOUNTING (UNAUDITED)

| | | 2023 | | 2022 | | 2021 | | 2020 | | 2019 | | 2018 |
|--|----|-------------|----|-------------|----|-----------|----|-----------|----|-----------|----|-----------|
| Governmental activities | | | | | | | | | | | | |
| Invested in capital assets Net of Comp absences | \$ | 2,795,737 | \$ | 376,518 | \$ | 432,098 | \$ | - | \$ | 11,263 | \$ | 20,275 |
| Restricted Student Activity Reserve | | 45,086 | | | | | | | | | | |
| Restricted | | 25,000 | | 25,000 | | 38,843 | | 25,000 | | 25,000 | | 25,000 |
| Unrestricted (Deficit) | | (1,998,993) | | (1,822,579) | | (841,074) | | (107,165) | | (374,606) | | (894,274) |
| Total governmental activities net position (Deficit) | \$ | 866,830 | \$ | (1,421,061) | \$ | (370,133) | \$ | (82,165) | \$ | (338,343) | \$ | (848,999) |
| Business-type activities Invested in capital assets | | | | | | | | | | | | |
| Unrestricted | | 50,299 | | 126,882 | | 87,708 | | 65,212 | | 4,849 | | - |
| | \$ | 50,299 | \$ | 126,882 | \$ | 87,708 | \$ | 65,212 | \$ | 4,849 | \$ | - |
| Total business-type activities net position | | | | | | | | | | | | |
| School-wide | _ | | _ | | _ | | _ | | _ | | _ | |
| Invested in capital assets | \$ | 2,795,737 | \$ | 376,518 | \$ | 432,098 | Ş | - | \$ | 11,263 | \$ | 20,275 |
| Restricted Student Activity Reserve | | 45,086 | | | | | | | | | | |
| Restricted - School Escrow | | 25,000 | | 25,000 | | 38,843 | | 25,000 | | 25,000 | | 25,000 |
| Unrestricted (Deficit) | | (1,948,694) | | (1,695,697) | | (753,366) | | (41,953) | | (369,757) | | (894,274) |
| Total school net position (Deficit) | \$ | 917,129 | \$ | (1,294,179) | \$ | (282,425) | \$ | (16,953) | \$ | (333,494) | \$ | (848,999) |

JOHN P. HOLLAND CHARTER SCHOOL CHANGES IN NET POSITION FOR THE FISCAL YEARS ENDED JUNE 30 ACCRUAL BASIS OF ACCOUNTING (UNAUDITED)

| Source: School Financial Statements | | | | | | | | |
|--|----|-----------------|--------------|----|----------------|-------------|----------------|-------------|
| Formania | | <u>2023</u> | <u>2022</u> | | <u>2021</u> | <u>2020</u> | <u>2019</u> | <u>2018</u> |
| Expenses | | | | | | | | |
| Governmental activities Instruction | | | | | | | | |
| | \$ | 6,020,080 \$ | 5,271,617 | ċ | 5,039,022 \$ | 3,505,703 | 2,495,164 \$ | 2,279,168 |
| Regular | Þ | 6,020,080 \$ | 5,2/1,01/ | Ş | 5,039,022 \$ | 3,505,705 | 5 2,495,104 \$ | 2,279,108 |
| Support Services: | | | | | | | | |
| General administration | | 5,369,148 | 2,846,510 | | 2,026,424 | 1,930,779 | 1,210,423 | 1,040,816 |
| School Administrative Services | | 3,262,294 | 2,927,098 | | 2,210,491 | 1,446,951 | 871,318 | 1,078,822 |
| On-behalf TPAF Social Security Pension/Medical | | 1,239,206 | 1,144,246 | | 830,420 | 615,577 | 1,861,307 | 1,764,323 |
| Student Activity | | 1,233,200 | 19,757 | | 23,756 | 013,377 | 1,001,307 | 1,704,323 |
| Compensated absence | | 4,765 | 205,235 | | 23,730 | | | |
| Amortization expense over principal payments on leases | | 4,703 | 791,739 | | | | | |
| Capital outlay | | 669,057 | 44,416 | | 623,085 | | | |
| • • • | | | | | | - | - | - |
| Unallocated depreciation | | 113,992 | 55,580 | | (432,098) | 7 400 010 | 6,438,212 | 6 162 120 |
| Total governmental activities expenses | | 16,678,542 | 13,306,198 | | 10,321,100 | 7,499,010 | 0,438,212 | 6,163,129 |
| Business-type activities: | | | | | | | | |
| Food service | | 605,131 | 570,216 | | 117,765 | 279,718 | 319,365 | 377,699 |
| Child Care | | 541,880 | 118,715 | | - | 39,300 | 43,975 | 79,064 |
| Total business-type activities expense | | 1,147,011 | 688,931 | | 117,765 | 319,018 | 363,340 | 456,763 |
| Total school expenses | \$ | 17,825,553 \$ | 13,995,129 | \$ | 10,438,865 \$ | 7,818,028 | | 6,619,892 |
| | _ | <u> </u> | | | | | | |
| Program Revenues | | | | | | | | |
| Governmental activities: | | | | | | | | |
| Charges for services: | | | | | | | | |
| National Lunch Program | | | | | | | | |
| Pupil transportation | | | | | | | | |
| Central and other support services | | | | | | | | |
| Special revenue grants | | 4,789,596 | 2,949,441 | | 2,315,261 | 1,448,162 | 2,259,529 | 2,268,975 |
| Operating grants and contributions | | | | | | | | |
| Capital grants and contributions | | | | | | | | |
| Total governmental activities program revenues | | 4,789,596 | 2,949,441 | | 2,315,261 | 1,448,162 | 2,259,529 | 2,268,975 |
| | | | | | | | | |
| Business-type activities: | | | | | | | | |
| Charges for services | | | | | | | | |
| Food service | | 513,520 | 609,390 | | 95,269 | 219,355 | 324,214 | 299,054 |
| Child care | | 556,908 | 118,715 | | - | 39,300 | 32,219 | 60,517 |
| Operating grants and contributions | | | | | | | | |
| Capital grants and contributions | | | | | | | | |
| Total business type activities program revenues | | 1,070,428 | 728,105 | | 95,269 | 258,655 | 356,433 | 359,571 |
| Total school program revenues | | 5,860,024 | 3,677,546 | | 2,410,530 | 1,706,817 | 2,615,962 | 2,628,546 |
| | | | | | | | | |
| Net (Expense)/Revenue | | | | | | | | |
| Governmental activities | | (11,888,946) | (10,356,757) | | (8,005,839) | (6,050,848) | (4,178,682) | (3,894,155) |
| Business-type activities | | (76,583) | 39,174 | | 22,496 | 60,363 | (6,907) | (97,192) |
| Total school-wide net expense | \$ | (11,965,529) \$ | (10,317,583) | \$ | (7,983,343) \$ | (5,990,485) | (4,185,589) \$ | (3,991,347) |

JOHN P. HOLLAND CHARTER SCHOOL CHANGES IN NET POSITION FOR THE FISCAL YEARS ENDED JUNE 30 ACCRUAL BASIS OF ACCOUNTING (UNAUDITED)

| | <u>2023</u> | <u>2022</u> | <u>2021</u> | <u>2020</u> | <u>2019</u> | <u>2018</u> |
|--|-----------------|--------------|-------------|-------------|---------------|-------------|
| Governmental activities: | | | | | | |
| Local share | - | - | 635,477 | 532,722 | 4,467,377 | 3,408,462 |
| State / Local Share | 9,956,874 | 7,682,211 | 5,404,992 | 4,680,077 | 163,660 | 221,903 |
| State and Federal Aid aid | 1,944,603 | 1,665,793 | 1,682,450 | 1,369,011 | - | 157,423 |
| Miscellaneous income | 110,255 | 101,902 | 220,365 | 39,935 | 70,057 | (6,014) |
| Amortization expense over principal payments on leases | (771,245) | | | | | |
| Student Activity | 45,086 | 5,914 | 18,915 | - | (11,756) | |
| Net pension adjustment | 358,053 | 55,244 | | | | |
| Increase in Net Capital Outlay | 2,327,976 | | | | | |
| Transfers | 13,971,602 | 9,511,064 | 7,962,199 | 6,621,745 | 4,689,338 | 3,781,774 |
| Total governmental activities | • | | | | | |
| Business-type activities: | | | | | | |
| Investment earnings | | - | - | - | 11,756 | 6,014 |
| Transfers | | - | - | - | - | |
| Total business-type activities | 13,971,602 | 9,511,064 | 7,962,199 | 6,621,745 | 4,689,338 | 3,781,774 |
| Total school-wide | | | | | | |
| Change in Net Position (Decrease) | 2,082,656 | (845,693) | (43,640) | 570,897 | 510,656 | (112,381) |
| Governmental activities | (76,583) | 39,174 | 22,496 | 60,363 | 4,849 | (91,178) |
| Business-type activities | \$ 2,006,073 \$ | (806,519) \$ | (21,144) \$ | 631,260 | \$ 515,505 \$ | (203,559) |

JOHN P. HOLLAND CHARTER SCHOOL FUND BALANCES - GOVERNMENTAL FUNDS FOR THE FISCAL YEARS ENDED JUNE 30 MODIFIED ACCRUAL BASIS OF ACCOUNTING (UNAUDITED)

| | <u>2023</u> | <u>2022</u> | <u>2021</u> | <u>2020</u> | <u>2019</u> | <u>2018</u> |
|---|--------------------|-------------|--------------------|-------------|-------------|-------------|
| General Fund Restricted: | | | | | | |
| Charter School Escrow Reserve Unassigned: | \$25,000 | \$25,000 | \$25,000 | \$25,000 | \$25,000 | \$25,000 |
| General Fund | 1,288,495 | 1,046,952 | 881,492 | 1,442,601 | 781,491 | 56,667 |
| Total General Fund | \$1,313,495 | \$1,071,952 | \$906,492 | \$1,467,601 | \$806,491 | \$81,667 |
| All Other Governmental Funds Restricted - Student Activity Total all other governmental funds | 45,086 \$45,086 | 0 \$0 | 13,843 \$13,843 | | | |

JOHN P. HOLLAND CHARTER SCHOOL GOVERNMENTAL AND ENTERPRISE REVENUES AND EXPENDITURES FOR THE FISCAL YEARS ENDED JUNE 30 MODIFIED ACCRUAL BASIS OF ACCOUNTING (UNAUDITED)

| | <u>2023</u> | 2022 | <u>2021</u> | 2020 | <u>2019</u> | <u>2018</u> |
|--|-------------|------------|--------------|------------|-------------|--------------|
| Revenues | | | | | | |
| Local tax Levy | \$0 | \$0 | \$635,477 | \$532,722 | \$70,057 | \$157,423 |
| State Aid | 13,232,237 | 10,573,390 | 8,226,403 | 7,427,921 | 6,954,343 | 6,113,255 |
| Miscellaneous Income | 797,350 | 338,693 | 239,280 | 39,935 | 0 | 0 |
| Federal sources | 3,887,255 | 2,221,283 | 1,180,295 | 388,347 | 287,807 | 236,834 |
| Total revenue | 17,916,842 | 13,133,366 | 10,281,455 | 8,388,925 | 7,312,207 | 6,507,512 |
| Expenditures | | | | | | |
| Instruction | | | | | | |
| Regular Instruction | 6,020,080 | 5,271,617 | 5,039,022 | 3,505,703 | 2,495,164 | 2,279,168 |
| Support Services: | 0 | 0 | | | | |
| General administration | 5,369,148 | 2,846,510 | 2,026,424 | 1,930,779 | 1,210,423 | 1,040,816 |
| School administrative services/Plant | 3,262,294 | 2,927,098 | 2,210,491 | 1,446,951 | 871,318 | 1,078,822 |
| TPAF Social Security / Pension / Medical | 1,239,206 | 1,144,246 | 830,420 | 615,577 | 1,861,307 | 1,764,323 |
| Capital outlay | 669,057 | 44,416 | 623,085 | 0 | 0 | 0 |
| Student Actuivity Fund | 0 | 19,757 | 23,756 | | | |
| Proprietary Fund | 1,147,011 | 688,931 | 95,269 | 319,018 | 363,340 | 456,763 |
| Total expenditures | 17,706,796 | 12,942,575 | 10,848,467 | 7,818,028 | 6,801,552 | 6,619,892 |
| Excess (Deficiency) of revenues | | | | | | |
| over (under) expenditures | 210,046 | 190,791 | (475,738) | 570,897 | 510,655 | (112,380) |
| Other Financing sources (uses) | | | | | | |
| Transfers in | | | | | | |
| Transfers out | | | | | | |
| Total other financing sources (uses) | | | | | | |
| Net change in fund balances (Decrease) | \$ 210,046 | \$ 190,791 | \$ (567,012) | \$ 570,897 | \$ 510,655 | \$ (112,380) |




JOHN P. HOLLAND CHARTER SCHOOL General Fund - Other Local Revenue By Source For the Fiscal Years Ended June 30 (Unaudited)

| | Sale of Capital | | | Capital Improvement | Sale and Leaseback of | | |
|------|-----------------|-----------|---------|------------------------|--------------------------|---------------|---------|
| | Assets | Donations | Rentals | Loan Forgiveness | Textbooks | Miscellaneous | Totals |
| 2018 | | | | | | 157,423 | 157,423 |
| 2019 | | | | | | 70,057 | 70,057 |
| 2020 | | | | 0 | | 39,935 | 39,935 |
| 2021 | | | | 163,955 | | 56,410 | 220,365 |
| 2022 | | | | | | 101,902 | 101,902 |
| 2023 | | | | | | 110,255 | 110,255 |
| | | | | | | | |

JOHN P. HOLLAND CHARTER SCHOOL Assessed Value and Actual Value of Taxable Property For the Fiscal Year Ended June 30, 2023

JOHN P. HOLLAND CHARTER SCHOOL Direct and Overlapping Property Tax Rates For the Fiscal Year Ended June 30, 2023

JOHN P. HOLLAND CHARTER SCHOOL Principal Property Taxpayers For the Fiscal Year Ended June 30, 2023



JOHN P. HOLLAND CHARTER SCHOOL Property Tax Levies and Collections For the Fiscal Year Ended June 30, 2023

JOHN P. HOLLAND CHARTER SCHOOL Ratios of Outstanding Debt by Type For the Fiscal Year Ended June 30, 2023

JOHN P. HOLLAND CHARTER SCHOOL Ratios of Net General Bonded Debt Outstanding For the Fiscal Year Ended June 30, 2023

JOHN P. HOLLAND CHARTER SCHOOL Direct and Overlapping Governmental Activities Debt For the Fiscal Year Ended June 30, 2023



JOHN P. HOLLAND CHARTER SCHOOL Legal Debt Margin Information For the Fiscal Year Ended June 30, 2023

JOHN P. HOLLAND CHARTER SCHOOL Demographic and Economic Statistics For the Fiscal Years Ended June 30

OPERATING INFORMATION (UNAUDITED)

JOHN P. HOLLAND CHARTER SCHOOL Principal Employers For the Fiscal Year Ended June 30, 2023

JOHN P. HOLLAND CHARTER SCHOOL Full-time Equivalent School Employees by Function/Program For the Fiscal Years Ended June 30 (UNAUDITED)

| | 2023 | 2022 | 2021 | 2020 | 2019 | 2018 |
|--|------|------|------|------|------|------|
| Function/Program | | | | | | |
| Instruction | | | | | | |
| Regular | 40 | 34 | 32 | 26 | 24 | 21 |
| Special education | 5 | 4 | 4 | 4 | 3 | 2 |
| Other special education | 8 | 7 | 8 | 6 | 6 | 6 |
| Support Services: | | | | | | |
| Student & instruction related services | 20 | 20 | 11 | 9 | 9 | 9 |
| Other administrative services | 8 | 8 | 8 | 5 | 5 | 5 |
| Plant operations and maintenance | 9 | 5 | 4 | 2 | 2 | 2 |
| Food Service | 3 | 3 | 3 | 6.5 | 6.5 | 5.5 |
| Total | 93 | 81 | 70 | 59 | 56 | 51 |

Source: School Personnel Records

JOHN P. HOLLAND CHARTER SCHOOL Operating Statistics For the Fiscal Years Ended June 30 (UNAUDITED)

Pupil/Teacher Ratio

| Fiscal Year | Enrollment | Operating Expenditures | Cost Per Pupil | Percentage Change | Teaching Staff | Elementary and Middle School | Senior High School | Average Daily Enrollment (ADE) | Average Daily Attendance (ADA) |
|----------------|------------|---------------------------|-------------------|----------------------|-------------------|------------------------------------|--------------------------|--------------------------------------|--------------------------------|
| 2023 | 681 | 16,467,590 | 24,181 | 26.70% | 53 | 13:01 | N/A | 680.5 | 94.20% |
| 2022 | 618 | 11,798,329 | 19,091 | -3.75% | 59 | 10:01 | N/A | 613.14 | 93.12% |
| 2021 | 547 | 10,848,467 | 19,833 | 25.34% | 60 | 10:01 | N/A | 506 | 92.38% |
| 2020 | 474 | 7,499,010 | 15,820 | 15.30% | 32 | 14:1 | N/A | 483.2 | 93.20% |
| 2019 | 424 | 5,813,779 | 13,711 | -24.43% | 29 | 15:1 | N/A | 421.3 | 94.10% |
| 2018 | 360 | 5,474,351 | 15,206 | -16.19% | 25 | 15:1 | N/A | 354.3 | 94.30% |

Sources: School records

JOHN P. HOLLAND CHARTER SCHOOL School Building Information For the Fiscal Years Ended June 30 (UNAUDITED)

| | 2023 | 2022 | 2021 |
|------------------------------|---------|---------|---------|
| School Building | | | |
| Main Campus | | | |
| Square Feet | 101,000 | 101,000 | 101,000 |
| Capacity (students) | 1,875 | 1,857 | 1,857 |
| Enrollment | 681 | 618 | 547 |
| Number of Schools at June 30 | | | |
| Elementary | 1 | 1 | 1 |

Source: Lease

JOHN P. HOLLAND CHARTER SCHOOL General Fund - Schedule of Required Maintenance For the Fiscal Year Ended June 30, 2023

JOHN P. HOLLAND CHARTER SCHOOL INSURANCE SCHEDULE JUNE 30, 2023 UNAUDITED

| Policy Level Information | <u>Coverage</u> |
|--|------------------------|
| Markel Insurance Co.: Property: | |
| Business Personal Property - All Risk w/ \$1,000.00 deductible: | |
| Oliver | 400,000 |
| Shepherd | 400,000 |
| EDP – Computers w/ \$500.00 Deductible: | , |
| Oliver | 300,000 |
| Shepherd | 300,000 |
| Business Income and Extra Expense w/ 72 Hour Deductible | 300,000 |
| General Liability: | |
| Aggregate | 3,000,000 |
| Each Occurrence | 1,000,000 |
| Products / Completed Operations Aggregate | 3,000,000 |
| Sexual Abuse per Occurrence | 1,000,000 |
| Sexual Abuse Aggregate | 2,000,000 |
| Personal Injury/ Advertising Injury | 1,000,000 |
| Premise Medical Payments (Any One Person) | 10,000 |
| Fire Legal Liability (Any One Fire) | 1,000,000 |
| Employee Benefits Aggregate Limit w/ \$1,000.00 Deductible Employee Benefits Aggregate Limit w/ \$1,000.00 Deductible | 3,000,000 1,000,000 |
| Educators Legal Liability: | |
| Each Wrongful Act w/ \$5,000.00 Deductible | 1,000,000 |
| Aggregate w/ \$5,000.00 Deductible | 2,000,000 |
| Crime: Blanket Employee theft w/ \$500.00 Deductible | 133,000 |
| Public Officials Bonds | |
| School Business Administrator | 160,000 |
| Automobile Liability - Hired and Non Owned - Occurrence | 1,000,000 |
| Umbrella: | |
| Aggregate w/ \$10,000.00 Retention | 2,000,000 |
| Each Occurrence w/ \$10,000.00 Retention | 2,000,000 |
| Student Accident: | |
| Accidental Medical Expense Benefit | 25,000 |
| Accidental Death & Dismemberment | 10,000 |
| Workers' Compensation: | |
| Each Accident | 1,000,000 |
| Each Employee | 1,000,000 |
| Policy Limit | 1,000,000 |
| | • |


Source: Charter School Records

CHARTER SCHOOL PERFORMANCE FRAMEWORK FINANCIAL INDICATORS

JOHN P. HOLLAND CHARTER SCHOOL FINANCIAL PERFORMANCE - FINANCIAL RATIOS FOR THE FISCAL YEARS ENDED JUNE 30 (UNAUDITED)

Charter School Performance Framework Financial Indicators Near Term Indicators

| | 2023 | 2022 | 2021 | 2020 | 2019 | 2018 |
|---|--------------|--------------|--------------|-------------|-------------|-------------|
| Cash and Cash Equivalents | 1,577,461 | 475,813 | 864,730 | 1,479,352 | 698,853 | 27,747 |
| Current Assets | 1,968,990 | 1,370,986 | 1,186,137 | 1,723,705 | 1,001,991 | 268,893 |
| Capital Assets-Net | 2,795,737 | 581,753 | 637,333 | 0 | 0 | 0 |
| Total Assets | 4,764,727 | 1,952,739 | 1,823,470 | 1,723,705 | 1,013,255 | 289,168 |
| Current Liabilities Long Term Liabilities | 560,110 | 172,152 | 191,937 | 281,104 | 316,001 | 288,362 |
| Total Liabilities | 560,110 | 172,152 | 191,937 | 2,355,932 | 1,658,287 | 1,529,956 |
| Net Position | 4,204,617 | 1,780,587 | 1,631,533 | 169,755 | (333,493) | (848,999) |
| Total Revenue | 17,871,756 | 13,133,366 | 10,376,310 | 8,388,925 | 4,701,094 | 3,787,788 |
| Total Expenses | (17,706,796) | (12,942,575) | (10,824,711) | (7,757,665) | (4,185,588) | (3,991,347) |
| Change in Net Position | 164,960 | 190,791 | (448,401) | 631,260 | 515,506 | (203,559) |
| Depreciation | 113,992 | 55,580 | 29,618 | 0 | 9,012 | 11,093 |
| Principal Payments | 0 | 0 | 0 | 0 | , 0 | , 0 |
| Interest payments | 0 | 0 | 0 | 0 | 0 | 0 |
| Final average daily enrollment | 681 | 605 | 547 | 474 | 421 | 354 |
| March 30th budgeted Enrollment | 681 | 605 | 547 | 474 | 424 | 360 |
| Near term indicators | 2023 | 2022 | 2021 | 2020 | 2019 | 2018 |
| CURRENT RATIO | 3.52 | 2.76 | 6.18 | 6.13 | 3.17 | 0.93 |
| Unrestricted days cash | 32.01 | 12.7 | 29.16 | 69.61 | 60.94 | 2.54 |
| Enrollment variance | 0% | 0% | 0% | 0% | 0% | 0% |
| Default | N/A | N/A | N/A | N/A | N/A | N/A |
| Total Margin | 1.0 | 1.5 | (4.3) | 7.5 | 10.9 | (5.3) |
| Debt to Asset | N//A | N//A | N//A | N//A | N//A | N//A |
| Cash Flow | 1,101,648 | (388,917) | (614,622) | 780,499 | 671,106 | (232,412) |
| Debt Service Coverage Ratio | N/A | N/A | N/A | N/A | N/A | N/A |



GERALD D. LONGO

CERTIFIED PUBLIC ACCOUNTANT 62 OLD QUEENS BLVD. MANALAPAN, NEW JERSEY 07726-3648

TELEPHONE 732 446-4768

FAX 732 792-0868

EXHIBIT K-1

INDEPENDENT AUDITORS' REPORT ON INTERNAL CONTROL OVER FINANCIAL REPORTING AND ON COMPLIANCE AND OTHER MATTERS BASED ON AN AUDIT OF FINANCIAL STATEMENTS PERFORMED IN ACCORDANCE WITH GOVERNMENT AUDITING STANDARDS

The Honorable Chairman and Members of the Board of Trustees John P. Holland Charter School County of Passaic Paterson, New Jersey

I have audited, in accordance with auditing standards generally accepted in the United States of America and the standards applicable to financial audits contained in *Government Auditing Standards*, issued by the Comptroller General of the United States and audit requirements as prescribed by the Office of School Finance, Department of Education, State of New Jersey, the financial statements of the governmental activities, the business-type activities, each major fund, and the aggregate remaining fund information of the John P. Holland Charter School ("the Charter School"), in the County of Passiac, State of New Jersey, as of and for the fiscal year ending June 30, 2023, and the related notes to the financial statements, which collectively comprise the Charter School's basic financial statements, and have issued my report thereon, dated February 7, 2024.

Report on Internal Control Over Financial Reporting

In planning and performing my audit of the financial statements, I considered the Charter School's internal control over financial reporting (internal control) to determine the audit procedures that are appropriate in the circumstances for the purpose of expressing my opinions on the financial statements, but not for the purpose of expressing an opinion on the effectiveness of the Charter School's internal control. Accordingly, I do not express an opinion on the effectiveness of the Charter School's internal control.

A deficiency in internal control exists when the design or operation of a control does not allow management or employees, in the normal course of performing their assigned functions, to prevent, or detect and correct, misstatements on a timely basis. A material weakness is a deficiency, or a combination of deficiencies, in internal control, such that there is a reasonable possibility that a material misstatement of the entity's financial statements will not be prevented, or detected and corrected on a timely basis. A significant deficiency is a deficiency, or a combination of deficiencies, in internal control that is less severe than a material weakness, yet important enough to merit attention by those charged with governance.

My consideration of internal control was for the limited purpose described in the first paragraph of this section and was not designed to identify all deficiencies in internal control that might be material weaknesses or significant deficiencies. Given these limitations, during my audit I did not identify any deficiencies in internal control that I consider to be material weaknesses. However, material weaknesses may exist that have not been identified.

Report on Compliance and Other Matters

As part of obtaining reasonable assurance about whether the Charter School's financial statements are free of material misstatement, I performed tests of its compliance with certain provisions of laws, regulations, contracts, and grant agreements, noncompliance with which could have a direct and material effect on the determination of financial statement amounts. However, providing an opinion on compliance with those provisions was not an objective of my audit, and accordingly, I do not express such an opinion. The results of my tests disclosed no instances of noncompliance or other matters that are required to be reported under *Government Auditing Standards and audit requirements as prescribed by the Office of School Finance, Department of Education, State of New Jersey*.

Purpose of this Report

The purpose of this report is solely to describe the scope of my testing of internal control and compliance and the results of that testing, and not to provide an opinion on the effectiveness of the Charter School's internal control or on compliance. This report is an integral part of an audit performed in accordance with Government Auditing Standards and audit requirements as prescribed by the Office of School Finance, Department of Education, State of New Jersey in considering the Charter School's internal control and compliance. Accordingly, this communication is not suitable for any other purpose.

Licensed Public School Accountant No. 20CS00206400

Gerald D. Longo

Certified Public Accountant

herall long

February 7, 2024

GERALD D. LONGO

CERTIFIED PUBLIC ACCOUNTANT 62 OLD QUEENS BLVD. MANALAPAN, NEW JERSEY 07726-3648

TELEPHONE 732 446-4768

FAX 732 792-0868

EXHIBIT K-2

INDEPENDENT AUDITOR'S REPORT ON COMPLIANCE FOR EACH MAJOR FEDERAL AND STATE PROGRAM AND ON INTERNAL CONTROL OVER COMPLIANCE REQUIRED BY THE UNIFORM GUIDANCE AND NJ OMB 15-08

The Honorable Chairman and Members of the Board of Trustees John P. Holland Charter School County of Passaic Paterson, New Jersey

Report on Compliance for Each Major Federal and State Program

Opinion on Each Major Federal and State Program

I have audited John P. Holland Charter School's compliance with the types of compliance requirements identified as subject to audit in the OMB Compliance Supplement and the New Jersey State Aid/Grant Compliance Supplement that could have a direct and material effect on each of John P. Holland Charter School's major Federal and State programs for the year ended June 30, 2023. John P. Holland Charter School's major Federal and State programs are identified in the summary of auditor's results section of the accompanying schedule of findings and questioned costs.

In my opinion, John P. Holland Charter School complied, in all material respects, with the types of compliance requirements referred to above that could have a direct and material effect on each of its major Federal and State programs for the year ended June 30, 2023.

Basis for Opinion on Each Major Federal and State Program

I conducted my audit of compliance in accordance with auditing standards generally accepted in the United States of America; the standards applicable to financial audits contained in Government Auditing Standards, issued by the Comptroller General of the United States; and the audit requirements of Title 2 U.S. Code of Federal Regulations Part 200, Uniform Administrative Requirements, Cost Principles, and Audit Requirements for Federal Awards (Uniform Guidance) and NJ OMB Circular 15-08. My responsibilities under those standards, the Uniform Guidance and NJ OMB Circular 15-08, are further described in the Auditor's Responsibilities for the Audit of Compliance section of my report.

I am required to be independent of John P. Holland Charter School and to meet my other ethical responsibilities, in accordance with relevant ethical requirements relating to my audit. I believe that the audit evidence I have obtained is sufficient and appropriate to provide a basis for my opinion on

compliance for each major Federal and State programs. My audit does not provide a legal determination of John P. Holland Charter School's compliance with the compliance requirements referred to above.

Responsibilities of Management for Compliance

Management is responsible for compliance with the requirements referred to above and for the design, implementation, and maintenance of effective internal control over compliance with the requirements of laws, statutes, regulations, rules, and provisions of contracts or grant agreements applicable to John P. Holland Charter School's Federal and State programs.

Auditor's Responsibilities for the Audit of Compliance

My objectives are to obtain reasonable assurance about whether material noncompliance with the compliance requirements referred to above occurred, whether due to fraud or error, and express an opinion on John P. Holland Charter School's compliance based on my audit. Reasonable assurance is a high level of assurance but is not absolute assurance and therefore is not a guarantee that an audit conducted in accordance with generally accepted auditing standards, Government Auditing Standards, the Uniform Guidance and NJ OMB Circular 15-08, will always detect material noncompliance when it exists. The risk of not detecting material noncompliance resulting from fraud is higher than for that resulting from error, as fraud may involve collusion, forgery, intentional omissions, misrepresentations, or the override of internal control. Noncompliance with the compliance requirements referred to above is considered material if there is a substantial likelihood that, individually or in the aggregate, it would influence the judgment made by a reasonable user of the report on compliance about John P. Holland Charter School's compliance with the requirements of each major Federal and State programs as a whole.

In performing an audit in accordance with generally accepted auditing standards, Government Auditing Standards, the Uniform Guidance and NJ OMB Circular 15-08, I:

- Exercise professional judgment and maintain professional skepticism throughout the audit.
- Identify and assess the risks of material noncompliance, whether due to fraud or error, and design
 and perform audit procedures responsive to those risks. Such procedures include examining, on a
 test basis, evidence regarding John P. Holland Charter School's compliance with the compliance
 requirements referred to above and performing such other procedures as I considered necessary in
 the circumstances.
- Obtain an understanding of John P. Holland Charter School's internal control over compliance relevant to the audit in order to design audit procedures that are appropriate in the circumstances and to test and report on internal control over compliance in accordance with the Uniform Guidance and NJ OMB Circular 15-08, but not for the purpose of expressing an opinion on the effectiveness of John P. Holland Charter School's internal control over compliance. Accordingly, no such opinion is expressed.

I am required to communicate with those charged with governance regarding, among other matters, the planned scope and timing of the audit and any significant deficiencies and material weaknesses in internal control over compliance that I identified during the audit.

Report on Internal Control over Compliance

A deficiency in internal control over compliance exists when the design or operation of a control over compliance does not allow management or employees, in the normal course of performing their assigned functions, to prevent, or detect and correct, noncompliance with a type of compliance requirement of a Federal and State program on a timely basis. A material weakness in internal control over compliance is a deficiency, or a combination of deficiencies, in internal control over compliance, such that there is a reasonable possibility that material noncompliance with a type of compliance requirement of a Federal and State program will not be prevented, or detected and corrected, on a timely basis. A significant deficiency in internal control over compliance is a deficiency, or a combination of deficiencies, in internal control over compliance with a type of compliance requirement of a Federal and State program that is less severe than a material weakness in internal control over compliance, yet important enough to merit attention by those charged with governance.

My consideration of internal control over compliance was for the limited purpose described in the Auditor's Responsibilities for the Audit of Compliance section above and was not designed to identify all deficiencies in internal control over compliance that might be material weaknesses or significant deficiencies in internal control over compliance. Given these limitations, during my audit I did not identify any deficiencies in internal control over compliance that I consider to be material weaknesses, as defined above. However, material weaknesses or significant deficiencies in internal control over compliance may exist that were not identified.

My audit was not designed for the purpose of expressing an opinion on the effectiveness of internal control over compliance. Accordingly, no such opinion is expressed.

The purpose of this report on internal control over compliance is solely to describe the scope of my testing of internal control over compliance and the results of that testing based on the requirements of the Uniform Guidance and NJOMB circular 15-08. Accordingly, this report is not suitable for any other purpose.

Licensed Public School Accountant No. 20CS00206400

Gerald D. Longo

Certified Public Accountant

Seral V. Congo

February 7, 2024

JOHN P HOLLAND CHARTER SCHOOL Schedule of Expenditures of Federal Awards For the Fiscal Year Ended June 30, 2023

| Federal Grant/Pass-Through Grantor Program Title | Federal Assistance Listing <u>Number</u> | Federal Award Identification <u>Number</u> | Grant <u>Period</u> | Award <u>Amount</u> | Accounts Receivable at July 1, 2022 | Prior <u>Carry-over</u> | Cash <u>Received</u> | Budgetary Expenditures | Refund of Prior Years' Balances | Adjust | Deferred Revenue/ (Accounts Receivable) June 30, 2023 | Due to Grantor June 30, 2023 |
|---|---|---|------------------------|------------------------|--|----------------------------|-------------------------|---------------------------|---|--------|---|------------------------------------|
| Enterprise Fund: | | | | | | | | | | | | |
| U.S. Department of Agriculture | | | | | | | | | | | | |
| Passed-Through NJ State Department of | Agriculture | | | | | | | | | | | |
| Child Nutrition Cluster | | | | | | | | | | | | |
| National School Breakfast | 10.553 | 221NJ304N1099 | 07/01/21-06/30/22 | \$ - | | | | \$ - | \$ - | \$ - | \$ - | \$ - |
| National School Lunch | 10.555 | 221NJ304N1099 | 07/01/21-06/30/22 | - | (27,959) | - | 27,959 | - | - | - | - | - |
| National School Snack | 10.555 | 221NJ304N1099 | 07/01/21-06/30/22 | - | (3,990) | - | 3,990 | - | - | - | - | - |
| National School Breakfast | 10.553 | 231NJ304N1199 | 07/01/22-06/30/23 | 122,127 | - | - | 97,586 | 122,127 | - | - | (24,541) | - |
| National School Lunch | 10.555 | 231NJ304N1199 | 07/01/22-06/30/23 | 283,385 | - | - | 228,399 | 283,385 | - | - | (54,986) | - |
| National School Snack | 10.555 | 231NJ304N1199 | 07/01/22-06/30/23 | 23,409 | - | - | 19,440 | 23,409 | - | - | (3,969) | - |
| Total Enterprise Fund/Total US Dept. | of Agriculture | Pass Through Progra | ms | • | (45,910) | - | 391,335 | 428,921 | - | - | (83,496) | - |
| Special Revenue Fund: U.S. Department of Education | | | | | | | | | | | | |
| Passed-Through NJ State Department o | f Education | | | | | | | | | | | |
| Title 1 Part A | 84.010 | S010A210030 | 07/01/21-09/30/22 | - | (49,628) | - | 49,628 | - | - | - | - | - |
| Title 1 Part A | 84.010 | S010A220030 | 07/01/22-09/30/23 | 667,768 | - | - | 667,768 | 667,768 | - | - | - | - |
| Total ESEA | | | | • | (49,628) | - | 717,396 | 667,768 | - | - | - | - |
| Special Education Cluster | | | | | | | | | | | | |
| IDEA Part B | 84.027A | H027A220100 | 07/01/22-09/30/23 | 158,421 | - | - | 158,421 | 158,421 | - | - | - | - |
| IDEA Pre-School | 84.173A | H173A220114 | 07/01/22-09/30/23 | 6,620 | - | - | 6,620 | 6,620 | - | - | - | - |
| Total Special Education Cluster | | | | | - | - | 165,041 | 165,041 | - | - | - | - |
| Charter School Program Grant | 84.282E | S282E190023 | 10/01/19-09/30/22 | 872,710 | - | - | 324,863 | 324,863 | - | - | - | - |
| Education Stabilization Fund | | | | | | | | | | | | |
| CRRSA ESSER 11 | 84.425D | S425D210027 | 03/13/20-09/30/23 | 941,300 | (86,317) | - | 86,317 | - | - | | - | - |
| CRRSA Learning Acceleration | 84.425D | S425D210027 | 03/13/20-09/30/23 | 60,408 | (3,261) | - | 3,261 | - | - | | - | - |
| CRRSA Mental Health | 84.425D | S425D210027 | 03/13/20-09/30/23 | 45,000 | (3,200) | - | 3,200 | - | - | | - | - |
| ARP ESSER | 84.425U | S425U210027 | 03/13/20-09/30/24 | 2,115,511 | (9,079) | - | 2,115,511 | 2,106,432 | - | | - | - |
| ARP Accelerated Learning | 84.425U | S425U210027 | 03/13/20-09/30/24 | 69,230 | - | _ | 69,230 | 69,230 | _ | | | |
| ARP Summer Learning and Enrichment | 84.425U | S425U210027 | 03/13/20-09/30/24 | 40,000 | _ | _ | 40,000 | 40,000 | _ | | | |
| ARP Beyond the School Day | 84.425U | S425U210027 | 03/13/20-09/30/24 | 40,000 | _ | _ | 40,000 | 40,000 | _ | - | _ | _ |
| ARP Mental Health | 84.425U | S425U210027 | 03/13/20-09/30/24 | 45,000 | - | - | 45,000 | 45,000 | - | - | - | - |
| Total Education Stabilization Fund | | | | - | (101,857) | - | 2,402,519 | 2,300,662 | - | - | - | <u> </u> |
| Total Special Revenue/NJ Dept. of Educa | tion, Pass Thro | ugh Programs | | • | (151,485) | - | 3,609,819 | 3,458,334 | - | - | - | - |
| | | - | | | | | | | | | A (00 :) | _ |
| Total Expenditures of Federal Awards | | | | | \$ (197,395) | \$ - \$ | 4,001,154 | \$ 3,887,255 | \$ - | \$ - | \$ (83,496) | \$ - |

See accompanying notes to schedules of expenditures of Federal and State award programs.

Exhibit K-4 Schedule B

JOHN P HOLLAND CHARTER SCHOOL Schedule of Expenditures of State Financial Assistance For the Fiscal Year Ended June 30, 2023

| | | TOT the Fise | ai icai Liiucu juii | c 30, 2023 | | | | | |
|---|---|------------------------|------------------------|--------------------------|-------------------------|---------------------------|-------------|--|---|
| State Grantor/Program Title | Grant or State <u>Project Number</u> | Grant <u>Period</u> | Award <u>Amount</u> | Balance June 30, 2022 | Cash <u>Received</u> | Budgetary Expenditures | Adjustments | Repayment of Prior Years' Balances | Due to Grantor (Accts Rec) June 30, 2023 |
| NJ DEPARTMENT OF EDUCATION | | | | | | | | | |
| GENERAL FUND | | | | | | | | | |
| Equalization Aid | 23-495-034-5120-078 | 7/1/22-06/30/23 | \$ 9,956,875 | \$ - \$ | 9,956,875 | \$ 9,956,875 | \$ - | \$ - | \$ - |
| Special Education Categorical Aid | 23-495-034-5120-089 | 7/1/22-06/30/23 | 354,968 | - | 354,968 | 354,968 | - | - | - |
| Security Aid | 23-495-034-5120-084 | 7/1/22-06/30/23 | 350,429 | - | 350,429 | 350,429 | - | - | - |
| Reimbursed Social Security Tax | 23-495-034-5094-003 | 7/1/22-06/30/23 | 199,432 | - | 199,432 | 199,432 | - | - | - |
| On-Behalf-Teachers' Pension and Annuity Fund LT Disability | 23-495-034-5094-004 | 7/1/22-06/30/23 | 729 | - | 729 | 729 | - | - | - |
| On-Behalf-Teachers' Pension and Annuity Fund | 23-495-034-5094-002 | 7/1/22-06/30/23 | 822,877 | - | 822,877 | 822,877 | - | - | - |
| On-Behalf-Teachers' Pension Post Retirement Medical | 23-495-034-5094-001 | 7/1/22-06/30/23 | 216,168 | | 216,168 | 216,168 | - | - | |
| Total General Fund | | | | | 11,901,478 | 11,901,478 | | | |
| SPECIAL REVENUE FUND | | | | | | | | | |
| School Development Authority - Emergent Needs and Capital Maintenance | 23-495-034-5120-139 | 7/1/22-06/30/23 | 80,139 | - | 80,139 | 80,139 | - | - | - |
| School Climate Change | 23-WB01-G02 | 4/1/23-06/30/23 | 6,660 | - | - | 6,660 | - | - | (6,660) |
| NJ State Department of Education - Preschool Aid | 19-495-034-5120-086 | 7/1/18-06/30/19 | - | 40,000 | | 40,000 | | | - |
| NJ State Department of Education - Preschool Aid | 23-495-034-5120-086 | 7/1/22-06/30/23 | - | | 1,189,987 | 1,189,987 | - | - | - |
| Total Special Revenue Fund | | | | 40,000 | 1,270,126 | 1,316,786 | - | - | (6,660) |
| NJ DEPARTMENT OF AGRICULTURE | | | | | | | | | |
| ENTERPRISE FUND | | | | | | | | | |
| National School Lunch Program (State Share) | 22-100-010-3350-023 | 7/1/21-06/30/22 | - | (644) | 644 | - | - | - | - |
| National School Lunch Program (State Share) | 23-100-010-3350-023 | 7/1/22-06/30/23 | 7,506 | - | 5,992 | 7,506 | - | - | (1,514) |
| National School Breakfast Program Reduced Price (State Share) | 23-100-010-3350-023 | 7/1/22-06/30/23 | 1,483 | - | 1,142 | 1,483 | - | - | (341) |
| National School Breakfast After the Bell Program (State Share) | 23-100-010-3350-023 | 7/1/22-06/30/23 | 4,985 | | 4,000 | 4,985 | - | - | (985) |
| Total Enterprise Fund | | | | (644) | 11,778 | 13,974 | - | - | (2,840) |
| Total State Financial Assistance | | | | \$ 39,356 \$ | 13,183,382 | \$ 13,232,238 | \$ - | \$ - | \$ (9,500) |
| On-Behalf-Teachers' Pension and Annuity Fund LT Disability | 23-495-034-5094-004 | 7/1/22-06/30/23 | | | (729) | (729) |) | | |
| On-Behalf-Teachers' Pension and Annuity Pension | 23-495-034-5094-002 | 7/1/22-06/30/23 | | | (822,877) | (822,877) |) | | |
| On-Behalf-Teachers' Pension Post Retirement Medical | 23-495-034-5094-001 | 7/1/22-06/30/23 | | | (216,168) | (216,168) |) | | |
| Less Amounts Not Subject to Single Audit On Behalf payments | | | | _ | (1,039,774) | (1,039,774) | _ | | |
| Total State Financial Assistance Subject to State Single Audit Major Progra | am Determination | | | \$ 39,356 \$ | 12,143,608 | \$ 12,192,464 | \$ - | \$ - | \$ (9,500) |

See accompanying notes to schedules of expenditures of Federal and State award programs.

JOHN P. HOLLAND CHARTER SCHOOL NOTES TO THE SCHEDULES OF EXPENDITURES OF FEDERAL AND STATE ASSISTANCE FOR THE FISCAL YEAR ENDED JUNE 30, 2023

NOTE 1. GENERAL

The accompanying schedules present the activity of all federal and state assistance programs of the John P. Holland Charter School. The Board of Trustees is defined in the Notes to the school's basic financial statements. All federal and state assistance received directly from federal and state agencies, as well as federal awards and state financial assistance passed through other government agencies is included on the schedule of expenditures of federal awards and state financial assistance.

NOTE 2. BASIS OF ACCOUNTING

The accompanying schedules are presented on the budgetary basis of accounting with the exception of programs recorded in the enterprise fund, which are presented using the accrual basis of accounting. These basis of accounting are described in Note 1 to the Charter School's basic financial statements. The information in these schedules is presented in accordance with the requirements of Title 2 U.S. Code of Federal Regulations Part 200, *Uniform Administrative Requirements, Cost Principles, and Audit Requirements for Federal Awards* (Uniform Guidance); and the provisions of New Jersey Department of the Treasury Circular Letter 15-08 OMB *Single Audit Policy for Recipients of Federal Grants, State Grants and State Aid.* Therefore, some amounts presented in the schedules may differ from amounts presented in, or used in the preparation of, the basic financial statements.

NOTE 3. RELATIONSHIP TO BASIC FINANCIAL STATEMENTS

The basic financial statements present the general fund and special revenue fund on a GAAP basis. Budgetary comparison statements or schedules (RSI) are presented for the general fund and special revenue fund to demonstrate finance-related legal compliance in which certain revenue is permitted by law or grant agreement to be recognized in the audit year, whereas for GAAP reporting revenue is not recognized until the subsequent year or expenditures have been made.

The general fund is presented in the accompanying schedules on the modified accrual basis. The special revenue fund is presented in the accompanying schedules on the grant account budgetary basis, which recognizes encumbrances as expenditures and also recognizes the related revenues, whereas the GAAP basis does not. The net adjustment to reconcile from the budgetary basis to GAAP basis is \$-0-. See Note 1 for a reconciliation of the budgetary basis to the GAAP basis of accounting for the special revenue fund. Awards and financial assistance revenues are reported in the school's basic financial statements on a GAAP basis as follows:

JOHN P. HOLLAND CHARTER SCHOOL NOTES TO THE SCHEDULES OF EXPENDITURES OF FEDERAL AND STATE ASSISTANCE FOR THE FISCAL YEAR ENDED JUNE 30, 2023

| | Federal | State | Total |
|---------------------------------------|--------------|---------------|---------------|
| General Fund | \$ | \$ 11,901,478 | \$ 11,901,478 |
| Special Revenue Fund | 3,458,334 | 1,316,786 | 4,775,120 |
| Enterprise Fund | 428,921 | 13,974 | 442,895 |
| Total Awards and Financial Assistance | \$ 3,887,255 | \$ 13,232,238 | \$ 17,119,493 |

NOTE 4. RELATIONSHIP TO FEDERAL AND STATE FINANCIAL REPORTS

Amounts reported in the accompanying schedules agree with the amounts reported in the related federal and state financial reports.

NOTE 5. OTHER INFORMATION

The TPAF Social Security Contributions of \$199,432 represents the amount reimbursed by the state for the employer's share of social security contributions for TPAF members for the year ended June 30, 2023.

The amount reported as TPAF Pension System Contributions in the amount of \$822,877 and TPAF Post-Retirement Medical Benefits Contributions in the amount of \$216,118 and long term disability contributions of \$729 represents the amount paid by the State on behalf of the Charter School for the fiscal year ended June 30, 2023.

NOTE 6. ON-BEHALF PROGRAMS NOT SUBJECT TO STATE SINGLE AUDIT

On-behalf State Programs for TPAF Pension and Post-Retirement Medical Benefits Contributions are not subject to a State single audit and, therefore, are excluded from major program determination. The Schedule of State Financial Assistance provides a reconciliation of State financial assistance reported in the schools basic financial statements and the amount subject to State single audit and major program determination.

NOTE 7. <u>DE MINIMIS INDIRECT COST RATE</u>

The Charter School has not elected to use the 10 percent de minimis indirect cost rate allowed under the Uniform Guidance.

PART 1 – SUMMARY OF AUDITOR'S RESULTS

Financial Statement Section

| Type of auditor's report issued: | | dified | |
|---|------------|-----------|------------------|
| | <u>YES</u> | <u>NO</u> | |
| Internal control over financial reporting: | | | |
| Material weakness(es) identified: | | X | |
| Significant deficiencies identified not considered to be material weakness(es)? | | X | None Reported |
| Noncompliance material to financial statements noted? | | X | |
| Federal Awards | | | |
| Internal control over compliance: | | | |
| Material weakness(es) identified? | | X | |
| Significant deficiencies identified not considered to be material weakness(es)? | | X | None Reported |
| Type of auditor's report on compliance for major programs: | Unmo | dified | |
| Any audit findings disclosed that are required to be Reported in accordance with 2CFR 200.156(A) of uniform guidance. | | X | |

Identification of major programs:

| Federal AL | FAIN | Name of Federal Program or | |
|--|----------------|---------------------------------------|---------|
| Number(s) | <u>Number</u> | <u>Cluster</u> | |
| Education Stabil | lization Fund: | | |
| 84.425U | S425U210027 | ARP – ESSER III | |
| 84.425U | S425U210027 | ARP – Accelerated Learning & Coaching | |
| 84.425U | S425U210027 | ARP – Summer Learning & Enrichment | |
| 84.425U | S425U210027 | ARP – Beyond the School Day | |
| 84.425U | S425U210027 | ARP – Mental Health | |
| Dollar threshold used to distinguish between type A and type B programs 750, | | | 750,000 |
| Auditee qualified as low risk auditee: | | | X |

PART 1 – SUMMARY OF AUDITOR'S RESULTS (Continued)

| State Awards | <u>YES</u> | <u>NO</u> | |
|---|------------|-----------|------------------|
| Dollar threshold used to distinguish between type A and type B programs (.520) | \$750, | 000 | |
| Auditee qualified as low risk auditee: | X | | |
| Type of auditor's report issued: | Unmod | ified | |
| Internal control over major programs: | | | |
| Material weakness(es) identified: | | X | |
| Significant deficiencies identified not considered to be material weakness(es)? | | X | None Reported |
| Type of auditor's report on compliance for major programs: | Unmod | ified | |
| Any audit findings disclosed that are required to be Reported in accordance with NJOMB Circular Letter 15-08? | | | |

Identification of major programs:

| State Grant Number(s) | Name of State Program |
|-----------------------|-------------------------|
| 23-495-034-5120-078 | Equalization Aid |
| 23-495-034-5120-089 | Special Education Aid |
| 23-495-034-5120-084 | Security Aid |
| 23-495-034-5120-086 | Preschool Education Aid |

PART II – SCHEDULE OF FINANCIAL STATEMENT FINDINGS

This section identifies the significant deficiencies, material weaknesses, fraud, illegal acts, violations of provisions of contracts and grant agreements and abuse related to the financial statements in accordance with Government Auditing Standards and with audit requirements prescribed by the Division of Administration and Finance, Department of Education, State of New Jersey.

No financial statement findings noted that are required to be reported under Government Auditing Standards.

PART III – SCHEDULE OF FEDERAL AND STATE AWARD FINDINGS AND QUESTIONED COSTS

This section identifies the significant deficiencies, material weaknesses, and instances of noncompliance including questioned costs, related to the audit of major federal and state programs, as required by U.S. Uniform Guidance and New Jersey OMB's Circular 15-08.

No federal and state award findings and questioned costs noted that are required to be reported in accordance of U.S. Uniform Guidance or with NJOMB Circular 15-08.

JOHN P. HOLLAND CHARTER SCHOOL SUMMARY OF SCHEDULE OF PRIOR-YEAR AUDIT FINDINGS AND QUESTIONED COSTS AS PREPARED BY MANAGEMENT FOR THE FISCAL YEAR ENDED JUNE 30, 2023

Status of Prior Year Findings

This section identifies the status of prior-year findings related to the basic financial statements and federal and state awards that are required to be reported in accordance with Chapter 6.12 of *Government Auditing Standards*, U.S. Uniform Guidance (section .315(a)(b)) and New Jersey OMB's Circular 15-08.

In accordance with government auditing standards, my procedures included a review of all prior year recommendations. There were no prior year findings.