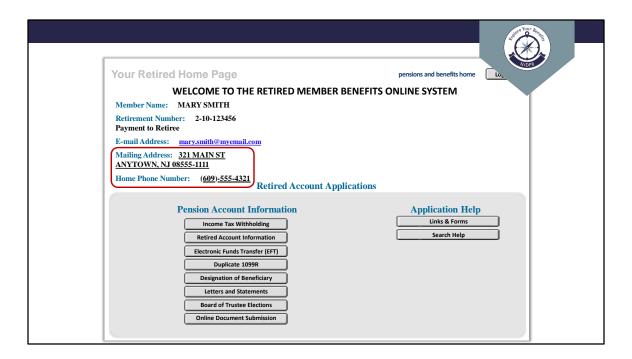


This step-by-step guide will assist retired members from Public Employees' Retirement System (PERS), Teachers' Pension and Annuity Fund (TPAF), Police and Firemen's Retirement System (PFRS), State Police Retirement System (SPRS), and beneficiaries who are receiving a survivor benefit with changing their address and phone number on file with the Division of Pensions & Benefits.

Retired pension members can use the Member Benefits Online System (MBOS) to update this information. Authorized users can register for an MBOS account here: https://www.nj.gov/treasury/pensions/mbos-register.shtml

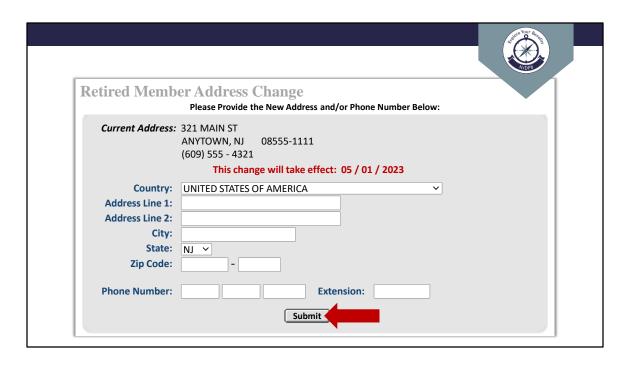
For assistance with the registration process, see the *Retired MBOS Registration* video in our video gallery: https://www.nj.gov/treasury/pensions/videos.shtml

Please note, if you have already registered for MBOS, you will not be able to register again. If you need assistance accessing your existing MBOS account, please see our MBOS Troubleshooting videos in our video gallery.



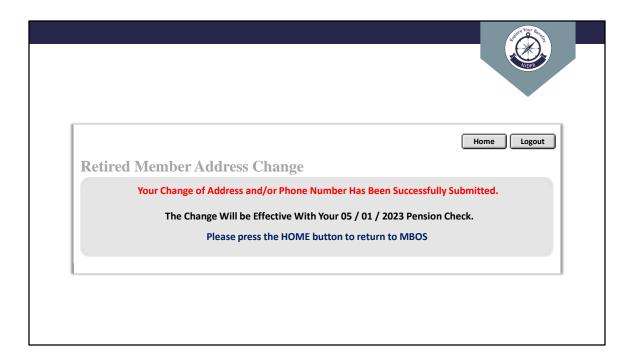
The Retired MBOS Home Page displays your current mailing address and phone number on file with the Division of Pensions & Benefits.

If this information needs to be updated, click on the underlined section.



The Change of Address page displays your current address and provides fields where you can enter changes.

Enter your new address and/or telephone information, then click the "Submit" button.



A confirmation message will appear verifying the change.

Click the "Home" button at the top of the page to return to the Retired MBOS Home page.



If you have any questions regarding your retired pension benefit, you can reach out to the Division of Pensions & Benefits by telephone, email, or postal mail or you can visit our website at www.nj.gov/treasury/pensions